## CAROLINABASKETBALL2008-09 PREVIEW

### **GENERAL INFORMATION**

Table of Contents, Quick Facts	1
2008-09 Schedule	2
2008-09 Roster	3
2008-09 Preseason Notebook	4-5

### PLAYER PROFILES

Mike Copeland	6-7
Bobby Frasor	8-11
Marcus Ginyard	12-16
Danny Green	17-21
Tyler Hansbrough	22-28
Patrick Moody	29
J.B. Tanner	30
Jack Wooten	31
Marc Campbell	32
Wayne Ellington	33-36
Ty Lawson	37-40
Deon Thompson	41-43
Will Graves	44-45
Ed Davis	46
Larry Drew II	47
Justin Watts	48
Tyler Zeller	49

### **COACHES & STAFF PROFILES**

Roy Williams	50-57
Joe Holladay	58
Steve Robinson	59
C.B. McGrath	60
Jerod Haase	61
Jonas Sahratian, Chris Hirth, Wayne Walden and	1
Eric Hoots	62
Support Staff	63

### **CAROLINA BASKETBALL TRADITION**

Five National Championships	64-65
17 Final Fours	66-67
The University of North Carolina	68-69
Why Carolina?	70-73
Over-the-Top Atmosphere	74-75
Unmatched Facilities	76
Carolina Basketball Museum	77
Roy Williams	78-80
National Exposure	81
Tar Heels in the NBA	82-83
Michael Jordan	84
Carolina in the Community	85
Late Night with Roy Williams	86

### 2007-08 SEASON REVIEW

2007-08 Review Notes	87-89
Departed Player Bios	89
2007-08 Statistics & Results	90
2007-08 Game-by-Game Team Statistics	91
2007-08 Highs and Lows	92

#### HISTORY

Carolina Basketball Fast Facts	93-94
Carolina Basketball Timeline	95-102
Dean Smith	103-105
Bill Guthridge & Frank McGuire	106
Coaching Records	106
NCAA Tournament History	107-108
NCAA Tournament Results	109-111
NCAA Tournament Records	112-113
1957 NCAA Championship	114
1982 NCAA Championship	115
1993 NCAA Championship	116
2005 NCAA Championship	117
Final Four History	118-121
ACC Tournament History	122-125
Fantastic Finishes	126-129
Smith Center Jerseys	130-139
Tar Heels in the NBA	140-142
NBA Award Winners	143-144
Tar Heels in the NBA Draft	145-146
All-Time Pro Roster	147-149
Tar Heel Hall of Famers	150

### **RECORD BOOK**

Team Records	151-152
Scoring Records	153-154
Field Goal Records	155
Three-Point Field Goal Records	156
Free Throw Records	157
Rebounding Records	158
Assist Records	159
Steal Records	160
Blocked Shot Records	161
Miscellaneous Records	162
Opponent Records	163
Yearly Statistical Leaders	164-165
Bests vs. the ACC	166
30 Points, 15 Rebounds, 10 Assists	167-170
Annual Team Statistics	171-172
UNC Team Awards	173-174
Honor Roll	175-178
ACC Honor Roll	179
Winning & Losing Streaks	180
Year-by-Year Records	181-182

Scores Since 1953-54	183-192	
Series History vs. 2008-09 Opponents	193-199	
Associated Press Poll History	200	
Career Stats for 1,000-Point Scorers	201	
THE UNIVERSITY OF NORTH CAROLINA		
Rams Club	202-203	
University Profile	204	

Dean E. Smith Center	205
Smith Center Records	206-207

#### MISCELLANEOUS

2008-09 Opponent Information	208
Media Information	208



The official 2008-09 University of North Carolina men's basketball media guide is published by the UNC Athletic Communications office. Additional copies of the media guide may be purchased by sending a check for \$25 to: UNC Athletic Communications, P.O. Box 3760, Chapel Hill, N.C., 27515. TABLE OF CONTENTS/QUICK FACTS

Edited & Designed by: Matt Bowers Written by: Steve Kirschner

Editorial Assistance: Joe Amati (NBA Photos), Lee Becker, Helen Buchanan, Greg Dziwulski, Chris Gallo, Dana Gelin, Dale Herman, Barry Jacobs, Aisha Johnson, Gary Johnson, Blake Rahn, Terry Kermit Roberts, Jenny Scholl, Courtney Stern, Michael Wintrob

Photography: Player, coach and staff head shots by Jeffrey Camarati. Action photos as noted. Photos of NBA players are courtesy of NBA Entertainment unless otherwise noted.

Covers: Designed by Dana Gelin

Cover Photos: <u>FRONT</u>: Camarati (posed, Copeland), Peyton Williams (Frasor, Ginyard, Green), Bob Donnan (Hansbrough); <u>INSIDE FRONT</u>: Camarati (Ellington), Donnan (Thompson), J.D. Lyon Jr. (Lawson); <u>INSIDE BACK</u>: Camarati (ACC), Donnan (ACC); <u>BACK</u>: Camarati

"Carolina Basketball Tradition" section: Designed by Dana Gelin

Printing: Phillips Brothers Printers, a Mignone Communications, Inc. company, of Huntington, Ind.

### **CAROLINA BASKETBALL 2008-09 QUICK FACTS**

### GENERAL INFORMATION

GENERAL INI ONMATION	
Location	Chapel Hill, N.C.
Founded	1789
Enrollment	28,000
Nickname	Tar Heels
School Colors	Carolina Blue & White
Conference	Atlantic Coast
Chancellor	Holden Thorp
Athletic Director	Dick Baddour
Arena	Dean E. Smith Center (21,750)
2007-08 Record	36-3 (NCAA Final Four)
2007-08 ACC Record	14-2 (1st place;
	Tournament champions)

#### **COACHING STAFF**

Head Coach	Roy Williams
Record at Carolina	142-33, five seasons
Record Overall (seasons)	560-134 (20 seasons

Assistant Coaches

Joe Holladay, Steve Robinson, C.B. McGrath Director of Basketball Operations Jerod Haase Strength & Conditioning Coordinator

	Jonas Sanralian
Head Athletic Trainer	Chris Hirth
Video Coordinator	Eric Hoots

STARTERS	RETUR	RNING	(5)
Plaver	Ht	Wt.	CI.

NO.	Player	Ht.	VVt.	CI.	Pos.	
22	Wayne Ellington	6-4	200	Jr.	G	
1	Marcus Ginyard	6-5	220	Sr.	G/F	
50	Tyler Hansbrough	6-9	250	Sr.	F	
5	Ty Lawson	5-11	195	Jr.	G	
21	Deon Thompson	6-8	245	Jr.	F	

01	HER LETTERWIN	NERS	RETU	RNIN	IG (8)
No.	Player	Ht.	Wt.	CI.	Pos.
2	Marc Campbell	5-11	175	Jr.	G
40	Mike Copeland	6-7	235	Sr.	F
4	Bobby Frasor	6-3	210	Sr.	G
13	Will Graves	6-6	245	So.	F/G
14	Danny Green	6-6	210	Sr.	F/G
35	Patrick Moody	6-4	195	Sr.	F
15	J.B. Tanner	6-0	185	Sr.	G
30	Jack Wooten	6-2	190	Sr.	G
	NEWCO	MEDO			
	NEWCO		• •	~	_
No.	Player	Ht.	Wt.	CI.	Pos.
32	Ed Davis	6-10	215	Fr.	F
11	Larry Drew II	6-1	180	Fr.	G

6-4

7-0

205

220

Justin Watts

Tyler Zeller

Fr. G

Fr.

## 2008-09 PREVIEWCAR OT NABASKETBALL

						_
CED.	DAY	DATE	OPPONENT/EVENT	SITE	TIME	TV
$\langle \rangle$	Fri.	Oct. 24	Late Night with Roy Williams	Chapel Hill	7 p.m.	TarHeelBlue.com
۲	Sat.	Nov. 8	UNC Pembroke (exhibition)	Chapel Hill	TBA	TarHeelBlue.com
Ы	Sat.	Nov. 15	Penn	Chapel Hill	4 p.m.	FSNS/NESN
B	Tue.	Nov. 18	Kentucky	Chapel Hill	9 p.m.	ESPN
S	Fri.	Nov. 21	at UC Santa Barbara (Campus Events Center)	Santa Barbara, Calif.	10 p.m.	ESPNU
2008-09 Schedule						
6			AUI INVITATIONAL (LAHAINA CIVIC CEN	TER)		
Ŷ		Nov. 24	at Chaminade	Lahaina, Maui, Hawaii	9:30 p.m.	ESPNU
8	Tue.	Nov. 25	vs. Alabama or Oregon	Lahaina, Maui, Hawaii	4 or 9:30 p.m.	ESPN2 or ESPN
ğ	Wed.	Nov. 26	vs. Indiana, Notre Dame,	Lahaina, Maui, Hawaii	TBA	ТВА
N			Saint Joseph's or Texas			
	-		25 YEARS			
	Sun.	Nov. 30	UNC Asheville	Chapel Hill	6:30 p.m.	Fox Net
	ACC	DIG TEN	CHALLENGE (FORD FIELD)			
		Dec. 3	vs. Michigan State	Detroit, Mich.	9:15 p.m.	ESPN
	wea.	000.0	vo. mongari otato		0.10 p.m.	
	Sat.	Dec. 13	Oral Roberts	Chapel Hill	6 p.m.	ESPN2
	Thu.	Dec. 18	Evansville	Chapel Hill	7 p.m.	ESPN
	Sat.	Dec. 20	vs. Valparaiso (United Center)	Chicago, III.	2 p.m.	ESPNU
	Sun.	Dec. 28	Rutgers	Chapel Hill	7:45 p.m.	Fox Net
	Wed.	Dec. 31	at Nevada (Lawlor Events Center)	Reno, Nev.	10 p.m.	ESPN2
	Sun.	Jan. 4	Boston College	Chapel Hill	5:30 p.m.	Fox Net
	Wed.	Jan. 7	College of Charleston	Chapel Hill	9 p.m.	FSNS/NESN
	Sun.	Jan. 11	at Wake Forest (Lawrence Joel Coliseum)	Winston-Salem, N.C.	8 p.m.	Fox Net
	Thu.	Jan. 15	at Virginia (John Paul Jones Arena)	Charlottesville, Va.	9 p.m.	ESPN or ESPN2
	Sat.	Jan. 17	Miami	Chapel Hill	9 p.m.	ESPN
	Wed.	Jan. 21	Clemson	Chapel Hill	9 p.m.	ESPN
	Wed.	Jan. 28	at Florida State (Tucker Center)	Tallahassee, Fla.	9 p.m.	Raycom
	Sat.	Jan. 31	at NC State (RBC Center)	Raleigh, N.C.	3:30 p.m.	ABC
	Tue.	Feb. 3	Maryland	Chapel Hill	8 p.m.	Raycom/ESPN2
	Sat.	Feb. 7	Virginia	Chapel Hill	4 p.m.	Raycom
	Wed.	Feb. 11	at Duke (Cameron Indoor Stadium)	Durham, N.C.	9 p.m.	Raycom/ESPN
	Sun.	Feb. 15	at Miami (Bank United Center)	Coral Gables, Fla.	7:45 p.m.	Fox Net
	Wed.	Feb. 18	NC State	Chapel Hill	8 p.m.	Raycom
	Sat.	Feb. 21	at Maryland (Comcast Center)	College Park, Md.	3:30 p.m.	ABC
	Sat.	Feb. 28	Georgia Tech	Chapel Hill	Noon	CBS
	Wed.	March 4	at Virginia Tech (Cassell Coliseum)	Blacksburg, Va.	7 p.m.	ESPN
		March 8	Duke	Chapel Hill	, 4 p.m.	CBS
				·		
			AST CONFERENCE TOURNAMENT (GEOR			
	Thu.	March 12	#8 seed vs. #9 seed	Atlanta, Ga.	Noon	Raycom
			#5 seed vs. #12 seed	Atlanta, Ga.	2:30 p.m.	Raycom
			#7 seed vs. #10 seed	Atlanta, Ga.	7 p.m.	Raycom/ESPN2
	<b>-</b> ·		#6 seed vs. #11 seed	Atlanta, Ga.	9:30 p.m.	Raycom
	Fri.	March 13	#1 seed vs. 8/9 winner Atlanta	Atlanta, Ga.	Noon	Raycom/ESPN2
			#4 seed vs. 5/12 winner	Atlanta, Ga.	2:30 p.m.	Raycom/ESPN2
			#2 seed vs. 7/10 winner	Atlanta, Ga.	7 p.m.	Raycom/ESPN2
			#3 seed vs 6/11 winner TOURNAMENT	Atlanta Ca	0.30 n m	Davcom/ESDN2

### NCAA TOURNAMENT SITES

March 14

March 15

First & Second Rounds: March 19 & 21– Greensboro, N.C., Kansas City, Mo., Philadelphia, Pa., Portland, Ore.; March 20 & 22– Boise, Idaho; Dayton, Ohio; Miami, Fla.; Minneapolis, Minn.

Atlanta, Ga.

Atlanta, Ga.

Atlanta, Ga.

Regionals: March 26 & 28– Boston, Mass.; Glendale, Ariz.; March 27 & 29– Indianapolis, Ind.; Memphis, Tenn. Final Four: April 4 & 6– Detroit, Mich.



Sat.

Sun.

all times are Eastern Standard Time

TV key: FSNS-Fox Sports South; NESN-New England Sports Network



Raycom/ESPN2

Raycom/ESPN Raycom/ESPN

9:30 p.m.

1 p.m.

1:30 & 4 p.m.



#3 seed vs. 6/11 winner

Semifinals

Championship

The University of North Carolina and Nike extended their agreement for eight more years beginning in July 2002. The agreement provides each varsity team with shoes, apparel, equipment bags and other products. It also provides \$100,000 annually to the Chancellor's Academic Enhancement Fund for undergraduate teaching and \$100,000 annually to the athletic department to reward Olympic sport programs and coaches for academic and athletic excellence.

The Tar Heel men's basketball team wears the Jumpman line, named after UNC's Michael Jordan.

### 2008-09 PREVIEW CAROLINAB

					NU	JMERICAL	
No.	Player	Yr.	Pos.	Ht.	Wt.	Hometown	High School
_1	Marcus Ginyard	Sr.	G/F	6-5	220	Alexandria, Va.	Bishop O'Connell
2	Marc Campbell	Jr.	G	5-11	175	Raleigh, N.C.	Ravenscroft
4	Bobby Frasor	Sr.	G	6-3	210	Blue Island, III.	Brother Rice
5	Ty Lawson	Jr.	G	5-11	195	Clinton, Md.	Oak Hill Academy (Va.)
<u>11</u>	Larry Drew II	Fr.	G	6-1	180	Encino, Calif.	Woodland Hills Taft
13	Will Graves	So.	F/G	6-6	245	Greensboro, N.C.	Dudley
14	Danny Green	Sr.	F/G	6-6	210	North Babylon, N.Y.	St. Mary's
15	J.B. Tanner	Sr.	G	6-0	185	Hendersonville, N.C.	West Henderson
21	Deon Thompson	Jr.	F	6-8	245	Torrance, Calif.	Torrance
22	Wayne Ellington	Jr.	G	6-4	200	Wynnewood, Pa.	The Episcopal Academy
24	Justin Watts	Fr.	G	6-4	205	Durham, N.C.	Jordan
30	Jack Wooten	Sr.	G	6-2	190	Burlington, N.C.	Williams
32	Ed Davis	Fr.	F	6-10	215	Richmond, Va.	Benedictine
35	Patrick Moody	Sr.	F	6-4	195	Asheville, N.C.	T.C. Roberson
40	Mike Copeland	Sr.	F	6-7	235	Winston-Salem, N.C.	R.J. Reynolds
44	Tyler Zeller	Fr.	F	7-0	220	Washington, Ind.	Washington
50	Tyler Hansbrough	Sr.	F	6-9	250	Poplar Bluff, Mo.	Poplar Bluff

	ALPHABETICAL						
No.	Player	Yr.	Pos.	Ht.	Wt.	Hometown	High School
2	Marc Campbell	Jr.	G	5-11	175	Raleigh, N.C.	Ravenscroft
40	Mike Copeland	Sr.	F	6-7	235	Winston-Salem, N.C.	R.J. Reynolds
32	Ed Davis	Fr.	F	6-10	215	Richmond, Va.	Benedictine
11	Larry Drew II	Fr.	G	6-1	180	Encino, Calif.	Woodland Hills Taft
22	Wayne Ellington	Jr.	G	6-4	200	Wynnewood, Pa.	The Episcopal Academy
4	Bobby Frasor	Sr.	G	6-3	210	Blue Island, III.	Brother Rice
1	Marcus Ginyard	Sr.	G/F	6-5	220	Alexandria, Va.	Bishop O'Connell
13	Will Graves	So.	F/G	6-6	245	Greensboro, N.C.	Dudley
14	Danny Green	Sr.	F/G	6-6	210	North Babylon, N.Y.	St. Mary's
50	Tyler Hansbrough	Sr.	F	6-9	250	Poplar Bluff, Mo.	Poplar Bluff
5	Ty Lawson	Jr.	G	5-11	195	Clinton, Md.	Oak Hill Academy (Va.)
35	Patrick Moody	Sr.	F	6-4	195	Asheville, N.C.	T.C. Roberson
15	J.B. Tanner	Sr.	G	6-0	185	Hendersonville, N.C.	West Henderson
21	Deon Thompson	Jr.	F	6-8	245	Torrance, Calif.	Torrance
24	Justin Watts	Fr.	G	6-4	205	Durham, N.C.	Jordan
30	Jack Wooten	Sr.	G	6-2	190	Burlington, N.C.	Williams
44	Tyler Zeller	Fr.	F	7-0	220	Washington, Ind.	Washington

Head Coach: Roy Williams (21st year, 6th at Carolina) Assistant Coaches: Joe Holladay, Steve Robinson, C.B. McGrath Director of Basketball Operations: Jerod Haase Strength & Conditioning Coordinator: Jonas Sahratian Head Athletic Trainer: Chris Hirth Video Coordinator: Eric Hoots



AROLINA BASKETBA

TarHeelBlue.com>

2008-09 Roster

# 2008-09 PREVIEW CAROLINA BASKETBALL

• Carolina has won 1,950 games, second-most in NCAA history. Kentucky is first with 1,966 and Kansas is third with 1,943.

• Carolina has played in the Final Four an NCAA-record 17 times, including eight times in the last 18 years. Only seven other schools have played in eight or more Final Fours in the 70-year history of the Final Four. The Tar Heels have played in consecutive Final Fours on four previous occasions (1967-68, 1968-69, 1981-82 and 1997-98).

2008-09 Preseason Notebook

• Carolina won the Atlantic Coast Co ference regular-season and Tournament championships in 2007 and 2008, the third time in school history the Tar Heels accomplished that feat in back to-back seasons. UNC won both titles three years in a row from 1967-69. Duke is the only other school to do that (1999-2001).

• Carolina returns all five starters (guards **Wayne Ellington** and **Ty Lawson**, forwards **Marcus Ginyard**, **Tyler Hansbrough** and **Deon Thompson**) for the third time in the last six seasons. That also happened in 2003-04 and 2004-05 (guards Raymond Felton and Jackie Manuel, forwards Sean May, Rashad McCants and Jawad Williams).

• Carolina enters its 24th season in the Dean E. Smith Center with a record there of 265-50 (.841). **Roy Williams** has led UNC to a 70-9 (.886) mark at home in five seasons.

• Williams enters his sixth season as UNC's head coach, his 21st as a collegiate head coach and his 31st on a college bench. His teams are 560-134 overall, a win percentage of .807 that stands third-best in NCAA history. The Tar Heels are 142-33 under his direction.

• Over the last seven years, **Williams** has led his teams at Kansas and North Carolina to 205 wins, more than any other coach in the country (John Calipari is second with 198).

• Williams is one of 12 coaches to win two or more ACC Tournament titles. Only six coaches in ACC history have won three or more – Dean Smith (13), Duke's Mike Krzyzewski (10), Duke's Vic Bubas (4), Georgia Tech's Bobby Cremins (3) and NC State's Everett Case (4) and Norm Sloan (3).

TarkelRive C

• Carolina has won 17 ACC Tournaments, most in league history. The 2009 ACC Tournament is at the Georgia Dome in Atlanta, the fifth time the event is being played in Atlanta. Caro-



lina won the title in 1989, lost in the finals to Georgia Tech in 1985, lost in overtime to NC State in the semis in 1983 (all at the Omni) and lost in the championship game to Duke in the Georgia Dome in 2001.

• Carolina won a school-record 36 games in 2007-08, the third-most wins in ACC history and the ninth 30-win season by the Tar Heels. **Williams** has led UNC to three 30-win seasons in his first five years as head coach and is second all-time with eight 30-win seasons (Mike Krzyzewski has nine).

• In addition, the 2007-08 Tar Heels set school records for most wins in any two-year period (67), three-year period (90) and four-year period (123). The record for most wins in a five-year span is 144 from 1980-81 through 1984-85.

• Ellington and Hansbrough have earned first-team All-ACC Tournament honors in each of the past two seasons. Although Carolina has had more firstteam selections (70) than any other school, no Tar Heel has ever been a three-time selection (there have been 12 in history). Lawson was a first-team selection in 2007 in Tampa, and Ginyard was a first-team selection last year in Charlotte.

· Hansbrough won ACC Tournament MVP honors in 2008. Only four players have earned MVP honors twice (Wake Forest's Len Chappell in 1961 and 1962, UNC's Larry Miller in 1967 and 1968, NC State's Tom Burleson in 1973 and 1974 and Duke's JJ Redick in 2005 and 2006). Miller is also the only Tar Heel to win ACC Player of the Year honors twice (1967 and 1968). Hansbrough was a unanimous selection as the 2008 ACC Player of the Year, joining NC State's David Thompson (1975) and Wake Forest's Josh Howard (2003) as the only unanimous Players of the Year.

• Hansbrough is the first college basketball player to win consensus National Player of the Year honors and return to school since Virginia's Ralph Sampson, who was the consensus winner in 1981 and 1982 and played through the 1983 season (when he won again).

• Hansbrough is the first Associated Press National Player of the Year to return to school since LSU's Shaquille O'Neal, who won the award in 1991. George Glamack (1940 and '41) and Michael Jordan (1983 and '84) are the only Tar Heels to win NPOY honors in multiple seasons. NC State's Thompson (1974 and '75), Sampson, and Duke's Jason Williams (2001 and '02) are the other ACC players to do so.

• Hansbrough has scored 2,168 points, grabbed 943 rebounds, shot 54.3 percent from the floor and is 733 for 945 from the free throw line. He enters the 2008-09 season second at UNC in career scoring, seventh in rebounding, and first in free throws made and attempted.

• Hansbrough needs 602 points to pass Duke's J.J. Redick to become the ACC's all-time leading scorer. He already holds the record for most free throws made by an ACC player and is ninth in NCAA history.

• Hansbrough has won ACC Player of the Week honors nine times (once in 2005-06 and a record-setting eight times last year). UNC's Antawn Jamison (12), Redick (12), Wake Forest's Tim Duncan (11), Hansbrough and NC State's Thompson (9) top the list.

• Hansbrough has earned first-team All-America honors and unanimous first-team All-ACC honors in his first three seasons. The only player to win first-team All-America honors in four collegiate seasons is Purdue's Paul Hoffman, who was a Chicago Herald pick in 1944 and a Helms Foundation choice in 1945-47. No player has ever been a four-time first-team All-ACC selection. Hansbrough is one of 25 three-time All-ACC picks and one of seven ACC players to win first-team All-America honors three times. NC State's David Thompson (1973-75) and Virginia's Ralph Sampson (1981-83) are the only three-time consensus All-Americas in ACC history.

• Danny Green and Ellington rank third and ninth, respectively, in UNC career free throw percentage. Green has made 84.3 percent from the line; Ellington has converted 83.0 percent. Green is also 10th in UNC history with 104 blocked shots

• Carolina holds the NCAA record with 60 1,000-point scorers, including **Hansbrough** (2,168) and **Ellington** (1,092). **Green** (871) needs 129, **Lawson** (794) needs 206 and **Ginyard** (616) needs 384 to reach 1,000. Carolina has had four 1,000-point scorers on the same team twice before – 2001 with Joseph Forte, Brendan Haywood, Jason Capel and Kris Lang and 2005 with Rashad McCants, Jawad Williams, Raymond Felton and Sean May.

• Ginyard, a senior swingman, was Carolina's defensive player of the year in 2007 and '08. Point guard Derrick Phelps (1992-94) and center Brendan Haywood (1999-2001) are the only Tar Heels to win that award three times.

• Seniors **Bobby Frasor**, **Ginyard**, **Green**, **Hansbrough** and **Mike Copeland** have been part of 90 wins over the last three years. The four-year record is 123, established last year by Quentin Thomas.

• Carolina is playing in the EA Sports Maui Invitational for the fourth time. The Tar Heels won the event in 1999-2000 and 2004-05 and reached the finals in 1995-96. **Williams** also led Kansas to the Maui title in 1996-97.

· Should North Carolina be ranked No. 1 in the nation in any week of the 2008-09 AP poll, it would mark the 18th season in which UNC reached No. 1 and the third straight year in which UNC was No. 1. The AP has ranked Carolina No. 1 at least once in three straight seasons on four previous occasions - 1957-59, 1982-84, 1986-88 and 1993-95. The AP has ranked UNC No. 1 in its preseason poll six times prior to 2008-09 (1977-78, 1981-82, 1983-84, 1986-87, 1993-94 and 2007-08). The last school to be ranked No. 1 in consecutive preseason polls by the AP was UNLV in 1989-90 and 1990-91.



### **2008-09 PREVIEW** CAROLINAB

### Q & A with Roy Williams on 2008-09:

TarHeelBlue.com sat down for a wide-ranging interview with head coach Roy Williams covering the 2008-09 season. Some of Williams's quotes from that conversation are excerpted below:

### **THOUGHTS ON 2008-09**

"When you describe our team you would describe a very experienced team and a very talented team, and that's what I've always said you want experienced talent. We don't want our kids to think about a record. Our fans, the media and everybody else will put enough pressure on them, but we have to improve on things that will make our team better. I am going to convince our players that it isn't only what you accomplish at the end of the season. If that is all you are worried about then you are not going to do the job every single day to improve and then you won't even be around in March or April."

### **LESSONS FROM 2008**

"We have to focus on how did we lose that last game in the Final Four. We lost because we weren't as aggressive and didn't have the same intensity

as Kansas did. They came out and hit us right between the eyes and it took us a while to recover. ... We went out and said, 'Wow, we're in the Final Four,' and Kansas came out thinking they were in a fight right from the start. We didn't realize we were until all of a sudden they are kicking our tails. Now when I say, 'Let's not go out there and tiptoe through the tulips,' they are going to know what I am saying."

### **BETTER TEAM DEFENSE**

"There's no question we became an above average defensive team, but we've got to be even better this year. This may be one of those years we take the rims off the baskets for the first week of practice, not just the first day.

"We've got to be better individual defenders, and some of that is giving a more consistent effort. Our kids give good effort overall, but to win championships it has to be more consistent and it has to be more intelligent. If they do those kinds of things then they can become better individual defenders. The next step is to become better defenders away from the ball, because then your team becomes better defensively."

### FORCING TEMPO

"We want to create more opportunities and possessions with our defense by playing a faster tempo. More people get to play more with a faster tempo. But with this kind of team I am going to push them more. There's no need to put up with anything mediocre now. If you are not going to do it right, there is somebody else who will do it right. They may not like it when it happens, but they are going to like the overall objective. It's going to be a lot more attention to detail and suffer the consequences if you don't do the small things."

### **ON HANSBROUGH**

"What more can you say about Tyler? He's one of the most competitive people I've ever been around, he sets an incredible example with his work ethic and he plays hard on virtually every possession - even in practice. He has made so many big plays in the past three years it's hard to keep track of them. The bottom line is he has worked hard for and earned every award he's been given and he's going to go down as one of the greatest players ever to



play college basketball.

"And with all that he has accomplished, he's never satisfied with his game."

### THE FRESHMEN

"The big guys should make more of an immediate impact because [we only have] two experienced post players in Deon (Thompson) and Tyler. You always need four of those guys. Drew gives us another true point guard."

### NCAA CAREER FREE THROWS MADE LEADERS

UNC CAREEF	SCORING L	EADERS	
Player	Seasons	Pts.	
1. Phil Ford	1974-78	2,290	
2. Tyler Hansbrough	2005-present	2,168	
CAREER SCORING	LEADERS,		ERS
Player	School	Seasons	Pts.
1. J.J. Redick	Duke	2002-06	2,769
2. Johnny Dawkins	Duke	1982-86	2,556
3. Rodney Monroe	NC State	1987-91	2,551
4. Bryant Stith	Virginia	1988-92	2,516
5. Christian Laettner	Duke	1988-92	2,460
6. Mike Gminski	Duke	1976-80	2,323
7. Jeff Lamp	Virginia	1977-81	2,317
8. David Thompson	NC State	1972-75	2,309
9. Phil Ford	UNC	1974-78	2,290
10. Juan Dixon	Maryland	1997-02	2,269
11. Ralph Sampson	Virginia	1979-83	2,228
12. Matt Harpring	Ga. Tech	1994-98	2,225
13. Randolph Childress	Wake Forest	1990-95	2,208
14. Mark Price	Ga. Tech	1982-86	2,193
15. Tyler Hansbrough	UNC	2005-	2,168

#### UNC CAREER REBOUNDING LEADERS Plavor Sageone Doh

Flayel	Jeasons	Rep.
1. Sam Perkins	1980-84	1,167
2. George Lynch	1989-93	1,097
3. Billy Cunningham	1962-65	1,062
4. Antawn Jamison	1995-98	1,027
5. Mitch Kupchak	1972-76	1,006
6. Brad Daugherty	1982-86	1,003
7. Tyler Hansbrough	2005-present	943

	Last					
Player, Team	Season	Yrs.	G	FT	FTA	Pct.
1. Dickie Hemric, Wake Forest	1955	4	104	905	1,359	66.6
2. Pete Maravich, LSU	1970	3	83	893	1,152	77.5
3. Oscar Robertson, Cincinnati	1960	3	88	869	1,114	78.0
4. Caleb Green, Oral Roberts	2007	4	128	852	1,134	75.1
5. Don Schlundt, Indiana	1955	4	94	826	1,076	76.8
6. Troy Bell, Boston College	2003	4	122	810	933	86.8
7. Bill Bradley, Princeton	1965	3	83	791	903	87.6
8. Alonzo Mourning, Georgetown	1992	4	120	771	1,023	75.4
9. Derrick Chievous, Missouri	1988	4	130	764	963	79.3
10. Eddie Benton, Vermont	2008	4	104	739	891	82.9
11. Tyler Hansbourgh, North Carolina	active	3	108	733	945	77.6

### NCAA CAREER FREE THROW ATTEMPTS LEADERS

	Last					
Player, Team	Season	Yrs.	G	FT	FTA	Pct.
1. Dickie Hemric, Wake Forest	1955	4	104	905	1,359	66.6
2. Pete Maravich, LSU	1970	3	83	893	1,152	77.5
3. Caleb Green, Oral Roberts	2007	4	128	852	1,134	75.1
4. Oscar Robertson, Cincinnati	1960	3	88	869	1,114	78.0
5. Don Schlundt, Indiana	1955	4	94	826	1,076	76.8
6. Howard Crittenden, Murray St.	1956	4	104	731	1,041	70.2
7. Alonzo Mourning, Georgetown	1992	4	120	771	1,023	75.4
8. Danya Abrams, Boston College	1997	4	122	698	1,003	69.6
9. Jesse Arnelle, Penn St.	1955	4	102	662	992	66.7
10. Nick Werkman, Seton Hall	1964	3	71	649	980	66.2
11. David Robinson, Navy	1987	4	127	604	964	62.7
12. Derrick Chievous, Missouri	1988	4	130	764	963	79.3
13. Joe Holup, Geo. Washington	1956	4	104	714	961	74.3
14. Michael Anderson, Drexel	1988	4	115	705	958	73.6
15. Byron Houston, Oklahoma St.	1992	4	127	698	957	72.9
16. Chris Monroe, George Washington	2003	4	118	719	955	75.3
17. Steve Rogers, Middle Tenn. St. & Alabama St.	. 1992	4	113	713	955	74.7
18. Dom Flora, Washington & Lee	1958	4	109	696	954	73.0
19. Bryant Reeves, Oklahoma St.	1995	4	136	618	953	64.8
20, Larry Chanay, Montana St.	1960	4	101	696	947	73.5
21. Tyler Hansbourgh, North Carolina	2008	3	108	733	945	77.6



## PLAYER PROFILESCAROTINABASKETBALL



# mike COPELAND #40

senior
 winston-salem, n.c.

### NOTING COPELAND

One of five scholarship seniors • Suffered a torn anterior cruciate ligament in his right knee in a pickup game in May 2008 • Had corrective surgery in early June • Could be out of action until mid-season • Has played in 61 games with 72 points and 53 rebounds • Has made 58.7 percent of his shots from the floor.

### JUNIOR SEASON (2007-08)

Appeared in a career-high 25 games, scoring 30 points and grabbing 21 rebounds • Made 12 of 18 shots from the floor and had a career-high eight blocked shots • Matched his career-high with eight points against Kent State • Grabbed five rebounds against Kent State and four in both games against Virginia Tech • Came off the bench in the ACC Tournament semifinal against the Hokies and gave the Tar Heels a lift with a basket and four boards • Saw action in four NCAA Tournament games.

### SOPHOMORE SEASON (2006-07)

Played in 20 games, scoring 18 points and grabbing 15 rebounds • Made 7 of 14 shots from the floor (50.0 percent) • Netted a season-high four points against both Rutgers and Miami • Also had three points against Wake Forest • Pulled down a seasonhigh three rebounds against Gardner-Webb and Penn.

### FRESHMAN SEASON (2005-06)

Played in 16 games, scoring 24 points and pulling down 17 rebounds • Made 8 of 14 shots from the floor (57.1 percent) and 8 of 12 from the free throw line (66.7 percent) • Scored a season-high eight points, including 6 of 6 from the line, and had five rebounds against Cleveland State • Scored six points in home win over Virginia and five in home victory over Maryland.

### PREP/PERSONAL

Named second-team all-state at R.J. Reynolds High School in Winston-Salem by the Associated Press in 2005 • A two-time All-Central Piedmont Conference pick • The 2005 CPC Player of the Year • As a senior, averaged 17.8 points, 9.1 rebounds and 4.1 blocks per game • Attended same high school as former Carolina teammate Reyshawn Terry • Both Copeland and Terry played for head coach Howard West at R.J. Reynolds • Honor roll student in high school • Born Michael Edward Copeland on March 25, 1986, in Richmond, Va. • Son of Michael and Carolyn Copeland • Majoring in African studies and Afro-American studies.

THE COPELAND FILE
Full Name:
Michael Edward Copeland
Born:
March 25, 1986, in Richmond, Va.
Parents:
Michael & Carolyn Copeland
Prep Coach:
Howard West
Major:
African and Afro-American Studies

r.j. reynolo





ob Leverone, Jeffrey Camarati, Robert Crawford


COPELAND'S CAREER STATISTICS																			
YEAR	GP-GS	MIN	AVG	FGM-A	РСТ	3FGM-A	PCT	FTM-A	PCT	OFF	DEF	REB	AVG	Α	то	в	s	PTS	AVG
2005-06	16-0	46	2.9	8-14	57.1	0-0	_	8-12	66.7	3	14	17	1.1	0	3	1	0	24	1.5
2006-07	20-0	43	2.2	7-14	50.0	0-0	_	4-6	66.7	6	9	15	0.8	5	1	1	2	18	0.9
2007-08	25-0	102	4.1	12-18	66.7	0-0	_	6-9	66.9	8	13	21	0.8	3	14	8	0	30	1.2
TOTALS	61-0	191	3.1	27-46	58.7	0-0	_	18-27	66.7	17	36	53	0.9	8	18	10	2	72	1.2

### **ALLPLAYER PROFILES** CAROLINAB

### GET TO KNOW MIKE

Hobby: Playing video games
Favorite video game: NBA 2K8
Favorite TV show: Martin
Nobody can believe I watch: Lifetime
Favorite movie: Transformers
Favorite musical performers: Usher
If I could play another sport at Carolina, it
would be: Baseball
I chose my jersey number because of: Joseph
Forte
The best player I've ever guarded: Josh Smith
My greatest sports moment: Becoming a Tar Heel
I pretended to be as a kid: Michael Jordan
Favorite NBA player: LeBron James
Favorite former Carolina basketball player:
Michael Jordan
This summer I worked on this part of my game:
My shot
I did this for fun this summer: Rehabbed my
knee
Talent I have outside of basketball: Swimming
Non-basketball skill (or activity) I wish I could do better: Ping pong
Person in history I'd most like to meet: Martin
Luther King Jr.
People I admire the most and why: My family,
because they have done so much for me.
My SportsCenter dream highlight would be:
Dunking on LeBron James
The best thing about going to school at
Carolina is: Playing for Coach Williams
The best part about being a Tar Heel basketball
player is: Playing for the best program in the
country





AROLINA BASKETS



Mike Copeland

TarHeelBlue.com>

### PLAYER PROFILES BASKETBAL 6411N



## • \

### **CAREER NOTES**

Started 38 of 71 career games as a Tar Heel • Has more assists than turnovers in 48 games • Has 207 assists and 106 turnovers • Made the ACC All-Freshman Team in 2005-06 when he started every game at the point for UNC • Scored a career-high 17 points in a home win over NC State as a freshman.

Cleared by doctors for on-court action in early July 2008.

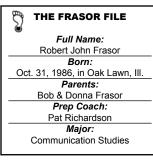
### JUNIOR SEASON (2007-08)

Carolina's defensive player of the game five times in the first 12 games of the season • Tore his left anterior cruciate ligament while going for a steal midway through the second half of the December 27 win over Nevada • Was UNC's defensive player of the game and had five points, an assist, a block and two steals against Nevada • Underwent reconstructive surgery on his left knee on Jan. 14, 2008 • Won the team's scholar-athlete award for 2007-08.

Averaged 16.3 minutes a game • Saw action at both guard positions • Was 9 for 30 from three-point range • Had 25 assists and 10 turnovers, an outstanding assist-error ratio of 2.5 to 1.

### 2007-08 **GAME HIGHLIGHTS**

Had five points and four assists in win over Davidson • Hit two threepointers and scored six points and had two assists and no turnovers in 14 minutes against SC State • That was the first time he hit two threes in a game since the Ohio State win in November 2006 • Had four assists and no turnovers in 11 minutes against ODU • Played 29 minutes against BYU, his longest stint since he played 30 against George Mason in the final game of the 2005-06 season • Had two assists and was Carolina's defensive player of the game as helped the Tar Heels hold BYU to 40.3 percent shooting from the floor • Started at Ohio State for the first time since the fifth game of his sophomore season • Did not score, but had five rebounds, three assists, a block and a steal in 66-55 win over the Buckeyes • Scored a season-high nine points on three three-pointers and added two assists and three steals at Kentucky • Matched his career high with three from beyond the arc (Gonzaga in 2006) • Back-to-back threes 32 seconds apart gave Carolina an 18-point lead in the second half • Had three assists and was Carolina's defensive player of the game at Penn.

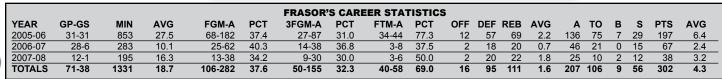


senior
 blue island, ill.
 brother rice hs

### SOPHOMORE SEASON (2006-07)

Had 46 assists and 21 turnovers • Played in 28 games • Had more assists than turnovers in 15 games • Averaged 17.4 minutes in the first seven games and 7.7 minutes in 21 games after injuring his foot • Attempted only eight free throws all year • Missed 10 games in two different stretches due to an injured right foot • Started at the point in the first five games through the







### **BOBBY FRASOR, GAME-BY-GAME**

				OR, G							
				2005-06	;						
Game	FG	3FG	FT	REB	PF	PTS	Α	то		STL	
Gardner-Webb*	1-6	0-4	0-1	0-2-2	1	2	7	5	0	1	21
Cleveland State* UCSB*	3-4 4-8	2-2 2-4	0-0	0-0-0	1 1	8 12	2	<u>1</u> 4	10	0	19 25
Illinois*	3-6	1-3	0-1	1-0-1	1	7	2	2	0	3	25 34
at Kentucky*	3-0	1-3	2-2	0-1-1	2	9	2	2	0	<u> </u>	33
Saint Louis*	2-6	0-1	0-0	0-3-3	1	4	12	2	0	5	33
Santa Clara*	5-6	2-3	1-1	1-4-5	1	13	4	2	0	1	29
at USC*	2- <b>10</b>	1-5	0-0	0-1-1	1	5	5	7	0	2	29
UNC Asheville*	2-6	0-3	0-0	0-1-1	2	4	2	0	1	1	24
Davidson*	0-4	0-3	0-0	1-3-4	1	0	5	2	0	0	23
NC State*	6-9	1-2	4-6	1-2-3	2	17	4	3	0	1	27
at Virginia Tech*	2-5	1-3	1-1	1-3-4	3	6	6	4	0	0	31
Miami* at Virginia*	2-6 1-6	2- <b>6</b> 1-4	0-0 2-2	0-0-0	4	6 5	6	1	0	0	31 28
at Florida State*	0-2	0-1	0-0	0-2-2	2	0	6	4	0	0	20
Boston College*	0-2	0-0	2-2	1-1-2	2	2	4	2	0	0	26
Arizona*	2-7	1-3	0-0	0-1-1	0	5	9	0	0	0	28
at Maryland*	2-6	1-5	0-0	0-3-3	2	5	5	4	0	0	32
Clemson*	4-8	1-2	7-8	0-3-3	0	16	0	4	1	3	29
Duke*	4-9	0-2	2-2	0-2-2	2	10	2	3	1	0	25
at Miami*	5-8	2-4	1-2	0-1-1	0	13	2	0	0	0	33
Georgia Tech*	0-4	0-2	1-2	0-2-2	0	1	8	3	0	2	28
at Wake Forest*	1-3	0-1	3-4	1-4-5	1	5	2	5	0	0	30
at NC State*	0-4	0-2	0-0	0-4-4	2	0	6	2	1	0	26
Maryland*	2-8	2-4	0-0	<u>2-1-3</u>	2	6	4	1	1	3	25
Virginia* at Duke*	<u>3-3</u> 3-9	<u>1-1</u> 2-3	<u>1-2</u> 2-2	<u>0-2-2</u> 1-2-3	0	8 10	3 5	<u>1</u> 4	0	0	20 29
at Duke* Virginia (ACC)*	0-2	0-2	0-0	<u>1-2-3</u> 1-0-1	<u>0</u> 5	<u>10</u> 0	2	4	0	0	16
BC (ACC)*	2-7	1-3	1-2	0-3-3	2	6	4	3	0	2	31
Murray St. (NCAA)*	3-5	1-3	2-2	0-3-3	1	9	2	2	0	0	29
GMason (NCAA)*	1-5	1-2	0-0	1-1-2	1	3	3	1	0	0	30
	~										
				2006-07							
Game	FG	3FG	FT	REB	PF	PTS	A	то		STL	
vs. Sacred Heart*	1-2	1-1	0-0	0-0-0	1	3	4	1	0	1	17
vs. Winthrop* Gardner-Webb*	<u>1-2</u> 2-4	0-1 1-2	0-0	0-1-1 0-1-1	0	2	5 3	1 1	0	2	22 16
vs. Gonzaga*	<u>2-4</u> 4-9	3-6	0-0	0-1-1	2	<u>5</u> 11	2	1	0	1	19
vs. Tennessee*	1-5	1-3	0-0	1- <b>4-5</b>	2	3	1	1	0	0	19
Ohio State	2-4	2-4	0-0	0-0-0	1	6	3	0	0	1	17
Kentucky	0-1	0-1	0-0	0-0-0	2	0	3	1	0	0	12
High Point				DNP, in							
UNC Asheville				DNP, in	juries						
Florida Atlantic				DNP, in							
at Saint Louis				DNP, in							
Rutgers				DNP, in							
Dayton Penn	2-2		0-0	DNP, in			2	•	_		_
	/-/										
		<u>1-1</u> 0-1		0-0-0	0	2		0	0	0	7
Florida State	1-2	0-1	0-0	0-0-0	0	2	0	1	0	1	6
Florida State Virginia	1-2 0-3	0-1 0-2	0-0 0-0	0-0-0 0-1-1	0 2	2 0	0 2	1 0	0	1 0	6 9
Florida State Virginia at Virginia Tech	1-2	0-1	0-0	0-0-0 0-1-1 0-1-1	0 2 1	2 0 1	0 2 1	1	0	1	6
Florida State Virginia	1-2 0-3	0-1 0-2	0-0 0-0	0-0-0 0-1-1 0-1-1 DNP, in	0 2 1 jured	2 0 1 right for	0 2 1 ot	1 0	0	1 0	6 9
Florida State Virginia at Virginia Tech at Clemson	1-2 0-3	0-1 0-2	0-0 0-0	0-0-0 0-1-1 0-1-1 DNP, in DNP, in	0 2 1 jured	2 0 1 right foo right foo	0 2 1 ot ot	1 0	0	1 0	6 9
Florida State Virginia at Virginia Tech at Clemson Georgia Tech at Wake Forest at Arizona	1-2 0-3	0-1 0-2	0-0 0-0	0-0-0 0-1-1 0-1-1 DNP, in	0 2 jured jured	2 0 1 right foo right foo	0 2 1 ot ot ot	1 0	0	1 0	6 9
Florida State Virginia at Virginia Tech at Clemson Georgia Tech at Wake Forest at Arizona Miami	1-2 0-3 0-1 0-0	0-1 0-2 0-1	0-0 0-0 1-2	0-0-0 0-1-1 0-1-1 DNP, in DNP, in DNP, in 0-0-0	0 2 jured jured jured jured	2 0 right foo right foo right foo 0	0 2 0t 0t 0t 0t 2	1 0 1 2	0 0 0 0 0	1 0 0	6 9 6 9
Florida State Virginia at Virginia Tech at Clemson Georgia Tech at Wake Forest at Arizona Miami at NC State	1-2 0-3 0-1 0-0 0-2	0-1 0-2 0-1 0-0 0-0 0-2	0-0 0-0 1-2 0-0	0-0-0 0-1-1 DNP, in DNP, in DNP, in DNP, in 0-0-0 0-0-0	0 2 jured jured jured 1 0	2 0 right for right for right for right for 0 0	0 2 1 ot ot ot ot 2 0	1 0 1 2 1	0 0 0 0 0 0 0 0 0 0 0 0 0 0 0 0 0 0 0 0	1 0 0 0 1	6 9 6 9 9 6
Florida State Virginia at Virginia Tech at Clemson Georgia Tech at Wake Forest at Arizona Miami at NC State at Duke	1-2 0-3 0-1 0-0 0-2 1-2	0-1 0-2 0-1 0-0 0-0 0-2 0-1	0-0 0-0 1-2 0-0 0-0 0-0 0-0	0-0-0 0-1-1 DNP, in DNP, in DNP, in DNP, in 0-0-0 0-0-0 0-2-2	0 2 jured jured jured 1 0 0	2 0 right for right for right for 0 0 2	0 2 1 ot ot ot 2 0 1	1 0 1 2 1 0	0 0 0 0	1 0 0 1 2	6 9 6 9 6 12
Florida State Virginia at Virginia Tech at Clemson Georgia Tech at Wake Forest at Arizona Miami at NC State at Duke Wake Forest	1-2 0-3 0-1 0-1 0-0 0-2 1-2 1-2	0-1 0-2 0-1 0-0 0-0 0-2 0-1 1-2	0-0 0-0 1-2 0-0 0-0 0-0 0-0 0-0	0-0-0 0-1-1 DNP, in DNP, in DNP, in 0-0-0 0-0-0 0-2-2 0-0-0	0 2 jured jured jured 1 0 0 0	2 0 right for right for right for 0 0 2 3	0 2 1 ot ot ot 2 0 1 1	1 0 1 2 1 0 1	0 0 0 0 0 0 0 0	1 0 0 1 2 2	6 9 6 9 6 12 8
Florida State Virginia at Virginia Tech at Clemson Georgia Tech at Wake Forest at Arizona Miami at NC State at Duke Wake Forest Virginia Tech	1-2 0-3 0-1 0-0 0-0 0-2 1-2 1-2 0-1	0-1 0-2 0-1 0-0 0-0 0-2 0-1 1-2 0-1	0-0 0-0 1-2 0-0 0-0 0-0 0-0 0-0 0-2	0-0-0 0-1-1 DNP, in DNP, in DNP, in 0-0-0 0-0-0 0-2-2 0-0-0 0-1-1	0 2 jured jured jured 1 0 0 0 0	2 0 1 right for right for right for 0 0 2 3 0	0 2 1 ot ot ot 2 0 1 1 0	1 0 1 2 1 0 1 0	0 0 0 0 0 0 0 0 0 0	1 0 0 1 2 2 0	6 9 6 9 6 12 8 5
Florida State Virginia at Virginia Tech at Clemson Georgia Tech at Make Forest at Arizona Miami at NC State at Duke Wake Forest Virginia Tech at Boston College	1-2 0-3 0-1 0-0 0-2 1-2 1-2 1-2 0-1 0-1	0-1 0-2 0-1 0-0 0-2 0-1 1-2 0-1 0-0	0-0 0-0 1-2 0-0 0-0 0-0 0-0 0-0 0-0 0-2 0-0	0-0-0 0-1-1 DNP, in DNP, in DNP, in 0-0-0 0-0-0 0-0-0 0-2-2 0-0-0 0-1-1 0-0-0	0 2 jured jured jured 1 0 0 0 0 0	2 0 1 right for right for right for 0 0 2 3 0 0 0	0 2 1 ot ot ot 2 0 1 1 0 2	1 0 1 2 1 0 1 0 1 0	0 0 0 0 0 0 0 0 0 0 0 0	1 0 0 1 2 2 0 0	6 9 6 9 6 12 8 5 5
Florida State Virginia at Virginia Tech at Clemson Georgia Tech at Wake Forest at Arizona Miami at NC State at Duke Wake Forest Virginia Tech at Boston College NC State	1-2 0-3 0-1 0-0 0-2 1-2 1-2 1-2 0-1 0-1 1-3	0-1 0-2 0-1 0-0 0-2 0-1 1-2 0-1 0-0 0-1	0-0 0-0 1-2 0-0 0-0 0-0 0-0 0-2 0-0 1-2	0-0-0 0-1-1 DNP, in DNP, in DNP, in DNP, in 0-0-0 0-0-0 0-2-2 0-0-0 0-2-2 0-0-0 0-1-1 0-0-0 0-0-0	0 2 jured jured jured 1 0 0 0 0 0 1	2 0 1 right for right for right for 0 0 2 3 0 0 3	0 2 1 ot ot ot 2 0 1 1 0 2 4	1 0 1 2 1 0 1 0 1 0 1 1	0 0 0 0 0 0 0 0 0 0 0 0 0 0	1 0 0 1 2 2 0 0 1	6 9 6 12 8 5 5 14
Florida State Virginia at Virginia Tech at Clemson Georgia Tech at Wake Forest at Arizona Miami at NC State at Duke Wake Forest Virginia Tech at Boston College NC State at Maryland	1-2 0-3 0-1 0-0 0-2 1-2 1-2 1-2 0-1 0-1 1-3 2-5	0-1 0-2 0-1 0-1 0-2 0-1 1-2 0-1 0-1 0-0 0-1 1-3	0-0 0-0 1-2 0-0 0-0 0-0 0-0 0-0 0-0 0-2 0-0 1-2 0-0	0-0-0 0-1-1 0-1-1 DNP, in DNP, in DNP, in 0-0-0 0-0-0 0-2-2 0-0-0 0-2-2 0-0-0 0-1-1 0-0-0 0-0-0 0-0-0 0-2-2	0 2 1 jured jured jured 1 0 0 0 0 1 1	2 0 1 right for right for right for 0 0 2 3 0 0 3 5	0 2 1 ot ot ot 0 1 1 0 2 4 3	1 0 1 2 1 0 1 0 1 1 0 1 1 0	0 0 0 0 0 0 0 0 0 0 0 0 0 0 0	1 0 0 1 2 2 0 0 1 2	6 9 6 12 8 5 5 14 14
Florida State Virginia at Virginia Tech at Clemson Georgia Tech at Make Forest at Arizona Miami at NC State at Duke Wake Forest Virginia Tech at Boston College NC State at Maryland at Georgia Tech*	1-2 0-3 0-1 0-0 0-2 1-2 1-2 1-2 0-1 0-1 1-3 2-5 1-2	0-1 0-2 0-1 0-1 0-2 0-2 0-1 1-2 0-1 0-1 0-0 0-1 1-3 1-2	0-0 0-0 1-2 0-0 0-0 0-0 0-0 0-0 0-0 0-2 0-0 1-2 0-0 0-0	0-0-0 0-1-1 0-1-1 DNP, in DNP, in DNP, in 0-0-0 0-0-0 0-0-0 0-2-2 0-0-0 0-1-1 0-0-0 0-1-1 0-0-0 0-2-2 0-1-1	0 2 1 jured jured jured 1 0 0 0 0 0 0 1 1 3	2 0 1 right for right for right for 0 0 2 3 0 0 0 3 5 3	0 2 1 ot ot 2 0 1 1 0 2 4 3 1	1 0 1 2 1 0 1 0 1 1 0 0 0	0 0 0 0 0 0 0 0 0 0 0 0 0 0 0 0 0	1 0 0 1 2 2 0 0 1 2 0 0 1 2 0	6 9 6 12 8 5 5 5 14 14 9
Florida State Virginia at Virginia Tech at Clemson Georgia Tech at Wake Forest at Arizona Miami at NC State at NC State Wake Forest Virginia Tech at Boston College NC State at Maryland at Georgia Tech* Duke	1-2 0-3 0-1 0-1 0-2 1-2 1-2 1-2 0-1 0-1 1-3 2-5 1-2 1-2	0-1 0-2 0-1 0-0 0-2 0-1 1-2 0-1 1-2 0-1 1-3 1-2 0-0	0-0 0-0 1-2 0-0 0-0 0-0 0-0 0-0 0-0 0-2 0-0 1-2 0-0 0-0 1-2	0-0-0 0-1-1 0-1-1 DNP, in DNP, in DNP, in 0-0-0 0-0-0 0-2-2 0-0-0 0-1-1 0-0-0 0-1-1 0-2-2 0-0-0 0-1-1 0-0-0	0 2 1 jured jured jured 1 0 0 0 0 0 0 1 1 1 3 2	2 0 1 right for right for right for 0 0 2 3 0 0 0 3 5 5 3 3	0 2 1 ot ot 0 1 1 0 2 4 3 1 2	1 0 1 2 1 0 1 0 1 1 0 0 1 1 0 0 1	0 0 0 0 0 0 0 0 0 0 0 0 0 0 0 0 0 0 0	1 0 0 1 2 2 0 0 1 2 0 0 0 1 2 0 0	6 9 6 12 8 5 5 5 14 14 9 9
Florida State Virginia at Virginia Tech at Clemson Georgia Tech at Wake Forest at Arizona Miami at NC State at Duke Wake Forest Virginia Tech at Boston College NC State at Maryland at Georgia Tech* Duke vs. FSU (ACC)	1-2 0-3 0-1 0-0 0-2 1-2 1-2 1-2 0-1 0-1 1-3 2-5 1-2	0-1 0-2 0-1 0-0 0-2 0-1 1-2 0-1 1-3 1-2 0-0 1-1	0-0 0-0 1-2 0-0 0-0 0-0 0-0 0-0 0-0 0-0 0-2 0-0 0-2 0-0 1-2 0-0 0-0 0-0	0-0-0 0-1-1 0-1-1 DNP, in DNP, in DNP, in 0-0-0 0-0-0 0-2-2 0-0-0 0-2-2 0-0-0 0-1-1 0-0-0 0-2-2 0-1-1 0-0-0 0-2-2 0-1-1	0 2 1 jured jured jured 1 0 0 0 0 0 0 1 1 3	2 0 1 right foo right foo right foo 0 0 2 3 0 0 0 3 5 5 3 3 3 3	0 2 1 ot ot ot 2 0 1 1 0 2 4 3 1 2 0	1 0 1 2 1 0 1 0 1 1 0 0 0	0 0 0 0 0 0 0 0 0 0 0 0 0 0 0 0 0	1 0 0 1 2 2 0 0 1 2 0 0 1 2 0	6 9 6 12 8 5 5 5 14 14 9 9 7
Florida State Virginia at Virginia Tech at Clemson Georgia Tech at Wake Forest at Arizona Miami at NC State at Duke Wake Forest Virginia Tech at Boston College NC State at Maryland at Georgia Tech* Duke vs. FSU (ACC) vs. BC (ACC)	1-2 0-3 0-1 0-0 1-2 1-2 0-1 0-1 1-3 2-5 1-2 1-2 1-2 1-2 1-2 1-1 2-4	0-1 0-2 0-1 0-0 0-2 0-1 1-2 0-1 0-0 0-1 1-3 1-2 0-0 1-1 1-1	0-0 0-0 1-2 0-0 0-0 0-0 0-0 0-0 0-0 0-2 0-0 1-2 0-0 0-0 1-2	0-0-0 0-1-1 0-1-1 DNP, in DNP, in DNP, in 0-0-0 0-0-0 0-2-2 0-0-0 0-1-1 0-0-0 0-1-1 0-2-2 0-0-0 0-1-1 0-0-0	0 2 jured jured jured 1 0 0 0 0 0 1 1 3 2 1	2 0 1 right for right for right for 0 0 2 3 0 0 0 3 5 5 3 3	0 2 1 ot ot 0 1 1 0 2 4 3 1 2	1 0 1 2 1 0 1 0 1 1 0 0 1 0 0 1 0	0 0 0 0 0 0 0 0 0 0 0 0 0 0 0 0 0 0 0	1 0 0 1 2 2 0 0 1 2 0 0 0 1 2 0 0 0 0	6 9 6 12 8 5 5 5 14 14 9 9 7 8
Florida State Virginia at Virginia Tech at Clemson Georgia Tech at Wake Forest at Arizona Miami at NC State at Duke Wake Forest Virginia Tech at Boston College NC State at Maryland at Georgia Tech* Duke vs. FSU (ACC)	1-2 0-3 0-1 0-1 0-2 1-2 1-2 1-2 0-1 0-1 1-3 2-5 1-2 1-2 1-2 1-1	0-1 0-2 0-1 0-0 0-2 0-1 1-2 0-1 1-3 1-2 0-0 1-1	0-0 0-0 1-2 0-0 0-0 0-0 0-0 0-0 0-0 0-0 1-2 0-0 0-0 1-2 0-0 0-0 0-0 0-0	0-0-0 0-1-1 DNP, in DNP, in DNP, in 0-0-0 0-2-2 0-0-0 0-2-2 0-0-0 0-1-1 0-0-0 0-2-2 0-1-1 0-0-0 0-2-2 0-1-1 0-0-0 0-2-2 0-1-1	0 2 1 jured jured 1 0 0 0 0 0 1 1 3 2 1 1	2 0 1 right foo right foo right foo 0 0 2 3 0 0 0 3 5 3 3 3 3 5	$\begin{array}{c} 0\\ 2\\ 1\\ \text{ot}\\ \text{ot}\\ 0\\ 1\\ 1\\ 0\\ 2\\ 4\\ 3\\ 1\\ 2\\ 0\\ 0\\ 0\\ \end{array}$	1 0 1 2 1 0 0 1 1 0 0 1 0 0 1 0 1	0 0 0 0 0 0 0 0 0 0 0 0 0 0 0 0 0 0 0	1 0 0 1 2 2 0 0 1 2 0 0 1 2 0 0 0 0 0 0	6 9 6 12 8 5 5 5 14 14 9 9 7
Florida State Virginia at Virginia Tech at Clemson Georgia Tech at Wake Forest at Arizona Miami at NC State at NC State at Duke Wake Forest Virginia Tech at Boston College NC State at Maryland at Georgia Tech* Duke vs. FSU (ACC) vs. NC State (ACC)	1-2 0-3 0-1 0-2 1-2 1-2 0-1 0-1 1-3 2-5 1-2 1-2 1-2 1-2 1-1 2-4 0-0	0-1 0-2 0-1 0-2 0-1 1-2 0-1 1-2 0-1 0-1 1-3 1-2 0-0 1-1 1-1 1-1 0-0	0-0 0-0 1-2 0-0 0-0 0-0 0-0 0-0 0-0 0-0 1-2 0-0 0-0 1-2 0-0 0-0 0-0 0-0 0-0 0-0 0-0	0-0-0 0-1-1 0-1-1 DNP, in DNP, in DNP, in DNP, in DNP, in 0-0-0 0-0-0 0-0-0 0-0-0 0-1-1 0-0-0 0-2-2 0-1-1 0-0-0 0-2-2 0-1-1 0-0-0 0-2-2 1-0-1	0 2 1 jured jured 1 0 0 0 0 0 0 0 0 1 1 3 2 1 1 0	2 0 1 right foo right foo right foo 0 0 2 3 0 0 0 3 5 3 3 3 5 0 0	0 2 1 0 0 1 2 0 1 1 0 2 4 3 3 1 2 0 0 2 2	1 0 1 2 1 0 1 0 1 0 1 0 0 1 0 0 1 2	0 0 0 0 0 0 0 0 0 0 0 0 0 0 0 0 0 0 0	1 0 0 1 2 2 0 0 1 2 0 0 0 1 2 0 0 0 0 0	6 9 6 12 8 5 5 14 14 9 9 7 8 10
Florida State Virginia at Virginia Tech at Clemson Georgia Tech at Wake Forest at Arizona Miami at NC State at NC State at Duke Wake Forest Virginia Tech at Boston College NC State at Maryland at Georgia Tech* Duke vs. FSU (ACC) vs. NC State (ACC) vs. Mich St (NCAA)	1-2 0-3 0-1 0-1 1-2 1-2 1-2 1-2 1-2 1-2 1-3 2-5 1-2 1-2 1-1 2-4 0-0 1-2 1-1 2-4 0-0 0-0 0-0 0-0	0-1 0-2 0-1 0-1 0-2 0-1 1-2 0-1 1-2 0-0 0-1 1-3 1-2 0-0 0-1 1-1 1-1 0-0 0-1 0-0 0-0 0-0 0-0	0-0 0-0 1-2 0-0 0-0 0-0 0-0 0-0 0-0 0-0 1-2 0-0 0-0 0-0 0-0 0-0 0-0 0-0 0-0 0-0 0	0-0-0 0-1-1 DNP, in DNP, in DNP, in DNP, in DNP, in 0-0-0 0-0-0 0-0-0 0-0-0 0-0-0 0-1-1 0-0-0-0 0-0-0-0 0-0-0-0 0-0 0-0-0 0-0-0 0-0-0 0-0-0 0-0-0 0-0-0 0-0-0 0-0-0 0-0-0 0-0-0 0-0-0 0-0-0 0-0-0 0-0-0 0-0-0 0-0 0-0 0-0-0 00-0 000000	0 2 1 jured jured 1 0 0 0 0 0 0 0 0 1 1 1 3 2 1 1 0 0 0 0 1 1 1 0 0 0 0 1 1 1 0 0 0 0 1 1 1 0 0 0 0 1	2 0 1 right foo right foo right foo 0 2 3 0 0 0 2 3 3 0 0 0 3 3 5 5 0 2 0 0 0 0 0 0 0 0 0 0 0 0 0 0 0 0	$\begin{array}{c} 0 \\ 2 \\ 1 \\ 0 \\ 0 \\ 1 \\ 0 \\ 1 \\ 0 \\ 2 \\ 4 \\ 3 \\ 1 \\ 2 \\ 0 \\ 0 \\ 2 \\ 1 \\ 0 \\ 0 \\ 0 \\ 0 \\ 0 \\ 0 \\ 0 \\ 0 \\ 0$	1 0 1 2 1 0 0 1 1 0 0 1 1 0 0 1 2 2 0 0 1	0 0 0 0 0 0 0 0 0 0 0 0 0 0 0 0 0 0 0	1 0 0 1 2 2 0 0 0 0 0 0 0 0 0 0 0 0 0 0	6 9 6 12 8 5 5 5 14 14 9 9 7 8 10 8 2 5
Florida State Virginia at Virginia Tech at Clemson Georgia Tech at Wake Forest at Arizona Miami at NC State at NC State at Duke Wake Forest Virginia Tech at Boston College NC State at Maryland at Georgia Tech* Duke vs. FSU (ACC) vs. NC State (ACC)	1-2 0-3 0-1 0-2 1-2 1-2 0-1 0-1 1-3 2-5 1-2 1-2 1-2 1-1 2-4 0-0 1-2 0-0	0-1 0-2 0-1 0-1 0-2 0-1 1-2 0-1 0-0 0-1 1-3 1-2 0-0 1-1 1-1 1-1 0-0 0-1 0-0	0-0 0-0 1-2 0-0 0-0 0-0 0-0 0-0 0-0 0-0 1-2 0-0 0-0 0-0 0-0 0-0 0-0 0-0 0-0 0-0 0	0-0-0 0-1-1 0-1-1 DNP, in DNP, in DNP, in DNP, in 0-0-0 0-2-2 0-1-0 0-2-2 0-1-1 0-0-0 0-2-2 0-1-1 0-0-0 0-2-2 0-1-1 0-0-0 0-2-2 0-1-1 0-0-0 1-0-1 0-0-0 0-0-0 0-0-0	0 2 1 jured jured 1 0 0 0 0 0 1 1 3 2 1 1 0 0 0 0 0 0 0 0 0 0 0 0 0 0 0 0 0	2 0 1 right for right for right for 0 0 2 3 0 0 0 3 5 5 3 3 3 5 0 2 0 0	$\begin{array}{c} 0 \\ 2 \\ 1 \\ 0 \\ 0 \\ 1 \\ 0 \\ 1 \\ 0 \\ 2 \\ 4 \\ 3 \\ 1 \\ 2 \\ 0 \\ 0 \\ 2 \\ 1 \\ 0 \\ 0 \\ 1 \\ 0 \\ 0 \\ 0 \\ 0 \\ 0 \\ 0$	1 0 1 2 1 0 1 1 0 0 1 1 0 0 1 1 2 2 0	0 0 0 0 0 0 0 0 0 0 0 0 0 0 0 0 0 0 0	1 0 0 1 2 2 0 0 0 1 2 0 0 0 0 0 0 0 0 0	6 9 6 12 8 5 5 5 14 14 9 9 7 8 10 8 2
Florida State Virginia at Virginia Tech at Clemson Georgia Tech at Wake Forest at Arizona Miami at NC State at Duke Wake Forest Virginia Tech at Boston College NC State at Maryland at Georgia Tech* Duke vs. FSU (ACC) vs. BC (ACC) vs. BC (ACC) vs. BC (ACC) vs. KC State (ACC) vs. KC State (ACC) vs. KC (NCAA)	1-2 0-3 0-1 0-1 1-2 1-2 1-2 1-2 1-2 1-2 1-3 2-5 1-2 1-2 1-1 2-4 0-0 1-2 1-1 2-4 0-0 0-0 0-0 0-0	0-1 0-2 0-1 0-1 0-2 0-1 1-2 0-1 1-2 0-0 0-1 1-3 1-2 0-0 0-1 1-1 1-1 0-0 0-1 0-0 0-0 0-0 0-0	0-0 0-0 1-2 0-0 0-0 0-0 0-0 0-0 0-0 0-0 1-2 0-0 0-0 0-0 0-0 0-0 0-0 0-0 0-0 0-0 0	0-0-0 0-1-1 0-1-1 DNP, in DNP, in DNP, in DNP, in 0-0-0 0-2-2 0-1-0 0-2-2 0-1-1 0-0-0 0-2-2 0-1-1 0-0-0 0-2-2 0-1-1 0-0-0 0-2-2 0-1-1 0-0-0 1-0-1 1-0-1 0-0-0 0-0-0 0-0-0 0-0-0 0-0-0 0-0-0 0-0-0 0-0-0 0-0-0 0-0-0 0-0-0 0-0-0 0-0-0 0-0-0 0-0-0 0-0-0 0-0-0 0-2-2 0-1-1 0-0-0 0-2-2 0-1-1 0-0-0 0-2-2 0-1-1 0-0-0 0-2-2 0-1-1 0-1-1 0-2-2 0-1-1 0-1-1 0-2-2 0-1-1 0-0-0 0-2-2 0-1-1 0-0-0 0-2-2 0-1-1 0-0-0 0-2-2 0-1-1 0-0-0 0-2-2 0-1-1 0-0-0 0-2-2 0-1-1 0-0-0 0-2-2 0-1-1 0-0-0 0-2-2 0-1-1 0-0-0 0-0-0 0-2-2 0-1-1 0-0-0 0-0-0 0-2-2 0-1-1 0-0-0-0-0 0-0-0 0-0-0 0-0-0-0 0-0 000000	0 2 1 j <u>ured</u> j <u>ured</u> 1 0 0 0 0 0 0 0 1 1 1 3 2 1 1 0 0 0 0 1 1 0 0 0 0 1 1 0 0 0 0 0	2 0 1 right foo right foo right foo 0 2 3 0 0 0 2 3 3 0 0 0 3 3 5 5 0 2 0 0 0 0 0 0 0 0 0 0 0 0 0 0 0 0	$\begin{array}{c} 0 \\ 2 \\ 1 \\ 0 \\ 0 \\ 1 \\ 0 \\ 1 \\ 0 \\ 2 \\ 4 \\ 3 \\ 1 \\ 2 \\ 0 \\ 0 \\ 2 \\ 1 \\ 0 \\ 0 \\ 0 \\ 0 \\ 0 \\ 0 \\ 0 \\ 0 \\ 0$	1 0 1 2 1 0 0 1 1 0 0 1 1 0 0 1 2 2 0 0 1	0 0 0 0 0 0 0 0 0 0 0 0 0 0 0 0 0 0 0	1 0 0 1 2 2 0 0 0 0 0 0 0 0 0 0 0 0 0 0	6 9 6 12 8 5 5 5 14 14 9 9 7 8 10 8 2 5
Florida State Virginia at Virginia Tech at Clemson Georgia Tech at Wake Forest at Arizona Miami at NC State at NC State at Duke Wake Forest Virginia Tech at Boston College NC State at Maryland at Georgia Tech* Duke vs. FSU (ACC) vs. NC State (ACC) vs. SC (NCAA) vs. USC (NCAA) vs. G'town (NCAA)	1-2 0-3 0-1 0-0 0-2 1-2 1-2 1-2 1-2 1-2 1-3 2-5 1-2 1-1 2-1 1-1 2-4 0-0 0-0 0-0 0-0 0-0	0-1 0-2 0-1 0-1 0-1 0-1 1-2 0-1 1-2 0-1 1-3 1-2 0-0 1-1 1-1 1-1 1-1 0-0 0-1 0-1 0-1 0-1	0-0 0-0 1-2 0-0 0-0 0-0 0-0 0-0 0-0 0-0 0-0 0-0 0	0-0-0 0-1-1 0-1-1 DNP, in DNP, in DNP, in DNP, in 0-0-0-0 0-0-0-0 0-0-0-0 0-0-0 0-0-0 0-0-0 0-0-0-0 0-0-0-0 0-0-0-0 0-0 0-0 0-0-0 0-	0 2 1 jured jured 1 0 0 0 0 0 0 1 1 3 2 1 1 0 0 0 0 1 1 0 0 0 0 1 1 0 0 0 0 0	2 0 1 right foi right foi 0 0 2 3 3 3 3 3 3 3 3 3 3 3 5 5 0 0 0 0 0 0 0	$\begin{array}{c} 0 \\ 2 \\ 1 \\ \text{ot} \\ \text{ot} \\ 2 \\ 0 \\ 1 \\ 1 \\ 0 \\ 2 \\ 4 \\ 3 \\ 1 \\ 2 \\ 0 \\ 0 \\ 2 \\ 1 \\ 0 \\ 0 \\ 1 \\ \end{array}$	1 0 1 2 1 0 0 1 1 0 0 1 1 0 0 1 1 2 2 0 1 0	0 0 0 0 0 0 0 0 0 0 0 0 0 0 0 0 0 0 0	1 0 0 1 2 2 0 0 0 0 0 0 0 0 0 0 0 0 0 0	6 9 6 12 8 5 5 14 14 9 9 9 7 8 8 10 8 2 5 2
Florida State Virginia at Virginia Tech at Clemson Georgia Tech at Wake Forest at Arizona Miami at NC State at NC State Wake Forest Virginia Tech at Boston College NC State at Maryland at Georgia Tech* Duke vs. FSU (ACC) vs. BC (ACC) vs. BC (ACC) vs. EKU (NCAA) vs. USC (NCAA) vs. USC (NCAA) vs. G'town (NCAA)	1-2 0-3 0-1 0-2 1-2 1-2 1-2 1-2 1-2 1-1 2-5 1-2 1-2 1-1 1-2 1-2 1-2 1-2 1-2 1-2 1-2	0-1 0-2 0-1 0-2 0-1 1-2 0-1 1-2 0-0 1-1 1-3 1-2 0-0 1-1 1-1 1-1 0-0 0-1 1-1 1-2 0-0 0-1 1-2 0-0 0-1 3FG	0-0 0-0 1-2 0-0 0-0 0-0 0-0 0-0 0-0 0-0 0-0 0-0 0	0-0-0 0-1-1 0-1-1 DNP, in DNP, in DNP, in DNP, in 0-0-0 0-0-0 0-0-0 0-2-2 0-0-0 0-2-2 0-0-0 0-2-2 0-0-0 0-2-2 0-0-0 0 0-0-0-0 0 0-0-0-0 0 0-0-0-0 0 0-0-0-0 0 0-0-0-0 0 0-0-0-0 0 0-0-0-0 0 0-0-0-0 0-0-0-0 0 0-0-0-0 0 0-0-0-0 0 0-0-0-0 0 0-0-0-0 0 0-0-0-0 0 0-0-0-0 0 0-0-0-0 0 0-0-0 0 0-0-0 0-0-0 0-0-0 0 0 0-0-0 0 0-0 0 0-0 0 0-0 0 0-0 0 0-0 0 0-0 0 0-0 0 0 0-0 0 0 0-0 0 0 0 0-0 0 0 0 0 0 0 0 0 0 0 0 0 0 0 0 0 0 0 0	0 2 1 jured jured jured 1 0 0 0 0 0 0 1 1 1 2 1 1 0 0 0 0 0 0 0	2 0 1 right for 0 0 2 3 3 0 0 2 3 3 3 3 3 3 5 0 0 0 0 0 0 0 9 0 0 0 0 0 0 0 0 0 0 0	0 2 1 1 0 0 1 2 0 0 1 1 2 0 0 2 1 2 0 0 0 2 1 0 0 0 1 2 1 0 0 0 1 1 8 0 0 0 1 1 8 0 1 1 1 1 1 1	1 0 1 2 1 0 0 1 1 0 0 1 1 0 0 1 1 2 2 0 0 1 0 0 1 7 0 0 1 7 0 0 0 1 1 0 0 0 1 1 0 0 0 0	0 0 0 0 0 0 0 0 0 0 0 0 0 0 0 0 0 0 0	1 0 0 1 2 2 0 0 0 0 0 0 0 0 0 0 0 0 0 0	6 9 6 12 8 5 5 5 5 5 14 9 9 7 8 10 8 2 5 5 2 <b>MP</b>
Florida State Virginia at Virginia Tech at Virginia Tech at Clemson Georgia Tech at Vake Forest at Arizona Miami at NC State at Duke Wake Forest Virginia Tech at Boston College NC State at Maryland at Georgia Tech* Duke vs. FSU (ACC) vs. BC (ACC) vs. EKU (NCAA) vs. Mich St (NCAA) vs. USC (NCAA) vs. USC (NCAA) vs. USC (NCAA) vs. Giown (NCAA)	1-2 0-3 0-1 0-0 0-2 1-2 1-2 0-1 1-3 2-5 1-2 1-2 1-2 1-2 1-2 1-2 0-1 1-3 2-5 1-2 1-2 0-1 1-3 2-5 1-2 1-2 0-1 1-2 1-2 0-1 1-2 1-2 0-1 1-2 1-2 1-2 1-2 1-2 1-2 1-2 1	0-1 0-2 0-1 0-2 0-1 1-2 0-1 1-2 0-1 1-2 0-0 0-1 1-3 1-2 0-0 0-1 1-1 1-1 0-0 0-0 0-1 0-0 0-0 0-2 3FG 1-3	0-0 0-0 1-2 1-2 0-0 0-0 0-0 0-0 0-0 0-0 0-0 0-0 0-0 0	0-0-0 0-1-1 0-1-1 DNP, in DNP, in DNP, in DNP, in 0-0-0 0-2-2 0-0-0 0-2-2 0-1-1 0-0-0 0-2-2 0-1-1 0-0-0 0-2-2 0-1-1 0-2-2 0-1-1 0-2-2 0-1-1 0-2-2 0-1-1 0-2-2 0-0-0 0-0-0 0-2-2 0-1-1 0-2-2 0-0-0 0-0-0 0-2-2 0-1-1 0-2-2 0-0-0 0-0-0 0-2-2 0-1-1 0-2-2 0-0-0 0-2-2 0-1-1 0-2-2 0-0-0 0-2-2 0-2-2 0-1-1 0-2-2 0-2-2 0-1-1 0-2-2 0-1-1 0-0-0 0-2-2 0-2-2 0-2-2 0-1-1 0-0-0 0-2-2 0-0-0 0-2-2 0-0-0 0-2-2 0-1-1 0-0-0 0-0-0 0-2-2 0-1-1 0-0-0 0-0-0 0-2-2 0-1-1 0-0-0-0 0-0-0 0-0-0 0-0 0-0-0 0-0-0 0-0-0 0-0-0 0-0-0 0-0-0 0-0-0 0-0-0 0-0-0 0-0-0 0-0-0 0-0-0 0-0-0 0-0-0 0-0 0-0-0 0-0	0 2 1 jured jured jured 1 0 0 0 0 0 1 1 3 2 1 1 0 0 0 0 0 1 0 0 0 0 0 0 0 0 0 0 0	2 0 1 right foo right foo 0 0 2 2 3 0 0 0 2 3 3 3 3 3 3 3 5 0 0 0 0 0 0 0 0 0 0 0 0	$\begin{array}{c} 0 \\ 2 \\ 1 \\ 0 \\ 0 \\ 0 \\ 1 \\ 1 \\ 0 \\ 2 \\ 4 \\ 3 \\ 1 \\ 2 \\ 0 \\ 0 \\ 0 \\ 1 \\ 1 \\ 0 \\ 0 \\ 1 \\ 1 \\ 0 \\ 0$	1 0 1 2 1 0 0 1 1 0 0 0 1 2 2 0 0 1 1 0 0 1 1	0 0 0 0 0 0 0 0 0 0 0 0 0 0 0 0 0 0 0	1 0 0 1 2 2 0 0 1 2 0 0 0 0 0 0 0 0 0 0	6 9 6 12 8 5 5 5 14 14 9 9 7 8 2 5 5 2 <b>MP</b> 19
Florida State Virginia at Virginia Tech at Clemson Georgia Tech at Wake Forest at Arizona Miami at NC State at NC State at Duke Wake Forest Virginia Tech at Boston College NC State at Maryland at Georgia Tech* Duke vs. FSU (ACC) vs. BC (ACC) vs. BC (ACC) vs. NC State (ACC) vs. NC State (ACC) vs. NC State (ACC) vs. SC (ACC) vs. BC (ACC) vs. BC (ACC) vs. BC (ACC) vs. BC (ACC) vs. BC (ACC) vs. BC (ACC) vs. USC (NCAA) vs. USC (NCAA) vs. USC (NCAA) vs. G'town (NCAA) dame at Davidson lona	1-2 0-3 0-1 0-1 0-2 1-2 1-2 1-2 1-2 1-2 1-2 1-2 1-2 1-2 1	0-1 0-2 0-1 0-2 0-2 0-1 1-2 0-1 1-3 1-2 0-0 0-1 1-1 1-3 1-3 1-3 1-3	0-0 0-0 1-2 1-2 0-0 0-0 0-0 0-0 0-0 0-0 0-0 0-0 0-0 0	0-0-0 0-1-1 0-1-1 DNP, in DNP, in DNP, in DNP, in 0-0-0 0-2-2 0-0-0 0-2-2 0-0-0 0-2-2 0-0-0 0-1-1 0-0-0-0 0-0-0-0 0-0-0-0 0-0-0-0 0-0-0-0 0-0-0-0 0-0-0-0 0-0-0-0 0-0-0-0 0-0-0-0 0-0-0-0 0-0-0-0 0-0-0 0-0-0-0 0-0-0-0 0-0-0 0-0-0-0 0-0 0-0 0-0 0-0-0 0-	0 2 1 1 jured jured 1 0 0 0 0 0 1 1 3 2 1 1 0 0 0 0 0 1 1 0 0 0 0 0 0 0 0 0 0	2 0 1 1 right foo right foo right foo 0 0 2 3 3 5 0 0 0 0 3 3 5 5 0 0 0 0 0 0 0 0 0	0 2 1 bt bt 0 1 2 0 1 1 0 2 4 3 1 0 0 2 1 0 0 1 1 2 0 0 1 1 0 0 1 1 0 0 1 0 0 0 1 0 0 0 0 0 0 0 0 0 0 0 0 0	1 0 1 1 0 1 1 0 0 1 1 0 0 1 1 0 0 1 1 0 0 1 1	0 0 0 0 0 0 0 0 0 0 0 0 0 0 0 0 0 0 0	1 0 0 1 2 2 0 0 0 0 0 0 0 0 0 0 0 0 0 0	6 9 6 12 5 5 5 5 14 14 9 9 9 7 8 10 8 5 2 2 2 2 2 2 2 15
Florida State Virginia at Virginia Tech at Clemson Georgia Tech at Wake Forest at Arizona Miami at NC State at NC State at Duke Wake Forest Virginia Tech at Boston College NC State at Maryland at Georgia Tech* Duke vs. FSU (ACC) vs. BC (ACC) vs. BC (ACC) vs. BC (ACC) vs. EKU (NCAA) vs. Mich St (NCAA) vs. USC (NCAA) vs. G'town (NCAA) SC State	1-2 0-3 0-1 0-2 1-2 1-2 1-2 1-2 1-2 1-2 1-1 1-3 2-5 1-2 1-2 1-2 1-2 1-2 1-2 1-2 1-2 1-2 1-2	0-1 0-2 0-1 0-2 0-1 1-2 0-1 1-2 0-1 1-2 0-0 0-1 1-3 1-2 0-0 0-1 1-1 0-0 0-0 0-1 1-1 0-0 0-0 0-1 3FG 1-3 2-2	0-0 0-0 1-2 1-2 0-0 0-0 0-0 0-0 0-0 0-0 0-0 0-0 0-0 0	0-0-0 0-1-1 0-1-1 DNP, in DNP, in DNP, in DNP, in 0-0-0-0 0-0-0 0-0-0 0-0	0 2 1 jured jured jured 1 0 0 0 0 0 1 1 3 2 1 1 0 0 0 0 0 1 0 0 0 0 0 0 0 0 0 0 0	2 0 1 right foo right foo 0 0 2 2 3 0 0 0 2 3 3 3 3 3 3 3 5 0 0 0 0 0 0 0 0 0 0 0 0	$\begin{array}{c} 0 \\ 2 \\ 1 \\ 0 \\ 0 \\ 0 \\ 1 \\ 1 \\ 0 \\ 2 \\ 4 \\ 3 \\ 1 \\ 2 \\ 0 \\ 0 \\ 0 \\ 1 \\ 1 \\ 0 \\ 0 \\ 1 \\ 1 \\ 0 \\ 0$	1 0 1 2 1 0 0 1 1 0 0 0 1 2 2 0 0 1 1 0 0 1 1	0 0 0 0 0 0 0 0 0 0 0 0 0 0 0 0 0 0 0	1 0 0 1 2 2 0 0 1 2 0 0 0 0 0 0 0 0 0 0	6 9 6 12 8 5 5 5 14 14 9 9 7 8 2 5 5 2 <b>MP</b> 19
Florida State Virginia at Virginia Tech at Clemson Georgia Tech at Wake Forest at Arizona Miami at NC State at NC State at Duke Wake Forest Virginia Tech at Boston College NC State at Maryland at Georgia Tech* Duke vs. FSU (ACC) vs. BC (ACC) vs. BC (ACC) vs. NC State (ACC) vs. NC State (ACC) vs. NC State (ACC) vs. SC (ACC) vs. BC (ACC) vs. BC (ACC) vs. BC (ACC) vs. BC (ACC) vs. BC (ACC) vs. BC (ACC) vs. USC (NCAA) vs. USC (NCAA) vs. USC (NCAA) vs. G'town (NCAA) dame at Davidson lona	1-2 0-3 0-1 0-1 0-2 1-2 1-2 1-2 1-2 1-2 1-2 1-2 1-2 1-2 1	0-1 0-2 0-1 0-2 0-2 0-1 1-2 0-1 1-3 1-2 0-0 0-1 1-1 1-3 1-3 1-3 1-3	0-0 0-0 1-2 1-2 0-0 0-0 0-0 0-0 0-0 0-0 0-0 0-0 0-0 0	0-0-0 0-1-1 0-1-1 DNP, in DNP, in DNP, in DNP, in 0-0-0 0-2-2 0-0-0 0-2-2 0-0-0 0-2-2 0-0-0 0-1-1 0-0-0-0 0-0-0-0 0-0-0-0 0-0-0-0 0-0-0-0 0-0-0-0 0-0-0-0 0-0-0-0 0-0-0-0 0-0-0-0 0-0-0-0 0-0-0-0 0-0-0 0-0-0-0 0-0-0-0 0-0-0 0-0-0-0 0-0 0-0 0-0 0-0-0 0-	0 2 1 jured jured 1 0 0 0 0 1 1 3 2 1 1 0 0 0 0 1 1 0 0 0 1 1 0 0 0 1 1 0 0 0 0 1 1 0 0 0 0 1 1 0 0 0 0 1 1 1 0	2 0 1 right foo right foo 0 0 2 3 3 0 0 0 2 3 3 5 5 0 0 0 0 0 0 0 0 0 0 0 0 0 0 0 0	$\begin{array}{c} 0 \\ 2 \\ 1 \\ 1 \\ 0 \\ 0 \\ 1 \\ 1 \\ 0 \\ 2 \\ 0 \\ 1 \\ 1 \\ 2 \\ 0 \\ 0 \\ 1 \\ 0 \\ 0 \\ 1 \\ 0 \\ 0 \\ 1 \\ 0 \\ 0$	1 0 1 2 1 0 0 1 1 0 0 1 1 0 0 1 1 0 0 1 1 0 0 1 0 0 1 0 0 1 0 0 1 0 0 1 0 0 1 0 0 0 1 0 0 0 0 1 0	0 0 0 0 0 0 0 0 0 0 0 0 0 0 0 0 0 0 0	1 0 0 1 2 2 2 0 0 0 0 0 0 0 0 0 0 0 0 0	6 9 6 12 8 5 5 14 14 9 9 7 8 8 2 5 2 <b>MP</b> 15 14
Florida State Virginia at Virginia Tech at Virginia Tech at Clemson Georgia Tech at Nake Forest at Arizona Miami at NC State at Duke Wake Forest Virginia Tech at Boston College NC State at Maryland at Georgia Tech* Duke vs. FSU (ACC) vs. BC (ACC) vs. BC (ACC) vs. BC (ACC) vs. BC (ACC) vs. BC (ACC) vs. BC (ACC) vs. KState (ACC) vs. KSt (NCAA) vs. USC (NCAA) vs. G'town (N	1-2 0-3 0-1 0-0 0-2 1-2 1-2 1-2 1-2 1-2 1-2 1-2 1-2 1-2 1	0-1 0-2 0-1 0-2 0-2 0-1 1-2 0-1 1-2 0-1 1-3 1-2 0-0 0-1 1-1 1-1 0-0 0-1 0-0 0-1 0-0 0-0	0-0 0-0 1-2 1-2 0-0 0-0 0-0 0-0 0-0 0-0 0-0 0-0 0-0 0	0-0-0 0-1-1 0-1-1 DNP, in DNP, in DNP, in DNP, in 0-0-0 0-2-2 0-2-2 0-1-1 0-0-0 0-2-2 0-2-2 0-1-1 0-0-0 0-2-2 0-1-1 0-0-0 0-2-2 0-1-1 0-2-2 0-1-1 0-2-2 0-0-0 0-0-0 0-0-0 0-0-0 0-2-2 0-1-1 0-2-2 0-0-0 0-0-0 0-2-2 0-1-1 0-0-0 0-0-0 0-2-2 0-1-1 0-2-2 0-0-0 0-0-0 0-2-2 0-1-1 0-2-2 0-0-0 0-0-0 0-2-2 0-1-1 0-0-0 0-2-2 0-1-1 0-0-0 0-2-2 0-1-1 0-2-2 0-0-0 0-2-2 0-1-1 0-0-0 0-0-0 0-2-2 0-1-1 0-0-0 0-2-2 0-1-1 0-0-0 0-2-2 0-1-1 0-0-0 0-0-0 0-2-2 0-1-1 0-0-0 0-2-2 0-1-1 0-0-0 0-0-0 0-2-2 0-1-1 0-0-0 0-0-0 0-2-2 0-0-0 0-0-0 0-2-2 0-2-2 0-1-1 0-0-0 0-0-0 0-2-2 0-0-0 0-0-0 0-2-2 0-0-0 0-0-0 0-2-2 0-0-0 0-0-0 0-2-2 0-1-1 0-0-0 0-0-0 0-2-2 0-1-1 0-0-0 0-0-0 0-2-2 0-1-1 0-0-0 0-0-0 0-2-2 0-1-1 0-0-0 0-0-0 0-2-2 0-0-0-0 0-0-0-0 0-0-0-0 0-0-0 0-0-0-0 0-0-0-0 0-0-0-0 0-0-0-0 0-0-0-0 0-0-0-0 0-0-0-0 0-0-0-0 0-0-0-0 0-0-0-0 0-0-0-0 0-0-0-0 0-0-0-0 0-0-0-0 0-0-0-0 0-0-0-0 0-0-0-0 0-0-0-0 0-0 0-0-0 0-0-0 0-0-0 0-0-0 0-0-0 0-0-0 0-0-0 0-0-0 0-0-0 0-0-0 0-0-0 0-0-0 0-0-0 0-0-0 0-	0 2 1 jured jured 1 0 0 0 0 1 1 3 2 1 1 0 0 0 1 1 0 0 0 1 1 0 0 0 1 1 0 0 0 0 1 1 0 0 0 0 1 0 0 0 0 0 1 0	2 0 1 right foo right foo 0 0 2 3 3 0 0 0 2 3 3 5 5 0 0 0 0 0 0 0 0 0 0 0 0 0 0 0 0	0 2 1 1 0 0 1 1 0 2 4 3 1 2 0 0 1 1 0 2 4 0 0 1 1 0 0 2 4 0 0 0 1 0 0 1 0 0 0 0 0 0 0 0 0 0 0 0 0	1 0 1 2 1 0 1 1 0 0 1 1 1 0 0 1 1 2 0 0 1 1 0 0 1 1 0 0 0 1	0 0 0 0 0 0 0 0 0 0 0 0 0 0 0 0 0 0 0	1 0 0 1 2 2 0 0 0 1 2 2 0 0 0 0 0 0 0 0	6 9 6 12 8 5 5 5 14 14 9 9 7 8 2 5 5 14 10 8 2 2 <b>MP</b> 15 14 12
Florida State Virginia at Virginia Tech at Clemson Georgia Tech at Ulexina at Ncgnia Tech at Wake Forest at Arizona Miami at NC State at NC State at Duke Wake Forest Virginia Tech at Boston College NC State at Maryland at Georgia Tech* Duke vs. FSU (ACC) vs. BC (ACC) vs. BC (ACC) vs. NC State (ACC) vs. NC State (ACC) vs. USC (NCAA) vs. USC (NCAA) vs. USC (NCAA) vs. G'town (NCAA) vs. Old Dominion vs. BYU at Ohio State*	1-2 0-3 0-1 0-0 0-2 1-2 1-2 1-2 1-2 1-2 1-2 1-2 1-2 1-2 1	0-1 0-2 0-1 0-2 0-1 1-2 0-1 1-2 0-1 1-3 1-2 0-0 0-1 1-1 1-1 1-1 1-1 0-0 0-1 0-0 0-1 0-0 0-1 0-0 0-2 2-2 0-5 3-4	0-0 0-0 1-2 1-2 0-0 0-0 0-0 0-0 0-0 0-0 0-0 0-0 0-0 0	0-0-0 0-1-1 0-1-1 DNP, in DNP, in DNP, in 0-0-0 0-0-0 0-2-2 0-0-0 0-2-2 0-0-0 0-2-2 0-0-0 0-2-2 0-0-0 0-2-2 0-0-0 0-0-0 0-2-2 0-1-1 0-0-0-0 0-0-0-0 0-0-0-0 0-0-0-0 0-0-0-0 0-0-0-0 0-0-0-0 0-0-0-0 0-0-0-0 0-0-0-0 0-0-0-0 0-0-0-0 0-0-0 0-0-0-0 0-0-0-0 0-0-0-0 0-0-0-0 0-0-0 0-0-0 0-0-0 0-0-0 0-0-0 0-0-0 0-0 0-0 0-	0 2 jured jured 1 0 0 0 0 1 1 3 2 1 1 0 0 0 0 0 1 1 1 0 0 0 0 0 0 0 0 0	2 0 1 right foo right foo 0 0 2 3 3 0 0 0 2 3 3 3 5 5 0 0 0 0 0 0 0 0 0 0 0 0 0 0 0	0 2 1 ot ot ot 2 0 0 1 1 0 2 4 3 1 0 0 2 1 0 0 1 1 0 2 1 0 0 1 1 0 2 1 0 0 1 0 1 0 1 0 0 0 1 0 0 0 0 0 0 0 0 0 0 0 0 0	1 0 1 1 0 1 0 1 1 0 0 1 1 0 0 1 1 0 0 1 1 1 0 0 1 1 1 0 0 1 1 1 0 0 1 1 1 0 0 1 1 1 0 0 1 1 1 0 0 0 1 1 1 0 0 0 1 1 1 0 0 0 1 1 1 0 0 0 0 1 1 0 0 0 0 1 1 0	0 0 0 0 0 0 0 0 0 0 0 0 0 0 0 0 0 0 0	1 0 0 1 2 2 0 0 0 1 2 0 0 0 0 0 0 0 0 0	6 9 6 12 5 5 5 5 14 14 9 9 9 7 8 2 5 5 2 8 2 2 8 7 8 2 2 5 2 2 9
Florida State Virginia at Virginia Tech at Virginia Tech at Clemson Georgia Tech at Make Forest at Arizona Miami at NC State at Arizona Wake Forest Virginia Tech at Boston College NC State at Maryland at Georgia Tech* Duke vs. FSU (ACC) vs. BC (ACC) vs. FSU (ACC) vs. EKU (ACA) vs. EKU (NCAA) vs. EKU (NCAA) vs. USC (NCAA) vs. G'town (NCAA) vs. BYU at Davidson vs. BYU at Chio State* at Kentucky at Penn	1-2 0-3 0-1 0-0 0-2 1-2 1-2 1-2 0-1 1-3 2-5 1-2 1-2 1-2 1-2 1-2 1-2 1-2 1-2	0-1 0-2 0-1 0-2 0-1 1-2 0-1 1-2 0-1 1-2 0-0 0-1 1-3 1-2 0-0 0-0 0-0 0-0 0-0 0-0 0-0 0-0 0-0 0	0-0 0-0 1-2 1-2 0-0 0-0 0-0 0-0 0-0 0-0 0-0 0-0 0-0 0	0-0-0 0-1-1 0-1-1 DNP, in DNP, in DNP, in DNP, in 0-0-0 0-2-2 0-1-1 0-0-0 0-2-2 0-1-1 0-0-0 0-2-2 0-1-1 0-0-0 0-2-2 0-1-1 0-2-2 0-1-1 0-2-2 0-0-0 0-0-0 0-2-2 0-1-1 0-2-2 <b>2007-02</b> <b>REB</b> 0-3-3 0-1-1 0-0-0 0-5-5 0-5-5 0-1-1 0-2-2	0 2 1 jured jured 1 0 0 0 0 0 0 0 0 0 0 0 1 1 1 0 0 0 0	2 0 1 right foo ight foo 0 0 2 2 3 3 0 0 2 3 3 3 3 3 3 3 3 5 5 0 0 0 0 0 0 0 0 0 0	0 2 1 ot ot 2 0 1 2 0 0 1 1 0 2 0 1 1 0 2 1 0 0 2 1 0 0 2 1 0 0 2 0 0 1 1 0 0 2 0 0 0 1 0 0 0 0 0 0 0 0 0 0 0 0 0	1 0 1 1 0 1 0 1 1 0 0 1 1 1 0 0 1 1 1 0 0 0 1 1 1 0 0 0 1 1 1 2 2 0 0 1 1 2 0 0 1 1 2 2 0 0 1 1 2 0 0 0 1 1 1 0 0 0 0	0 0 0 0 0 0 0 0 0 0 0 0 0 0 0 0 0 0 0	1 0 0 1 2 2 0 0 0 0 0 0 0 0 0 0 0 0 0 0	6 9 6 12 8 5 5 5 14 14 9 9 7 7 8 2 5 5 14 10 8 2 5 2 <b>MP</b> 19 15 16
Florida State Virginia at Virginia Tech at Clemson Georgia Tech at Urginia Tech at Wake Forest at Arizona Miami at NC State at NC State at Duke Wake Forest Virginia Tech at Boston College NC State at Maryland at Georgia Tech* Duke vs. FSU (ACC) vs. BC (ACC) vs. BC (ACC) vs. BC (ACC) vs. BC (ACC) vs. BC (ACC) vs. CS tate (ACC) vs. USC (NCAA) vs. G'town	1-2 0-3 0-1 0-2 1-2 1-2 1-2 1-2 1-1 1-3 2-5 1-2 1-1 1-2 1-1 1-2 1-2 1-2 1-2 1-2 1-2	0-1 0-2 0-1 0-2 0-2 0-1 1-2 0-1 1-2 0-0 0-1 1-3 1-2 0-0 1-1 1-1 0-0 0-0 0-0 0-0 0-0 0-0 0-0	0-0 0-0 1-2 1-2 0-0 0-0 0-0 0-0 0-0 0-0 0-0 0-0 0-0 0	0-0-0 0-1-1 0-1-1 DNP, in DNP, in DNP, in DNP, in 0-0-0 0-0 0-0-0 0-	0 2 1 jured jured 1 0 0 0 0 1 1 3 2 2 1 1 0 0 0 0 1 1 1 0 0 0 0 1 1 1 0	2 0 1 right foo right foo 0 0 2 3 3 0 0 2 0 0 0 3 3 5 0 0 0 0 0 0 0 0 5 5 5 6 6 2 1 0 0 0 0 0 0 0 0 0 0 0 0 0 0 0 0 0 0	0 2 1 ot ot 0 1 1 2 0 1 1 2 0 1 1 2 0 1 1 2 0 1 1 2 0 1 1 2 0 1 1 2 0 1 1 2 0 1 1 2 0 1 1 2 0 0 1 1 2 0 0 1 1 2 0 0 1 1 2 0 0 1 1 2 0 0 1 1 2 0 0 1 1 1 2 0 0 1 1 1 2 1 0 0 1 1 1 2 1 1 1 2 1 1 1 1 1 2 1 1 1 1 1 1 1 1 1 1 1 1 1	1 0 1 1 0 1 0 1 1 0 0 1 1 0 0 1 1 0 0 0 1 1 1 0 0 0 1 1 1 0 0 0 1 1 1 0 0 0 1 1 1 0 0 0 1 1 1 0 0 0 0 1 1 1 0	0 0 0 0 0 0 0 0 0 0 0 0 0 0 0 0 0 0 0	1 0 0 1 2 2 0 0 0 0 0 0 0 0 0 0 0 0 0 0	6 9 6 12 8 5 5 5 14 14 9 9 7 8 10 8 2 2 5 2 <b>MP</b> 15 14 12 29 29 15 16 11
Florida State Virginia at Virginia Tech at Clemson Georgia Tech at Clemson deorgia Tech at Make Forest at Arizona Miami at NC State at NC State at Duke Wake Forest Virginia Tech at Boston College NC State at Maryland at Georgia Tech* Duke vs. FSU (ACC) vs. BC (ACC) vs. FSU (ACC) vs. BC (ACC) vs. EKU (NCAA) vs. Oktate (ACC) vs. USC (NCAA) vs. USC (NCAA) vs. G'town (NCAA) vs. G'town (NCAA) vs. G'town (NCAA) vs. G'town (NCAA) vs. G'town (NCAA) vs. Old Dominion vs. BYU at Chio State* at Kentucky at Rutgers Nicholls State	1-2 0-3 0-1 0-2 1-2 1-2 1-2 1-2 1-2 1-1 2-4 1-3 1-2 1-2 1-2 1-2 1-2 1-2 1-2 1-2 1-2 1-2	0-1 0-2 0-1 0-2 0-1 1-2 0-1 1-2 0-1 1-2 0-0 0-1 1-3 1-2 0-0 0-1 1-1 1-1 1-1 0-0 0-0 0-1 1-3 2-2 0-1 0-0 0-0 0-0 0-0 0-0 0-1 1-3 2-2 0-1 0-0 0-0 0-1 0-1 1-2 0-1 0-2 0-2 0-1 1-2 0-2 0-2 0-1 1-2 0-2 0-2 0-1 1-2 0-1 0-1 1-2 0-1 0-1 1-2 0-1 0-1 1-2 0-1 0-1 1-2 0-1 0-1 1-2 0-1 0-1 1-2 0-0 0-1 1-2 0-0 0-1 1-2 0-0 0-1 1-2 0-0 0-1 1-2 0-0 0-1 1-2 0-0 0-1 1-2 0-0 0-1 1-2 0-0 0-1 1-2 0-0 0-1 1-2 0-0 0-1 1-2 0-0 0-1 1-2 0-0 0-1 1-2 0-0 0-1 1-2 0-0 0-1 1-2 0-0 0-1 1-2 0-0 0-1 1-2 0-0 0-1 1-2 0-0 0-1 1-2 0-0 0-0 0-1 1-2 0-0 0-0 0-1 1-2 0-0 0-0 0-1 1-2 0-0 0-0 0-0 0-1 1-2 0-0 0-0 0-0 0-0 0-0 0-0 0-0 0-0 0-0 0	0-0 0-0 1-2 1-2 0-0 0-0 0-0 0-0 0-0 0-0 0-0 0-0 0-0 0	0-0-0 0-1-1 0-1-1 DNP, in DNP, in DNP, in DNP, in 0-0-0 0-0-0 0-2-2 0-0-0 0-2-2 0-0-0 0-2-2 0-0-0 0-2-2 0-0-0-0 0-0-0-0 0-0-0-0 0-0 0-0 0-0 0-0-0 0-0	0 2 1 jured jured 1 0 0 0 0 0 1 1 1 0 0 0 0 0 1 1 1 0 0 0 0 1 1 1 0 0 0 0 1 1 1 1 0 0 0 0 0 1 1 1 9 red 1 9 red 0 9 red 0 9 red 1 9 red 0 9 red 0 9 red 0 9 red 0 9 red 0 9 red 0 1 9 red 0 1 9 red 0 1 9 red 0 1 1 1 1 1 1 1 1 1 1 1 1 1 1 1 1 1 1	2 0 1 right foo right foo 0 0 2 3 0 0 2 0 0 0 2 3 3 3 5 5 5 5 5 5 5 5 5 5 6 6 2 2 1 0 0 0 0 0 0 0 0 0 0 0 0 0 0 0 0 0	0 2 1 ot ot ot 0 1 1 2 0 0 1 1 1 0 0 0 0 1 1 1 0 0 0 0 0 0 0 0 0 0 0 0 0	1 0 1 1 0 1 0 0 1 1 0 0 1 1 0 0 1 1 2 2 0 0 1 1 1 0 0 1 1 1 2 2 0 0 1 1 1 2 2 0 0 1 1 2 2 0 0 1 1 2 2 0 0 1 1 2 2 0 0 1 1 2 2 0 0 1 1 1 0 0 0 1 1 1 0 0 0 1 1 1 0 0 0 1 1 0 0 0 1 1 0 0 0 1 1 0 0 0 1 1 0 0 0 1 1 0 0 0 0 1 1 0 0 0 0 1 0	0 0 0 0 0 0 0 0 0 0 0 0 0 0 0 0 0 0 0	1 0 0 1 2 2 0 0 1 2 0 0 1 2 0 0 0 0 0 0	6 9 6 12 8 5 5 14 14 9 9 9 7 8 15 14 9 9 9 7 8 2 2 8 8 5 5 14 14 14 12 29 15 14 11 12 29
Florida State Virginia at Virginia Tech at Clemson Georgia Tech at Virginia Tech at Wake Forest at Make Forest at NC State at NC State at NC State at NC State at Boston College NC State at Georgia Tech* Duke vs. FSU (ACC) vs. BC (ACC) vs. BC (ACC) vs. BC (ACC) vs. SC State (ACC) vs. SC (ACC) vs. SC (ACC) vs. SC (ACC) vs. SC (ACC) vs. G'town (NCAA) vs. CS (ACC) vs. SC (NCAA) vs. CO (NCAA) vs. CS (ACC) vs. SC (NCAA) vs. CS (NCAA) vs. G'town (NCAA) vs. G'town (NCAA) vs. G'town (NCAA) vs. G'town (NCAA) vs. CS	1-2 0-3 0-1 0-2 1-2 1-2 1-2 1-2 1-1 1-3 2-5 1-2 1-1 1-2 1-1 1-2 1-2 1-2 1-2 1-2 1-2	0-1 0-2 0-1 0-2 0-2 0-1 1-2 0-1 1-2 0-0 0-1 1-3 1-2 0-0 1-1 1-1 0-0 0-0 0-0 0-0 0-0 0-0 0-0	0-0 0-0 1-2 1-2 0-0 0-0 0-0 0-0 0-0 0-0 0-0 0-0 0-0 0	0-0-0 0-1-1 0-1-1 DNP, in DNP, in DNP, in DNP, in 0-0-0 0-0 0-0-0 0-	0 2 1 jured jured 1 0 0 0 0 1 1 3 2 2 1 1 0 0 0 0 1 1 1 0 0 0 0 1 1 1 0	2 0 1 right foo right foo 0 0 2 3 3 0 0 2 0 0 0 3 3 5 0 0 0 0 0 0 0 0 5 5 5 6 6 2 1 0 0 0 0 0 0 0 0 0 0 0 0 0 0 0 0 0 0	0 2 1 ot ot 0 1 1 2 0 1 1 2 0 1 1 2 0 1 1 2 0 1 1 2 0 1 1 2 0 1 1 2 0 1 1 2 0 1 1 2 0 1 1 2 0 0 1 1 2 0 0 1 1 2 0 0 1 1 2 0 0 1 1 2 0 0 1 1 2 0 0 1 1 1 2 0 0 0 1 1 1 2 0 0 0 1 1 1 2 0 0 0 1 1 1 2 1 1 1 1 2 1 1 1 1 1 1 1 1 1 1 1 1 1	1 0 1 1 0 1 0 1 1 0 0 1 1 0 0 1 1 0 0 0 1 1 1 0 0 0 1 1 1 0 0 0 1 1 1 0 0 0 1 1 1 0 0 0 1 1 1 0 0 0 0 1 1 1 0	0 0 0 0 0 0 0 0 0 0 0 0 0 0 0 0 0 0 0	1 0 0 1 2 2 0 0 0 0 0 0 0 0 0 0 0 0 0 0	6 9 6 12 8 5 5 5 14 14 9 9 7 8 10 8 2 2 5 2 <b>MP</b> 15 14 12 29 29 15 16 11

#### FRASOR'S CAREER HIGHS

Points: 17 vs. NC State (1/7/06) Three-Pointers: 3 vs. Gonzaga (11/22/06) and at Kentucky (12/1/07) Free Throws: 7 vs. Clemson (2/4/06) Rebounds: 5 on four occasions (most recently vs. Ohio State 11/28/07) Assists: 12 vs. Saint Louis (12/7/05) Turnovers: 7 at Southern California (12/21/05) Steals: 5 vs. Saint Louis (12/7/05)

Preseason NIT, came off the bench against Ohio State and Kentucky, then sat out six games due to a sore right foot and bruised hip.

### 2006-07 GAME HIGHLIGHTS

**Pre-ACC:** Had a season-high five assists against Winthrop • Hit a career-high three three-point field goals vs. Gonzaga • Hit two threepointers and had three assists and no turnovers in 18 minutes against Ohio State • Played seven minutes against Penn on Jan. 3, his first action since the Kentucky game on Dec. 2 • Came off the bench to hit a three-pointer and another long jumper from the wing to cut Penn's 10-point lead in half •

**January:** Re-injured his right foot on a drive to the basket in the final minute of the first half in the

loss at Virginia Tech on Jan. 13 • Sat out the second half of that game plus the next four games • Returned to action against Miami on Jan. 31 when he played nine minutes and had two assists and two turnovers against the Canes.

Ĵ

**BOBBY FRASOR** 

*February*: Key contributor in win at Duke • Had two steals, an assist and no turnovers in 12 minutes, his longest stint since the Kentucky game on December 2 • Was on the floor as the Tar Heels came from nine points down to within two points • Had a steal and lay-up in that span, his first field goal since the Florida State game on Jan. 7 • Had four assists, his best showing since he had four and five assists in the first two games of the season, and three points in win over NC State • Had five points, three assists, no turnovers and two steals in 14 minutes at Maryland · Highest scoring output in an ACC game on the year.

**March:** At Georgia Tech, he started for the first time since the Tennessee game on Nov. 24 • Scored three points and had one assist in nine minutes • Had three points and two assists in 86-72 win over Duke • Fast break assist to Hansbrough for three-point play



HeelBlue.com>

## PLAYER PROFILES CAROLINA BASKETBALL

Bobby Frasor 🗭

gave UNC a 53-48 lead after Duke pulled within two points midway through the second half • Had five points against Boston College in the ACC Tournament semifinals • Hit both of his three-point attempts.

### FRESHMAN SEASON (2005-06)

One of two Tar Heels (with Tyler Hansbrough) on the 2006 ACC All-Freshman Team • One of four Tar Heel point guards to make the ACC Freshman Team (Ed Cota in 1997, Raymond Felton in 2003 and Ty Lawson in 2007) • Fourth in the ACC in assists with 4.4 per game and fourth in assist-error ratio • Started all 31 contests at the point • Averaged one turnover every 11.4 minutes of action • Had more assists than turnovers in 24 games (and in nine of the last 11 contests) • Made 34 for 44 from the free throw line (77.3 percent) • Scored in double figures seven times with a high of 17 vs. NC State • Had a season-high 12 assists vs. Saint Louis.

### 2005-06 GAME HIGHLIGHTS

**November:** Had seven points and only two turnovers in 33 minutes against All-America Dee Brown in the 68-64 loss to Illinois • Helped limit Brown to three assists, five turnovers and 0 for 6 from three-point-range.

December: Had nine points, two assists and two turnovers in the win at Kentucky • Scored seven of his nine points in the second half (hit a long three-pointer, a flying drive across the lane and two key free throws with 28 seconds to play) • Handed out 12 assists against just two turnovers and was UNC's defensive player of the game in win over Saint Louis • The 12 assists equaled the third-most ever by a Tar Heel freshman and were the second-most by an ACC player in 2005-06 • Had a season-high seven turnovers in the loss at USC.


**January:** Scored a season-high 17 points, 15 of which came in the second half, and had four assists in the win over No. 12 NC State • Made 6 of 9 from the floor and 4 of 6 from the free throw line • Came into the game with only seven

free throw attempts in the first 10 games • Scored nine consecutive UNC points over a span of fourplus minutes that left the Tar Heels with a 69-65 lead with 3:41 to play • Hit a three from the corner with 5:36 left after NC State cut a seven-point UNC lead to two • Had a key offensive rebound with less than a minute to play in win at Virginia Tech • Scored five points and had nine assists without any turnovers in win over Arizona • Hit 25-foot three-pointer just before the half to give UNC an eight-point lead • Was his second turnover-free game of the year • Singled out by Roy Williams for his outstanding defense, especially in helping to hold Hassan Adams to 12 points, 7.9 below his average.

**February:** Hit a three-pointer from the corner with 1:54 to play to help clinch the win at Maryland • Had 16 points and three steals, but had four turnovers and no assists in win over Clemson • Season-high 7 for 8 from the free throw line • Had 13 points, two assists and no turnovers in the win at Miami • Was third straight game scoring in double figures • Scored 10 points in the final 10:29, including seven points in the final

5:13 • Three-pointer broke 56-all tie and sparked 13-2 Tar Heel run • Hit driving lay-up after Miami pulled within five and had back-toback short jumpers around the 2:00 mark to seal the win • Had eight assists (ACC season high) and two steals in win over Georgia Tech • Matched his season-high with five rebounds and added five points, two assists and five turnovers in win at Wake Forest • Steal and dunk (first of season) was part of comeback from nine points down in second half • Was Carolina's defensive player of the game • Did not score, but had six assists and only two turnovers in win at NC State · Carolina had 24 assists and six turnovers, its fewest in 300 games dating back to 1997 • Carolina's defensive player of the game in the 81-57 win over Marvland on Feb. 26 as the Tar Heels held the Terps to less than 30 percent shooting in both halves • Had six points on two three-pointers with four assists, one turnover and three steals.

**March:** Had 10 points, five assists and two steals in win at No. 1 Duke • Hit a pair of second-half three-pointers, then converted both ends of a 1-and-1 with 24 seconds to play after Duke cut an 11-point



lead down to just three • Scored nine points, all in the second half, in Carolina's 69-65 win over Murray State in the first round of the NCAA Tournament • Hit a three-pointer from the right corner with 2:43 to play to give UNC a 65-61 lead.

### PREP/PERSONAL

Chicago Catholic League Player of the Year • Played at Brother Rice High School in Chicago and was coached by Pat Richardson • Earned McDonald's All-America and EA Sports All-America honors • Three-time all-conference and two-time all-state • Led Brother Rice to Elite Eight (Class AA quarterfinals) and scored 16 in quarterfinal loss to eventual state champion Glenbrook North • Averaged 21 points, five rebounds and seven assists as a senior • Missed eight games as a senior due

### GET TO KNOW BOBBY

Hobbies: Golf and video games
Favorite video game: NCAA Football
Favorite food: Pizza from home
Favorite TV shows: Hard Knocks and
Entourage
Nobody can believe I watch: So You Think
You Can Dance
Favorite movie: I have too many.
f I could spend three hours doing
anything, it would be: I would be on the lake
or by the ocean.
My best friend on another college team:
Bryan Mullins (Southern Illinois)
f I could play another sport at Carolina, it
would be: Baseball
chose my jersey number because: I like
single digits.
The best player I've ever guarded: Jack
Wooten
My greatest sports moment: Winning at
Duke as a freshman
I pretended to be (this player) as a kid: Any Chicago Bulls player
Chicago Bulls player
Favorite NBA player: Kirk Hinrich
Favorite NBA team: Chicago Bulls
Favorite former Carolina basketball player:
Shammond Williams
This summer I worked on this part of my game: Getting healthy
game: Getting healthy Talent(s) I have outside of basketball:
Spelunking
Non-basketball skill (or activity) I wish I
could do better: Rhythmic gymnastics
People I admire the most and why: My
parents- Everything I am today is because
of them.
The best advice I ever received (and who
told me that): "Always have fun."- Lowell
Frasor, my grandpa
My most prized possession is: My family
Post-school ambitions: I want to play as
ong as possible and then coach.
My SportsCenter dream highlight would
be: Game-winner in the NCAA championship
game
The best things about going to school
at Carolina is: Academics, athletics and
social life
The best parts about being a Tar Heel
basketball player is: Family and tradition
The best things about Coach Williams are:
His honesty and intensity





to injury • Averaged 12.9 points and five assists as a junior on a team that went 26-2 • National Honor Society member • Four-year member of "High Honors," including students with 3.9 or higher grade point averages • His dad won 398 games in 27 years as coach at Eisenhower High School • Has three older sisters (Alison played volleyball at Northern Illinois, Lindsay played volleyball at Western Michigan, Jenna attended Illinois State) • Born Robert John Frasor on October 31, 1986 • Son of Bob and Donna Frasor • His cousin Jason Frasor pitches for the Toronto Blue Jays · Last name is pronounced FRAYzer (rhymes with razor) • Majoring in communication studies.

### ON THE COMEBACK TRAIL Frasor is hoping for new memorable moments.

REPORTER'S NOTEBOOK

by Adam Lucas, TarHeelBlue.com

At the Chapel Hill house shared by Tyler Hansbrough, Marcus Ginyard, Bobby Frasor, and former manager Preston Puckett, the TiVo contains a virtual highlight reel of their Tar Heel careers.

ckground: Peyton Williams

Not big shots-those get erased quickly. Not important winsthose are soon forgotten.

But let something embarrassing happen, like Ginyard flubbing a dunk in the NCAA Tournament, and it's preserved for eternity. And all too often-at least for Frasor's liking-those eternal moments involve the senior from near Chicago.

The Pardon the Interruption discussion of Frasor and Hansbrough leaping into a pool at a fraternity house this past summer?

"Bobby and I watched that one a lot," Hansbrough said.

Wayne Ellington's game-winning shot at Clemson was likewise a keeper. Not for the dramatic shot, but for the way Frasor went down in a heap while celebrating the moment

"Any time someone came over, I made them watch it," said Hansbrough, who still can't help laughing as he thinks of his roommate toppling over.

What's hidden by all this good humor is the legitimate respect Frasor commands in the Carolina locker room. It was obvious in the somber postgame tone of his teammates after his season-ending injury against Nevada last season, when the usual boisterous post-victory locker room music was silent

And it's even more obvious in the way they talk about him.

"Bobby is a stabilizing force offensive and defensively on the court," Ginyard said. "Everyone feels more comfortable when he is on the court." Why?

"His leadership and his work ethic," Ginyard said. "He is a person who every single person in the gym respects. It's tough not to rally behind him and work hard for him. He's earned that reputation. He's a natural leader and he's tough not to follow.

That makes it more clear that Carolina lost more than just Frasor's 3.2 points and 2.1 assists per game halfway through his junior year. That was the culmination of a frustrating 18 months for the loyal White Sox fan, because he'd battled a foot problem throughout his sophomore campaign.

"In some ways, the knee injury was easier," Frasor said. "There was a set goal for recovery and a set schedule to follow. It made it easier to work harder.

Some of that hard work involved falls and tribulations out of the public eye. But don't worry if you missed some of it.

Hansbrough probably has it on TiVo.

### PLAYER PROFILES ASKETBAL





### **CAREER NOTES**

Started 55 of the 107 games in which he has played • Has missed only one game in his career (sick at Arizona in 2006-07) • Has played in 89 wins as a Tar Heel • Carolina's 2006-07 and 2007-08 defensive player of the year • Voted to the media and coaches' ACC all-defensive teams in 2007-08 • Earned ACC All-Tournament Team honors in 2008 after leading UNC to its record 17th title • Carolina's defensive player of the game 20 times (once as a freshman at Duke when guarding JJ Redick, eight times as a sophomore and a team-leading 11 times in 2007-08) • An outstanding defender, leader and offensive rebounder • Has 17 career double-figure scoring games • Scored his 600th career point in the 2008 ACC Tournament final • Has played four different positions at Carolina · Serves as president of UNC's Student-Athlete Advisory Council.

### JUNIOR SEASON (2007-08)

Voted a co-captain with senior Quentin Thomas • Carolina's defensive player of the year for the second straight year . One of the premier defensive players in college basketball • Leading vote-getter on the ACC coaches' all-defensive team • One of only two players (with Duke's DeMarcus Nelson) to get votes from more than half the league's head coaches • Also selected to the media's all-defensive team • Joins Brendan Haywood and Jackie Manuel as Tar Heels selected to the media's all-defensive team in the last seven years and Haywood, Manuel, David Noel and Vince Carter to the coaches' teams in the last 13 years • Earned Carolina's defensive player of the game award a team-leading 11 times, including the NCAA East Regional title game vs. Louisville • Scored in double figures nine times, seven in ACC play • Scored in double figures in consecutive games against Nicholls State and UC Santa Barbara and all three games in the ACC Tournament • Made 12 of 25 from threepoint range after starting the year 0 for 5 in the first 18 games • Started all 39 games at small forward, but has played at four positions • Averaged a career-high 6.9 points and 4.5 rebounds per game • Had 75 offensive rebounds (1.9 per game), the second most on the team . Made 29 of his last 42 (.708) free throws • Had 36 assists in the last 12 games.

### 2007-08 **GAME HIGHLIGHTS**

**Pre-ACC:** Played exceptional defense in the second half of the win at Davidson, holding Stephen Curry to 2 of 12 shooting from three-point

THE GINYARD FILE
Full Name:
Marcus Darrel Ginyard
Born:
May 8, 1987, in Rochester, N.Y.
Parents:
Annise & Ronald Ginyard
Prep Coach:
Joseph Wootten
Major:
Communication Studies

range • Five points, seven rebounds, three assists and three steals and was UNC's defensive player of the game in win over South Carolina State • Had nine points and eight rebounds, five of them off the offensive glass, and was Carolina's defensive player of the game at Ohio State • Helped hold the Buckeyes to 27.1 percent shooting from the floor • Ohio State went 10:52 in the second half without a field goal • Scored 12 points on 5 of 7 shooting from the floor, had four



	GINYARD'S CAREER STATISTICS																			
	YEAR	GP-GS	MIN	AVG	FGM-A	PCT	3FGM-A	PCT	FTM-A	PCT	OFF	DEF	REB	AVG	Α	то	в	S	PTS	AVG
	2005-06	31-14	591	19.1	70-172	40.7	10-41	24.4	44-61	72.1	30	52	82	2.6	38	43	1	29	194	6.3
	2006-07	37-2	625	16.9	53-112	47.3	3-11	27.3	42-53	79.2	54	64	118	3.2	56	42	5	39	151	4.1
	2007-08	39-39	1099	28.2	98-222	44.1	12-30	40.0	63-97	64.9	75	100	175	4.5	85	62	3	42	271	6.9
/	TOTALS	107-55	2315	21.6	221-506	43.7	25-82	30.5	149-211	70.6	159	216	375	3.5	179	147	9	110	616	5.8



### MARCUS GINYARD, GAME-BY-GAME

	ANG			AND,	GA	WII == 1	51-0	J-11			
Game	FG	3FG	FT	2005-06 REB	PF	PTS	A	то	BLK	STL	MP
Gardner-Webb* Cleveland State*	4-9 4-9	0-1 1-3	0-0 3-5	<u>1-2-3</u> 1-3-4	1	8	2	3	0	<b>4</b> 0	26 23
UCSB*	3-5	0-1	0-1	2-1-3	0	6	0	1	0	1	19
Illinois*	6-11	1-2	1-2	0-3-3	1	14	1	3	0	4	32
at Kentucky* Saint Louis*	3-9 2-7	0- <b>4</b> 1- <b>4</b>	2-2 2-2	0-1-1 0-2-2	2	8	3	1	0	1	27 27
Santa Clara*	1-5	0-1	4-5	1-5-6	0	6	2	1	0	1	27
at USC* UNC Asheville*	2-9 4-8	0-1	<u>2-4</u> 6-6	3-1-4 3-2-5	0	6 14	2	3	0	0	27 22
Davidson*	3-9	0-0	2-2	1-0-1	1	8	0	0	0	4	17
NC State* at Virginia Tech*	2-4 1-4	<u>1-1</u> 0-2	0-0	0-1-1 1-1-2	2	5 3	2	2	0	1	21 17
Miami*	0-4	0-2	0-0	1-1-2	2	0	0	2	0	0	16
at Virginia*	2-4	2-3	0-0	0-0-0	2	6	0	0	0	0	19
at Florida State Boston College	2-4 2-6	1-1 0-2	0-0	1-3-4 2-0-2	1 3	5 5	2	2	0	0	18 21
Arizona	1-1	0-0	1-2	0-3-3	0	3	0	4	0	0	11
at Maryland	0-4	0-0	0-0	1-3-4	0	0	2	0	0	0	16
Clemson Duke	1-3 3-5	0-1	<u>1-2</u> 0-0	0-1-1 2-0-2	2	3 6	0	0	0	1	10 14
at Miami	2-5	0-1	2-4	2-1-3	2	6	1	1	0	2	17
Georgia Tech at Wake Forest	0-3 2-3	0-0	0-1 2-2	1-1-2 0-5-5	1 0	0	1 0	0	0	0	<u>13</u> 18
at NC State	4-7	1-3	0-0	0-3-3	0	9	1	1	0	1	9
Maryland	4-8	1-1	3-4	2-0-2	2	12	2	1	0	2	18
Virginia at Duke	<u>3-4</u> 4-8	<u>1-2</u> 0-0	3-3 4-6	<u>1-4-5</u> 2-2-4	2	10 12	2	2	0	0	15 23
Virginia (ACC)	3-4	0-0	0-0	0-2-2	0	6	1	2	0	0	17
BC (ACC)	1-2	0-1	0-0	0-1-1	0	2	1	1	0	0	17
Murray St. (NCAA) GMason (NCAA)	0-3	0-1	<u>4-4</u> 0-0	<u>1-0-1</u> 1-1-2	0	4 2	3	2	0	1	21 13
						-				-	
Game	FG	3FG	FT	2006-07 REB	PF	PTS	A	то	BLK	STI	MP
s. Sacred Heart	1-2	3FG 0-0	0-0	0-3-3	0	2	A 1	1	0	0	MP 12
vs. Winthrop	1-1	0-0	2-4	3-4-7	1	4	2	1	0	1	17
Gardner-Webb vs. Gonzaga	3-6 1-3	0-0	1-2 0-0	1-2-3 1-0-1	2	2	4	1	0	3 0	21 12
/s. Tennessee	1-2	0-0	0-0	3-0-3	4	2	2	4	0	1	18
Ohio State	3-6	0-0	2-2	<b>5</b> -3-8	2	8	1	2	1	3	25
Kentucky High Point	0-2 5-6	0-0	2-4 0-0	1-2-3 2-1-3	3	2 10	1	2	1	1	17 19
JNC Asheville	3-5	0-0	0-0	0-4-4	3	6	1	3	0	3	14
Florida Atlantic at Saint Louis	1-1 1-4	0-0	4-4 0-0	0-3-3 2-1-3	0	6 3	3	0	0	0	14 21
at Saint Louis Rutgers	0-1	0-0	1-2	0-0-0	0	3	3	1	0	2	13
Dayton	1-1	0-0	0-0	0-1-1	3	2	0	2	1	1	14
Penn Florida State	1-3 3-4	0-0	0-0	0-2-2 2-1-3	1 0	2	1 2	0	0	2	13 19
/irginia	2-5	0-0	0-0	4-2-6	1	4	0	0	0	0	17
at Virginia Tech	2-6	0-1	1-2	3-0-3	5	5	0	0	0	0	19
at Clemson Georgia Tech	0-1 2-3	0-0	0-0	0-2-2 1-0-1	3	0 4	1 0	3	0	3	15 12
at Wake Forest	1-1	0-0	2-2	1-1-2	0	4	2	0	0	2	12
at Arizona	0.0	0.0		DNP - illr		5	2	4	0	1	10
Miami at NC State	2-3 2-3	0-0	1-1 0-0	<u>1-4-5</u> 1-1-2	1	5 4	2	1	0	2	19 20
at Duke	1-2	0-1	3-4	2-0-2	0	5	3	0	0	0	18
Wake Forest Virginia Tech	2-5 1-2	0-2	1-1 2-2	3-2-5 1-2-3	0	5	3 1	0	1 0	1	17 24
at Boston College	0-1	0-0	2-2	0-3-3	1	2	0	0	0	0	17
NC State	1-2	1-1	1-2	0-1-1	3	4	1	3	0	1	13
at Maryland at Georgia Tech	0-3 0-1	0-1	2-2	<u>1-3-4</u> 1-0-1	1 2	2	3	1 2	0	3	18 17
Duke	4-6	1-1	4-4	1-2-3	2	13	2	1	0	1	20
vs. FSU (ACC) vs. BC (ACC)	<u>1-2</u> 2-3	0-0	0-0	2-2-4 3-1-4	1	2 4	2	3	1	0	17 13
vs. BC (ACC) vs. NC State (ACC)	0-3	0-0	2-2	1-0-1	2	2	0	0	0	0	13
vs. EKU (NCAA)	1-2	0-0	0-0	1-2-3	0	2	4	1	0	2	14
vs. Mich St (NCAA) vs. USC (NCAA)*	<u>1-1</u> 3-9	0-0	0-0 4-5	2-1-3 4-5-9	4	2 10	0	1	0	2	17 26
vs. G'town (NCAA)*	0-0	0-0	2-2	0-3-3	0	2	2	1	0	0	18
				2007.00							
Game	FG	3FG	FT	2007-08 REB	PF	PTS	Α	то	BLK	STL	MP
at Davidson*	2-5	0-0	2-4	2-4-6	2	6	0	2	2	0	28
ona* SC State*	2-5 1-5	0-1	3-4 3-4	0-2-2 4-3-7	2	7 5	1 3	0	0	3	23 26
vs. Old Dominion*	2-4	0-0	3-4	1-3-4	2	7	3	0	0	0	29
/s. BYU*	3-6	0-0	3-4	1-2-3	0	9	2	0	0	1	30
at Ohio State* at Kentucky*	4-8 1-8	0-1	1-1 5-6	5-3-8 1-3-4	3	9 7	2	1	0	2	24 34
at Penn*	1-4	0-0	4-4	2-3-5	2	6	2	2	0	1	25
at Rutgers* Nicholls State*	<u>1-4</u> 5-7	0-0	3-5 2-7	3-3-6 4-0-4	2	5 12	1 4	0	0	1	28 28
JCSB*	5-7 8-10	0-0	1-3	3-2-5	1	17	2	2	0	0	24
Nevada*	1-3	0-0	0-0	2-3-5	0	2	1	1	0	0	23
Valparaiso* Kent State*	3-7	0-0 0-1	0-0	2-1-3 2-0-2	4	6 2	4	2	0	3	26 24
at Clemson*	2-8	0-0	2-2	4-6-10	0	6	4	1	0	2	36
JNC Asheville* NC State*	2-6 2-6	0-0	1-4 1-2	2-5-7 1-3-4	3	5 5	1 5	0	0	1	30 24
at Georgia Tech*	4-7	0-0	0-1	3-1-4	3	8	0	4	0	2	33
Maryland*	2-9	2-3	3-4	2-0-2	4	9	1	1	0	1	26
at Miami* Boston College*	3-4 4-6	1-1 1-1	<u>2-2</u> 1-2	<u>1-2-3</u> 0-2-2	3	9 10	0	0	0	0	29 25
at Florida State*	0-3	0-1	4-4	1-3-4	3	4	1	4	0	0	31
Duke*	3-10	2-4	8-8	3-2-5	1	16	3	2	0	1	33
Clemson* at Virginia*	<u>1-1</u> 3-5	1-1 1-2	<u>3-6</u> 0-0	0-1-1 0- <b>6</b> -6	2	6 7	0	3	0	1 0	24 35
Virginia Tech*	1-4	1-2	2-4	0-4-4	1	5	2	3	1	1	27
at NC State*	6-9	0-0	1-2	4-2-6	3	13	1	2	0	2	32
Nake Forest* at Boston College*	2-4 3-4	0-1	0-0	<u>1-4-5</u> 2-1-3	3	4 6	6 3	<u>6</u> 1	0	2	30 29
Florida State*	5-7	1-2	2-2	3-0-3	5	13	1	0	0	0	23
	1-6 4-5	0-1 2-2	0-0	0-3-3 2-4-6	3	2 10	2 4	5	0	0	27 32
at Duke*			0-0	4-1-5	2	10	4 4	3 4	0	2	32
at Duke* FSU (ACC)*		0-1	()-()								
at Duke* FSU (ACC)* Va. Tech (ACC)* Clemson (ACC)*	5-8 4- <b>11</b>	0-1 0-0	0-0 2-4	3- <b>6</b> -9	0	10	1	2	0	2	34
at Duke* FSU (ACC)* va. Tech (ACC)* Clemson (ACC)* MSM (NCAA)*	5-8 4- <b>11</b> 1-4	0-0 0-0	2-4 1-2	3- <b>6</b> -9 2-2-4	3	10 3	1 1	2 0	0	1	34 14
at Duke* FSU (ACC)* Va. Tech (ACC)* Clemson (ACC)* MSM (NCAA)* Arkansas (NCAA)*	5-8 4- <b>11</b>	0-0	2-4 1-2 0-0	3- <b>6</b> -9		10	1	2	0		34
TAINA GALE FSU (ACC)* FSU (ACC)* Clemson (ACC)* MSM (NCCA)* Arkansas (NCAA)* Wash St (NCAA)* Louisville (NCAA)* Kansas (NCAA)*	5-8 4- <b>11</b> 1-4 2-3	0-0 0-0 0-1	2-4 1-2	3- <b>6</b> -9 2-2-4 1-2-3	3 2	10 3 4	1 1 6	2 0 3	0 0 0	1 0	34 14 28

GINYARD'S CAREER HIGHS


Points: 17 vs. UC Santa Barbara
(12/22/07)
Field Goals: 8 vs. UC Santa Barbara
(12/22/07)
Three-Pointers: 2 at Virginia (1/19/06),
Maryland (1/19/08), Duke (2/6/08)
Free Throws Made: 8 vs. Duke (2/6/08)
Offensive Rebounds: 5 vs. Ohio State
(11/29/06), at Ohio State (11/28/07)
Rebounds: 10 at Clemson (1/6/08)
Assists: 6 vs. Wake Forest (2/24/08), vs.
Arkansas (3/23/08)
Turnovers: 6 vs. Wake Forest (2/24/08)
Blocks: 2 at Davidson (11/14/07)
Steals: 4 three times (latest: 1/3/06 vs.
Davidson)

offensive rebounds and was UNC's defensive player of the game against Nicholls State • Added four assists and two steals • Scored a career-high 17 points and added five rebounds, two assists and outstanding defense against UC Santa Barbara • Held UCSB leading scorer Alex Harris to six points below his average • Made a career-high eight field goals • Defensive player of the game against Kent.

**January:** Had a career-high 10 rebounds plus six points, four assists and two steals and was UNC's defensive player of the game in a career-high 36 minutes at Clemson • Carolina's defensive player of the game and had a career-high five as-

sists in home win against NC State • Had eight points, all on dunks, four rebounds and two steals at Georgia Tech • Earned defensive player of the game honors for the fifth game in a row, only the second Tar Heel to accomplish that in the Roy Williams Era (with Jackie Manuel in 2004-05) • Hit his first two three-pointers of the season and finished with nine points in the loss to Maryland • Scored nine points and was the defensive player of the game at Miami. MARCUS GINYARD

February: Scored 10 points against Boston College, the first time in 2007-08 he scored in double figures in an ACC game • Made one three-pointer, the first time in his career he made one in three straight games • Played 31 minutes of exceptional defense despite playing with a painful turf toe on his left foot • Helped limit the Noles to 40 percent shooting from the floor • Scored 16 points, the most he has scored in an ACC game as a Tar Heel, and added five boards and three assists in a home loss against Duke • Went 8 for 8 from the free throw line (career-high attempts) and hit two three-pointers • Third time in his career against Duke that he scored in double figures





## PLAYER PROFILES CARO IN ABASKETBALL

• Sprained his right ankle in the double overtime win vs. Clemson • Attempted one shot from the floor. a three-pointer he made • Came out of the game with 4:04 to play in regulation and did not return • Played 35 minutes, 20 of which he played at the point, in the win at Virginia • Had seven points, six rebounds and three assists • Hit a three-pointer to give UNC a 63-59 lead with 6:38 to play • Outstanding all-around effort at NC State as he scored 13 points and added six rebounds and two steals • Was 6 for 9 from the floor after making just eight field goals in the previous five games • Six field goals were an ACC career high • Had career highs in both assists (six) and turnovers (six) against Wake Forest.

ACC Tournament: Named firstteam all-tournament with Tyler Hansbrough, Wayne Ellington and Clemson's KC Rivers and Trevor Booker • Scored in double figures in all three wins over Florida State, Virginia Tech and Clemson games, the first time this year he did that in two or more consecutive games against ACC teams (first time since his freshman year) • Had 10 points, six rebounds and four assists against Florida State, 10 points, five boards, four assists and two steals vs. Virginia Tech and 10 points, nine rebounds and two steals against Clemson in the championship game • Made 13 for 24 from the floor, 54.2 percent, well above his season average • Led the Tar Heels in assists in the first two games.

**<u>NCAA Tournament</u>:** Had six points, seven rebounds, two assists and two steals and was UNC's defensive player of the game in regional final vs. Louisville • Had four assists against Washington State • Tied his career high with six assists and played exceptional defense against Razorback forward Sonny Weems (8 for 20 from the floor) in second round win over Arkansas • Went scoreless in 32 minutes vs. Kansas in Final Four.

### SOPHOMORE SEASON (2006-07)

<u>Season Notes</u>: Carolina's defensive player of the year as selected by the coaches • Second

on the team with eight defensive player of the game honors (Sacred Heart, Gonzaga, Ohio State, UNC Asheville, Virginia, at NC State, at Georgia Tech, Eastern Kentucky) • Won the defensive award one time as a freshman (Carolina's win at No. 1-ranked Duke) • Third on the team with 54 offensive rebounds and 39 steals • Scored in double figures three times (13 vs. Duke, 10 vs. High Point and 10 vs. USC).

### 2006-07 GAME HIGHLIGHTS

**November:** Played sensational defense in the second half of Carolina's NIT win over Winthrop • Held Winthrop's leading scorer (Torrell Martin) to one second-half three-pointer after Martin hit six in the first half • Had eight points and career-high eight rebounds in the win over Ohio State • Had five offensive rebounds against the Buckeyes.

**December:** Scored 10 points (5 for 6 from the floor) against High Point • That was his first time in double figures since he had 12 in the win at No. 1-ranked Duke on March 4, 2006 • Had three assists and no turnovers vs. Florida

Atlantic and four assists without a turnover at Saint Louis • Hit his first three-point field goal of the year at Saint Louis.

January: Scored seven points and had three rebounds, two assists and no turnovers against Florida State • Scored four points, had six rebounds (four on the offensive glass) and was defensive player of the game vs. Virginia • Helped UNC grab a season-high 21 offensive boards and score 21 second-chance points • Had a key offensive rebound and put-back basket to give UNC a 57-52 lead midway through the second half • Did not play at Arizona due to a stomach illness . Scored five points and had five rebounds and two assists in win over Miami.

**February:** Carolina's defensive player of the game at NC State when the Tar Heels forced 22 turnovers that led to 30 points • Scored four points with two assists, two steals and no turnovers in 20 minutes • Played significant role on both ends of the court in win at Duke • Tar Heels were plus 11 in scoring with him on the floor, including plus 10 in the second half • Had five points, three assists,



no turnovers and two offensive rebounds and played solid defense at the two-guard and small forward positions • Played 13 minutes in the second half • Grabbed three more offensive rebounds and had five points, three assists, a block and steal in 104-67 win over Wake Forest • Made both ends of a 1-and-1 with 22.1 seconds to play to give Carolina a 75-72 lead in its win at Boston College • Were his only two points of the game • Free throws were his 300th career points • First-half three-pointer in win over NC State was his second three-pointer of the season and first since Saint Louis on Dec. 21.

March: Scored a season-high 13 points and added three rebounds, two assists and a steal in 86-72 win over Duke • Only second time in double figure points this year • Scored 11 second-half points, which is more than he scored in

### GET TO KNOW MARCUS

Hobbies: Museums, movies, spending money, kicking it Favorite video games: Not a gamer Favorite food: French toast from Bob and Edith's Diner in Arlington, Va. Favorite TV shows: Entourage, Weeds, How It's Made and Good Eats Nobody can believe I watch: The Hills Favorite movie: Across the Universe, Boondock Saints, Shawshank Redemption Favorite musical performers: Citizen Cope If I could spend three hours doing anything, it would be: Nothing My best friend on another college team: David Neal (Maryland) If I could play another sport at Carolina, it would be: Baseball or lacrosse I chose my jersey number because: 10 was retired, so I dropped the zero The best player I've ever guarded: Rudy Gay My greatest sports moment: Advancing to the Final Four I pretended to be (this player) as a kid: Shawn Kemp Favorite NBA team: Washington Wizards Favorite former Carolina basketball player Joseph Forte This summer I worked on this part of my game: Set and off-the-dribble shooting Non-basketball skill (or activity) I wish I could do better: Singing People in history I'd most like to meet: | would love to hang out with the Beatles in their prime. The best advice I ever received (and who told me that): "The difficult is what takes a little time, the impossible is what takes a little longer." – Fridtjof Nansen, read it in a book. My most prized possession is: My 1995 Chevy Caprice Post-school ambition: Owning a business My SportsCenter dream highlight would be: Cutting down the nets at the Final Four in Detroit The best thing about going to school at Carolina is: Knowing you're at the best school in the country both academically and athletically The best parts about being a Tar Heel basketball player is: Winning and beating



Duke at Cameron.

### THE LITTLE THINGS

Ginyard's insight and contributions are invaluable.

#### by Adam Lucas, TarHeelBlue.com



Playing basketball at the University of North Carolina is a window into sports royalty. It's like putting on pinstripes for the New York Yankees, earning the starting quarterback job at Notre Dame, or playing point guard for the Los Angeles Lakers.

Or, as Marcus Ginyard recently realized, like playing for the Dallas Cowboys.

The Tar Heel senior was watching the HBO series "Hard Knocks"—which this year chronicled the training camp of America's Team—over the summer when he had a revelation.

"The Cowboys are in a very similar situation to us," Ginyard said. "Everyone is talking about how they could win the Super Bowl, but they're just focused on winning that one playoff game. That's the hurdle they have to get over—they've got to win one playoff game. We know what expectations people have for this team. But our challenge is to play one game at a time, even though you're always thinking about the end, because everyone has dreams and goals."

That's the kind of insight we've grown to expect from Ginyard since he arrived on campus in the summer of 2005. His quote-to-point ratio is probably higher than anyone else on the roster. That's partially because he has a knack for providing a point of view that no one else captures, and partially because his game doesn't require scoring to be essential.

Despite starting all 39 games as a junior, the Alexandria, Va., native was just the team's sixth-leading scorer. But his 75 offensive rebounds trailed only Tyler Hansbrough and he earned a team-high 11 coaches awards for defensive player of the game. Not coincidentally, he played the third-most minutes on the roster, which might be the best way to measure his value.

On a team with the offensive relentlessness of Hansbrough and the smooth shooting stroke of Wayne Ellington and the jet-propelled speed of Ty Lawson, offensive rebounds and defense have a way of being overlooked. Actually, those are qualities that tend to go unnoticed on any team, regardless of the surrounding talent.

Of course, they also tend to be glaring when they are absent-and absolute requirements for any team with postseason aspirations.

"I don't think I should stand out for those little things," Ginyard said. "Those are things everyone should do. Why wouldn't you want to do those things? Those are things that help you win the game. Some people go out and take a thousand shots a day. Some people get rebounds."


any previous game all year • Threepointer with 11:24 to play may have been the key shot in the game • Only his third three of the year • Gave UNC a 56-50 lead moments after Duke had pulled within two at 50-48.

**ACC Tournament:** Averaged 14.3 minutes per game in the three wins • Six of his nine rebounds were on the offensive glass • Had four rebounds against Florida State and Boston College • Had three offensive boards and two assists vs. BC.

**NCAA Tournament:** Matched his career assist high with four and was Carolina's defensive player of the game against Eastern Kentucky • Had two steals in each game • Played 17 minutes of solid defense against Michigan State • Helped limit Spartan star Drew Neitzel to 4 of 13 shooting in the second half • Made his first start of the year (first since Jan. 19, 2006) and helped UNC come from 16 points down to beat USC • Had 10 points and a career-high nine rebounds (four offensive) • Scored nine second-half points • Scored seven points on three offensive rebounds in a span of 3:28 midway through the second half that helped bring UNC from 10 points down (49-59) to within one point at 58-59 • First time in double figures since he had 13 vs. Duke on March 4 • Made second start of the season vs. Georgetown • Had three rebounds and two assists • Only two points came from the free throw line.

### FRESHMAN SEASON (2005-06)

Season Notes: Scored in double figures six times, including each of the last three regular-season ACC games • Shot 22 for 44 (.500) from the floor in the last nine games • Started the first 14 games at the two-guard slot • Had a season-high 14 points against Illinois and UNC Asheville • Had a season-high four steals against Gardner-Webb, Illinois and Davidson • Averaged



9.8 points in a five-game stretch in February that included wins over Wake Forest, NC State, Maryland, Virginia and Duke • Had surgery in September to repair a torn ligament in his left wrist, then battled a series of illnesses in January.

### 2005-06 GAME HIGHLIGHTS

**December:** Scored eight points, all in the second half in the win at No. 10 Kentucky, and sank a pair of free throws with 19 seconds left • Had 14 points, five rebounds, three assists and three steals vs. UNC Asheville and went 6 for 6 from the line.

**January:** Made two threepointers at Virginia, the first time he hit multiple three-pointers in a game • Came off the bench for the first time and hit a key three-pointer in the second-half comeback win at Florida State • Had five points, four rebounds and two assists in 18 minutes • Three-pointer from the corner gave the Tar Heels a 64-59 lead.

*February*: Had six points, two offensive rebounds and a key steal on Feb. 7 vs. Duke • Had six points and five rebounds in win at Wake Forest • Had a key steal and lay-

up in the decisive 8-0 run • Scored nine points in the win at NC State • Was 4 for 7 from the field and hit a three-pointer that cut into State's 18-14 lead (the Pack's largest lead of the night) • Scored three times in a span of 1:30 midway through the second half to increase UNC's lead to 18 • Scored in double figures for the first time in ACC play in the Feb. 26 win over Maryland • Had 12 points, two offensive rebounds, two assists and two steals.

March: Had 10 points, five rebounds and two assists in win over Virginia • Marked the first time as a Tar Heel he scored in double figures in consecutive games • Carolina's defensive player of the game after limiting J.J. Redick to one field goal in his last 16 attempts from the floor in UNC's 83-76 win at No. 1 Duke • Matched his ACC scoring high with 12 points • Added four rebounds, two assists and a steal in 23 minutes, his most extensive playing time in 19 games (since Southern California) • Matched his season-high with three assists in NCAA first round win over Murray State • Clinched that 69-65 NCAA Tournament win

2008-09

# PLAYER PROFILESCAROTINABASKETBALL



by making both ends of a 1-and-1 with 16.5 seconds to play.

### PREP/PERSONAL

Virginia Independent Schools Player of the Year, Gatorade Player of the Year and Mr. Basketball in Virginia • Attended Bishop O'Connell High School in Arlington, Va., and was coached by Joseph Wootten • First-team all-metro by the Washington Post and first-team All-Northern Virginia • Four-year starter, team went 116-19 • Career statistics include 1,615 points (14.2 per game), 520 rebounds (4.6 per game), 298 steals and 289 assists • Finished 31-3 as a senior winning the Virginia Independent Schools Division I state championship and the Catholic Invitational • As a senior he averaged 20.4 points, 4.9 rebounds, 3.0 steals and 2.7 assists • Shot 56 percent from the floor (34 percent from three-point range) • Scored a season-high 31 points on two occasions • MVP of Alhambra Invitational • Virginia Independent Schools Division I state champions in 2002, 2003 and 2005 • As a junior he averaged 13.2 points, 5.5 rebounds, 2.5 steals and 2.6 assists • Named MVP of the 2004 GlaxoSmithKline Holiday Invitational in Raleigh • Had 27 points and nine rebounds in leading Bishop O'Connell to win in finals
• National Honor Society member and National Merit Scholar • Born Marcus Darrel Ginyard on May 8, 1987 • Son of Ronald Sr. and Annise Ginyard • Majoring in communication studies.

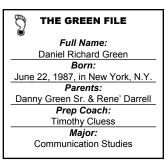


background: Bob Leverone

Marcus Ginyard 🕰



210 · senior · north babylon, n.y. · st. mary's hs



### **CAREER NOTES**

Has played in 107 games and been a part of 89 wins as a Tar Heel • Averaging 8.1 points and 3.9 rebounds • Is 10th in UNC history with 104 blocked shots • Passed James Worthy for 10th place when he blocked seven in the win at Duke • Is the only small forward among the top 10 on the UNC career list • Made 107 threepointers • Only Tar Heel ever to block 100 or more shots and make 50 or more three-pointers • Has scored 871 points • An 84.3 percent free throw shooter • Is third all-time at UNC in free throw accuracy behind Shammond Williams and Marvin Williams • Scored in double figures 37 times (nine times as a freshman, four times as a sophomore and 24 times in 2007-08) • Led Carolina in blocked shots as a freshman with 32 and was second the next two years • UNC's defensive player of the game eight times (twice as a sophomore and six times as a junior).

Made himself eligible for the 2008 NBA Draft but did not sign with an agent and chose to return to school on June 16, retaining his collegiate eligibility.

### JUNIOR SEASON (2007-08)

Combined with Tyler Hansbrough and Wayne Ellingon to score the second-most points in a season by a Tar Heel trio (1,976, second to 2,051 points by Antawn Jamison, Shammond Williams and Vince Carter in 1997-98) • Fourth on the team in scoring at 11.5 points a game • Scored 63 points in the last four regular-season games (15 vs. Wake Forest, 18 at Boston College, 12 vs. FSU and 18 at Duke) • The 63 points (15.8 ppg) are the most in any four-game stretch in his career • Scored in double figures in the first five games and 24 contests overall • Longest previous streak was four consecutive games as a freshman • Made the second-most threepointers (56) on the team behind Ellington • Was 56 for 150 (.373) from three-point range • Shot 87.3 percent from the free throw line, the best percentage on the team . Made at least one three-pointer in 31 games and multiple threes 18 times • Made multiple three-pointers in eight of the last 12 games • Season-high four threes against Valparaiso and at Florida

State and Boston College • Earned UNC's defensive player of the game honors six times, third-most on the team behind Marcus Ginyard and Hansbrough • Second on the team in rebounding with 4.9 per game and in blocked shots with 47 (four behind Deon Thompson) • Blocked a careerhigh seven shots at Duke, the most by a Tar Heel since 2001 • Was third on the team in steals with 48.

### 2007-08 GAME HIGHLIGHTS

**Pre-ACC:** Had 11 points and hit two key three-pointers in the win at Davidson • Carolina's defensive player of the game against Old Dominion • Had 11 points on 4 for 4 shooting from the floor against ODU • Selected to the Las Vegas Invitational All-Tournament Team, the first UNC non-starter to earn a regularseason all-tourney berth in 24 years



GREEN'S CAREER STATISTICS													
YEAR GP-GS MIN AVG FGM-A PCT 3FGM-A PCT FTM-A PCT OFF DEF REB AVG A TO B S PTS AV	G												
2005-06 31-0 475 15.3 81-187 43.3 27-76 35.5 42-53 79.2 36 80 116 3.7 33 41 32 21 231 7	.5												
2006-07 37-0 5-5 13.6 65-158 41.1 24-81 29.6 39-46 84.8 31 72 103 2.8 42 31 25 24 193 5	.2												
2007-08 39-1 869 22.3 161-343 46.9 56-150 37.3 69-79 87.3 67 126 193 4.9 77 74 47 48 447 17	.5												
TOTALS 107-1 1849 17.3 307-688 44.6 107-307 34.9 150-178 84.3 134 278 412 3.9 152 146 104 93 871 8	.1												



# **PLAYER PROFILES**

Danny Green 🚅



· Had 14 points, two blocks, three steals and two offensive rebounds in the win over BYU • Career-high 20 points and was UNC's defensive player of the game in win at Kentucky • Scored 12 first-half points, including 10 straight Tar Heel points to end the half • Had a then-career-high eight field goals, three more than in any previous game at UNC • Made a career-high nine field goals, grabbed a careerbest four steals and had 19 points at Penn • Scored 12 points, all in the second half, at Rutgers • Missed several minutes of action in the first half after he was struck above the right eye by an elbow, an injury which caused him to receive five stitches • Made his first collegiate start against Nevada and finished with seven points, five rebounds and three assists . Played one of his finest all-around games at UNC as he scored 20 points and had five assists, four rebounds, four blocked shots and three steals against Valparaiso • Tied at 37-37, Green scored 11 points in a 27-2 Tar Heel run to break the game open. January: Three-pointer at Clem-

added 14 points, six rebounds and

### **GREEN'S CAREER HIGHS** . .

. . .

<b>Points:</b> 20 at Kentucky (12/1/07), vs.
Valparaiso (12/30/07)
Field Goals: 9 at Penn (12/4/07)
Three-Pointers: 4 at Saint Louis
(12/22/06), vs. Valparaiso (12/30/07),
at Florida State (2/3/08), at Boston
College (3/1/08)
Free Throws: 6 vs. Gardner-Webb
(11/19/05), Nicholls (12/19/07), at
Georgia Tech (1/16/08), vs. Virginia
Tech (2/16/08), vs. Louisville (3/29/08)
Offensive Rebounds: 6 vs. NC State
<u>(1/12/08)</u>
Rebounds: 14 vs. NC State (1/12/08)
Assists: 7 vs. Dayton (12/31/06),
UNC Asheville (1/9/08)
Turnovers: 5 at Florida State (2/3/08),
vs. Kansas (4/5/08)
Blocks: 7 at Duke (3/8/08)
Steals: 4 at Penn (12/4/07)

three steals against UNC Asheville · Played one of his most active games as a Tar Heel in the 93-62 win over NC State as he scored 13 points, grabbed a career-high 14 rebounds, handed out six assists and blocked four shots • Careerhigh six offensive rebounds • Was his second career double-double (first since freshman year) • Numerous end-of-game heroics in the win at Georgia Tech, including the winning free throw, a game-saving blocked shot and two key defensive rebounds • Finished with 10 points, two blocks and two steals • Runner in the lane tied the game at

### DANNY GREEN, GAME-BY-GAME

				2005.05							
Game	FG	3FG	FT	2005-06 REB	PF	PTS	Α	то	BLK	STL	MP
Gardner-Webb Cleveland State	4-6 3-8	3-5 0-1	6-6 1-2	<u>1-0-1</u> 4-5-9	1 3	17 7	1 3	0	0	1	<u>13</u> 17
UCSB	3-8	0-3	2-2	3-3-6	1	8	1	1	0	2	20
Illinois at Kentucky	2-5 1-5	0-2	1-2 2-2	1-2-3 1-0-1	1	5	2	2	3	1	20 12
Saint Louis	2-8	0-2	0-1	0-0-0	1	4	0	0	0	1	16
Santa Clara at USC	4-6 3-6	0-1 2-4	4-7 0-0	<u>1-1-2</u> 0-4-4	1	12 8	3	2	2	1	21 16
UNC Asheville	5-10	0-2	5-5	3- <b>8-</b> 11	1	15	4	2	2	0	19
Davidson NC State	4-11 1-4	0-3	0-2	1-7-8 2-5-7	2	8	2	1 0	1	2	<u>19</u> 17
at Virginia Tech	3-8	1-2	0-0	1-1-2	2	7	0	0	0	0	15
Miami at Virginia	0-2	0-2 2-5	<u>2-2</u> 0-0	0-1-1 2-2-4	2	2 8	0	3	2	0	10 16
at Florida State	4-7	3-3	0-0	0-2-2	2	11	2	Ó	0	1	14
Boston College Arizona	5-9 5-6	3-5 3-4	3-4	1-1-2 0-1-1	2	16 13	2	2	2	2	20 19
at Maryland	3-8	2-3	2-2	1-3-4	2	10	1	0	3	1	16
Clemson Duke	1-3 2-8	0-1	0-0	2-1-3 4-5-9	2	2 6	1	3	1 0	2	<u>9</u> 16
at Miami	1-4	1-2	0-0	0-2-2	0	3	1	2	0	0	12
Georgia Tech at Wake Forest	2-5 4-5	0-1 2-3	2-2	2-2-4 0-3-3	2	6 10	0	1	2	0	<u>12</u> 14
at NC State	2-4	0-2	2-2	4-4-8	2	6	1	0	0	0	14
Maryland	0-5 3-6	0-1	1-2 0-0	1-3-4 0-3-3	4	1 7	2	2	3	0	16 16
Virginia at Duke	2-4	0-1	2-2	1-5-6	1	6	1	1	0	1	16
Virginia (ACC)	1-4 1-4	0-2	2-2	0-3-3	3	4	0	4	0	0	13
BC (ACC) Murray St. (NCAA)	5-8	0-0 2-4	0-0 3-4	0-0-0	2 3	15	0	0	1	0	<u>8</u> 14
GMason (NCAA)	2-3	1-2	0-0	0-2-2	1	5	1	0	2	1	15
				2006-07							
Game	FG	3FG	FT	REB	PF	PTS	Α	то	BLK		MP
vs. Sacred Heart vs. Winthrop	3-4	0-1 1-2	0-0	<u>2-5-7</u> 0-1-1	10	6 3	2	0	0	0	<u>17</u> 9
Gardner-Webb			DNP,	ankle injury							
vs. Gonzaga vs. Tennessee	1-4 1-1	1-4 1-1	2-2	<u>1-1-2</u> 0-4-4	1 2	5 5	1	0	1	0	11 10
Ohio State	1-1	0-0	1-2	0-2-2	1	3	2	0	1	1	11
Kentucky High Point	0-3 3-5	0-2 1-3	0-0	0-2-2 2-1-3	2	0	0	0	0	0	9 16
UNC Asheville	1-4	1-2	2-2	1-1-2	2	5	1	1	2	1	17
Florida Atlantic at Saint Louis	4-8 5-8	0-3 <b>4-5</b>	0-0 0-0	1-1-2 2-4-6	3 1	8 14	1	1	1	3 0	23 20
Rutgers	2-4	4-3 1-2	0-0	1-2-3	1	5	3	0	1	1	18
Dayton	1-5	1-3	2-2	1-7-8	1	5	7	1	2	0	20
Penn Florida State	1-3 3-8	0-1 2-4	2-2 0-0	1-0-1 3-4-7	3	8	2	2	1 0	0	<u>14</u> 17
Virginia	2-6	1-3	2-2	0-2-2	1	7	1	1	1	2	17
at Virginia Tech at Clemson	1-5 3-5	1-4 1-2	0-0 3-4	1-3-4 1-2-3	3	3 10	0	2	1	1	14 13
Georgia Tech	2-5	1-2	0-0	1-3-4	1	5	2	1	1	1	15
at Wake Forest	3-6	3-5	3-4	1-2-3	1	12	0	1	1	0	20
		0-3				5	0		0	1	
at Arizona Miami	2-5 3-6	0-3 1-2	1-1 5-5	0-3-3 0-1-1	4	5 12	0 3	0	0	1	17 13
at Arizona Miami at NC State	2-5 3-6 0-1	0-3 1-2 0-1	1-1 5-5 0-0	0-3-3 0-1-1 0-1-1	4 1 2	12 0	3 1	0 0 1	1 0	2 0	13 10
at Arizona Miami at NC State at Duke Wake Forest	2-5 3-6 0-1 2-4 0-3	0-3 1-2 0-1 0-1 0-3	1-1 5-5 0-0 0-0 4-4	0-3-3 0-1-1 0-1-1 1-1-2 0-1-1	4 1 2 1 0	12	3	0 0 1 0 3	1 0 1	2 0 0 1	13 10 11 10
at Arizona Miami at NC State at Duke Wake Forest Virginia Tech	2-5 3-6 0-1 2-4 0-3 2-4	0-3 1-2 0-1 0-1 0-3 0-2	1-1 5-5 0-0 0-0 4-4 2-2	0-3-3 0-1-1 1-1-2 0-1-1 1-3-4	4 1 2 1 0 0	12 0 4 4 6	3 1 0 0 1	0 0 1 0 3 1	1 0 1 1 0	2 0 0 1	13 10 11 10 17
at Arizona Miami at NC State at Duke Wake Forest	2-5 3-6 0-1 2-4 0-3	0-3 1-2 0-1 0-1 0-3	1-1 5-5 0-0 0-0 4-4	0-3-3 0-1-1 0-1-1 1-1-2 0-1-1	4 1 2 1 0	12 0 4 4	3 1 0 0	0 0 1 0 3 1 0 2	1 0 1	2 0 0 1	13 10 11 10
at Arizona Miami at NC State at Duke Wake Forest Virginia Tech at Boston College NC State at Maryland	2-5 3-6 0-1 2-4 0-3 2-4 1-4 3-6 2-4	0-3 1-2 0-1 0-3 0-2 0-2 2-3 0-1	1-1 5-5 0-0 4-4 2-2 3-4 0-0 0-0	0-3-3 0-1-1 1-1-2 0-1-1 1-3-4 1-0-1 4-4-8 1-0-1	4 1 2 1 0 0 1 1 2	12 0 4 6 5 8 4	3 1 0 1 0 2 0	0 0 1 0 3 1 0 2 2	1 0 1 0 0 3 1	2 0 1 1 0 1 0	13 10 11 10 17 8 17 8
at Arizona Miami at NC State at Duke Wake Forest Virginia Tech at Boston College NC State	2-5 3-6 0-1 2-4 0-3 2-4 1-4 3-6	0-3 1-2 0-1 0-1 0-3 0-2 0-2 2-3	1-1 5-5 0-0 4-4 2-2 3-4 0-0	0-3-3 0-1-1 1-1-2 0-1-1 1-3-4 1-0-1 4-4-8	4 1 2 1 0 0 1 1	12 0 4 6 5 8	3 1 0 1 1 0 2	0 0 1 0 3 1 0 2	1 0 1 1 0 0 3	2 0 1 1 0 1	13 10 11 10 17 8 17
at Arizona Miami at NC State at Duke Wake Forest Virginia Tech at Boston College NC State at Maryland at Georgia Tech Duke vs. FSU (ACC)	2-5 3-6 0-1 2-4 0-3 2-4 1-4 3-6 2-4 2-4 2-4 1-2 1-3	0-3 1-2 0-1 0-3 0-2 0-2 2-3 0-1 0-2 0-0 1-2	1-1 5-5 0-0 4-4 2-2 3-4 0-0 0-0 0-1 0-0 0-0	0-3-3 0-1-1 0-1-1 1-1-2 0-1-1 1-3-4 1-0-1 4-4-8 1-0-1 0-0-0 0-0-0 0-3-3	4 1 2 1 0 0 1 1 2 2 2 0	12 0 4 6 5 8 4 4 2 3	3 1 0 1 2 0 1 1 0	0 0 1 0 3 1 0 2 2 2 2 0 0	1 0 1 0 0 3 1 0 0 0	2 0 1 1 0 1 0 1 0 1 0	13           10           11           10           17           8           17           8           12           10           7
at Arizona Miami at NC State at Duke Wake Forest Virginia Tech at Boston College NC State at Maryland at Georgia Tech Duke vs. FSU (ACC) vs. BC (ACC)	2-5 3-6 0-1 2-4 0-3 2-4 1-4 3-6 2-4 2-4 2-4 1-2	0-3 1-2 0-1 0-3 0-2 0-2 2-3 0-1 0-2 0-2 0-0 1-2 0-2	1-1 5-5 0-0 4-4 2-2 3-4 0-0 0-0 0-1 0-0 0-0 0-0 0-0 0-0	0-3-3 0-1-1 0-1-1 1-1-2 0-1-1 1-3-4 1-0-1 4-4-8 1-0-1 4-4-8 1-0-1 0-0-0 0-0-0 0-3-3 0-1-1	4 1 2 1 0 0 1 1 2 2 2	12 0 4 6 5 8 4 4 2	3 1 0 1 0 2 0 1 1 1	0 0 1 0 3 1 0 2 2 2 0	1 0 1 0 0 3 1 0 0	2 0 1 1 0 1 0 1 1 1	13           10           11           10           17           8           17           8           12           10           7           17
at Arizona Miami at NC State at NC State at NC State at Boston College NC State at Georgia Tech Duke ys. FSU (ACC) ys. BC (ACC) ys. BC (ACC) ys. EXU (NCAA)	2-5 3-6 0-1 2-4 0-3 2-4 1-4 3-6 2-4 2-4 2-4 1-2 1-3 2-4 2-3 1-2	0-3 1-2 0-1 0-3 0-2 0-2 2-3 0-1 0-2 0-0 1-2 0-2 0-0 0-2 0-0 0-2 0-0 0-1	1-1 5-5 0-0 4-4 2-2 3-4 0-0 0-0 0-0 0-0 0-1 0-0 0-0 0-0 0-0 0-0	0-3-3 0-1-1 0-1-1 1-1-2 0-1-1 1-3-4 1-0-1 4-4-8 1-0-1 4-4-8 1-0-1 0-0-0 0-0-0 0-3-3 0-1-1 0-0-0 0-0-0	4 1 2 1 0 0 1 1 2 2 2 0 1 3 0	12 0 4 4 6 5 8 8 4 4 2 3 4 4 2	3 1 0 1 2 0 1 1 1 0 1 1 0	0 0 1 0 3 1 0 2 2 2 2 0 0 0 0 0 2	1 0 1 0 0 3 1 0 0 0 1 0 0 0 0	2 0 1 1 0 1 0 1 1 0 0 1 0 0 1 0	13           10           11           10           17           8           17           8           12           10           7           17           13           9
at Arizona Miami at NC State at Duke Wake Forest Virginia Tech at Boston College NC State at Maryland at Georgia Tech Duke vs. FSU (ACC) vs. BC (ACC) vs. BC (ACC) vs. NC State (ACC) vs. MC State (ACC) vs. Mc Nate (NCCA)	2-5 3-6 0-1 2-4 0-3 2-4 1-4 3-6 2-4 2-4 1-2 1-3 2-4 2-3 1-2 0-1	0-3 1-2 0-1 0-1 0-3 0-2 0-2 2-3 0-1 0-2 2-3 0-1 0-2 0-0 1-2 0-0 0-1 0-1 0-1	1-1 5-5 0-0 0-0 4-4 2-2 3-4 0-0 0-0 0-0 0-0 0-0 0-0 0-0 0-0 0-1 0-0	0-3-3 0-1-1 0-1-1 1-1-2 0-1-1 1-3-4 1-0-1 4-4-8 1-0-1 4-4-8 1-0-1 0-0-0 0-0-0 0-3-3 0-1-1 0-0-0 0-0-0 1-2-3	4 1 2 1 0 0 1 1 2 2 2 0 1 3 0 0 0	12 0 4 4 6 5 8 8 4 4 2 3 4 4 4 2 0	3 1 0 1 0 2 0 1 1 0 1 1 0 0 0 1 1 0 0 0 1 0 0 0 1 0 0 0 0 0 0 0 0 0 0 0 0 0	0 0 1 0 3 1 0 2 2 2 2 0 0 0 0 0 0 2 1	1 0 1 0 0 3 1 0 0 0 0 0 0 0 0	2 0 1 1 0 1 0 1 0 0 1 0 0 0 0	13           10           11           10           17           8           17           8           17           10           7           17           10           7           17           9           8
at Arizona Miami at NC State at NC State at NC State at Boston College NC State at Georgia Tech Duke vs. FSU (ACC) vs. BC (ACC) vs. BC (ACC) vs. EXU (NCAA)	2-5 3-6 0-1 2-4 0-3 2-4 1-4 3-6 2-4 2-4 2-4 1-2 1-3 2-4 2-3 1-2	0-3 1-2 0-1 0-3 0-2 0-2 2-3 0-1 0-2 0-0 1-2 0-2 0-0 0-2 0-0 0-2 0-0 0-1	1-1 5-5 0-0 4-4 2-2 3-4 0-0 0-0 0-0 0-0 0-1 0-0 0-0 0-0 0-0 0-0	0-3-3 0-1-1 0-1-1 1-1-2 0-1-1 1-3-4 1-0-1 4-4-8 1-0-1 4-4-8 1-0-1 0-0-0 0-0-0 0-3-3 0-1-1 0-0-0 0-0-0	4 1 2 1 0 0 1 1 2 2 2 0 1 3 0	12 0 4 4 6 5 8 8 4 4 2 3 4 4 2	3 1 0 1 2 0 1 1 1 0 1 1 0	0 0 1 0 3 1 0 2 2 2 2 0 0 0 0 0 2	1 0 1 0 0 3 1 0 0 0 1 0 0 0 0	2 0 1 1 0 1 0 1 1 0 0 1 0 0 1 0	13           10           11           10           17           8           17           8           12           10           7           17           13           9
at Arizona Miami at INC State at Duke Wake Forest Virginia Tech at Boston College NC State at Georgia Tech Duke vs. FSU (ACC) vs. FSU (ACC) vs. RC (ACC) vs. RC (ACC) vs. RC (ACC) vs. EKU (NCAA) vs. Mich St (NCAA)	2-5 3-6 0-1 2-4 1-4 3-6 2-4 1-4 3-6 2-4 1-2 1-3 2-4 2-3 1-2 1-3 2-4 2-3 1-2 0-1 3-7	0-3 1-2 0-1 0-3 0-2 0-2 2-3 0-1 0-2 0-0 1-2 0-2 0-0 0-1 0-1 0-1 0-2	1-1 5-5 0-0 0-0 4-4 2-2 3-4 0-0 0-0 0-0 0-0 0-0 0-0 0-0 0-0 0-1 0-0 0-0	$\begin{array}{c} 0.3\cdot 3\\ 0.1\cdot 1\\ 0.1\cdot 1\\ 1\cdot 1\cdot 2\\ 0\cdot 1\cdot 1\\ 1\cdot 1\cdot 2\\ 0\cdot 1\cdot 1\\ 1\cdot 1\cdot 2\\ 1\cdot$	4 1 2 1 0 0 1 1 2 2 2 0 1 3 0 0 0 2	12       0       4       6       5       8       4       2       0       8	3 1 0 1 0 2 0 1 1 0 1 1 0 1 1 0 4	0 0 1 0 2 2 2 0 0 0 0 0 2 1 1	1 0 1 1 0 0 3 1 0 0 0 0 0 0 0 1	2 0 1 1 0 1 0 1 0 0 1 0 0 1 0 0 1	13           10           11           10           17           8           17           8           12           10           7           17           13           9           8           18
at Arizona Miami at NC State at Duke Wake Forest Virginia Tech at Boston College NC State at Maryland at Georgia Tech Duke vs. FSU (ACC) vs. FSU (ACC) vs. RC (ACC) vs. NC State (ACC) vs. NC State (ACC) vs. KIC (NCAA) vs. USC (NCAA) vs. G'town (NCAA)	2-5 3-6 0-1 2-4 1-2 2-4 1-4 3-6 2-4 1-2 1-3 1-3 1-3 1-2 0-1 3-7 0-6 FG	0.3 1-2 0-1 0-1 0-2 0-2 2-3 0-1 0-2 0-0 1-2 0-0 0-1 0-1 0-1 0-1 0-1 0-1 0-4 3FG	1-1 5-5 0-0 0-0 4-4 2-2 3-4 0-0 0-0 0-0 0-0 0-0 0-0 0-0 0-0 0-0 0	0.3-3 0.1-1 0.1-1 1.1-2 0.1-1 1.3-4 1.0-1 1.3-4 1.0-1 1.3-4 1.0-1 0.0-0 0.0-0 0.0-0 0.0-0 0.0-0 0.0-0 0.0-0 0.1-1 0.0-0 0.0-0 0.1-1 1.0-1 2007-08 REB	4 1 2 1 0 0 1 1 2 2 2 0 1 3 0 0 2 2 PF	12 0 4 4 6 5 8 4 4 2 3 4 4 2 0 8 3 3	3 1 0 1 0 2 0 1 1 0 1 1 0 0 1 1 0 0 4 0 <b>A</b>	0 0 1 0 3 1 0 2 2 2 2 0 0 0 0 0 0 0 2 1 1 0 0 0 0	1 0 1 1 0 0 3 1 0 0 0 1 0 0 0 0 1 1 0 0 0 0	2 0 1 1 0 1 0 1 1 0 0 1 1 0 0 0 1 2 STL	13           10           11           10           17           8           12           10           7           10           7           13           9           8           18           9           MP
at Arizona Miami at NC State at Duke Wake Forest Virginia Tech at Boston College NC State at Maryland at Georgia Tech Duke vs. FSU (ACC) vs. BC (ACC	2-5 3-6 0-1 2-4 0-3 2-4 1-4 3-6 2-4 2-4 2-4 2-4 2-4 2-4 2-3 1-2 1-3 2-4 2-3 1-2 0-1 1-3 7 0-6 FG 4-10	0.3 1.2 0.1 0.1 0.2 0.2 0.2 0.2 0.2 0.2 0.2 0.2	1-1 5-5 0-0 4-4 2-2 3-4 0-0 0-0 0-0 0-0 0-0 0-0 0-0 0-0 0-1 0-0 0-1 0-0 0-1 0-0 0-1 0-0 0-1 0-0 0-1 1-1 1	0.3-3 0.1-1 0.1-1 1.1-2 0.1-1 1.3-4 1.0-1 1.3-4 1.0-1 4.4-8 1.0-1 0.0-0 0.0-0 0.3-3 0.1-1 1.2-3 0.1-0 0.0-0 0.0-0 0.1-2 3.5-8 1.0-1 1.2-3 1.5-6	4 1 2 1 0 0 1 1 2 2 0 1 3 0 0 2 2 PF 5	12 0 4 4 6 5 8 8 4 4 2 3 4 4 2 0 8 3 3 9 TS 11	3 1 0 1 0 2 0 1 1 1 0 1 1 0 0 4 0 <b>A</b> 3	0 0 1 0 2 2 2 0 0 0 0 0 0 2 1 1 0 0 0 2 4	1 0 1 1 0 0 3 1 0 0 0 1 0 0 0 1 1 1 8 LK 0	2 0 0 1 1 0 1 0 0 1 0 0 0 1 2 <b>STL</b>	13           10           11           10           17           8           12           10           7           13           9           8           18           9           29
at Arizona Miami at NC State at Duke Wake Forest Virginia Tech at Boston College NC State at Maryland at Georgia Tech Duke vs. FSU (ACC) vs. BC (ACC	2-5 3-6 0-1 2-4 0-3 2-4 2-4 1-3 3-6 2-4 1-2 1-3 2-4 2-4 2-4 1-2 1-2 0-1 3-7 0-6 FG 4-10 4-7 5-9	0-3 1-2 0-1 0-1 0-2 0-2 0-2 0-2 0-0 0-2 0-0 0-1 0-2 0-0 0-1 0-2 0-1 0-1 0-2 0-2 0-0 0-1 0-2 0-2 0-2 0-2 0-2 0-2 0-2 0-2	1-1 5-5 0-0 4-4 2-2 3-4 0-0 0-0 0-1 0-0 0-0 0-0 0-0 0-0 0-0 0-0	0.3.3 0.1.1 0.1.1 0.1.1 1.1.2 0.1.1 1.3.4 1.0.1 1.0.1 1.0.1 1.0.1 1.0.1 1.0.1 1.0.1 0.0.0 0.0.0 0.0.0 0.0.0 0.0.0 0.0.0 0.0.0 0.0.0 0.0.0 0.0.0 0.1.1 0.1.1 0.1.1 1.0.1 0.0.00 0.0.000000	4 1 2 1 0 0 1 1 2 2 0 1 3 0 0 2 2 PF 5 2 0 0	12 0 4 4 6 5 8 8 4 4 4 4 2 0 8 3 3 <b>PTS</b> 11 5 15	3 1 0 1 0 2 0 1 1 0 1 1 0 0 4 0 4 0 <b>A</b> 3 1 1 1	0 0 1 0 2 2 2 0 0 0 0 0 0 0 0 0 0 0 0 0	1 0 1 1 0 0 0 0 0 0 0 0 0 1 1 1 2	2 0 0 1 1 0 1 0 0 0 0 1 0 0 0 1 2 2 2	13           10           11           10           17           8           17           10           17           13           9           9           9           18           9           14           18
at Arizona Miami at NC State at Duke Ukake Forest Virginia Tech at Boston College NC State at Maryland at Georgia Tech Duke vs. FSU (ACC) vs. BC (ACC) vs. RC State (ACC) vs. NC State (ACC) vs. NC State (ACC) vs. NC State (ACC) vs. NC State (ACC) vs. USC (NCAA) vs. USC (NCAA) vs. USC (NCAA) vs. Grown (NCAA)	2-5 3-6 0-1 2-4 0-3 2-4 1-2 2-4 1-4 1-2 2-4 2-4 2-4 2-4 2-4 2-4 2-4 2	0.3 1-2 0-1 0-1 0-2 0-2 2-3 0-1 0-2 0-2 0-2 0-2 0-1 0-2 0-0 1-2 0-0 0-1 0-1 0-2 0-2 0-4 <b>3FG</b> 2-7 2-3	1-1 5-5 0-0 4-4 2-2 3-4 0-0 0-0 0-0 0-0 0-0 0-0 0-0 0-0 0-0 0	0.3-3 0.1-1 0.1-1 1.1-2 0.1-1 1.3-4 1.0-1 1.3-4 1.0-1 0.0-0 0.0-3-3 0.1-1 0.0-0 0.0-3-3 0.1-1 0.0-0 0.0-3-3 0.1-1 0.0-0 1.2-3 3.5-8 1.0-1 1.0-1 1.2-3 3.5-8 1.0-1 1.0-1 1.0-1 1.0-1 1.0-1 1.0-1 1.2-3 3.5-8 1.0-1 0.0-0 0.0-0 1.0-1 1.0-1 0.0-0 1.0-1 1.0-1 1.0-1 0.0-0 1.0-1 1.0-1 1.0-1 0.0-0 0.0-0 1.0-1 1.0-1 0.0-0 0.0-0 0.0-0 1.0-1 1.0-1 0.0-0 0.00000000	4 1 2 1 0 0 1 1 2 2 2 0 1 3 0 0 2 2 <b>PF</b> 5 2	12 0 4 4 5 5 8 4 4 4 2 3 4 4 2 0 0 8 3 9 TS 11 15	3 1 0 0 1 0 2 0 1 1 0 1 1 0 0 4 0 <b>A</b> 3 1	0 0 1 0 3 1 0 2 2 2 0 0 0 0 0 0 2 1 1 0 0 2 2 2 0 0 0 0 0 0 0 0 0 0 0 0 0	1 0 1 1 0 0 0 0 0 0 0 0 0 0 1 1 1 1 1 1	2 0 0 1 1 0 1 0 1 0 0 1 0 0 0 1 2 2 <b>STL</b> 1 2	13           10           11           10           17           8           12           10           7           17           13           9           8           18           9           18           9           18           19           11           12           13           9           8           18           9           11           12           13           14
at Arizona Miami at NC State at Duke Wake Forest Virgina Tech at Boston College NC State at Maryland at Georgia Tech Duke vs. FSU (ACC) vs. BC (ACC) vs. BC (ACC) vs. BC (ACC) vs. BC (ACC) vs. BC (ACC) vs. CState (ACC) vs. CState (ACC) vs. USC (NCAA) vs. USC (NCAA) vs. USC (NCAA) vs. USC (NCAA) vs. USC (NCAA) vs. Grame at Davidson Iona SC State vs. Old Dominion vs. BVU at Ohio State	2-5 3-6 0-1 0-3 2-4 1-4 3-6 2-4 2-4 2-4 2-4 2-4 2-4 2-4 2-4 2-4 2-4	0-3 1-2 0-1 0-1 0-3 0-2 0-2 2-3 0-1 0-2 0-2 0-2 0-2 0-2 0-2 0-2 0-2	1-1 5-5 0-0 0-0 4-4 2-2 3-4 0-0 0-0 0-0 0-0 0-0 0-0 0-0 0-0 0-0 0	0.3.3 0.1.1 0.1.1 1.1.2 0.1.1 1.1.2 0.1.1 1.3.4 1.0.1 1.3.4 1.0.1 1.0.1 1.0.1 1.0.1 1.0.1 1.0.1 1.0.1 0.0.0 0.0.0 0.0.0 0.1.1 0.0.0 0.0.0 0.0.0 0.1.1 0.1.1 0.0.1 1.0.0 0.0.00 0.0.00 0.0.000000	4 1 2 1 0 0 1 1 2 2 2 0 0 1 2 2 0 0 0 2 2 2 2	12         0         4         6         5         8         4         2         3         4         2         0         8         4         2         3         PTS         11         15         15         15         11         14         7	3           1           0           0           1           0           1           1           0           1           0           1           0           4	0 0 1 1 0 2 2 0 0 0 0 2 2 0 0 0 0 0 2 1 1 0 0 2 2 0 0 0 0 0 2 2 0 0 0 0 0 2 2 0 0 0 0 0 0 0 0 0 0 0 0 0	1 0 1 1 0 0 0 0 0 0 0 0 0 0 0 1 1 1 0 0 0 0 1 1 1 0 0 0 0 0 0 0 0 0 0 0 0 0	2 0 0 1 1 0 1 1 0 1 0 1 0 0 1 2 2 5 TL 1 2 2 0 0 3 0	13           10           11           10           17           8           12           10           77           7           7           13           9           8           18           18           14           12           26
at Arizona Miami at NC State at Duke Wake Forest Virginia Tech at Boston College NC State at Maryland at Georgia Tech Duke ws. FSU (ACC) vs. FSU (ACC) vs. FSU (ACC) vs. ESU (ACC) vs. KC State (ACC) vs. KC State (ACC) vs. USC (ACA) vs. USC (ACA) vs. USC (NCAA) vs. USC (NCAA) vs. USC (NCAA) vs. Grown (NCAA) Game at Davidson Iona SC State vs. Old Dominion vs. BYU at Kentucky	2-5 3-6 0-1 0-3 2-4 1-4 3-6 2-4 1-2 2-4 1-2 2-4 2-4 2-4 2-4 2-4 2-4 2-3 2-3 1-2 0-1 3-7 0-6 <b>FG</b> 4-10 4-7 5-9 9-4 4 4-11 2-9 8-11	0-3 1-2 0-1 0-1 0-3 0-2 2-3 0-1 0-2 2-3 0-1 0-2 0-2 0-2 0-2 0-2 0-2 0-2 0-2	1-1 5-5 0-0 0-0 4-4 2-2 3-4 0-0 0-0 0-0 0-0 0-0 0-0 0-0 0-0 0-0 0	0.3.3 0.1.1 0.1.1 0.1.1 1.1.2 0.1.1 1.3.4 1.0.1 1.0.1 1.0.1 1.0.1 1.0.1 1.0.1 1.0.1 1.0.1 0.0.00 0.0.00 0.0.000000	4 1 2 1 0 0 1 1 2 2 0 1 1 2 2 0 0 1 2 2 0 0 2 2 2 0 0 2 2 2 0 0 0 1 1 2 2 2 0 0 0 1 1 2 2 2 0 0 0 1 1 2 2 2 0 0 0 1 1 2 2 2 0 0 0 1 1 2 2 2 0 0 0 0 1 1 2 2 2 0 0 0 0 0 0 0 0 0 0 0 0 0	12 0 4 4 5 5 8 4 4 2 3 4 4 2 0 0 8 3 7 11 15 15 11 11 14 7 20	3           1           0           1           0           1           0           1           0           1           0           4           0           1           0           1           0           1           1           0           1           0           1           0	0 0 1 1 0 2 2 0 0 0 0 0 2 2 0 0 0 0 0 2 2 1 1 0 0 0 0	1 0 1 0 0 0 0 0 0 0 0 0 0 1 1 1 2 2 0 1	2 0 1 1 0 1 1 0 1 1 0 0 1 0 0 1 2 2 5 7 2 0 3	13           10           11           10           17           8           17           8           10           7           13           9           8           18           9           18           9           14           18           29           29           24
at Arizona Miami at NC State at Duke Wake Forest Virginia Tech at Boston College NC State at Maryland at Georgia Tech Duke vs. FSU (ACC) vs. FSU (ACC) vs. FSU (ACC) vs. KC State (ACC) vs. KC State (ACC) vs. KC State (ACC) vs. KC (ACA) vs. USC (NCAA) vs. USC (NCAA) vs. USC (NCAA) vs. USC (NCAA) vs. Glown (NCAA) SC State SC State vs. Old Dominion vs. BYU at Chio State at Kentucky at Rutgers	2-5 3-6 0-1 0-3 2-4 1-2 -4 1-2 -4 1-2 2-4 1-2 2-4 1-3 1-3 1-2 2-3 2-4 1-3 1-3 1-2 2-3 2-4 1-3 1-3 1-3 1-3 1-4 5-7 <b>FG</b> <b>FG</b> <b>FG</b> <b>FG</b> <b>FG</b> <b>FG</b> <b>FG</b> <b>FG</b> <b>FG</b> <b>FG</b> <b>FG</b> <b>FG</b> <b>FG</b> <b>FG</b> <b>FG</b> <b>FG</b> <b>FG</b> <b>FG</b> <b>FG</b> <b>FG</b> <b>FG</b> <b>FG</b> <b>FG</b> <b>FG</b> <b>FG</b> <b>FG</b> <b>FG</b> <b>FG</b> <b>FG</b> <b>FG</b> <b>FG</b> <b>FG</b> <b>FG</b> <b>FG</b> <b>FG</b> <b>FG</b> <b>FG</b> <b>FG</b> <b>FG</b> <b>FG</b> <b>FG</b> <b>FG</b> <b>FG</b> <b>FG</b> <b>FG</b> <b>FG</b> <b>FG</b> <b>FG</b> <b>FG</b> <b>FG</b> <b>FG</b> <b>FG</b> <b>FG</b> <b>FG</b> <b>FG</b> <b>FG</b> <b>FG</b> <b>FG</b> <b>FG</b> <b>FG</b> <b>FG</b> <b>FG</b> <b>FG</b> <b>FG</b> <b>FG</b> <b>FG</b> <b>FG</b> <b>FG</b> <b>FG</b> <b>FG</b> <b>FG</b> <b>FG</b> <b>FG</b> <b>FG</b> <b>FG</b> <b>FG</b> <b>FG</b> <b>FG</b> <b>FG</b> <b>FG</b> <b>FG</b> <b>FG</b> <b>FG</b> <b>FG</b> <b>FG</b> <b>FG</b> <b>FG</b> <b>FG</b> <b>FG</b> <b>FG</b> <b>FG</b> <b>FG</b> <b>FG</b> <b>FG</b> <b>FG</b> <b>FG</b> <b>FG</b> <b>FG</b> <b>FG</b> <b>FG</b> <b>FG</b> <b>FG</b> <b>FG</b> <b>FG</b> <b>FG</b> <b>FG</b> <b>FG</b> <b>FG</b> <b>FG</b> <b>FG</b> <b>FG</b> <b>FG</b> <b>FG</b> <b>FG</b> <b>FG</b> <b>FG</b> <b>FG</b> <b>FG</b> <b>FG</b> <b>FG</b> <b>FG</b> <b>FG</b> <b>FG</b> <b>FG</b> <b>FG</b> <b>FG</b> <b>FG</b> <b>FG</b> <b>FG</b> <b>FG</b> <b>FG</b> <b>FG</b> <b>FG</b> <b>FG</b> <b>FG</b> <b>FG</b> <b>FG</b> <b>FG</b> <b>FG</b> <b>FG</b> <b>FG</b> <b>FG</b> <b>FG</b> <b>FG</b> <b>FG</b> <b>FG</b> <b>F</b> <b>FG</b> <b>FG</b> <b>F</b> <b>FG</b> <b>F</b> <b>F</b> <b>F</b> <b>F</b> <b>F</b> <b>F</b> <b>F</b> <b>F</b>	0-3 1-2 0-1 0-1 0-3 0-2 0-2 0-2 0-2 0-2 0-2 0-2 0-2	1.1         5.5           0-0         0-0           4.4         2.2           3.4         0-0           0-0         0-0           0-0         0-0           0-0         0-0           0-0         0-0           0-0         0-0           0-0         0-0           0-0         0-0           0-0         0-0           0-0         0-0           0-0         0-0           0-1         1-1           5-6         4-4           1-2         2-2           2-2         2-2           0-0         0-0	0.3.3 0.1.1 0.1.1 1.1.2 0.1.1 1.1.2 0.1.1 1.3.4 1.0.1 0.0.00 0.0.00 0.0.00 0.0.000000	4 1 2 1 0 0 1 1 2 2 2 0 1 1 2 2 2 0 0 1 1 2 2 2 0 0 1 1 2 2 2 0 0 1 1 2 2 2 0 0 0 1 1 2 2 2 0 0 0 1 1 2 2 2 0 0 0 1 1 2 2 2 0 0 0 1 1 2 2 2 0 0 0 1 1 2 2 2 0 0 0 0 0 0 0 0 0 0 0 0 0	12 0 4 4 6 5 8 4 4 2 3 4 4 2 3 4 4 2 0 8 3 9 <b>PTS</b> 11 15 11 17 <b>20</b> 0 8 3 15 15 15 15 15 15 15 15 15 15	3           1           0           1           0           1           0           1           0           1           0           1           0           4           0           1           1           0           1           0           2	0 0 1 0 2 2 2 0 0 0 0 2 2 0 0 0 0 0 2 2 1 1 0 0 0 0	1 0 1 1 0 0 0 0 0 0 0 0 0 0 0 1 1 2 1 2	2 0 1 1 0 1 0 1 0 0 1 1 0 0 1 1 2 2 0 0 1 1 2 2 0 0 1 1 2 2 0 0 1 1 1 1	13           10           11           11           10           17           8           17           10           17           8           10           17           13           9           9           9           14           18           9           14           18           29           14           18           24           16           20
at Arizona Miami at NC State at Duke Wake Forest Virginia Tech At Boston College NC State at Maryland at Georgia Tech Duke vs. FSU (ACC) vs. BC (ACC) vs. BC (ACC) vs. BC (ACC) vs. BC (ACC) vs. BC (ACC) vs. CS Ister (ACC) vs. Gtown (NCAA) vs. Gt	2-56 3-6 0-1 0-3 0-3 0-3 2-4 1-4 2-4 2-4 2-4 2-4 2-4 2-4 2-4 2	0-3 1-2 0-1 0-1 0-3 0-2 0-2 0-2 0-2 0-2 0-2 0-2 0-2	1-1           5-5           0-0           0-0           4-4           2-2           3-4           0-0           0-1           0-0           0-0           0-1           0-0           0-0           0-1           0-0           0-0           0-1           0-0           0-0           0-1           0-0           0-0           0-1           0-0           0-1           0-0           0-1           0-0           0-1           0-0           0-1           0-0           0-1           0-0           0-1           0-0           0-1           0-1           0-2           1-1           5-6           5-6           2-2           0-0           0-0           0-0           0-0	0.3.3 0.1.1 0.1.1 0.1.1 1.1.2 0.1.1 1.3.4 1.0.1 1.0.1 1.0.1 1.0.1 1.0.1 1.0.1 1.0.1 1.0.1 1.0.1 1.0.1 0.0.0 0.0.0 0.0.0 0.0.0 0.1.1 0.0.0 0.0.0 0.1.1 0.0.0 0.0.0 0.0.0 0.1.1 0.0.0 0.0.0 0.0.0 0.1.1 0.0.1 1.0.0 0.0.00 0.0.00 0.0.00 0.0.000000	4 1 2 1 0 0 1 1 2 2 0 0 1 1 2 2 0 0 1 1 2 2 0 0 1 1 2 2 0 0 1 1 2 2 2 0 0 0 1 1 2 2 2 0 0 0 1 1 2 2 2 0 0 0 1 1 2 2 2 0 0 0 1 1 2 2 2 0 0 0 1 1 2 2 2 0 0 0 1 1 2 2 2 0 0 0 0 0 0 0 0 0 0 0 0 0	12 0 4 4 6 5 8 4 4 2 2 0 8 3 4 4 2 0 8 3 7 11 15 15 15 15 15 17 11 11 11 11 11 11 9	3         1           0         0           1         1           0         0           1         1           0         0           4         0           1         1           1         1           1         1           2         0	0 0 1 0 2 2 2 0 0 0 0 0 2 2 1 1 0 0 0 0	1 0 1 1 0 0 3 1 0 0 0 1 1 0 0 0 0 1 1 2 0 1 1 2 0 1 1 0 0 1 1 0 0 0 0	2 0 1 1 0 1 1 0 0 1 1 0 0 0 1 1 0 0 0 1 1 2 2 5 7 5 7 1 2 2 0 3 0 0 1 1 1 0 0 0 1 1 1 0 0 1 1 0 0 1 1 0 0 1 1 0 0 1 1 0 0 1 1 0 0 1 1 0 0 1 1 0 0 1 1 0 0 0 1 1 0 0 0 1 1 0 0 0 1 1 0 0 0 0 1 1 0 0 0 0 1 1 0 0 0 0 1 1 0 0 0 0 0 1 1 0	13           10           11           10           17           8           12           10           7           13           9           8           18           9           14           15           29           14           21           26           24           16           20           25
at Arizona Miami at NC State at Duke Wake Forest Virginia Tech NC State at Boston College NC State at Maryland at Georgia Tech Duke vs. FSU (ACC) vs. BC (ACC) vs. BC (ACC) vs. BC (ACC) vs. BC (ACC) vs. CS State (ACC) vs. Gtore (ACCA) vs. Gtore	2-5 3-6 -1 2-4 -2-4 -2-4 -2-4 -1-2 -1-2 -1-2 -1-2 -1-2 -1-2 -1-2 -1-2 -1-2 -1-2 -1-2 -1-2 -1-2 -1-2 -1-2 -1-2 -1-2 -1-4 -2-9 -2-6 -2-9 -2-6 -2-9	0-3 1-2 0-1 0-1 0-1 0-2 0-2 0-2 0-2 0-2 0-2 0-2 0-2	1-1 5-5 0-0 0-0 0-0 -0-4-4 2-2 3-4 2-2 -2 -2 -2 -2 -2 -2 -2 -2 -2 -2 -2 -2	$\begin{array}{c} 0.3.3 \\ 0.1.1 \\ 0.1.1 \\ 0.1.1 \\ 0.1.1 \\ 1.1.2 \\ 0.1.1 \\ 1.3.4 \\ 1.0.1 \\ 1.0.1 \\ 1.3.4 \\ 1.0.1 \\$	4 1 2 1 0 0 1 1 2 2 0 0 1 1 2 2 0 0 1 1 2 2 0 0 1 1 2 2 0 0 1 1 2 2 0 0 1 1 2 2 0 0 1 1 2 2 0 0 1 1 2 2 0 0 1 1 2 2 2 0 0 1 1 2 2 2 0 0 1 1 2 2 2 0 0 1 1 2 2 2 0 0 1 1 2 2 2 0 0 0 1 1 2 2 2 0 0 0 0 2 2 2 2 0 0 0 0 0 0 0 0 0 0 0 0 0	12 0 4 4 5 5 8 4 4 2 0 8 3 4 4 2 0 8 3 3 4 4 2 0 8 3 3 7 7	$\begin{array}{c} 3\\ 1\\ 0\\ 0\\ 1\\ 1\\ 0\\ 1\\ 0\\ 1\\ 1\\ 0\\ 0\\ 1\\ 1\\ 0\\ 0\\ 1\\ 1\\ 0\\ 0\\ 1\\ 1\\ 0\\ 0\\ 1\\ 1\\ 0\\ 0\\ 3\\ 3\\ 3\\ \end{array}$	0 0 1 0 3 3 1 0 2 2 2 0 0 0 0 0 2 2 1 1 0 0 0 0 0 2 2 1 1 0 0 0 0	1 0 1 1 0 0 0 0 0 0 0 1 1 0 0 0 0 0 1 1 1 2 0 1 1 2 0 1 1 0 0 1 1 0 0 0 0	2 0 1 1 1 0 1 1 0 0 1 1 0 0 0 1 1 2 <b>STL</b> 1 2 0 0 1 2 2 0 1 <b>4</b> 3 0 0 1 1 2 1 2 1 2 1 1 0 0 1 1 1 0 0 1 1 1 0 0 1 1 0 0 1 1 0 0 1 1 1 0 0 1 1 0 0 1 1 1 0 0 0 1 1 1 0 0 0 1 1 1 0 0 0 1 1 1 0 0 0 0 1 1 1 0	13           10           11           10           17           8           12           10           7           13           14           15           16           17           13           14           15           16           20           25           20           21
at Arizona Miami at NC State at Duke at Duke da Duke wake Forest Virginia Tech at Boston College NC State at Boston College NC State at Maryland at Georgia Tech Duke vs. FS U (ACC) vs. BC	2-5 3-6 0-1 0-1 2-4 2-4 1-2 -1 -2 -4 2-4 2-4 2-4 2-4 2-4 2-4	0-3 1-2 0-1 0-1 0-3 0-2 0-2 0-2 0-2 0-2 0-2 0-2 0-2	1-1 5-5 0-0 0-0 0-0 0-0 0-1 0-0 0-0 0-0	0.3.3 0.1.1 0.1.1 1.1.2 0.1.1 1.1.2 0.1.1 1.3.4 1.0.1 1.0.1 1.3.4 1.0.1 1.3.4 1.0.1 0.0.00 0.0.00 0.0.00 0.0.000000	4 1 2 1 0 0 1 1 2 2 0 1 3 0 0 2 2 2 3 0 2 2 2 3 1 1 2 2 0 0 2 2 2 0 0 1 1 2 2 2 0 0 0 1 1 2 2 2 0 0 0 0 0 0 2 2 2 0 0 0 0 0 2 2 2 0 0 0 0 0 2 2 2 0 0 0 2 2 2 0 0 0 2 2 2 0 0 0 2 2 2 0 0 0 0 2 2 2 0 0 0 2 2 2 0 0 0 0 2 2 2 0 0 0 0 0 2 2 2 0 0 0 0 0 0 2 2 2 0 0 0 0 0 0 2 2 2 0 0 0 0 0 0 0 0 0 0 0 0 0	12         0           4         4           5         8           4         2           3         4           2         0           8         3           11         15           15         11           15         11           14         7           9         11           7         20	$\begin{array}{c} 3\\ 1\\ 0\\ 0\\ 1\\ 1\\ 0\\ 0\\ 1\\ 1\\ 1\\ 0\\ 0\\ 0\\ 0\\ 0\\ 0\\ 0\\ 0\\ 0\\ 0\\ 0\\ 0\\ 0\\$	0 0 1 0 3 3 2 2 2 0 0 0 0 2 2 2 0 0 0 0 0 2 2 1 1 0 0 2 2 1 0 0 0 0	1 0 1 1 0 0 0 0 0 0 0 0 0 0 0 0 0	2 0 1 1 0 1 1 0 0 1 1 0 0 1 1 0 0 1 1 2 2 0 0 1 2 2 0 0 1 2 2 0 0 1 1 0 0 0 1 1 0 0 0 1 1 0 0 0 1 1 0 0 0 0 1 1 0 0 0 0 1 1 0 0 0 0 1 1 0 0 0 0 1 1 0 0 0 0 1 1 0 0 0 0 1 1 0 0 0 0 1 1 0 0 0 0 0 1 1 0	13           10           11           10           11           10           11           10           11           10           11           10           17           8           9           9           9           9           9           11           18           9           9           9           9           11           18           9           14           18           14           16           26           20           21           20           21
at Arizona Miami at NC State at Duke Virginia Tech at Boston College NC State at Maryland at Georgia Tech Duke vs. FS U (ACC) vs. BC (A	2-5 3-6 0-1 0-1 2-4 1-2 -4 1-2 -1 2-4 2-4 1-2 1-2 1-2 1-2 1-2 1-2 1-2 1-2	$\begin{array}{c} 0.3 \\ -0.1 \\ -0.1 \\ 0.1 \\ 0.3 \\ -0.2 \\ 0.2 \\ -0.2 \\ 0.2 \\ 0.2 \\ 0.2 \\ 0.2 \\ 0.2 \\ 0.2 \\ 0.2 \\ 0.2 \\ 0.4 \\ 0.4 \\ 0.4 \\ 0.4 \\ 0.4 \\ 0.4 \\ 0.4 \\ 0.4 \\ 0.4 \\ 0.4 \\ 0.4 \\ 0.4 \\ 0.4 \\ 0.4 \\ 0.4 \\ 1.5 \\ 1.4 \\ 0.2 \\ 1.4 \\ 1.4 \\ 1.4 \\ 0.2 \\ 1.4 \\ 1.4 \\ 0.1 \\ 0.1 \\ 0.1 \\ 0.1 \\ 0.2 \\ 0.2 \\ 0$	1-1 5-5 0-0 0-0 0-0 0-0 0-1 0-0 0-0 0-0	$\begin{array}{c} 0.3.3\\ 0.1.1\\ 0.1.1\\ 1.1.2\\ 0.1.1\\ 1.1.2\\ 0.1.1\\ 1.3.4\\ 1.0.1\\ 1.3.4\\ 1.0.1\\ 1.3.4\\ 1.0.1\\ 1.3.4\\ 1.0.1\\ 0.0.0\\ 0.0.0\\ 0.0.0\\ 0.1.1\\ 0.0.0\\ 0.0.0\\ 0.1.1\\ 0.0.0\\ 0.0.0\\ 0.1.1\\ 1.0.1\\ 1.2.3\\ 3.5.8\\ 1.5.6\\ 1.5.6\\ 2.1.3\\ 1.5.6\\ 1.5.6\\ 2.1.3\\ 1.5.6\\ 1.5.6\\ 2.1.3\\ 1.5.6\\ 1.5.6\\ 1.5.6\\ 1.5.6\\ 2.1.3\\ 1.5.6\\ 1.5.6\\ 1.5.6\\ 2.1.3\\ 1.5.6\\ 1.5.6\\ 2.1.3\\ 1.5.6\\ 1.5.6\\ 2.1.3\\ 1.5.6\\ 1.5.6\\ 2.2.4\\ 1.5.6\\ 1.5.6\\ 2.2.2\\ 1.4.5\\ 1.5.6\\ 1.5.6\\ 2.2.2\\ 1.4.5\\ 1.5.6\\ 1.5.6\\ 2.2.2\\ 1.4.5\\ 1.5.6\\ 1.5.6\\ 2.2.2\\ 1.4.5\\ 1.5.6\\ 1.5.6\\ 2.2.2\\ 1.4.5\\ 1.$	4 1 2 1 0 0 1 1 2 2 0 1 1 2 2 0 0 1 1 2 2 0 0 2 2 2 3 0 0 2 2 2 3 1 1 2 2 2 0 0 0 0 0 0 0 0 0 0 0 0 0	12         0           0         4           4         4           5         8           4         2           0         8           3         3           PTS         11           15         15           15         15           15         11           14         7           20         9           9         9	$\begin{array}{c} 3\\ 1\\ 0\\ 0\\ 1\\ 1\\ 0\\ 0\\ 1\\ 1\\ 1\\ 1\\ 0\\ 0\\ 0\\ 0\\ 0\\ 0\\ 0\\ 0\\ 0\\ 0\\ 0\\ 0\\ 0\\$	0 0 1 1 0 3 1 0 2 2 2 0 0 0 0 2 2 1 1 0 0 0 0 2 2 1 1 0 0 0 0	1 0 1 1 0 0 0 0 0 0 0 0 0 0 0 0 0	2 0 0 1 1 0 1 1 0 0 1 1 0 0 1 1 2 2 0 0 1 2 2 0 0 1 2 2 0 0 1 2 2 1 0 0 1 0 0 1 1 0 0 0 1 1 0 0 0 1 1 0 0 0 0 1 1 0 0 0 0 1 1 0 0 0 0 1 1 0 0 0 0 1 1 0 0 0 1 1 0 0 0 1 1 0 0 0 0 1 1 0 0 0 0 1 1 0 0 0 0 1 1 0 0 0 0 1 1 0 0 0 0 1 1 0 0 0 0 0 1 1 0	13           10           11           10           11           10           11           10           11           10           11           10           17           8           10           7           7           7           8           9           114           11           14           16           20           20           20           20           20           20      <
at Arizona Miami at NC State at Duke Virginia Tech Virginia Tech at Boston College NC State at Maryland at Georgia Tech Duke vs. FSU (ACC) vs. BC (ACC) vs. B	2-5 3-6 0-1 0-3 2-4 1-2 4 3-6 2-4 2-4 2-4 2-4 2-4 2-4 2-4 2-3 2-3 1-2 2-3 2-3 1-2 2-3 2-3 2-4 2-3 2-3 2-4 2-3 2-3 2-3 2-4 1-3 1-3 1-2 3-7 0-6 5-7 5-7 5-7 5-7 5-7 5-7 5-7 5-7 5-7 5-7	0-3 1-2 0-1 0-1 0-1 0-1 0-2 0-2 0-2 0-2 0-2 0-2 0-2 0-2	1-1 5-5 0-0 0-0 0-0 0-0 0-0 0-0 0-0	$\begin{array}{c} 0.3.3\\ 0.1.1\\ 0.1.1\\ 0.1.1\\ 0.1.1\\ 1.1.2\\ 0.1.1\\ 1.3.4\\ 1.0.1\\ 1.0.1\\ 1.0.1\\ 1.0.1\\ 1.0.1\\ 1.0.1\\ 1.0.1\\ 1.0.1\\ 1.0.1\\ 0.0.0\\ 0.0.0\\ 0.3.3\\ 0.0.0\\ 0.0.0\\ 0.3.3\\ 0.0.0\\ 0.$	$\begin{array}{c} 4\\ 1\\ 1\\ 2\\ 1\\ 0\\ 0\\ 1\\ 1\\ 2\\ 2\\ 2\\ 2\\ 0\\ 1\\ 1\\ 3\\ 0\\ 0\\ 2\\ 2\\ 2\\ 2\\ 2\\ 0\\ 1\\ 1\\ 1\\ 1\\ 1\\ 1\\ 1\\ 1\\ 1\\ 1\\ 1\\ 1\\ 1\\$	12         0           0         4           4         4           5         8           4         4           2         3           4         4           2         3           4         2           0         8           3         11           15         15           15         15           11         14           7         20           9         9           14         20	3         1           0         0           1         0           0         1           0         1           0         1           1         0           4         0           1         1           0         1           1         0           4         0           2         2           0         1           1         1           0         2           2         0           3         5           1         2           1         2           1         1           2         1           3         3           5         1           2         7	0 0 1 1 0 3 1 1 0 2 2 2 0 0 0 0 0 2 2 0 0 0 0 0 2 2 0 0 0 0 0 0 2 2 2 2 0 0 0 0 0 0 0 0 0 0 0 0 0	1 0 1 1 0 0 0 0 0 0 0 0 0 0 0 0 0	2 0 0 1 1 0 0 1 1 0 0 1 1 0 0 0 1 1 0 0 0 1 1 0 0 0 1 1 1 0 0 0 1 1 1 0 0 0 1 1 0 0 1 1 0 0 1 1 0 0 1 1 0 0 1 1 0 0 0 1 1 0 0 1 1 0 0 0 1 1 0 0 0 1 1 0 0 0 1 1 0 0 0 1 1 0 0 0 0 1 1 0 0 0 0 1 1 0 0 0 0 1 1 0 0 0 0 0 1 1 0	13           10           11           10           11           10           11           10           11           10           11           10           17           8           9           9           18           9           14           18           21           26           20           25           20           20           20           22           23
at Arizona Miami at NC State at Duke Virginia Tech at Boston College NC State at Boston College NC State at Georgia Tech Duke vs. FSU (ACC) vs. ESU (ACC) vs. ESU (ACC) vs. ESU (ACC) vs. NC State (ACC) vs. NC State (ACC) vs. ICS (ACC) VS (	2-56 3-6 	0-3 1-2 0-1 0-1 0-3 0-2 0-2 0-2 0-2 0-2 0-2 0-2 0-2	1-1 5-5 0-0 0-0 0-0 0-0 0-0 0-0 0-0	$\begin{array}{c} 0.3.3\\ 0.1.1\\ 0.1.1\\ 1.1.2\\ 0.1.1\\ 1.1.2\\ 0.1.1\\ 1.3.4\\ 1.0.1\\ 1.0.1\\ 1.3.4\\ 1.0.1\\ 1.0.1\\ 1.0.1\\ 1.3.4\\ 1.0.1\\ 1.0.1\\ 1.0.1\\ 0.1.1\\ 0.1.1\\ 0.0.0\\ 0.$	4           1           2           1           0           0           1           2           2           2           0           1           2           2           0           0           2           2           0           2           2           2           0           2           0           1           4           5           2           0           1           4           5           2	12         0           4         6           5         8           4         2           3         4           2         3           4         4           2         3           11         15           15         16           11         17           7         20           9         9           11         13           10         10	$\begin{array}{c} 3\\ 3\\ 1\\ 0\\ 0\\ 1\\ 0\\ 1\\ 0\\ 1\\ 0\\ 1\\ 1\\ 0\\ 0\\ 1\\ 1\\ 0\\ 0\\ 1\\ 0\\ 1\\ 0\\ 1\\ 1\\ 0\\ 0\\ 3\\ 3\\ 1\\ 1\\ 0\\ 0\\ 1\\ 0\\ 0\\ 1\\ 0\\ 0\\ 0\\ 0\\ 0\\ 0\\ 0\\ 0\\ 0\\ 0\\ 0\\ 0\\ 0\\$	0 0 1 0 2 2 2 0 0 0 0 2 2 1 1 0 0 0 0 2 2 1 0 0 0 0	1 0 1 1 0 0 0 0 0 0 0 0 0 0 0 0 1 1 0 0 0 0 0 0 1 1 0 0 0 0 0 0 0 0 0 0 0 0 0	2 0 1 1 0 1 1 0 0 1 1 0 0 0 0 0 0 1 1 2 2 5 7 1 1 2 2 0 3 0 0 1 2 1 2 2 1 0 0 0 1 1 0 0 1 1 0 0 1 1 0 0 1 1 0 0 0 1 1 0 0 0 1 1 0 0 0 1 1 0 0 0 1 1 0 0 0 1 1 0 0 0 0 1 1 0 0 0 0 1 1 0 0 0 0 1 1 0	13           10           11           10           11           10           17           8           10           7           17           18           9           14           12           10           7           13           9           9           14           12           20           25           20           20           20           20           20           20           20           20           21           20           21           20           21           20           21           20           21           22           23           23           20
at Arizona Miami at NC State at Duke Virgina Tech Virgina Tech NC State at Boston College NC State at Maryland at Georgia Tech Duke vs. FSU (ACC) vs. BC (ACC) at Davidson Iona SC State vs. Old Dominion vs. BYU at Ohio State at Kentucky at Penn at Rutgers Nicholls State UCSB Nevada* Velparaitso Kent State at Clemson Micholls State at Clemson Kent State at Clemson NC State at Clemson NC State at Clemson NC State at Clemson NC State at Clemson NC State	2-5 3-6 0-1 0-3 0-3 0-3 0-3 0-3 0-3 0-3 0-3	0-3 1-2 0-1 0-1 0-1 0-3 0-2 0-2 0-2 0-2 0-2 0-2 0-2 0-2	1-1           5-5           0-0           0-1           0-2           2-3-4           4-4           4-4           4-4           4-4	$\begin{array}{c} 0.3.3 \\ 0.1.1 \\ 0.1.1 \\ 0.1.1 \\ 1.1.2 \\ 0.1.1 \\ 1.3.4 \\ 1.0.1 \\ 1.3.4 \\ 1.0.1 \\ 1.3.4 \\ 1.0.1 \\ 1.3.4 \\ 1.0.1 \\$	4           1           2           0           1           2           0           1           2           2           0           1           2           2           3           0           2           2           3           0           2           3           1           2           2           3           1           2           2           3           1           4	12         0           0         4           4         4           5         8           4         2           0         8           3         3           PTS         11           15         11           15         11           14         7           20         9           11         14           7         20           9         11           13         10           9         13	$\begin{array}{c} 3\\ 3\\ 1\\ 0\\ 0\\ 1\\ 1\\ 0\\ 1\\ 1\\ 1\\ 0\\ 1\\ 1\\ 1\\ 0\\ 0\\ 1\\ 1\\ 1\\ 0\\ 0\\ 1\\ 1\\ 1\\ 0\\ 0\\ 3\\ 3\\ 5\\ 1\\ 2\\ 7\\ 7\\ 6\\ 2\\ 3\\ 3\\ 3\\ 5\\ 1\\ 2\\ 7\\ 7\\ 6\\ 2\\ 3\\ 3\\ 3\\ 5\\ 1\\ 2\\ 7\\ 7\\ 6\\ 2\\ 3\\ 3\\ 3\\ 3\\ 5\\ 1\\ 2\\ 7\\ 7\\ 6\\ 2\\ 3\\ 3\\ 3\\ 3\\ 5\\ 1\\ 2\\ 7\\ 7\\ 6\\ 2\\ 3\\ 3\\ 3\\ 3\\ 3\\ 5\\ 1\\ 2\\ 7\\ 7\\ 6\\ 2\\ 3\\ 3\\ 3\\ 3\\ 3\\ 5\\ 1\\ 2\\ 7\\ 7\\ 6\\ 2\\ 3\\ 3\\ 3\\ 3\\ 3\\ 5\\ 1\\ 1\\ 2\\ 7\\ 7\\ 7\\ 6\\ 2\\ 3\\ 3\\ 3\\ 3\\ 3\\ 5\\ 1\\ 1\\ 1\\ 1\\ 1\\ 1\\ 1\\ 1\\ 1\\ 1\\ 1\\ 1\\ 1\\$	0 0 1 0 3 3 1 0 2 2 2 0 0 0 0 2 2 1 1 0 0 0 0 2 2 1 1 1 0 0 0 0	1 0 1 1 0 0 3 3 0 0 0 0 0 0 0 0 0 0 0 0 0	2 0 0 1 1 0 1 1 0 0 1 1 0 0 0 1 1 0 0 0 1 1 0 0 0 1 1 0 0 0 1 1 0 0 0 1 1 0 0 1 1 0 0 1 1 0 0 1 1 0 0 1 1 0 0 1 1 0 0 1 1 0 0 1 1 0 0 0 1 1 0 0 0 1 1 0 0 0 1 1 0 0 0 1 1 0 0 0 1 1 0 0 0 0 1 1 0 0 0 0 1 1 0 0 0 0 0 1 1 0	13           10           11           17           17           17           17           17           17           13           10           7           13           9           8           18           9           29           14           21           26           20           20           20           20           20           20           23           23           20           23           23           20           27
at Arizona Miami at NC State at Duke Virginia Tech at Boston College NC State at Boston College NC State at Georgia Tech Duke vs. FSU (ACC) vs. ESU (ACC) vs. ESU (ACC) vs. ESU (ACC) vs. NC State (ACC) vs. NC State (ACC) vs. ICS (ACC) VS (	2-5 3-6 0-1 0-3 0-3 0-3 0-3 0-3 0-3 0-3 0-3	0-3 1-2 0-1 0-1 0-1 0-3 0-2 0-2 0-2 0-2 0-2 0-2 0-2 0-2	1-1 5-5 0-0 0-0 0-0 0-0 0-0 0-0 0-0	$\begin{array}{c} 0.3.3 \\ 0.1.1 \\ 0.1.1 \\ 0.1.1 \\ 1.1.2 \\ 0.1.1 \\ 1.3.4 \\ 1.0.1 \\ 1.3.4 \\ 1.0.1 \\ 1.3.4 \\ 1.0.1 \\ 1.3.4 \\ 1.0.1 \\$	4           1           2           1           0           0           1           2           2           2           0           1           2           2           0           0           2           2           0           2           2           2           0           2           0           1           4           5           2           0           1           4           5           2	$\begin{array}{c} 12\\ 0\\ 0\\ 4\\ 4\\ 4\\ 5\\ 5\\ 8\\ 4\\ 4\\ 2\\ 3\\ 3\\ 4\\ 4\\ 4\\ 2\\ 0\\ 8\\ 3\\ 3\\ 3\\ 15\\ 11\\ 15\\ 11\\ 15\\ 11\\ 15\\ 11\\ 15\\ 11\\ 15\\ 11\\ 12\\ 9\\ 9\\ 11\\ 12\\ 9\\ 9\\ 14\\ 10\\ 9\\ 7\\ 6\\ \end{array}$	$\begin{array}{c} 3\\ 3\\ 1\\ 0\\ 0\\ 1\\ 0\\ 1\\ 0\\ 1\\ 0\\ 1\\ 1\\ 0\\ 0\\ 1\\ 1\\ 0\\ 0\\ 1\\ 0\\ 1\\ 0\\ 1\\ 1\\ 0\\ 0\\ 3\\ 3\\ 1\\ 1\\ 0\\ 0\\ 1\\ 0\\ 0\\ 1\\ 0\\ 0\\ 0\\ 0\\ 0\\ 0\\ 0\\ 0\\ 0\\ 0\\ 0\\ 0\\ 0\\$	0 0 0 1 0 2 2 2 2 0 0 0 0 0 0 2 2 1 1 0 0 0 0	1 0 1 1 0 0 0 0 0 0 0 0 0 0 0 0 1 1 0 0 0 0 0 0 1 1 0 0 0 0 0 0 0 0 0 0 0 0 0	2 0 1 1 0 1 1 0 0 1 1 0 0 0 0 0 0 1 1 2 2 5 7 1 1 2 2 0 3 0 0 1 2 1 2 2 1 0 0 0 1 1 0 0 1 1 0 0 1 1 0 0 1 1 0 0 0 1 1 0 0 0 1 1 0 0 0 1 1 0 0 0 1 1 0 0 0 1 1 0 0 0 0 1 1 0 0 0 0 1 1 0 0 0 0 1 1 0	13           10           11           10           11           10           17           8           10           7           17           18           9           14           12           10           7           13           9           9           14           12           20           25           20           20           20           20           20           20           20           20           21           20           21           20           21           20           21           20           21           22           23           23           20
at Arizona Miami at NC State at Duke at Duke di Duke Wake Forest Virginia Tech at Boston College NC State at Maryland at Georgia Tech Duke vs. FSU (ACC) vs. BC (ACC) vs. NC State (ACC) vs. NC State (ACC) vs. NC State (ACC) vs. KC State (ACC) vs. KC State (ACC) vs. SC (NCAA) vs. USC (NCAA) vs. USC (NCAA) vs. USC (NCAA) vs. Gld Dominion vs. BrVU at Charistan at Rutgers At Casheville Nicholis State at Clemson UNC Asheville NC State at Georgia Tech Maryland at Miami Boston College at Florida State	2-5 3-6 0-1 0-1 2-4 1-2 -4 1-2 -4 1-2 -1 2-4 1-2 -1 2-4 1-2 1-2 1-2 1-2 1-2 1-2 1-2 1-2	0-3 1-2 0-1 0-1 0-3 0-2 0-2 0-2 0-2 0-2 0-2 0-2 0-2	1-1 5-5 0-0 0-0 0-0 -0-4 -4 -4 -2-2 -2 -3 -4 -0-0 -0-0 -0-0 -0-0 -0-0 -0-0 -0-	0.3.3 0.1.1 0.1.1 1.1.2 0.1.1 1.1.2 0.1.1 1.1.2 0.1.1 1.3.4 1.0.1 1.0.1 1.0.1 1.0.1 1.0.1 1.0.1 1.0.1 1.0.1 1.0.1 1.0.1 1.0.1 1.0.1 1.0.1 1.0.1 1.0.1 1.0.1 1.0.1 1.0.1 0.1.1 0.0.0 0.0.2 2.0.2 2.0.2 1.4.5 0.5.5 2.4.6 1.1.2 1.3.3 0.6.6 6.8.1 1.3.4 1.3.4 5.3.8 2.1.3 1.3.4 5.3.8 2.3.5 1.3.5 0.2.5 0.2.5 0.2.5 0.2.5 0.2.5 0.2.5 0.2.5 0.2.5 0.2.5 0.3.5 0.5.5 0.	$\begin{array}{c} 4\\ 1\\ 1\\ 1\\ 0\\ 0\\ 0\\ 1\\ 1\\ 2\\ 2\\ 2\\ 0\\ 0\\ 1\\ 2\\ 2\\ 2\\ 2\\ 0\\ 0\\ 1\\ 1\\ 1\\ 2\\ 2\\ 2\\ 0\\ 0\\ 1\\ 1\\ 1\\ 2\\ 2\\ 4\\ 4\\ 3\\ 3\\ 3\\ \end{array}$	$\begin{array}{c} 12\\ 0\\ 4\\ 4\\ 5\\ 5\\ 8\\ 4\\ 4\\ 2\\ 3\\ 4\\ 4\\ 2\\ 0\\ 8\\ 3\\ 3\\ 7\\ 15\\ 15\\ 15\\ 15\\ 15\\ 11\\ 14\\ 7\\ 7\\ 9\\ 9\\ 11\\ 7\\ 7\\ 20\\ 9\\ 9\\ 11\\ 12\\ 9\\ 9\\ 11\\ 12\\ 9\\ 9\\ 11\\ 12\\ 9\\ 9\\ 11\\ 13\\ 10\\ 9\\ 9\\ 19\\ 19\\ 19\\ 19\\ 19\\ 19\\ 19\\ 19\\ $	$\begin{array}{c} 3\\ 3\\ 1\\ 0\\ 0\\ 0\\ 1\\ 0\\ 0\\ 1\\ 1\\ 0\\ 0\\ 1\\ 1\\ 0\\ 0\\ 0\\ 1\\ 1\\ 0\\ 0\\ 1\\ 1\\ 0\\ 0\\ 1\\ 1\\ 0\\ 0\\ 3\\ 3\\ 3\\ 5\\ 1\\ 1\\ 2\\ 2\\ 0\\ 3\\ 3\\ 3\\ 1\\ 1\\ 0\\ 0\\ 0\\ 1\\ 0\\ 1\\ 0\\ 1\\ 0\\ 0\\ 0\\ 1\\ 0\\ 0\\ 0\\ 0\\ 0\\ 0\\ 0\\ 0\\ 0\\ 0\\ 0\\ 0\\ 0\\$	0 0 1 0 2 2 2 2 0 0 0 0 0 2 2 2 2 0 0 0 0	1           0           1           0           0           0           1           0           0           1           0           0           0           0           0           0           0           1           2           0           1           2           0           1           0           4           2           1           1           1	2 0 0 1 1 0 1 1 0 1 0 1 1 0 0 1 1 0 0 1 2 2 0 0 1 2 2 0 0 2 1 3 0 2 1 2 0 2 0 1 1 0 0 1 1 0 0 1 1 0 0 1 1 0 0 1 1 0 0 1 0 1 0 1 0 1 0 1 0 1 0 1 0 1 0 1 0 1 0 0 1 1 0 0 0 1 1 0 0 1 1 0 0 0 1 1 0 0 0 1 1 0 0 0 1 1 0 0 0 1 1 0 0 0 0 0 1 1 0 0 0 0 0 0 0 1 1 0	13           10           11           10           11           10           11           10           11           10           11           10           11           10           11           11           11           17           8           9           13           9           13           9           13           9           14           18           14           18           14           12           20           21           20           21           20           20           20           20           20           20           20           20           20           20           20           20           22           20           22      20      20     20
at Arizona Miami at NC State at Duke Wake Forest Virginia Tech at Boston College NC State at Maryland at Georgia Tech Duke vs. FS U(ACC) vs. BC (ACC) vs. BC (ACC) vs. BC (ACC) vs. BC (ACC) vs. BC (ACC) vs. BC (ACC) vs. CS tate (ACC) vs. BC	2-5 3-6 0-1 0-3 0-3 0-3 0-3 0-3 0-3 0-3 0-3	0-3 1-2 0-1 0-1 0-1 0-3 0-2 0-2 0-2 0-2 0-2 0-2 0-2 0-2	1-1           5-5           0-0           0-0           0-1           2-2           0-0           0-0           0-0           0-0           0-0           0-0           0-0           0-0           0-0           0-0           0-0           0-0           0-0           0-0           0-0           0-0           0-0           0-0           0-0           0-1           1-1           1-2	$\begin{array}{c} 0.3.3 \\ 0.1.1 \\ 0.1.1 \\ 0.1.1 \\ 1.1.2 \\ 0.1.1 \\ 1.3.4 \\ 1.0.1 \\ 1.3.4 \\ 1.0.1 \\ 1.3.4 \\ 1.0.1 \\ 1.3.4 \\ 1.0.1 \\$	4           1           1           0           0           1           2           0           1           2           0           1           2           2           0           2           2           0           2           2           0           2           3           1           2           2           3	$\begin{array}{c} 12\\ 0\\ 0\\ 4\\ 4\\ 4\\ 5\\ 5\\ 8\\ 4\\ 4\\ 2\\ 3\\ 3\\ 4\\ 4\\ 4\\ 2\\ 0\\ 8\\ 3\\ 3\\ 3\\ 15\\ 11\\ 15\\ 11\\ 15\\ 11\\ 15\\ 11\\ 15\\ 11\\ 15\\ 11\\ 12\\ 9\\ 9\\ 11\\ 12\\ 9\\ 9\\ 14\\ 10\\ 9\\ 7\\ 6\\ \end{array}$	$\begin{array}{c} 3\\ 3\\ 1\\ 0\\ 0\\ 1\\ 1\\ 0\\ 1\\ 1\\ 0\\ 1\\ 1\\ 0\\ 0\\ 1\\ 1\\ 1\\ 0\\ 0\\ 0\\ 0\\ 3\\ 3\\ 5\\ 1\\ 1\\ 2\\ 7\\ 6\\ 2\\ 3\\ 5\\ 1\\ 1\\ 1\\ 1\\ 1\\ 1\\ 1\\ 1\\ 1\\ 1\\ 1\\ 1\\ 1\\$	0 0 0 1 0 2 2 2 2 0 0 0 0 0 0 2 2 1 1 0 0 0 0	1 0 1 1 0 0 3 3 0 0 0 1 0 0 0 1 0 0 0 1 1 2 0 0 1 1 2 0 0 1 1 2 0 0 1 1 2 0 0 0 1 1 1 0 0 0 0	2 0 0 1 1 0 1 1 0 0 1 1 0 0 1 1 0 0 1 1 0 0 1 1 0 0 1 1 0 0 1 1 0 0 1 1 0 0 1 1 0 0 1 1 0 0 1 1 0 0 0 1 1 0 0 0 1 1 0 0 0 1 1 0 0 0 0 1 1 0 0 0 0 1 1 0 0 0 0 1 1 0 0 0 0 1 1 0 0 0 0 0 1 1 0	13           10           11           10           17           8           12           10           7           8           9           9           8           18           9           24           18           24           16           20           20           20           20           20           20           21           20           21           20           21           20           21           20           21           20           21           20           21           20           21           20           21           20           21           20           22           23           23           23           20           21           22      20
at Arizona Miami at NC State at Duke Wake Forest Virginia Tech State at Boston College NC State at Maryland at Georgia Tech Duke vs. FSU (ACC) vs. BC (ACC) vs. B	$\begin{array}{c} 2{\cdot}5\\ 3{\cdot}6\\ 3{\cdot}6\\ 0{\cdot}1\\ 2{\cdot}4\\ 2{\cdot}4\\ 1{\cdot}2{\cdot}4\\ 2{\cdot}4\\ 1{\cdot}2\\ 4{\cdot}4\\ 2{\cdot}4\\ 2{\cdot}4\\ 2{\cdot}4\\ 2{\cdot}4\\ 2{\cdot}4\\ 2{\cdot}4\\ 2{\cdot}4\\ 2{\cdot}4\\ 2{\cdot}3\\ 1{\cdot}2\\ 1{\cdot}2$	$\begin{array}{c} 0.3\\ -0.1\\ -0.1\\ -0.1\\ -0.1\\ -0.1\\ -0.2\\ $	1-1           5-5           0-0           0-1           0-2           2-2	$\begin{array}{c} 0.3.3 \\ 0.1.1 \\ 0.1.1 \\ 0.1.1 \\ 0.1.1 \\ 1.1.2 \\ 0.1.1 \\ 1.3.4 \\ 1.0.1 \\ 1.0.1 \\ 1.3.4 \\ 1.0.1 \\$	$\begin{array}{c} 4\\ 1\\ 2\\ 1\\ 1\\ 0\\ 0\\ 1\\ 1\\ 1\\ 2\\ 2\\ 0\\ 0\\ 1\\ 1\\ 2\\ 2\\ 0\\ 0\\ 2\\ 2\\ 2\\ 3\\ 1\\ 1\\ 2\\ 0\\ 0\\ 1\\ 1\\ 1\\ 2\\ 2\\ 4\\ 4\\ 4\\ 3\\ 3\\ 3\\ 2\\ 4\\ 4\\ 4\\ 4\\ 4\\ 4\\ 4\\ 4\\ 4\\ 3\\ 3\\ 2\\ 4\\ 4\\ 4\\ 4\\ 4\\ 4\\ 4\\ 4\\ 4\\ 4\\ 4\\ 4\\ 4\\$	$\begin{array}{c} 12\\ 0\\ 4\\ 4\\ 4\\ 5\\ 5\\ 8\\ 4\\ 4\\ 2\\ 3\\ 3\\ 4\\ 4\\ 4\\ 2\\ 0\\ 8\\ 3\\ 3\\ 11\\ 15\\ 11\\ 15\\ 11\\ 15\\ 11\\ 15\\ 11\\ 11$	$\begin{array}{c} 3\\ 3\\ 1\\ 0\\ 0\\ 0\\ 1\\ 1\\ 0\\ 0\\ 1\\ 1\\ 1\\ 0\\ 0\\ 0\\ 1\\ 1\\ 1\\ 0\\ 0\\ 0\\ 0\\ 0\\ 0\\ 0\\ 0\\ 0\\ 0\\ 0\\ 0\\ 0\\$	0 0 0 0 0 0 2 2 2 2 0 0 0 0 0 2 2 2 0 0 0 0 0 2 2 2 0 0 0 0 0 2 2 2 2 0 0 0 0 2 2 2 2 2 0 0 0 0 2 2 2 2 2 0 0 0 0 2 2 2 2 2 0 0 0 0 2 2 1 1 0 0 0 2 2 2 2	1 0 1 1 0 0 0 0 0 0 0 0 0 0 0 0 0	2 0 0 1 1 0 1 1 0 1 1 0 0 1 1 0 0 1 1 0 0 1 1 2 2 0 0 1 1 2 2 0 0 1 1 2 2 0 0 1 1 0 0 1 1 0 0 1 1 0 0 1 1 0 0 1 1 0 0 1 1 0 0 1 1 0 0 1 1 0 0 1 1 0 0 0 0 1 1 0 0 0 0 1 1 0 0 0 0 1 1 0 0 0 0 0 1 1 0 0 0 0 0 0 0 1 1 0	13           10           11           10           11           10           17           8           10           7           13           17           8           9           9           14           18           9           14           16           12           20           25           20           22           23           23           23           20           26           23           20           26           23           20           22           22           23           31           24
at Arizona Miami at NC State at Duke Virginia Tech at Boston College NC State at Boston College NC State at Maryland at Georgia Tech Duke vs. FSU (ACC) vs. BC (A	$\begin{array}{c} 2{\cdot}5\\ 3{\cdot}6\\ 3{\cdot}6\\ 0{\cdot}1\\ 0{\cdot}2{\cdot}4\\ 2{\cdot}4\\ 2{\cdot}6\\ 2{\cdot}6$	$\begin{array}{c} 0.3 \\ -0.1 \\ -0.1 \\ -0.1 \\ -0.1 \\ -0.1 \\ -0.2 \\ -0.$	1-1 5-5 0-0 0-0 0-0 0-0 0-0 0-0 0-0	$\begin{array}{c} 0.3.3 \\ 0.1.1 \\ 0.1.1 \\ 0.1.1 \\ 1.1.2 \\ 0.1.1 \\ 1.3.4 \\ 1.0.1 \\ 1.3.4 \\ 1.0.1 \\ 1.3.4 \\ 1.0.1 \\ 1.3.4 \\ 1.0.1 \\$	$\begin{array}{c} 4\\ 1\\ 1\\ 1\\ 0\\ 0\\ 1\\ 1\\ 2\\ 2\\ 0\\ 0\\ 1\\ 2\\ 2\\ 0\\ 0\\ 1\\ 2\\ 2\\ 2\\ 0\\ 0\\ 1\\ 1\\ 1\\ 2\\ 2\\ 0\\ 0\\ 1\\ 1\\ 1\\ 2\\ 2\\ 4\\ 4\\ 3\\ 3\\ 2\\ 4\\ 1\\ 1\end{array}$	$\begin{array}{c} 12\\ 0\\ 4\\ 4\\ 4\\ 8\\ 8\\ 4\\ 4\\ 2\\ 3\\ 4\\ 4\\ 2\\ 0\\ 8\\ 3\\ 3\\ 10\\ 15\\ 15\\ 15\\ 15\\ 15\\ 15\\ 11\\ 14\\ 7\\ 7\\ 20\\ 9\\ 9\\ 12\\ 20\\ 9\\ 9\\ 14\\ 13\\ 10\\ 9\\ 9\\ 14\\ 9\\ 12\\ 12\\ 12\\ 12\\ 12\\ 12\\ 12\\ 12\\ 12\\ 12$	$\begin{array}{c} 3\\ 3\\ 1\\ 0\\ 0\\ 0\\ 1\\ 0\\ 0\\ 0\\ 1\\ 1\\ 0\\ 0\\ 0\\ 1\\ 1\\ 0\\ 0\\ 0\\ 0\\ 0\\ 0\\ 0\\ 0\\ 0\\ 0\\ 0\\ 0\\ 0\\$	0 0 0 1 0 2 2 2 0 0 0 0 0 2 2 2 0 0 0 0 0 0 0 0 0 0 0 0 0	1           0           1           0           0           3           1           0           0           0           0           0           0           0           0           0           1           2           1           1           0           4           2           1           1           1           2           1           1           2           1           1           2           1           1           2           1	2 0 0 1 1 0 1 0 1 1 0 0 1 1 2 2 0 0 1 2 2 0 0 1 2 2 0 0 1 1 2 2 0 0 1 1 2 2 0 0 1 1 0 0 1 1 0 0 1 1 0 0 1 1 0 0 1 1 0 0 1 1 0 0 1 1 0 0 1 1 0 0 1 1 0 0 1 1 0 0 1 1 0 0 0 0 1 1 0 0 0 1 1 0 0 0 0 1 1 0 0 0 0 1 1 0 0 0 0 1 1 0 0 0 0 1 1 0 0 0 0 1 1 0 0 0 0 1 1 0 0 0 0 1 1 0 0 0 0 0 1 1 2 2 0 0 0 1 1 2 2 0 0 0 1 1 1 2 2 0 0 0 1 1 2 2 0 0 0 1 1 1 2 2 0 0 0 1 1 1 2 2 0 0 0 1 1 1 2 2 0 0 1 1 1 2 2 0 0 0 1 1 1 2 2 0 0 0 1 1 1 2 2 0 0 0 1 1 1 1	13           10           11           10           11           10           11           10           11           10           11           10           11           17           17           13           9           9           9           11           13           9           9           9           9           11           13           9           9           9           9           11           11           11           12           13           9           9           9           14           18           14           11           20           20           20           20           20           20           20           20           20           20
at Arizona Miami at NC State at Duke by State at Boston College NC State at Maryland at Georgia Tech Duke vs. FSU (ACC) vs. BC (ACA) vs. USC (INCAA) vs. USC (INCAA) at Davidson Iona SC State vs. Old Dominion vs. Br/U at Ohio State at Rentucky at Renn at Rutgers Nicholls State UCSB Nevada* Valparaiso Kent State at Clemson UNC Asheville NC State Duke Duke College at Florida State Duke College at Florida State Duke College at Florida State Duke College at Ohio State College at Clemson UNC Asheville NC State Duke College at Florida State Duke College at Norda State Duke Conson at Norda State Duke Conson Conson at Norda State Duke Conson C	$\begin{array}{c} 2{\cdot}5\\ 3{\cdot}6\\ 3{\cdot}6\\ 0{\cdot}1\\ 0{\cdot}3\\ 2{\cdot}4\\ 1{\cdot}2{\cdot}4\\ 2{\cdot}4\\ 2{\cdot}6\\ 2{\cdot}6$	0-3 	1-1           5-5           0-0           0-1           1-1           1-2           1-1           1-2           1-1           0-0           0-0           0-0           0-0           0-1           1-2           1-1           1-1           0-1           1-1           0-1           1-1           0-1           1-1           0-1           1-1           0-1           1-1	$\begin{array}{c} 0.3.3 \\ 0.1.1 \\ 0.1.1 \\ 0.1.1 \\ 1.1.2 \\ 0.1.1 \\ 1.1.2 \\ 0.1.1 \\ 0.1.1 \\ 1.1.2 \\ 0.1.1 \\$	$\begin{array}{c} 4\\ 1\\ 2\\ 1\\ 0\\ 0\\ 1\\ 1\\ 2\\ 2\\ 0\\ 0\\ 1\\ 1\\ 2\\ 2\\ 0\\ 0\\ 1\\ 1\\ 2\\ 2\\ 2\\ 2\\ 2\\ 2\\ 2\\ 2\\ 2\\ 2\\ 2\\ 2\\ 2\\$	$\begin{array}{c} 12\\ 0\\ 4\\ 4\\ 4\\ 8\\ 9\\ 10\\ 15\\ 15\\ 15\\ 15\\ 15\\ 15\\ 15\\ 15\\ 15\\ 15$	$\begin{array}{c} 3\\ 3\\ 1\\ 0\\ 0\\ 0\\ 1\\ 0\\ 0\\ 0\\ 1\\ 1\\ 0\\ 0\\ 0\\ 1\\ 1\\ 0\\ 0\\ 0\\ 0\\ 0\\ 0\\ 1\\ 1\\ 0\\ 0\\ 0\\ 0\\ 0\\ 0\\ 0\\ 0\\ 0\\ 0\\ 0\\ 0\\ 0\\$	0 0 0 1 0 2 2 2 0 0 0 0 2 2 2 0 0 0 0 0 0 2 2 2 0 0 0 0 0 0 2 2 2 2 2 0 0 0 0 0 0 2 2 2 2 2 0 0 0 0 0 0 0 2 2 2 2 2 2 0 0 0 0 0 0 0 0 0 0 0 0 0	1           0           1           0           3           1           0           0           0           0           0           0           0           0           0           0           1           2           1           1           0           4           2           1           1           1           1           1           1           1           0	2 0 0 1 1 0 1 1 0 0 1 1 0 0 1 1 2 0 0 1 2 2 0 0 1 2 2 0 0 1 2 2 0 0 1 1 2 2 0 0 1 1 0 0 1 0 0 1 1 0 0 1 1 0 0 1 1 0 0 1 1 0 0 1 1 0 0 0 1 1 0 0 0 1 1 0 0 0 1 1 0 0 0 1 1 0 0 0 1 0 0 1 0 0 1 0 0 0 1 1 0 0 0 0 1 1 0 0 0 0 1 1 0 0 0 0 1 1 0 0 0 0 1 1 0 0 0 0 1 1 0 0 0 0 1 0 0 0 1 0 0 0 1 0 0 0 0 1 0 0 0 0 0 1 0 0 0 0 1 1 0 0 0 0 1 0 0 0 0 1 0	13           10           11           10           11           10           11           10           11           10           11           10           17           17           18           9           9           9           11           12           10           7           7           7           8           18           9           9           29           29           20           21           22
at Arizona Miami at NC State at Duke Wake Forest Virginia Tech at Boston College NC State at Maryland at Georgia Tech Duke vs. FSU (ACC) vs. BC (ACC	2-5 3-6 0-1 0-1 2-4 1-4 3-6 2-4 1-2 1-4 2-4 1-2 1-2 1-2 1-2 1-2 1-2 1-2 1-2	0-3 1-2 0-1 0-1 0-1 0-3 0-2 0-2 0-2 0-2 0-2 0-2 0-2 0-2	1-1           5-5           0-0           0-1-2           0-0           0-1-2           0-0           0-1-2           0-0           0-1-2           0-0           0-1-2           0-0           0-1-2           0-0           0-1-2           0-0           0-0           0-0           0-0           0-0	$\begin{array}{c} 0.3.3 \\ 0.1.1 \\ 0.1.1 \\ 0.1.1 \\ 0.1.1 \\ 1.1.2 \\ 0.1.1 \\ 1.3.4 \\ 1.0.1 \\ 1.3.4 \\ 1.0.1 \\ 1.3.4 \\ 1.0.1 \\ 1.3.4 \\ 1.3.4 \\ 1.3.4 \\ 1.3.4 \\ 1.3.4 \\ 1.3.4 \\ 1.3.4 \\ 1.5.6 \\$	$\begin{array}{c} 4\\ 1\\ 1\\ 1\\ 0\\ 0\\ 0\\ 1\\ 1\\ 2\\ 2\\ 2\\ 0\\ 0\\ 1\\ 2\\ 2\\ 2\\ 2\\ 2\\ 2\\ 2\\ 2\\ 2\\ 2\\ 2\\ 2\\ 2\\$	$\begin{array}{c} 12\\ 0\\ 4\\ 4\\ 5\\ 5\\ 8\\ 4\\ 4\\ 2\\ 0\\ 8\\ 3\\ 3\\ 9\\ 9\\ 9\\ 9\\ 9\\ 9\\ 9\\ 9\\ 9\\ 9\\ 9\\ 9\\ 9\\$	$\begin{array}{c} 3\\ 3\\ 1\\ 0\\ 0\\ 0\\ 1\\ 0\\ 0\\ 1\\ 1\\ 0\\ 0\\ 0\\ 1\\ 1\\ 0\\ 0\\ 0\\ 0\\ 0\\ 0\\ 0\\ 0\\ 0\\ 0\\ 0\\ 0\\ 0\\$	0 0 0 1 0 0 2 2 2 0 0 0 0 0 2 2 1 1 0 0 0 0	1 0 1 1 0 0 0 0 0 0 0 0 0 0 0 0 0	2 0 0 1 1 0 0 1 0 0 1 1 0 0 0 1 1 0 0 0 1 1 0 0 0 1 1 2 2 0 0 0 1 1 2 2 0 3 0 0 1 1 2 2 0 0 1 1 0 0 0 1 1 0 0 0 0 1 1 0 0 0 0	13           10           11           10           11           10           17           8           9           17           13           17           17           17           13           9           9           18           9           14           18           14           21           22           20           25           20           21           20           22           20           22           20           22           20           22           20           22           20           22           20           22           20           22           20           22           20           22           23           31           24      23      20     12
at Arizona Miami at NC State at Duke at Duke duke Forest Virginia Tech at Boston College NC State at Maryland at Georgia Tech Duke vs. FSU (ACC) vs. BC (ACC) vs. RC State (ACC) vs. RC State (ACC) vs. RC State (ACC) vs. RC State (ACC) vs. KC State (ACC) vs. SC (NCAA) vs. USC (NCAA) vs. USC (NCAA) vs. USC (NCAA) vs. USC (NCAA) vs. GID Dominion vs. BrVU at Davidson Iona at Catae vs. Old Dominion vs. BrVU at Obio State at Penn at Rutgers Nicholis State USCSB Nevada" Valparaiso Kent State at Clemson UNC Asheville NC State at Georgia Tech Maryland at Florida State Duke Ciemson at Nicholis State at Clemson at Clarginia State at Miami Boston College at Nicholis State Duke Ciemson at Nicholis State at Clemson at Nicholis State Duke Ciemson at Nicholis State Duke State at Clemson at Nicholis State Duke State State At State At Nicholis State State At State At Nicholis State State At State At State A	2-5 3-6 0-1 0-1 2-4 2-4 1-2 -1 2-4 2-4 1-2 -1 2-4 2-4 2-4 1-2 1-2 1-2 1-2 1-2 1-2 1-2 1-2	0-3 0-3 0-1 0-1 0-3 0-2 0-2 0-2 0-2 0-2 0-2 0-2 0-2	1-1 5-5 0-0 0-0 0-0 0-0 0-0 0-1 0-0 0-0	$\begin{array}{c} 0.3.3\\ 0.1.1\\ 0.1.1\\ 1.1.2\\ 0.1.1\\ 1.1.2\\ 0.1.1\\ 1.3.4\\ 1.0.1\\ 1.3.4\\ 1.0.1\\ 1.3.4\\ 1.0.1\\ 1.3.4\\ 1.0.1\\ 1.3.4\\ 1.0.1\\ 1.3.4\\ 1.0.1\\ 1.0.1\\ 0.1.2\\ 1.0.1\\ 1.0.1\\ 0.0.0\\ 0.0.0\\ 0.3.3\\ 0.1.1\\ 1.0.1\\ 0.0.0\\ 0.0.0\\ 0.0.0\\ 0.0.0\\ 0.3.3\\ 0.1.1\\ 1.0.1\\ 1.$	$\begin{array}{c} 4\\ 1\\ 1\\ 1\\ 0\\ 0\\ 1\\ 1\\ 2\\ 2\\ 2\\ 0\\ 0\\ 1\\ 2\\ 2\\ 2\\ 0\\ 0\\ 2\\ 2\\ 2\\ 3\\ 1\\ 1\\ 2\\ 2\\ 3\\ 3\\ 3\\ 2\\ 4\\ 4\\ 1\\ 2\\ 2\\ 2\\ 3\\ 3\\ 3\\ 2\\ 4\\ 4\\ 2\\ 2\\ 2\\ 3\\ 4\\ 2\\ 2\\ 2\\ 3\\ 4\\ 2\\ 2\\ 2\\ 2\\ 3\\ 3\\ 4\\ 2\\ 2\\ 2\\ 3\\ 3\\ 2\\ 4\\ 4\\ 2\\ 2\\ 2\\ 3\\ 3\\ 4\\ 2\\ 2\\ 2\\ 3\\ 3\\ 4\\ 2\\ 2\\ 2\\ 3\\ 3\\ 4\\ 2\\ 2\\ 2\\ 3\\ 3\\ 4\\ 2\\ 2\\ 2\\ 3\\ 3\\ 4\\ 2\\ 2\\ 2\\ 3\\ 3\\ 4\\ 2\\ 2\\ 2\\ 3\\ 3\\ 4\\ 2\\ 2\\ 2\\ 3\\ 3\\ 4\\ 2\\ 2\\ 2\\ 3\\ 3\\ 2\\ 2\\ 2\\ 2\\ 3\\ 3\\ 2\\ 2\\ 2\\ 2\\ 3\\ 3\\ 2\\ 2\\ 2\\ 2\\ 3\\ 3\\ 2\\ 2\\ 2\\ 2\\ 3\\ 3\\ 2\\ 2\\ 2\\ 2\\ 2\\ 3\\ 3\\ 2\\ 2\\ 2\\ 2\\ 3\\ 3\\ 2\\ 2\\ 2\\ 2\\ 3\\ 3\\ 2\\ 2\\ 2\\ 2\\ 2\\ 3\\ 3\\ 2\\ 2\\ 2\\ 2\\ 3\\ 3\\ 2\\ 2\\ 2\\ 2\\ 3\\ 3\\ 2\\ 2\\ 2\\ 2\\ 3\\ 3\\ 2\\ 2\\ 2\\ 2\\ 3\\ 3\\ 2\\ 2\\ 2\\ 2\\ 3\\ 3\\ 3\\ 2\\ 2\\ 2\\ 3\\ 3\\ 2\\ 2\\ 2\\ 2\\ 3\\ 3\\ 2\\ 2\\ 2\\ 2\\ 3\\ 3\\ 2\\ 2\\ 2\\ 2\\ 3\\ 3\\ 2\\ 2\\ 2\\ 2\\ 3\\ 3\\ 2\\ 2\\ 2\\ 2\\ 3\\ 3\\ 2\\ 2\\ 2\\ 2\\ 3\\ 3\\ 2\\ 2\\ 2\\ 3\\ 3\\ 2\\ 2\\ 2\\ 2\\ 3\\ 3\\ 2\\ 2\\ 2\\ 2\\ 3\\ 3\\ 2\\ 2\\ 2\\ 2\\ 3\\ 3\\ 2\\ 2\\ 2\\ 2\\ 3\\ 3\\ 2\\ 2\\ 2\\ 2\\ 3\\ 3\\ 2\\ 2\\ 2\\ 2\\ 3\\ 3\\ 2\\ 2\\ 2\\ 2\\ 3\\ 3\\ 2\\ 2\\ 2\\ 2\\ 3\\ 3\\ 2\\ 2\\ 2\\ 2\\ 3\\ 3\\ 2\\ 2\\ 2\\ 3\\ 3\\ 2\\ 2\\ 2\\ 2\\ 3\\ 3\\ 2\\ 2\\ 2\\ 2\\ 3\\ 3\\ 2\\ 2\\ 2\\ 2\\ 3\\ 3\\ 2\\ 2\\ 2\\ 2\\ 3\\ 3\\ 2\\ 2\\ 2\\ 2\\ 3\\ 3\\ 2\\ 2\\ 2\\ 2\\ 2\\ 2\\ 2\\ 2\\ 2\\ 2\\ 2\\ 2\\ 2\\$	$\begin{array}{c} 12\\ 0\\ 4\\ 4\\ 6\\ 5\\ 8\\ 4\\ 4\\ 2\\ 0\\ 8\\ 3\\ 3\\ 9\\ 9\\ 9\\ 9\\ 9\\ 9\\ 9\\ 9\\ 9\\ 9\\ 9\\ 9\\ 12\\ 20\\ 9\\ 9\\ 9\\ 11\\ 15\\ 11\\ 14\\ 10\\ 9\\ 9\\ 9\\ 12\\ 14\\ 15\\ 18\\ 18\\ 18\\ 18\\ 18\\ 18\\ 18\\ 18\\ 18\\ 18$	$\begin{array}{c} 3\\ 3\\ 1\\ 0\\ 0\\ 1\\ 0\\ 0\\ 1\\ 0\\ 0\\ 1\\ 1\\ 0\\ 0\\ 0\\ 1\\ 1\\ 0\\ 0\\ 0\\ 0\\ 0\\ 0\\ 0\\ 0\\ 0\\ 0\\ 0\\ 0\\ 0\\$	$\begin{array}{c} 0\\ 0\\ 0\\ 1\\ 0\\ 0\\ 3\\ 1\\ 0\\ 2\\ 2\\ 2\\ 0\\ 0\\ 0\\ 0\\ 0\\ 0\\ 2\\ 2\\ 0\\ 0\\ 0\\ 0\\ 0\\ 0\\ 0\\ 0\\ 0\\ 0\\ 0\\ 0\\ 0\\$	1 0 1 1 0 0 0 0 0 0 0 0 0 0 0 0 0	2 0 0 1 1 0 0 1 1 0 0 1 1 0 0 1 1 0 0 1 1 0 0 0 1 1 2 2 0 0 0 1 1 2 2 0 0 0 1 1 2 2 0 0 0 1 1 0 0 0 1 1 0 0 0 1 1 0 0 0 0	13           10           11           10           11           10           17           8           9           17           13           17           17           17           18           9           14           18           14           18           14           22           20           25
at Arizona Miami at NC State at Duke Virginia Tech Virginia Tech at Boston College NC State at Maryland at Georgia Tech Duke vs. FSU (ACC) vs. BC (ACC) vs. BC (ACC) vs. BC (ACC) vs. CC State (ACC) vs. Grown (NCAA) vs. Grown (NCAA) vs. Grown (NCAA) vs. Grown (NCAA) vs. Grown (NCAA) vs. Grown (NCAA) at Davidson Iona SC State vs. Old Dominion vs. BYU at Ohio State at Centrol Valerariso Kent State at Clemson at Nicholls State UCSB Nevada* Valparaiso Kent State at Clemson at Virginia at Virginia Virginia Tech at Virginia Virginia Tech at State at State St	$\begin{array}{c} 2{\cdot}5\\ 3{\cdot}6\\ 3{\cdot}6\\ 0{\cdot}1\\ 0{\cdot}1\\ 2{\cdot}4\\ 2{\cdot}5\\ 7{\cdot}15\\ 8{\cdot}10\\ 3{\cdot}6\\ 4{\cdot}6\\ 1{\cdot}2\\ 2{\cdot}5\\ 7{\cdot}15\\ 8{\cdot}10\\ 5{\cdot}12\\ 2{\cdot}5\\ 7{\cdot}15\\ 8{\cdot}10\\ 5{\cdot}12\\ 2{\cdot}5\\ 7{\cdot}15\\ 1{\cdot}5\\ 1{\cdot}2\\ 2{\cdot}6\\ $	0-3 	$\begin{array}{c} 1.1\\ 5.5\\ 0.0\\ 0.0\\ 0.0\\ 0.0\\ 0.0\\ 0.0\\ 0.0$	$\begin{array}{c} 0.3.3 \\ 0.3.3 \\ 0.1.1 \\ 0.1.1 \\ 0.1.1 \\ 1.1.2 \\ 0.1.1 \\ 1.3.4 \\ 1.0.1 \\ 1.3.4 \\ 1.0.1 \\ 1.3.4 \\ 1.0.1 \\ 1.3.4 \\ 1.0.1 \\$	$\begin{array}{c} 4\\ 1\\ 1\\ 2\\ 1\\ 0\\ 0\\ 1\\ 1\\ 2\\ 2\\ 2\\ 0\\ 0\\ 1\\ 1\\ 2\\ 2\\ 2\\ 0\\ 0\\ 2\\ 2\\ 2\\ 2\\ 2\\ 2\\ 2\\ 2\\ 2\\ 2\\ 2\\ 2\\ 2\\$	$\begin{array}{c} 12\\ 0\\ 0\\ 4\\ 4\\ 4\\ 9\\ 1\\ 1\\ 1\\ 1\\ 1\\ 1\\ 1\\ 1\\ 1\\ 1\\ 1\\ 1\\ 1\\$	$\begin{array}{c} 3\\ 3\\ 1\\ 0\\ 0\\ 0\\ 1\\ 1\\ 0\\ 0\\ 1\\ 1\\ 1\\ 0\\ 0\\ 1\\ 1\\ 1\\ 0\\ 0\\ 0\\ 1\\ 1\\ 0\\ 0\\ 1\\ 0\\ 0\\ 1\\ 0\\ 0\\ 0\\ 0\\ 0\\ 0\\ 0\\ 0\\ 0\\ 0\\ 0\\ 0\\ 0\\$	$\begin{array}{c} 0\\ 0\\ 0\\ 1\\ 0\\ 0\\ 3\\ 1\\ 0\\ 2\\ 2\\ 0\\ 0\\ 0\\ 0\\ 2\\ 2\\ 0\\ 0\\ 0\\ 0\\ 1\\ 1\\ 0\\ 0\\ 0\\ 2\\ 2\\ 2\\ 2\\ 2\\ 2\\ 2\\ 1\\ 1\\ 3\\ 3\\ 0\\ 0\\ 1\\ 1\\ 2\\ 2\\ 0\\ 0\\ 1\\ 1\\ 2\\ 2\\ 0\\ 0\\ 1\\ 1\\ 2\\ 2\\ 0\\ 0\\ 0\\ 0\\ 1\\ 0\\ 0\\ 0\\ 0\\ 0\\ 0\\ 0\\ 0\\ 0\\ 0\\ 0\\ 0\\ 0\\$	1 0 1 1 0 0 0 0 1 1 0 0 0 0 0 0 0 0 0 0 0 0 0	2 0 0 1 1 0 0 1 1 0 0 1 1 0 0 1 1 0 0 1 1 2 0 0 1 1 2 0 0 1 1 2 0 0 2 1 1 2 2 0 0 1 1 0 0 0 1 1 0 0 0 1 1 0 0 0 1 1 0 0 0 1 1 0 0 0 0 1 1 0 0 0 0 1 1 0 0 0 0 1 1 0 0 0 0 0 1 1 0	13           10           11           10           17           8           12           10           7           13           17           8           9           9           13           13           17           18           9           9           14           18           14           20           20           20           20           20           20           20           20           20           21           20           22           23           23           23           24           21           22           23           30           30           22           23           23           25
at Arizona Miami at NC State at Duke at Duke duke Forest Virginia Tech at Boston College NC State at Maryland at Georgia Tech Duke vs. FSU (ACC) vs. BC (ACC) vs. RC State (ACC) vs. RC State (ACC) vs. RC State (ACC) vs. RC State (ACC) vs. KC State (ACC) vs. SC (NCAA) vs. USC (NCAA) vs. USC (NCAA) vs. USC (NCAA) vs. USC (NCAA) vs. GID Dominion vs. BrVU at Davidson Iona at Catae vs. Old Dominion vs. BrVU at Obio State at Penn at Rutgers Nicholis State USCSB Nevada" Valparaiso Kent State at Clemson UNC Asheville NC State at Georgia Tech Maryland at Florida State Duke Ciemson at Nicholis State at Clemson at Clarginia State at Miami Boston College at Nicholis State Duke Ciemson at Nicholis State at Clemson at Nicholis State Duke Ciemson at Nicholis State Duke State at Clemson at Nicholis State Duke State State At State At Nicholis State State At State At Nicholis State State At State At State A	$\begin{array}{c} 2{\cdot}5\\ 3{\cdot}6\\ 3{\cdot}6\\ 0{\cdot}1\\ 0{\cdot}1\\ 2{\cdot}4\\ 2{\cdot}6\\ 2{$	0-3 	1-1 5-5 0-0 0-0 0-0 0-0 0-0 0-1 0-0 0-0	$\begin{array}{c} 0.3.3 \\ 0.3.3 \\ 0.1.1 \\ 0.1.1 \\ 0.1.1 \\ 1.1.2 \\ 0.1.1 \\ 1.3.4 \\ 1.0.1 \\ 1.3.4 \\ 1.0.1 \\ 1.3.4 \\ 1.0.1 \\ 1.0.1 \\ 1.3.4 \\ 1.0.1 \\ 0.0.0 \\ 0.3.3 \\ 0.0.0 \\ 0.3.3 \\ 0.0.0 \\ 0.0.0 \\ 0.3.3 \\ 0.0.0 \\ 0.0.0 \\ 0.3.3 \\ 0.0.0 \\$	$\begin{array}{c} 4\\ 1\\ 1\\ 2\\ 1\\ 0\\ 0\\ 1\\ 1\\ 1\\ 2\\ 2\\ 2\\ 0\\ 0\\ 1\\ 1\\ 2\\ 2\\ 2\\ 0\\ 0\\ 2\\ 2\\ 2\\ 2\\ 2\\ 2\\ 2\\ 2\\ 2\\ 2\\ 2\\ 2\\ 2\\$	$\begin{array}{c} 12\\ 0\\ 4\\ 4\\ 6\\ 5\\ 8\\ 4\\ 4\\ 2\\ 0\\ 8\\ 3\\ 3\\ 9\\ 9\\ 9\\ 9\\ 9\\ 9\\ 9\\ 9\\ 9\\ 9\\ 9\\ 9\\ 12\\ 20\\ 9\\ 9\\ 9\\ 11\\ 15\\ 11\\ 14\\ 10\\ 9\\ 9\\ 9\\ 12\\ 14\\ 15\\ 18\\ 18\\ 18\\ 18\\ 18\\ 18\\ 18\\ 18\\ 18\\ 18$	$\begin{array}{c} 3\\ 3\\ 1\\ 0\\ 0\\ 0\\ 1\\ 1\\ 0\\ 0\\ 1\\ 1\\ 1\\ 0\\ 0\\ 1\\ 1\\ 1\\ 0\\ 0\\ 1\\ 1\\ 0\\ 0\\ 1\\ 1\\ 0\\ 0\\ 1\\ 1\\ 0\\ 0\\ 1\\ 1\\ 0\\ 0\\ 1\\ 1\\ 0\\ 0\\ 1\\ 1\\ 0\\ 0\\ 1\\ 1\\ 0\\ 0\\ 1\\ 0\\ 0\\ 1\\ 0\\ 0\\ 0\\ 0\\ 0\\ 0\\ 0\\ 0\\ 0\\ 0\\ 0\\ 0\\ 0\\$	$\begin{array}{c} 0\\ 0\\ 0\\ 1\\ 0\\ 0\\ 3\\ 1\\ 0\\ 2\\ 2\\ 0\\ 0\\ 0\\ 2\\ 2\\ 0\\ 0\\ 0\\ 0\\ 1\\ 1\\ 1\\ 0\\ 0\\ 0\\ 2\\ 2\\ 2\\ 2\\ 2\\ 2\\ 2\\ 2\\ 2\\ 1\\ 1\\ 3\\ 3\\ 0\\ 0\\ 1\\ 1\\ 2\\ 2\\ 0\\ 1\\ 1\\ 3\\ 3\\ 3\\ 0\\ 0\\ 2\\ 2\\ 2\\ 2\\ 2\\ 2\\ 2\\ 2\\ 2\\ 2\\ 2\\ 2\\ 2\\$	1           0           1           0           0           0           0           0           0           0           0           0           0           0           0           0           0           0           1           1           2           1           1           2           1           1           2           1           1           1           1           1           1           1           1           1           1           1           1	2 0 0 1 1 0 0 1 1 0 0 1 1 0 0 1 1 0 0 1 1 2 0 0 1 1 2 0 0 1 1 2 0 0 1 1 2 0 0 1 1 0 0 0 0	13           10           11           10           11           10           17           8           9           17           13           17           17           17           18           9           14           18           14           18           14           22           20           25
at Arizona Miami at NC State at Duke by State at Boston College NC State at Boston College NC State at Maryland at Georgia Tech Duke vs. FSU (ACC) vs. BC (ACC) at Cerrest at Cerrest at Cerrest at Cerrest at College Florida State at Notolls State Duke Clemson at Nirginia State buke Clemson at Nirginia State at State at State at State at State at Cerrest at State at Clerest at State at State at State at College Florida State at Duke Clemson at Duke State at Dok State at Clemson at Nirginia State at State at State at State at State at Clemson at Nirginia State at Duke Clemson at Dick State State at Duke State At Duke S	$\begin{array}{c} 2{\cdot}5\\ 3{\cdot}6\\ 3{\cdot}6\\ 0{\cdot}1\\ 0{\cdot}2\\ 4\\ 2{\cdot}4\\ 2{\cdot}3\\ 2{\cdot}3\\$	0-3 1-2 1-2 0-1 0-1 0-1 0-3 0-2 0-2 0-2 0-2 0-2 0-2 0-2 0-2	1-1           5-5           0-0           0-1-2           2-2           2-2           0-0           0-0           0-0           0-1-2           -1-1           0-0           1-2           -1-1           0-0           2-2           0-0           0-1-2           -2-3           -3-3           0-0           0-0	$\begin{array}{c} 0.3.3 \\ 0.1.1 \\ 0.1.1 \\ 1.1.2 \\ 0.1.1 \\ 1.1.2 \\ 0.1.1 \\ 1.3.4 \\ 1.0.1 \\ 1.3.4 \\ 1.0.1 \\ 1.3.4 \\ 1.0.1 \\ 1.3.4 \\ 1.0.1 \\ 1.0.1 \\ 1.0.1 \\ 1.0.1 \\ 1.0.1 \\ 0.1.1 \\ 0.0.0 \\$	$\begin{array}{c} 4\\ 1\\ 2\\ 1\\ 0\\ 0\\ 1\\ 1\\ 2\\ 2\\ 0\\ 0\\ 1\\ 2\\ 2\\ 0\\ 0\\ 2\\ 2\\ 2\\ 0\\ 0\\ 2\\ 2\\ 2\\ 0\\ 0\\ 2\\ 2\\ 2\\ 0\\ 0\\ 1\\ 1\\ 1\\ 2\\ 2\\ 0\\ 0\\ 1\\ 1\\ 2\\ 2\\ 3\\ 3\\ 3\\ 2\\ 4\\ 4\\ 1\\ 2\\ 2\\ 3\\ 3\\ 3\\ 5\\ 0\\ 0\\ 0\\ 0\\ 0\\ 0\\ 0\\ 0\\ 0\\ 0\\ 0\\ 0\\ 0\\$	$\begin{array}{c} 12\\ 0\\ 4\\ 4\\ 1\\ 9\\ 1\\ 1\\ 1\\ 1\\ 1\\ 1\\ 1\\ 1\\ 1\\ 1\\ 1\\ 1\\ 1\\$	$\begin{array}{c} 3\\ 3\\ 1\\ 0\\ 0\\ 0\\ 1\\ 0\\ 0\\ 0\\ 1\\ 1\\ 0\\ 0\\ 0\\ 1\\ 1\\ 0\\ 0\\ 0\\ 0\\ 0\\ 0\\ 0\\ 0\\ 0\\ 0\\ 0\\ 0\\ 0\\$	$\begin{array}{c} 0\\ 0\\ 0\\ 1\\ 0\\ 0\\ 3\\ 1\\ 0\\ 2\\ 2\\ 2\\ 0\\ 0\\ 0\\ 0\\ 0\\ 2\\ 2\\ 0\\ 0\\ 0\\ 0\\ 0\\ 0\\ 0\\ 0\\ 0\\ 0\\ 0\\ 0\\ 0\\$	1           0           1           0           0           0           0           0           0           0           0           0           0           0           0           0           0           0           0           0           1           2           0           1           0           4           2           1           1           2           1	2 0 0 1 1 0 0 1 1 0 0 1 1 0 0 1 1 0 0 1 1 0 0 1 1 2 2 0 0 1 1 2 2 0 0 1 1 2 2 0 0 1 1 2 2 0 0 1 1 0 0 0 1 1 0 0 0 1 1 0 0 0 1 1 0 0 0 1 1 0 0 0 1 1 0 0 0 1 1 0 0 0 1 1 0 0 0 1 1 0 0 0 1 1 0 0 0 1 1 0 0 0 0 1 1 0 0 0 1 1 0 0 0 1 1 0 0 0 0 1 1 0 0 0 0 1 1 0 0 0 0 1 1 0 0 0 0 1 1 0 0 0 0 0 1 1 0	13           10           11           10           11           10           11           10           11           10           17           8           9           9           10           7           17           13           9           9           14           18           9           20           20           20           20           20           20           20           20           20           20           20           20           20           20           20           20           20           21           24           23           25           26           23           23           25           26           26           23           25      26 <t< td=""></t<>
at Arizona Miami at NC State at Duke Wake Forest Virginia Tech at Boston College NC State at Maryland at Georgia Tech Duke vs. FSU (ACC) vs. B(C ACC) vs. B(C ACC) vs. B(C ACC) vs. C State (ACC) vs. Gtown (NCAA) vs. Gtown (NCAA)	$\begin{array}{c} 2{\cdot}5\\ 3{\cdot}6\\ 3{\cdot}6\\ 0{\cdot}1\\ 0{\cdot}1\\ 2{\cdot}4\\ 2{\cdot}6\\ 2{$	0-3 	1-1           5-5           0-0           0-0           0-0           4-4           2-2           0-0           0-0           0-0           0-0           0-0           0-0           0-0           0-0           0-0           0-0           0-0           0-0           0-0           0-0           0-0           0-0           0-0           0-1           5-6           5-6           5-6           5-6           5-6           5-6           5-6           5-6           5-7           5-6           5-7           5-7           5-7           5-8           5-7           5-8           5-7           5-8           5-7           5-8           5-7           5-8           5-7           5-8           5-7           5-8	$\begin{array}{c} 0.3.3 \\ 0.3.3 \\ 0.1.1 \\ 0.1.1 \\ 0.1.1 \\ 1.1.2 \\ 0.1.1 \\ 1.3.4 \\ 1.0.1 \\ 1.3.4 \\ 1.0.1 \\ 1.3.4 \\ 1.0.1 \\ 1.0.1 \\ 1.3.4 \\ 1.0.1 \\ 0.0.0 \\ 0.3.3 \\ 0.0.0 \\ 0.3.3 \\ 0.0.0 \\ 0.0.0 \\ 0.3.3 \\ 0.0.0 \\ 0.0.0 \\ 0.3.3 \\ 0.0.0 \\$	$\begin{array}{c} 4\\ 1\\ 1\\ 2\\ 1\\ 0\\ 0\\ 1\\ 1\\ 1\\ 2\\ 2\\ 2\\ 0\\ 0\\ 1\\ 1\\ 2\\ 2\\ 2\\ 0\\ 0\\ 2\\ 2\\ 2\\ 2\\ 2\\ 2\\ 2\\ 2\\ 2\\ 2\\ 2\\ 2\\ 2\\$	$\begin{array}{c} 12\\ 0\\ 4\\ 4\\ 4\\ 9\\ 10\\ 10\\ 10\\ 10\\ 10\\ 10\\ 10\\ 10\\ 10\\ 10$	$\begin{array}{c} 3\\ 3\\ 1\\ 0\\ 0\\ 0\\ 1\\ 1\\ 0\\ 0\\ 1\\ 1\\ 1\\ 0\\ 0\\ 1\\ 1\\ 1\\ 0\\ 0\\ 1\\ 1\\ 0\\ 0\\ 1\\ 1\\ 0\\ 0\\ 1\\ 1\\ 0\\ 0\\ 1\\ 1\\ 0\\ 0\\ 1\\ 1\\ 0\\ 0\\ 1\\ 1\\ 0\\ 0\\ 1\\ 1\\ 0\\ 0\\ 1\\ 0\\ 0\\ 1\\ 0\\ 0\\ 0\\ 0\\ 0\\ 0\\ 0\\ 0\\ 0\\ 0\\ 0\\ 0\\ 0\\$	$\begin{array}{c} 0\\ 0\\ 0\\ 1\\ 0\\ 0\\ 3\\ 1\\ 0\\ 2\\ 2\\ 0\\ 0\\ 0\\ 2\\ 2\\ 0\\ 0\\ 0\\ 0\\ 1\\ 1\\ 1\\ 0\\ 0\\ 0\\ 2\\ 2\\ 2\\ 2\\ 2\\ 2\\ 2\\ 2\\ 2\\ 1\\ 1\\ 3\\ 3\\ 0\\ 0\\ 1\\ 1\\ 2\\ 2\\ 0\\ 1\\ 1\\ 3\\ 3\\ 3\\ 0\\ 0\\ 2\\ 2\\ 2\\ 2\\ 2\\ 2\\ 2\\ 2\\ 2\\ 2\\ 2\\ 2\\ 2\\$	1           0           1           0           0           0           3           1           0           0           0           0           0           0           0           0           0           0           1           2           1           1           2           1           1           2           1           1           2           1           1           1           1           1           1           1           1           1           1           1           1	2 0 0 1 1 0 0 1 1 0 0 1 1 0 0 1 1 0 0 1 1 2 0 0 1 1 2 0 0 1 1 2 0 0 1 1 2 0 0 1 1 0 0 0 0	13           10           11           10           17           8           12           10           7           17           8           9           9           14           15           17           18           9           9           14           16           20           20           20           20           20           20           20           20           20           20           20           20           21           20           21           20           21           20           22           23           31           24           23           23           23           24           23           25           26           17
at Arizona Miami at NC State at Duke by State at Boston College NC State at Boston College NC State at Maryland at Georgia Tech Duke vs. FSU (ACC) vs. BC (ACC) at Cerrest at Cerrest at Cerrest at Cerrest at College Florida State at Notolls State Duke Clemson at Nirginia State buke Clemson at Nirginia State at State at State at State at State at Cerrest at State at Clerest at State at State at State at College Florida State at Duke Clemson at Duke State at Dok State at Clemson at Nirginia State at State at State at State at State at Clemson at Nirginia State at Duke Clemson at Dick State State at Duke State At Duke S	2-56 3-6 -1 -1 2-4 1-2 -4 -1 -2 -4 -1 -2 -4 -1 -2 -4 -2 -6 -6 -6 -6 -6 -6 -6 -6 -6 -6	0-3 	1-1           5-5           0-0           0-0           0-1           0-0           0-0           0-0           0-0           0-0           0-0           0-0           0-0           0-0           0-0           0-0           0-0           0-0           0-0           0-0           0-0           0-0           0-0           0-1           5-5           2-2	$\begin{array}{c} 0.3.3 \\ 0.3.3 \\ 0.1.1 \\ 0.1.1 \\ 0.1.1 \\ 1.1.2 \\ 0.1.1 \\ 1.3.4 \\ 1.0.1 \\ 1.3.4 \\ 1.0.1 \\ 1.0.1 \\ 1.3.4 \\ 1.0.1 \\$	$\begin{array}{c} 4\\ 1\\ 2\\ 1\\ 0\\ 0\\ 1\\ 1\\ 2\\ 2\\ 0\\ 0\\ 1\\ 1\\ 2\\ 2\\ 0\\ 0\\ 2\\ 2\\ 2\\ 3\\ 0\\ 0\\ 2\\ 2\\ 2\\ 3\\ 0\\ 0\\ 1\\ 1\\ 2\\ 2\\ 2\\ 3\\ 3\\ 3\\ 2\\ 4\\ 4\\ 2\\ 3\\ 3\\ 3\\ 3\\ 2\\ 4\\ 1\\ 2\\ 2\\ 3\\ 3\\ 3\\ 5\\ 0\\ 1\\ 1\\ 2\\ 2\\ 3\\ 3\\ 3\\ 5\\ 0\\ 1\\ 1\\ 2\\ 2\\ 3\\ 3\\ 3\\ 5\\ 0\\ 1\\ 1\\ 2\\ 2\\ 3\\ 3\\ 3\\ 5\\ 0\\ 1\\ 1\\ 2\\ 2\\ 3\\ 3\\ 3\\ 5\\ 0\\ 1\\ 1\\ 2\\ 2\\ 3\\ 3\\ 3\\ 5\\ 0\\ 1\\ 1\\ 2\\ 2\\ 3\\ 3\\ 3\\ 5\\ 0\\ 1\\ 1\\ 2\\ 2\\ 3\\ 3\\ 3\\ 5\\ 0\\ 1\\ 1\\ 2\\ 2\\ 3\\ 3\\ 3\\ 5\\ 0\\ 1\\ 1\\ 2\\ 2\\ 3\\ 3\\ 3\\ 5\\ 0\\ 1\\ 1\\ 2\\ 2\\ 3\\ 3\\ 3\\ 5\\ 0\\ 1\\ 1\\ 2\\ 2\\ 3\\ 3\\ 3\\ 5\\ 0\\ 1\\ 1\\ 2\\ 2\\ 3\\ 3\\ 3\\ 5\\ 0\\ 1\\ 1\\ 2\\ 2\\ 3\\ 3\\ 3\\ 5\\ 0\\ 1\\ 1\\ 2\\ 2\\ 3\\ 3\\ 3\\ 5\\ 0\\ 1\\ 1\\ 2\\ 3\\ 3\\ 3\\ 5\\ 0\\ 1\\ 1\\ 2\\ 3\\ 3\\ 3\\ 5\\ 0\\ 1\\ 1\\ 2\\ 3\\ 3\\ 3\\ 3\\ 3\\ 1\\ 1\\ 2\\ 3\\ 3\\ 3\\ 3\\ 3\\ 3\\ 3\\ 3\\ 3\\ 3\\ 3\\ 3\\ 3\\$	$\begin{array}{c} 12\\ 0\\ 4\\ 4\\ 4\\ 9\\ 10\\ 10\\ 10\\ 10\\ 10\\ 10\\ 10\\ 10\\ 10\\ 10$	$\begin{array}{c} 3\\ 3\\ 1\\ 0\\ 0\\ 0\\ 1\\ 0\\ 0\\ 1\\ 1\\ 0\\ 0\\ 0\\ 1\\ 1\\ 0\\ 0\\ 0\\ 0\\ 0\\ 0\\ 0\\ 0\\ 0\\ 0\\ 0\\ 0\\ 0\\$	$\begin{array}{c} 0\\ 0\\ 0\\ 0\\ 0\\ 0\\ 0\\ 0\\ 0\\ 0\\ 0\\ 0\\ 0\\ $	1           0           1           0           0           0           0           0           0           0           0           0           0           1           0           0           1	2 0 0 1 1 0 0 1 1 0 0 1 1 0 0 1 1 0 0 1 1 0 0 0 1 1 2 0 0 1 1 2 0 0 0 1 1 2 0 0 0 1 1 0 0 0 0	13           10           11           10           17           8           10           7           17           8           9           14           17           13           9           8           9           14           14           14           14           14           14           21           26           20           25           20           22           20           21           22           20           21           22           20           21           20           21           22           23           31           13           13           14           15           21           22           23           331           24      23      20



TarHeelBlue.con

76-76, erasing UNC's last deficit of the game • Grabbed a defensive rebound with 23 seconds to play and the game tied at 82 • Was fouled, hit one free throw for the lead, then blocked Zack Peacock's shot in the lane that would have given Tech the lead with six seconds to play.

February: Scored 19 points and had five rebounds in overtime win at Florida State • The 19 points marked the highest scoring output in an ACC game in his career • Matched his career-high with four three-pointers • Scored 16 of his 19 in the second half and overtime • Made numerous key plays in the double overtime, comeback win over Clemson • Trailing by 11 with 3:00 to play in regulation, he played a key role in UNC's next 11 points that led to an 82-82 tie and overtime · His offensive rebound and basket cut Clemson's lead to nine • Backto-back steals led to baskets that pulled UNC within five • A threepointer from the left wing made it 79-77 Clemson with 1:52 to play • After a Tiger 3FG, he hit another three from the right wing to make it 82-80 Clemson with 1:10 to play • Finally, with one second to play, he stole Clemson's inbounds pass to preserve the tie • Made two free throws in double overtime for a 96-93 lead • Was Carolina's defensive player of the game • Finished with 14 points, six rebounds, two blocks and three steals • Scored all nine of his points in the second half in the win at Virginia, including seven points in a span of less than two minutes that gave the Tar Heels a nine-point lead • Made a smart play to quickly inbounds the ball after a Virginia three-pointer made it 75-74 UNC with seconds left to play • Tar Heels were able to advance the ball upcourt and kill most of the clock.

March: Scored 12 of his 18 points at Boston College in a 32-8 Tar Heel rally that keyed one of UNC's largest-ever road comeback victories • Combined with Wayne Ellington to score as many points as BC, 26-26, in the second half • With BC leading by 17, Green hit four three-pointers in a span of 10:12 – the first three cut BC's lead to 14, nine and three points and the fourth gave UNC a 76-69 lead with 6:38 to play • Had 12 points and seven rebounds and was the defensive player of the game in home win over Florida State • Hit a pair of threes 90 seconds apart that gave UNC its first double-digit lead • A standout on both ends of the floor in the 76-68 win at Duke • Led all players on both teams in scoring with 18 points and a career-high seven blocked shots, added eight rebounds and two steals and was Carolina's defensive player of the game • Marked the first time in his career he scored in double figures in four consecutive ACC games • Most blocks by a Tar Heel since Brendan Haywood had seven at Florida State on Jan. 20, 2001 • Blocked six of Duke's 29 twopoint attempts in the second half • Helped UNC block 15 shots, second-most in UNC history • Scored 10 of UNC's first 20 points as UNC built a 20-9 lead • Scored the final two baskets of the game - an offensive rebound tipin with 48 seconds to play to give Carolina a 74-68

### GET TO KNOW DANNY

Hobbies: Watching movies, playing cards and	pretende
working out	Michael Jo
Favorite video games: Super Nintendo	Favorite
Favorite food: Beef patty with cheese on	This sum
coco bread	game: All
Favorite TV shows: Fresh Prince of Bel Air	I did this
Nobody can believe I watch: Discovery	Talent(s)
Channel	Dancing
Favorite movie: Teenage Mutant Ninja Turtles	Non-bask
Favorite musical performers: Michael	could do
Jackson, Beyonce, Usher and Chris Brown	Person I a
If I could spend three hours doing anything,	Post-sche
it would be: Sleeping	My Sports
My best friend on another college team:	Make it to
Scooter Berry (West Virginia football)	The best
If I could play another sport at Carolina, it	Carolina i
would be: Football	The best
I chose my jersey number because: I've had	basketba
it all my life and it's my town number	the tunnel
My greatest sports moment: Beating	The best
Louisville and making it to the Final Four	ability to n
-	

ed to be (this player) as a kid: NBA player: LeBron James mer I worked on this part of my parts for fun this summer: Traveled I have outside of basketball ketball skill (or activity) I wish I better: Sing admire the most: My father ool ambitions: Acting sCenter dream highlight would be number one in the Top 10 Plays thing about going to school at is: The fans parts about being a Tar Heel Il player is: Being able to run out of

The best thing about Coach Williams is: His ibility to motivate and push people lead and a dunk with 29 seconds left to cap the scoring • Helped UNC hold Duke to a season-low field goal percentage of .329.


ACC Tournament: Averaged 8.0 points and 2.0 rebounds • Scored 12 points and was UNC's defensive player of the game in the championship game win over Clemson • Helped limit the Tigers to 42.0 percent shooting from the floor • Scored seven points, two on a nifty spin drive and bank shot and the final three from long range, in a 19-10 Tar Heel run that gave UNC a 72-59 lead • Fouled out with 5:54 to play • Had a key block of a Jeff Allen shot in the lane late in the semifinal win over Virginia Tech • On the winning play against the Hokies, he tipped Ty Lawson's missed shot toward Hansbrough, who made a 15-footer with less than a second to play.

**NCAA Tournament:** Averaged 10.2 points and shot 41.9 percent from the floor in five games • Was 9 for 26 from three-point range • Had 15 points and a season-high tying five turnovers in Final Four loss to Kansas • Hit 3 of 9 three-pointers against the Jayhawks • Key contributor in Carolina's East Regional wins over Washington State

and Louisville • Had 15 points in the Sweet 16 vs. the Cougars, 12 of which came in the first half as UNC built a 35-21 lead • Added three first-half steals • Made three threepointers • Added 11 points and two steals in regional final vs. Louisville, going 6 for 6 from the free throw line • Suffered a cut above his left eye in the first half that necessitated him getting four stitches, the second time this year he needed stitches during a game (Rutgers) • Had eight points and four assists in second round win over Arkansas • Had six rebounds and three assists vs. Mount St. Mary's.

### SOPHOMORE SEASON (2006-07)

Leading scorer off the bench at 5.2 points per game • Shot 84.8 percent (39 of 46) from the free throw line • Second on the team with 25 blocked shots • Made 18 consecutive free throws from 1/24/07 to 2/17/07 • Scored in double figures four times as a sophomore and 13 times in two years • Had a season-high 14 points vs. Saint Louis, 12 at Wake Forest and vs. Miami and 10 at Clemson • Was 4 for his last 32 from threepoint range.



## PLAYER PROFILESCAROLINABASKETBALL

### 2006-07 GAME HIGHLIGHTS

December: Made 4 of 8 shots from the floor and had a careerhigh three steals against FAU . Had a career-high seven assists and added two blocked shots and eight rebounds against Dayton • That was the first game in his career he led the Tar Heels in assists (also led UNC that game in rebounds) • Was one of the stars of the game in the win at Saint Louis as he scored 14 points and grabbed six rebounds • Was his first doubledigit scoring effort since he had 15 against Murray State in the first round of the 2006 NCAA Tournament • Made a career-high four three-pointers against the Billikens (made five three-pointers in the first 10 games) • Scored eight points in a season-high 23 minutes against Florida Atlantic.

January: Scored all seven of his points as part of a 22-6 second half run by the Tar Heels that sent UNC from down 5 to ahead by 11 in the win over Virginia • Hit a runner in the lane, two free throws and then capped the run with a three-pointer that gave Carolina a 63-52 lead • One of four Tar Heels in double figures with 10 points at Clemson • Scored six of his 10 points in the first half as UNC built a 13-point lead • Carolina's defensive player of the game (first time as a Tar Heel) and one of five to score in double figures in win at Wake Forest • Had 12 points and was 3 of 5 shooting threes • Scored in double figures for the fourth time this year and third time in the last five games with 12 points against Miami • Had three assists, a block and two steals and did not turn the ball over • Went 5 for 5 from the free throw line (season highs). February: Led all players on

both teams with eight rebounds and added eight points, a seasonhigh three blocks and two steals in the win over NC State • Made two three-pointers, his first game with multiple threes since he hit three at Wake Forest on Jan. 24 • Tied his season high with eight rebounds.

**<u>NCAA Tournament</u>**: Played 18 minutes (most since 20 at Wake Forest on Jan. 24) and had eight points, eight rebounds and four assists in the comeback win over Southern California • Most assists since he had seven vs. Dayton on Dec. 31 • Eight rebounds matched his season high (Dayton and NC State on Feb. 21) • Gave Carolina its first lead of the game (which it would not relinquish) as he tipped in a missed lay-up by Ellington for a 60-59 lead with 7:03 to play • Had a steal, offensive rebound, basket and assist in a two-possession span that gave Carolina a three-point lead • Was 0 for 6 from the floor (0 for 4 3FG) against Georgetown.

### FRESHMAN SEASON (2005-06)

Leading scorer off the Tar Heel bench (and fourth overall) with 7.5 points per game • Shot 35.5 percent from three-point range and 79.2 percent from the free throw line, the second-best free throw percentage on the team • Scored in double figures nine times • Led UNC with 32 blocked shots • Had multiple blocked shots in 12 games with a high of three on four occasions (twice vs. Maryland) • The first Tar Heel freshman and first non-starter to lead the team in blocks since Rasheed Wallace had 63 in 1993-94 • Also became the first perimeter player ever to lead Carolina in blocks • Made 20 of his last 45 (44 percent) from three-point range • Hit at least one three in 14 different games • Had one double-double • Averaged 3.7 rebounds per game, but had at least six in eight different games.

### 2005-06 GAME HIGHLIGHTS

**November:** Scored 17 in the season-opener against Gardner-Webb, connecting on 3 of 5 from three-point range and 6 of 6 from the free throw line • Grabbed nine rebounds in win over Cleveland State.

**December:** Posted his first double-double with 15 points and 11 rebounds against UNC Asheville.

**January:** Led all players on both teams with seven rebounds in win over NC State • Added two assists and two steals and did not have a turnover in 17 minutes • Scored seven points at Virginia

### MORE THAN "JUMP AROUND" Opponents and fans shouldn't overlook Danny Green.

by Adam Lucas, TarHeelBlue.com



Danny Green is a very good basketball player.

This seems like an important biographical note, because during his four years at North Carolina very few of the stories written about him have dealt solely with his hoops prowess.

Sure, in his junior season he was just the second Tar Heel reserve since 1994 to average double-digit scoring. But what about his dancing ability?

And yes, he's the only player in UNC history with at least 100 blocked shots and 100 three-pointers. But what about his decision to return to school after declaring for the NBA Draft?

"He's been put in so many tough situations since he's been here," said classmate Marcus Ginyard. "He's done a great job of staying focused."

At times last year it did feel like Green was in danger of becoming known more as a dancing novelty than a valuable contributor. And granted, Green can't complain too much about the attention received from his pre-home game gyrations to "Jump Around"—after all, when you dance in front of 22,000 people several nights a year, it's going to be remembered.

But as the year progressed and Green continued to play well, his teammates knew he would prefer a different kind of attention.

"Everybody talks about the dancing to him," Ginyard said. "It's how everyone sees him. And that's not all that he's about. It's become a little bit too much."

Green, to his credit, is too friendly with outsiders to tell them he sometimes chafes at all the dancing requests. His play should be sufficient. He's always been an offensive sparkplug, but his game has quietly expanded during his Carolina career. Last season, he was the team's second-leading rebounder. He collected six defensive player-of-thegame awards from the coaches last season, including three in a key five-game stretch late in the season.

So his offseason dalliance with the NBA—while a surprise to many casual observers—might have been Green's statement of independence. See? He's not just a dancer. He has skills that are in demand.

What he might not have expected, though, was that the draft process that was supposed to teach everyone else about him also taught him something about his Carolina experience.

"I didn't realize how big the Carolina family was until I went through everything this summer," Green said. "It seemed like everyone I talked to was either from Carolina, graduated from Carolina, or knew somebody from Carolina. Everyone knows who you are when you're from Carolina. It let me know how deep the family goes and how widespread it is throughout the nation."

Tech, including a buzzer-beating three-pointer at the end of the first half • Key in Carolina's 81-80 win at Florida State • Scored 11 points with two assists and no turnovers in 14 minutes • Went 4 for 7 from the floor, including 3 for 3 from three-point range • Scored the last five points of the first half after FSU had a 50-37 lead • Then hit back-to-back three-pointers to give Carolina a 61-59 lead, its first of the second half • Had 16 points, two rebounds, two assists and two steals against Boston College • Made 5 of 9 from the floor, including 3 for 5 from three-point range • Hit back-to-back threes in the first half that helped UNC build a 24-15 advantage • Had 13 points (eight in the second half) and blocked two shots in 86-69 win over Arizona.

*<u>February</u>:* Made 5 of 6 field goals, including 3 of 4 three-pointers • Scored in double figures for the

fourth straight game with 10 points in the win at Maryland • Tied for rebounding honors on both teams with nine boards against Duke • Had four offensive rebounds, which matched his season high • Led all scorers on both teams off the bench with 10 points on 4 of 5 shooting from the floor in win at Wake Forest • Scored six points and had eight rebounds in win at NC State • Scored all six points and had seven rebounds in the second half • Had four offensive rebounds, all leading to second- chance points for the Tar Heels.

**March:** Had seven points, three boards, three blocked shots and two assists in 99-54 win over Virginia • Made the defensive play of the game in 83-76 win at No. 1 Duke as he got his hand on the ball as Sean Dockery drove to the basket with 46 seconds to play and Carolina leading by three • Forced a miss by Dockery that Carolina





rebounded • Had six points and six rebounds • Scored 15 points (one of two Tar Heels in double figures) in 69-65 win over Murray State in NCAA Tournament first round win • Scored nine second-half points, including a three-pointer with 7:48 to play that broke a 52-all tie.

### PREP/PERSONAL

Named Nassau County Player of the Year by Newsday • Attended St. Mary's High School in Manhassett, N.Y., and was coached by Tim Cluess • Played in the McDonald's All-America Roundball Classic • Named MVP of the Beach Ball Classic • Averaged 20 points, 10 rebounds, four assists and four blocks as a senior • Scored 1,535 career

St. Mary's • St. Mary's went 74-5 and won three league titles in Long Island • Went 25-1 as a senior, lost by two points in the Class AA state CHSAA final • Scored 16 points in championship game • St. Mary's went 23-2 as a junior and he averaged 16 points, nine rebounds, five blocks and four assists • All-Long Island selection in each of his last two seasons • Played at North Babylon High School as a freshman • Was co-MVP of the 2004 ABCD Camp in Hackensack, N.J. • Played quarterback on the freshman football team • Born Daniel Richard Green on June 22, 1987 • Son of Danny Green Sr. and Rene' Darrell • Majoring in communication studies.

points in three seasons at

background: Jim Hawkins/I

## PLAYER PROFILESCAROLINABASKETBALL

• 2007-08 consensus National Player of the Year 2007-08 unanimous ACC Player of the Year 2008 NCAA East Regional MVP • 2008 ACC Tournament MVP Three-time first-team All-America Two-time consensus first-team All-America Three-time unanimous first-team All-ACC Nine-time ACC Player of the Week • 2007-08 ACC Male Athlete of the Year

### CAREER NOTES

Named 2007-08 National Player of the Year, the 11th Tar Heel to win NPOY honors • First player to win the Associated Press NPOY honors and return to school since LSU's Shaquille O'Neal did for the 1991-92 season • Three-time first-team All-America • Fifth Tar Heel (first since 1984) to be a three-time, firstteam All-America (with Jack Cobb 1924-26, Phil Ford 1976-78, Mike O'Koren 1978-80 and Sam Perkins 1982-84) • NC State's David Thompson (1973-75) and Virginia's Ralph Sampson (1981-83) are the only other ACC players to be a three-time first-team All-America • No ACC player has ever earned first-team All-America honors in four seasons • One of 25 three-time first-team All-ACC selections but one of only three players to be a unanimous All-ACC pick three times (Thompson 1973-75 and Duke's Art Heyman in 1961-63) • Consensus first-team All-America in 2007 and 2008, the fifth Tar Heel to accomplish that (George Glamack in 1940 and 1941, Ford 1977 and 1978, Jordan and Perkins both in 1983 and 1984).

S TarHeelBlue.com

Has scored 2,168 points, second-

most at UNC behind Ford (2,290) • Moved from 38th place after his sophomore season to second place after his junior season • Is 15th in points scored by an ACC player • Scored more points than any junior in ACC history – passed Georgia Tech's Dennis Scott (2,115) for the ACC record • One of only six Tar Heels to score 2,000 or more points • Averaging 20.1 points, the sixthhighest average by a Tar Heel.

Has 35 career double-doubles (six as a freshman, 10 as a sophomore and 19 as a junior), 25 more than any active ACC player • Scored in double figures in each of the last 40 games and 102 times in 108 games (single figures once as a freshman and five times as a sophomore) • Scored 20 or more points 57 times, 25 or more points 27 times and 30 or more points five times (40 vs. Georgia Tech on 2/15/06, 39 vs. Clemson on 2/10/08, 35 at Miami on 1/23/08, 33 vs. Michigan State on 3/17/07 and 32 at NC State on 2/20/08) • Is seventh in ACC history in 20-point games (Duke's J.J. Redick is first with 70).

Is ninth in NCAA history in free throws made and 19th in attempts • Has made 733 of 945 from the free throw line • Needs to make 173 free throws to become the all-time NCAA leader • Wake Forest's Dickie Hemric holds the NCAA record with 905 (Pete Maravich is second and Oscar Robertson is third) • Is the all-time leader in free throws made by an ACC player (passed Duke's Christian Laettner, who made 713, for the top spot) • Has attempted more free throws than any player in ACC history · Broke ACC mark for attempts set by Wake Forest's Len Chappell (897) • Only 2,000-point scorer in ACC history and one of only two 1.000-point Tar Heels (with Pete Brennan) to

THE HANSBROUGH FILE
Full Name:
Andrew Tyler Hansbrough Born:
Nov. 3, 1985, in Columbia, Mo.
Parents:
Gene & Tami Hansbrough
Prep Coach:
John David Patillo
Major:
Communication Studies

senior
 poplar
 bluff, mo.
 poplar
 bluff hs

#### 2007-08 HONORS Consensus National

Player of the Year Associated Press, Wooden Award, Naismith Trophy, USBWA, NABC, *The* Sporting News, Sports Illustrated, ESPN. com, CBS, Rupp Award, Basketball *Times* 

Consensus First-Team All-America (Associated Press, Wooden, USBWA, NABC, The Sporting News, ESPN.com, Basketball Times, Sl.com)

ACC Player of the Year (unanimous)

ACC Male Athlete of the Year

First-Team All-ACC (unanimous)

2006-07 HONORS Consensus First-Team All-America (Wooden, USBWA, NABC, The Sporting News)

Second-Team All-America (Associated Press, Basketball Times, SI.com)

> First-Team All-ACC (unanimous)

2005-06 HONORS First-Team All-America (The Sporting News & Rupp)

Third-Team All-America (Associated Press, NABC, Basketball Times)

> First-Team All-ACC (unanimous)

ACC Rookie of the Year (unanimous)

ACC All-Freshman Team

National Freshman of the Year (USBWA, ESPN.com, The Sporting News, Basketball Times)




		HANSBROUGH'S CAREER STATISTICS																		
	YEAR	GP-GS	MIN	AVG	FGM-A	PCT	3FGM-A	PCT	FTM-A	PCT	OFF	DEF	REB	AVG	Α	то	в	S	PTS	AVG
2	2005-06	31-30	943	30.4	199-349	57.0	2-4	50.0	187-253	73.9	111	132	243	7.8	40	77	23	38	587	18.9
	2006-07	38-38	1136	29.9	228-434	52.5	1-4	25.0	242-315	76.8	117	184	301	7.9	45	74	17	41	699	18.4
	2007-08	39-39	1286	33.0	289-535	54.0	0-7	0.0	304-377	80.6	151	248	399	10.2	35	83	13	59	882	22.6
	TOTALS	108-107	3365	31.2	716-1318	54.3	3-15	20.0	733-945	77.6	379	564	943	8.7	120	234	53	138	2168	20.1



### **PLAYER PROFILES** ARO

### **TYLER HANSBROUGH, GAME-BY-GAME**

	ERF		ЕЛС		, –						
Game	FG	3FG	FT	2005-06 REB	PF	PTS	А	то	BLK	STL	MP
Gardner-Webb* Cleveland State*	9-12 4-5	0-0	3-4 10-15	1-3-4	2	21 18	1	2	0	0	28 18
JCSB*	5-10	0-0	5-8	2-6-8 9-2-11	2	15	3	3	1	3	15
llinois*	4-8	0-0	9-11	1-5-6	4	17	2	3	0	2	31
at Kentucky*	1-5	0-0	4-7	2-8-10	3	6	2	1	1	0	33
Saint Louis* Santa Clara*	9-12 5-5	0-0	3-5 4-8	3-3-6 4-2-6	1	21 14	0	1	0 2	0	33 29
at USC*	6-7	0-0	4-6	0-8-8	4	16	0	3	0	0	32
JNC Asheville*	5-10	0-0	4-5	1-5-6	1	14	1	5	2	8	24
Davidson* NC State*	7-13 3-6	0-0	9-11 14-14	5-3-8 1-3-4	4	23 20	2	4	10	2	24 25
at Virginia Tech*	6-8	0-0	8-9	5-4-9	3	20	2	4	0	1	34
vliami*	6-10	0-0	13-14	3-4-7	4	25	0	0	2	0	32
at Virginia*	7-14	0-0	4-8	6-4-10	2	18	1	4	0	0	34
at Florida State*	6-11	0-0	3-4	5-2-7	4	15	1	3	1	0	29
Boston College* Arizona*	<u>9-13</u> 9-16	<u>1-1</u> 0-0	7-9 3-4	3-5-8 4-7-11	5 2	26 21	2	2	0	1	27 30
at Maryland*	7-11	0-0	1-1	5-3-8	4	15	3	8	1	2	30
Clemson*	3-7	0-0	8-9	5-2-7	3	14	1	4	1	1	31
Duke*	4-11	0-0	6-9	6-3-9	2	14 25	0	4	1 2	3	33
at Miami* Georgia Tech*	<u>11-17</u> <b>13</b> -17	0-1	3-5 14- <b>19</b>	5-2-7 6-4-10	4	40	0	3	0	0	35 32
at Wake Forest*	6-11	0-0	5-7	2-4-6	3	17	1	0	0	1	32
at NC State*	6-13	0-0	5-7	4-1-5	3	17	2	1	0	0	31
Maryland*	8-18	0-0	5-8	1-6-7	3	21	2	2	0	2	27
√irginia at Duke*	5-10 9-17	0-0	3-4 8-9	3-5-8 3-7-10	4	13 27	0	2	2	1	37
/irginia (ACC)*	5-10	0-0	7-12	0-8-8	2	17	1	2	2	2	35
BC (ACC)*	8-15	0-0	7-11	8-3-11	4	23	3	1	0	2	35
Murray St. (NCAA)*	8-14	0-0	8-10	4-5-9	3	24	2	4	0	3	31
GMason (NCAA)*	5-13	0-1	0-0	4-5-9	4	10	2	3	0	0	33
				2006-07							
Game	FG	3FG	FT	REB	PF	PTS	Α	то	BLK		MP
vs. Sacred Heart*	<u>11-14</u> 9-13	0-0	7-12	4-5-9 5-5-10	3	29 20	2	1	0	2	27 33
vs. Winthrop* Gardner-Webb*	<u>9-13</u> 4-10	0-0	2-3 10-11	5-5-10 3-4-7	1	18	2	3	0	3	25
/s. Gonzaga*	2-5	0-0	5-9	4-5-9	3	9	0	3	0	1	32
/s. Tennessee*	8-18	0-0	11-15	4-5-9	3	27	4	2	0	1	29
Ohio State* Kentucky*	8-16	0-0	5-7	5-9-14 1-2-3	0	21 7	2	0	<b>2</b> 0	1	31
Kentucky* High Point*	2-10 9-11	0-0	3-6 5-5	2-3-5	3	24	2	1 3	1	2	30 27
JNC Asheville*	5-12	0-0	5-6	4-3-7	3	15	2	3	0	2	27
Florida Atlantic*	6-7	0-0	8-9	1-2-3	0	20	0	1	0	1	19
at Saint Louis*	6-13	0-0	3-6	4-9-13	3	15	1	1	1	2	35
Rutgers* Dayton*	5-13 7-11	0-0	3-3 3-5	3-4-7 3-0-3	1	13 17	0	2	0	1 0	29 26
Penn*	6-13	0-0	7-10	3-2-5	1	19	3	0	1	4	28
Florida State*	8-12	0-0	9-10	4-9-13	3	25	1	1	1	0	28
/irginia*	6-13	0-0	6-11	1-6-7	1	18	1	3 4	0	0	33
at Virginia Tech* at Clemson*	5-13 5-10	0-1	<u>9-10</u> 6-8	8-7-15 3-4-7	2	19 16	1	2	1	0	34 31
Georgia Tech*	5-11	0-0	14-15	4-2-6	3	24	1	3	0	1	31
at Wake ≠Forest*	5-7	0-0	3-5	1-8-9	1	13	1	2	1	0	27
at Arizona*	5-12 7-13	0-0	4-5	1-5-6 6-7-13	4	14 22	0	4	0	1	26 25
Miami* at NC State*	9-16	0-0	8-12 6-6	3-5-8	4	24	1	4	0	2	32
at Duke*	5-9	0-0	6-6	1-2-3	3	16	1	2	1	1	34
Wake Forest*	4-6	0-0	8-9	0-3-3	2	16	1	0	0	0	21
Virginia Tech*	4-10	0-0	14-18	3-5-8	4	22	1	1	0	0	32
at Boston College* NC State*	6-12 7-14	0-0	5-6 6-6	2-5-7 2-5-7	3	17 20	1	2 4	2 0	<u>1</u> 1	36 34
at Maryland*	10-15	0-0	2-4	2-2-4	4	22	0	2	0	2	28
at Georgia Tech*	4-6	0-0	8-12	2-8-10	3	16	1	1	1	2	33
Duke*	10-18	0-0	6-9	<b>9</b> -8-17	2	26	0	1	0	1	30
/s. FSU (ACC)* /s. BC (ACC)*	3-7 4-10	0-0	0-2	1-3-4 4-9-13	5	6 9	1	4 3	0	1	27 33
vs. NC State (ACC)*	2-6	0-0	11-11	0-3-3	4	15	1	3	0	4	29
vs. EKU (NCAA)*	9-11	0-0	3-5	4-6-10	0	21	3	2	1	0	35
vs. Mich St (NCAA)*	10-17	0-0	13-17	2-7-9	2	33	1	1	1	1	38
vs. USC (NCAA)* vs. G'town (NCAA)*	1-6 6-15	0-0	3-4 14-16	2-2-4 6-5-11	3	5 26	0	1	0	0	29 32
VS. G LOWIT (INCAA)	0-15	0-0	14-10	0-0-11	4	20	3		0	0	32
				2007-08							
Game	FG	3FG	FT	REB	PF	PTS	Α	то		STL	MP
at Davidson*	3-6	0-0	8-10 11-15	2-12-14	4	14	1	2	0	1	31
ona* SC State*	8-12 7-12	0-0	11-15	7-2-9 4-4-8	1	27 26	0	<u>5</u> 1	0	3	26 20
vs. Old Dominion*	10-15	0-1	7-10	2-4-6	1	27	0	3	0	1	37
/s. BYU*	6-11	0-0	9-9	3-5-8	3	21	1	3	0	1	34
at Ohio State* at Kentucky*	6-19 2-8	0-0 0-1	<u>1-4</u> 10-12	5-6-11 6-5-11	1 3	13 14	1 0	1 2	0	0	35 32
at Penn*	12-16	0-1	5-8	7-3-10	1	29	0	1	0	1	25
at Rutgers*	6-15	0-0	8-8	6-5-11	1	20	1	1	1	2	31
Vicholls State*	8-13	0-0	11-14	5-6-11	3	27	1	1	0	2	32
JCSB* Nevada*	9-11 9-15	0-0	3-4 8-9	5-3-8 3-5-8	1 3	21 26	2	2	1	4	28 26
vevada Valparaiso*	7-8	0-0	9-10	1-12-13	2	20	1	2	1	0	20
Kent State*	7-10	0-0	11-11	2-4-6	1	25	2	3	0	1	29
at Clemson*	3-7	0-0	6-10	3-11-14	3	12	0	1	0	0	42
JNC Asheville* NC State*	7-13 3-11	0-0	9-12 7-8	3-5-8 5-8-13	3	23 13	1 3	3	0	2	<u>30</u> 30
	7-14	0-0	13-15	3-8-11	3	27	1	1	1	3	34
al Georgia Tech			5-5	6-8-14	3	17	Ó	2	0	1	39
Maryland*	6-15	0-1			3	35	2	3	0	1	35
Maryland* at Miami*	6-15 10-15	0-0	15-16	5-3-8	1		1		0		29
Maryland* at Miami* Boston College*	6-15 10-15 7-14	0-0 0-0	15-16 4-6	3-3-6	1 2	18	1	3	0	2	41
Maryland* at Miami* Boston College* at Florida State* Duke*	6-15 10-15 7-14 5-14 12- <b>21</b>	0-0	15-16 4-6 12-14 4-9	3-3-6 4- <b>17-21</b> 5-13-18	2 4	18 22 28	1 0 0	3 1 3	0 0 0	2 0 0	41 38
Maryland* at Miami* Boston College* at Florida State* Duke* Clemson*	6-15 10-15 7-14 5-14 12- <b>21</b> 11-16	0-0 0-0 0-0 0-0 0-0	15-16 4-6 12-14 4-9 <b>17-19</b>	3-3-6 4- <b>17-21</b> 5-13-18 5-8-13	2 4 3	18 22 28 39	0 0 1	3 1 3 2	0 0 1	0 0 3	38 47
Maryland* at Miami* Boston College* at Florida State* Duke* Clemson* at Virginia*	6-15 10-15 7-14 5-14 12- <b>21</b> 11-16 10-15	0-0 0-0 0-0 0-0 0-0 0-0	15-16 4-6 12-14 4-9 <b>17-19</b> 3-5	3-3-6 4- <b>17-21</b> 5-13-18 5-8-13 1-6-7	2 4 3 3	18 22 28 39 23	0 0 1 0	3 1 3 2 3	0 0 1 2	0 0 3 0	38 47 35
Maryland* at Miami* Boston College* at Florida State* Duke* Clemson* at Virginia* Virginia Tech*	6-15 10-15 7-14 5-14 12- <b>21</b> 11-16 10-15 6-13	0-0 0-0 0-0 0-0 0-0 0-0 0-1	15-16 4-6 12-14 4-9 <b>17-19</b> 3-5 11-12	3-3-6 4- <b>17-21</b> 5-13-18 5-8-13 1-6-7 1-8-9	2 4 3 3 2	18 22 28 39 23 23	0 0 1 0 2	3 1 3 2 3 3	0 0 1 <b>2</b> 0	0 0 3 0 2	38 47 35 29
Varyland* at Miami* Boston College* at Florida State* Duke* Duke* Clemson* at Virginia* /irginia Tech* at NC State*	6-15 10-15 7-14 5-14 12- <b>21</b> 11-16 10-15 6-13 11-19	0-0 0-0 0-0 0-0 0-0 0-0 0-1 0-0	15-16 4-6 12-14 4-9 <b>17-19</b> 3-5 11-12 10-13	3-3-6 4- <b>17-21</b> 5-13-18 5-8-13 1-6-7 1-8-9 3-9-12	2 4 3 3	18 22 28 39 23	0 0 1 0	3 1 3 2 3 3 3	0 0 1 <b>2</b> 0 0	0 0 3 0 2 5	38 47 35
Vlaryland* at Miami* 3oston College* at Florida State* Duke* Clemson* at Virginia * Virginia Tech* at NC State* Vake Forest* at Boston College*	6-15 10-15 7-14 5-14 12- <b>21</b> 11-16 10-15 6-13 11-19 9-13 7-16	0-0 0-0 0-0 0-0 0-0 0-0 0-1 0-0 0-0 0-0	15-16 4-6 12-14 4-9 <b>17-19</b> 3-5 11-12 10-13 11-14	3-3-6 4- <b>17-21</b> 5-13-18 5-8-13 1-6-7 1-8-9 3-9-12 1-4-5 4-5-9	2 4 3 2 2 2 1 2	18 22 28 39 23 23 32 29 25	0 0 1 0 2 0 1 2	3 1 3 2 3 3 3 3 1	0 0 1 <b>2</b> 0 0 0 1 0	0 0 3 0 2 5 4 1	38 47 35 29 37 37 33
Maryland* at Miami* 3oston College* at Florida State* Duke* Clemson* at Virginia* Airginia Tech* at NC State* Vake Forest* at Boston College* Florida State*	6-15 10-15 7-14 5-14 12- <b>21</b> 11-16 10-15 6-13 11-19 9-13 7-16 5-10	0-0 0-0 0-0 0-0 0-0 0-0 0-1 0-0 0-0 0-0	15-16 4-6 12-14 4-9 <b>17-19</b> 3-5 11-12 10-13 11-14 11-14 10-11	3-3-6 4-17-21 5-13-18 5-8-13 1-6-7 1-8-9 3-9-12 1-4-5 4-5-9 4-5-9	2 4 3 2 2 2 1 2 3	18           22           28           39           23           32           29           25           20	0 0 1 0 2 0 1 2 2 2	3 1 3 3 3 3 1 2	0 0 1 2 0 0 0 1 0 0 0	0 0 3 0 2 5 4 1 0	38 47 35 29 37 37 33 29
at Georgia Tech* Waryland* at Miami* Soston College* at Florida State* Duke* Clemson* Edemson* Edemson* Tirginia Tech* at VIC State* Wake Forest* at Boston College* Florida State* at Duke* Cott	6-15 10-15 7-14 5-14 12-21 11-16 10-15 6-13 11-19 9-13 7-16 5-10 8-21	0-0 0-0 0-0 0-0 0-0 0-0 0-0 0-0 0-0 0-0	15-16 4-6 12-14 4-9 <b>17-19</b> 3-5 11-12 10-13 11-14 11-14 10-11 0-0	3-3-6 4-17-21 5-13-18 5-8-13 1-6-7 1-8-9 3-9-12 1-8-9 1-4-5 4-5-9 4-5-9 7-8-15	2 4 3 2 2 2 1 2 3 3 3	18           22           28           39           23           23           32           29           25           20           16	0 0 1 0 2 0 1 2 2 1	3 1 3 3 3 3 1 2 1 2 1	0 0 1 <b>2</b> 0 0 1 0 0 1 0 1	0 0 3 0 2 5 4 1 0 1	38 47 35 29 37 37 33 29 37
Varyland" at Miami" Soston College* at Florida State* Duke* Clemson* at Virginia* Virginia Tech* at NC State* Nake Forest* Nake Forest* Torida State* Torida State* at Duke* "SU (ACC)*	6-15 10-15 7-14 5-14 12-21 11-16 10-15 6-13 11-19 9-13 7-16 5-10 8-21 7-15	0-0 0-0 0-0 0-0 0-0 0-1 0-0 0-0 0-0 0-0	15-16 4-6 12-14 4-9 <b>17-19</b> 3-5 11-12 10-13 11-14 11-14 11-14 10-11 0-0 8-10	3-3-6 4-17-21 5-13-18 5-8-13 1-6-7 1-8-9 3-9-12 1-4-5 4-5-9 4-5-9 7-8-15 1-5-6	2 4 3 2 2 2 1 2 3 3 4	18           22           28           39           23           23           23           22           29           25           20           16           22	0 0 1 0 2 0 1 2 2 1 1 1	3 1 3 2 3 3 3 3 3 1 2 1 1	0 0 1 2 0 0 0 1 0 0 1 0 0	0 0 3 0 2 5 4 1 0 1 1	38 47 35 29 37 37 33 29 37 33
Maryland* t Miami* Boston College* at Florida State* Dike* Diemson* at Vriginia* Arginia Tech* at NC State* Wake Forest* at Boston College* Torida State* at Boston College* Ford AcC)* A. Tech (ACC)*	6-15 10-15 7-14 5-14 12-21 11-16 10-15 6-13 11-19 9-13 7-16 5-10 8-21	0-0 0-0 0-0 0-0 0-0 0-0 0-0 0-0 0-0 0-0	15-16 4-6 12-14 4-9 <b>17-19</b> 3-5 11-12 10-13 11-14 11-14 10-11 0-0	3-3-6 4-17-21 5-13-18 5-8-13 1-6-7 1-8-9 3-9-12 1-8-9 1-4-5 4-5-9 4-5-9 7-8-15	2 4 3 2 2 2 1 2 3 3 3	18           22           28           39           23           23           32           29           25           20           16	0 0 1 0 2 0 1 2 2 1	3 1 3 3 3 3 1 2 1 2 1	0 0 1 <b>2</b> 0 0 1 0 0 1 0 1	0 0 3 0 2 5 4 1 0 1	38 47 35 29 37 37 33 29 37
Vlaryland" at Miami" Boston College" at Florida State" Duke" Clemson" at Virginia" Virginia Tech" virginia Tech" Vake Forest" at NC State" Vake Forest" at NC State" Torida State" at NC State" Torida State" at Duke" "SU (ACC)" Clemson (ACC)" Clemson (ACC)"	6-15 10-15 7-14 5-14 12-21 11-16 10-15 6-13 11-19 9-13 7-16 5-10 8-21 7-15 9-13	0-0 0-0 0-0 0-0 0-0 0-0 0-0 0-0	15-16 4-6 12-14 4-9 <b>17-19</b> 3-5 11-12 10-13 11-14 11-14 10-11 0-0 8-10 8-8 4-5 3-5	3-3-6 4-17-21 5-13-18 5-8-13 1-6-7 1-8-9 3-9-12 1-4-5 4-5-9 4-5-9 7-8-15 1-5-6 4-5-9 2-9-11 3-3-6	2 4 3 2 2 2 1 2 3 3 4 3 4 3 4 0	18           22           28           39           23           32           29           25           20           16           22           26           18           21	0 0 1 0 2 0 1 2 2 1 1 0 0 2 2 1 1 0 0 2 2 1 1 0 2 2 2 1 1 0 2 2 2 1 1 0 2 2 2 2 2 2 2 2 2 2 2 2 2	3 1 3 2 3 3 3 3 3 1 2 1 1 1 3 1	0 0 1 2 0 0 1 0 0 1 0 0 0 2	0 0 3 0 2 5 4 1 0 1 1 2 2 2	38 47 35 29 37 37 33 29 37 33 35 34 26
Varyland" at Miami" Soston College* at Florida State* Duke* Clemson* at Virginia* Virginia Tech* Virginia Tech* At NC State* Nake Forest* at Boston College* Forida State* at Duke* st Duke* st Duke* (ACC)* Clemson (ACC)* USM (NCAA)*	6-15 10-15 7-14 5-14 12- <b>21</b> 11-16 10-15 6-13 11-19 9-13 11-19 9-13 7-16 5-10 8- <b>21</b> 7-16 5-10 8- <b>21</b> 7-14 5-14 5-14 5-14 5-15 10-15 6-13 11-15 5-14 5-14 5-14 10-15 6-13 11-15 5-14 5-14 5-14 10-15 6-13 11-15 5-14 5-14 10-15 6-13 11-15 5-14 5-14 5-14 10-15 6-13 11-19 9-13 7-16 5-10 8-21 7-16 5-10 8-21 7-16 5-10 8-21 7-16 5-10 8-21 7-16 5-10 8-21 7-16 5-10 8-21 7-16 5-10 8-21 7-16 5-10 8-21 7-16 5-10 8-21 7-16 5-10 8-21 7-16 5-10 8-21 7-16 5-10 8-21 7-16 5-10 8-21 7-16 5-10 8-21 7-16 5-10 8-21 7-16 5-10 8-21 7-15 9-13 7-15 7-15 8-21 8-21 7-15 8-21 8-	0-0 0-0 0-0 0-0 0-0 0-0 0-0 0-0 0-0 0-0	15-16 4-6 12-14 4-9 <b>17-19</b> 3-5 11-12 10-13 11-14 11-14 10-11 0-0 8-8 8-8 4-5 3-5 5-7	$\begin{array}{r} 3 - 3 - 6 \\ 4 - 17 - 21 \\ 5 - 13 - 18 \\ 5 - 8 - 13 \\ 1 - 6 - 7 \\ 1 - 8 - 9 \\ 3 - 9 - 12 \\ 1 - 4 - 5 - 9 \\ 4 - 5 - 9 \\ 4 - 5 - 9 \\ 4 - 5 - 9 \\ 1 - 5 - 6 \\ 4 - 5 - 9 \\ 2 - 9 - 11 \\ 3 - 3 - 6 \\ 4 - 6 - 10 \end{array}$	2 4 3 2 2 2 1 2 3 3 4 3 4 0 3	18           22           28           39           23           32           29           25           20           16           22           26           18           21           17	0 0 1 0 2 0 1 2 2 1 1 0 0 2 1 1 0 0 2 1 1 1 0 1 2 2 1 1 0 2 1 1 1 1 1 1 1 1 1 1 1 1 1	3 1 3 2 3 3 3 3 1 2 1 1 1 1 3 1 1	0 0 1 2 0 0 1 0 0 1 0 0 0 0 2 0	0 0 3 0 2 5 4 1 0 1 1 2 2 2 1	38 47 35 29 37 37 33 29 37 33 35 34 26 31
Vlaryland" at Miami" Boston College" at Florida State" Duke" Clemson" at Virginia" Virginia Tech" virginia Tech" Vake Forest" at NC State" Vake Forest" Torida State" at NC State" Torida State" at Duke" "SU (ACC)" Clemson (ACC)" Clemson (ACC)"	6-15 10-15 7-14 5-14 12-21 11-16 10-15 6-13 11-19 9-13 7-16 5-10 8-21 7-15 9-13	0-0 0-0 0-0 0-0 0-0 0-0 0-0 0-0	15-16 4-6 12-14 4-9 <b>17-19</b> 3-5 11-12 10-13 11-14 11-14 10-11 0-0 8-10 8-8 4-5 3-5	3-3-6 4-17-21 5-13-18 5-8-13 1-6-7 1-8-9 3-9-12 1-4-5 4-5-9 4-5-9 7-8-15 1-5-6 4-5-9 2-9-11 3-3-6	2 4 3 2 2 2 1 2 3 3 4 3 4 3 4 0	18           22           28           39           23           32           29           25           20           16           22           26           18           21	0 0 1 0 2 0 1 2 2 1 1 0 0 2 2 1 1 0 0 2 2 1 1 0 2 2 2 1 1 0 2 2 2 1 1 0 2 2 2 2 2 2 2 2 2 2 2 2 2	3 1 3 2 3 3 3 3 3 1 2 1 1 1 3 1	0 0 1 2 0 0 1 0 0 1 0 0 0 2	0 0 3 0 2 5 4 1 0 1 1 2 2 2	38 47 35 29 37 37 33 29 37 33 35 34 26



make more free throws than field goals • Next closest 2,000-point scorer in ACC history is Wake Forest guard Randolph Childress, who made 65 more field goals than free throws • Has attempted 10 or more free throws in a game 44 times and made 10 or more on 25 occasions • Is tied for 23rd in UNC history in free throw percentage (.776).

Is seventh at UNC with 943 rebounds • Needs 225 rebounds to pass Perkins for first at Carolina • Grabbed 10 or more rebounds 37 times (seven times as a freshman, 11 as a sophomore and 19 as a junior) • Has five games with 15 or more rebounds with a career-high 21 at Florida State on 2/3/08.

Has won ACC Player of the Week honors nine times in his career -- tied for fourth-most in ACC history (Jamison and Redick 12, Wake Forest's Tim Duncan 11, Hansbrough and Thompson nine).

a Tar Heel (Byron Sanders started ahead of him on senior night in 2006) • Carolina is 90-18 in those games • Has missed only one practice in three years, the day after he played 47 minutes in a double overtime win over Clemson in 2008 with an infected right toe • UNC is 37-11 in ACC regular-season, 7-1 in ACC Tournament and 8-3 in NCAA Tournament games in his three years.

NCAA Tournament: Has scored 220 points (20.0 per game) and grabbed 99 rebounds (9.0 per game) in 11 NCAA Tournament games • Is 78 for 148 (.527) from the floor and 64 for 85 (.753) from the free throw line • Scored 20 or more points six times and has four double-doubles • Had 26 points and 11 rebounds vs. Georgetown in 2007 East Regional final and 28 points and 13 rebounds against Louisville in 2008 East Regional final.

Has started 107 of 108 games as

### HANSBROUGH'S CAREER HIGHS

Offensive Rebounds: 9 vs. UC Santa
Barbara (11/25/05) & Duke (3/4/07)
Rebounds: 21 at Florida State
(2/3/08)
Assists: 4 vs. Tennessee (11/24/06)
Turnovers: 8 at Maryland (2/2/06)
Blocks: 2 on 11 occasions (latest:
3/21/08 vs. Mount St. Mary's)
Steals: 8 vs. UNC Asheville (12/28/06)
Minutes: 47 vs. Clemson (2/10/08,
2OT)



# PLAYER PROFILES CAROLINABASKETBALL

Tyler Hansbrough 🗭

UNC CAREER	SCORING L	EADERS	
Player	Seasons	Pts	
1. Phil Ford	1974-78	2,290	
2. Tyler Hansbrough	2005-	2,168	
MOST CAREER P	OINTS BY A	CC PLAYI	ERS
Player	School	Seasons	Pts
1. J.J. Redick	Duke	2002-06	2,769
2. Johnny Dawkins	Duke	1982-86	2,556
3. Rodney Monroe	NC State	1987-91	2,551
4. Bryant Stith	Virginia	1988-92	2,516
5. Christian Laettner	Duke	1988-92	2,460
6. Mike Gminski	Duke	1976-80	2,323
7. Jeff Lamp	Virginia	1977-81	2,317
8. David Thompson	NC State	1972-75	2,309
9. Phil Ford	UNC	1974-78	2,290
10. Juan Dixon	Maryland	1997-02	2,269
11. Ralph Sampson	Virginia	1979-83	2,228
12. Matt Harpring	Ga. Tech	1994-98	2,225
13. Randolph Childress	Wake Forest	1990-95	2,208
14. Mark Price	Ga. Tech	1982-86	2,193
15. Tyler Hansbrough	UNC	2005-	2,168

#### MULTIPLE UNANIMOUS FIRST-TEAM ALL-ACC SELECTIONS

#### Three-time

<u>Tyler Hansbrough (UNC), 2006, 2007, 2008</u> David Thompson (NCS) — 1973, 1974, 1975 Art Heyman (Duke) — 1961, 1962, 1963

т	144	<b>^</b>	41	m	6
	••	<u> </u>			

J.J. Redick (Duke) — 2005, 2006
Jason Williams (Duke) — 2001, 2002
Tim Duncan (WF) — 1996, 1997
Danny Ferry (Duke) — 1988, 1989
Len Bias (Maryland) — 1985, 1986
Michael Jordan (UNC) — 1983, 1984
Ralph Sampson (UVa) — 1982, 1983
John Roche (SC) — 1969, 1970
Billy Cunningham (UNC) — 1963, 1964
Len Chappell (WF) — 1961, 1962
Lennie Rosenbluth (UNC) — 1956, 1957
Ronnie Shavlik (NCS) — 1955, 1956
Dickie Hemric (WF) — 1954, 1955

### JUNIOR SEASON (2007-08)

Named National Player of the Year by The Associated Press, USBWA, NABC, The Sporting News, Los Angeles Athletic Club (Wooden Award), Atlanta Tipoff Club (Naismith Award), Sports Illustrated, ESPN.com, CBS/Chevrolet, Commonwealth Club of Kentucky (Rupp Award) and Basketball Times • Is the 11th Tar Heel to earn NPOY honors and second in the last four years under Roy Williams (Sean May by SI in 2005) • By being named NPOY, he will become the eighth Tar Heel to have his jersey retired (not until after his senior season).

Fourth player – with UNC's Lennie Rosenbluth (1957), Duke's Christian Laettner (1992) and



UNC's Antawn Jamison (1998) – to win National Player of the Year, ACC Player of the Year, ACC Tournament MVP, ACC Athlete of the Year and NCAA Regional MVP honors in the same season.

Voted the ACC Male Athlete of the Year (only the third Tar Heel to win the award in the last 24 years).

First-team All-America by The Associated Press, USBWA, NABC, The Sporting News, Wooden, Sports Illustrated, ESPN.com and Fox Sports.com • USBWA district player of the year • NABC All-District selection.

The 11th Tar Heel to win ACC Player of the Year honors (first since Joseph Forte in 2001) • Only the third player to be a unanimous selection for ACC Player of the Year (NC State's David Thompson in 1975 and Wake Forest's Josh Howard in 2003).

Set UNC and tied ACC singleseason record by scoring in double figures in 39 games (previous record was 36 by Montross in 1993 and Jamison in 1998; ACC record is 39 by Hansbrough and Duke's Mark Alarie and Johnny Dawkins in 1985-86) • Scored 882 points, second-most in history in one season by a Tar Heel (Rosenbluth had 895 in 1956-57) • Was second in total points in the NCAA behind Davidson's Stephen Curry (931) • Scored 20 or more points 27 times, including 13 of the last 18 games • Scored 20 or more points in nine consecutive games from Feb. 3 to March 4, the longest such streak by a Tar Heel since Michael Jordan did it nine times in a row in 1983-84 (tied the fifth-longest streak in UNC history) • Grabbed 52 rebounds in a three-game span against Florida State, Duke and Clemson, the most by a Tar Heel since Rusty Clark had 53 in 1968 • One of only three Tar Heels (with Clark and Billy Cunningham) to ever pull down that many rebounds in three straight games • Had 399 rebounds, a single-season UNC record (May had 397 in 2005).

Led the ACC in scoring and rebounding • Was 12th nationally in scoring and 17th in rebounding • First player to lead the ACC in both categories since Tim Duncan and Jamison accomplished it in 1996-97 and 1997-98, respectively • Is the fourth Tar Heel and 10th ACC player to lead the league in scoring and rebounding in the same year (with Pete Brennan in 1957-58, Cunningham in 1963-64 and 1964-65 and Jamison) • Joined Cunningham as the only Tar Heels to ever lead UNC in scoring and rebounding in three consecutive seasons.

Averaged 22.6 points, the highest average by a Tar Heel since Charles Scott in 1970 • First Tar Heel to lead the team in scoring three straight years since Al Wood from 1979-81 (Rosenbluth, Cunningham, Ford, Wood and Hansbrough are the only players to lead UNC in scoring three times) • Averaged 10.2 rebounds per game, becoming the seventh Tar Heel to lead the ACC in rebounding • Became just the third Tar Heel in 30 years - with Jamison in 1997-98 and May in 2004-05 - to average a double-double.

Combined with Wayne Ellington to score the most points ever in one season by a Tar Heel duo (1,529), breaking the record of 1,459 by Jamison and Shammond Williams in 1997-98.

Was second in the ACC in field goal percentage (.540) and ninth in free throw percentage (.806) • Joined BC's Tyrese Rice as the only players in the ACC in the top 10 in both categories • Led the ACC in offensive rebounds (3.9), defensive rebounds (6.4) and was 10th in minutes played (33.0).

Record-setting year from the free throw line • Led the nation in free throws made and attempted •

CAROLINA'S ACC PLAYERS OF THE YEAR
Lennie Rosenbluth: 1957
Pete Brennan: 1958
Lee Shaffer: 1960
Billy Cunningham: 1965
Larry Miller: 1967, 1968
Mitch Kupchak: 1976
Phil Ford: 1978
Michael Jordan: 1984
Antawn Jamison: 1998
Joseph Forte: 2001 (co-winner)
Tyler Hansbrough: 2008

#### MOST DOUBLE-FIGURE SCORING GAMES IN ACC HISTORY (SEASON)

Player D-F scoring g	jms.
Tyler Hansbrough, UNC, 2008	39
Mark Alarie, Duke, 1986	39
Johnny Dawkins, Duke, 1986	39
Elton Brand, Duke, 1999	38
Christian Laettner, Duke, 1991	37
Eric Montross, UNC, 1993	36
Antawn Jamison, UNC, 1993	36
Juan Dixon, Md., 2002	36
Len Bias, Md., 1985	36



Converted 304 of 377 from the line • The 304 made free throws are the most in ACC history and sixth-most in NCAA history • Wake Forest's Dickie Hemric held the previous ACC record with 302 in 1954-55; Rosenbluth held the previous UNC record with 285 in 1956-57.

The 377 attempts broke Rosenbluth's UNC record (376 in 1956-57), are the third-most in ACC and 10th-most in NCAA history • Attempted 262 more free throws than any other Tar Heel, 155 more than Virginia's Sean Singletary and 74 more than UTEP's Stefon Jackson (who were second in the ACC and NCAA, respectively) • Made 115 more than Singletary and 79 more than Indiana's Eric Gordon (who were second in the ACC and NCAA, respectively).

Second on the team with eight defensive player of the game awards • Led the team with 59 steals and in charges drawn with 42.

Eight-time ACC Player of the Week (four times in non-conference play and four times during the ACC portion of the schedule) • That set a single-season record for the most ACC Player-of-the-Week honors won in a season (since the award began in 1969-70) • Previous record was seven by Jamison in 1997-98 and Duke's JJ Redick in 2005-06.

Averaged 23.7 points and 11.5 rebounds in 16 ACC games • Averaged 21.7 points and 11.8 boards in 13 road wins • Scored 20 or more points in 27 games and 25 or more 16 times • Attempted 10-plus free throws in 21 games • Las Vegas MVP award was his first tournament MVP honor as a Tar Heel • Led the ACC in 30-point games (three), 20-point games (27), 10-rebound games (19), 20-point/10-rebound games (10) and double-doubles (19) • Averaged 28 points and 12.1 rebounds in the seven games in February that UNC played without Ty Lawson • Scored 385 points in 16 games at home, the most points by any Tar Heel in one season in Smith Center history (previous record was 350 by Rashad McCants in 2002-03) • Averaged 24.1 points at the Smith Center, breaking the former record of 22.2 by Jamison in 1997-98.

**2008** ACC Tournament: Selected Most Valuable Player after leading Carolina to its 17th Tournament title • Became the 17th ACC player and fourth Tar Heel to win ACC Player of the Year and Tournament MVP honors in the same year • Led UNC with 22.0 points and 8.7 rebounds per game • Shot 51.0 percent from the floor and 87 percent from the floor and 87 percent from the free throw line • Had 22 points and six boards vs. Florida State, 26 points, nine

rebounds against Virginia Tech and 18 points, 11 rebounds in the title game win over Clemson • Hit the game-winning shot against the Hokies with 0.8 seconds to play to give the Tar Heels a 68-66 win • Picked up an offensive rebound and sank a 15-footer from the right baseline for the win • Was the 11th time in 12 games he scored 20 or more points.

2008 NCAA Tournament: Had 17 points and nine rebounds in 2008 Final Four vs. Kansas • Most Outstanding Player of the 2008 NCAA East Regional • Scored 28 points and had 13 rebounds in a memorable performance against Louisville in the regional championship • Scored 20 of UNC's 39 second-half points • Made 12 of 17 shots from the floor, including 8 of 9 in the second half • At one point late in the game, he scored 10 straight UNC points and 14 of 19 • Carolina led 56-55 with 11:44 to play when he began that scoring run • Clinched the victory with a pair of 17-foot jump shots with 2:30 and 1:35 to play, respectively • Had 18 points (16 in the second half) and nine boards in Sweet 16 win over Washington State • Had 21 points, six rebounds, two assists, two blocks and two steals against Mount St. Mary's.

### 2007-08 GAME HIGHLIGHTS

**November:** Scored 25 or more points in three straight games against Iona (27), South Carolina State (26) and Old Dominion (27) and 21 against BYU to earn MVP honors at the Las Vegas Invitational • Was outstanding defensively at Ohio State, limiting Buckeye center Kosta Koufos to 1 for 10 shooting from the floor.

**December:** Averaged 22.9 points and 10.3 rebounds in seven December games and finished off a streak of five consecutive doubledoubles • That included 29 points and 10 rebounds at Penn, 20 points and 11 rebounds at Rutgers (also held Rutgers' leading scorer to nearly seven points below his average), 27 points and 11 boards against Nicholls and 23 points, 11 rebounds vs. Valparaiso • Suffered a mild concussion at Rutgers

when he fell backward into the basket support while trying to draw a charge.

January: Had 23 points and a memorable drive and slam dunk over 7-foot-7 center Kenny George in win over UNC Asheville • Took a physical pounding but led all scorers and rebounders with 27 and 11 in the win at Georgia Tech · Finished the game with two loose teeth, a cut above his lip and inside his mouth and a scratch across the side of his face • Scored 35 points in win at Miami • Made a thencareer-best 15 free throws (in 16 attempts) • Scored 27 of UNC's 51 points in the second half • The 35 points mark his career-high in an away game.

February: First collegiate 20-20 game with 22 points and 21 rebounds in overtime win at Florida State • Scored 19 of his 22 in the second half and OT, including eight in overtime • Broke Rosenbluth's 51-year-old school record for career made free throws when he made one with 16:37 to play in regulation • Led all players with 28 points and 18 rebounds and was UNC's defensive player of the game in the loss to Duke • Led all players with 39 points and 13 rebounds in double OT win over Clemson • The 39 points were his second-most ever and the secondmost by any player in Smith Center history • Made a career-high 17 free throws, most ever in a game in the Smith Center • Tied his career high with 19 free throw attempts • Became UNC's all-time leader in free throw attempts . Scored four points in the last 2:36 of regulation, six of UNC's eight points in the first OT and seven of UNC's 13 points in the second OT • Hit a jumper from the free throw line to give Carolina a 92-90 lead, then stole the ball at midcourt, out-raced his opponent to the ball, dove on it and was fouled • Made both free throws for a 94-90 lead • Scored 17 of his 23 points at Virginia in the first half on a dazzling display of jump shots, jump hooks and turnaround jumpers • Tossed in a jump hook with 22 seconds to play to give UNC a 75-71 lead • Won defensive player of the game honors for the second straight contest

## PLAYER PROFILES CAROLINA BASKETBALL

Played 35 minutes despite a painfully infected big toe on his right foot • Was unable to practice the day before the game - the first time he missed a practice in three years as a Tar Heel • Led all players in scoring (23) and rebounds (nine), added two assists and two steals and was UNC's defensive player of the game in 92-53 win over Virginia Tech • Dominated on both ends of the floor in the win at NC State • Led all players with 32 points, 12 rebounds and a season-high five steals • Three-point play tied the game at 31 with 41 seconds left in the first half, then scored 10 of UNC's first 16 points in the second half to give UNC a 12-point lead • Was the third time in five games he scored 30 or more points • Led all scorers with 29 points, added five rebounds and four steals, and was the defensive player of the game against Wake Forest.

March: Had 25 points and nine rebounds at Boston College, his third straight game with 25 or more points • Scored 20 points (ninth straight game with 20 or more) in home win over Florida State • Scored 16 points and grabbed 15 rebounds and scored game-winning basket in win at Duke • Offensive rebound and basket with 2:09 to play gave UNC a 70-68 lead • Tied his career high with 21 field goal attempts (it was his third straight game vs. Duke with 15 or more rebounds).

### SOPHOMORE SEASON (2006-07)

All-Consensus first-team (NABC, America USBWA, Sporting News), UNC's first since Forte in 2001 • The 14th Tar Heel to earn consensus honors and the fifth to do so as a sophomore (Jordan, J.R. Reid, Jerry Stackhouse and Forte) • Also earned second-team All-America honors from the Associated Press, ESPN.com and Basketball Times • Voted UNC's Most Valuable Player • Unanimous first-team All-ACC selection for the second consecutive year • Third in voting for ACC Player of the Year honors, but the only ACC player to earn first-team All-America honors.

Led UNC and was fourth in the ACC in scoring at 18.4 points per game • Averaged 19.8 points in regular season ACC play • Averaged 21.3 points and 8.5 rebounds in



four NCAA Tournament games • His 33 points against Michigan State equaled the single-game scoring high in the 2007 NCAA Tournament • Averaged 19.7 points and 9.3 rebounds in seven losses • UNC's defensive player of the game six times • Scored in double figures in 33 games and scored 20 or more points 17 times • Led the team and was second in the ACC in rebounds (7.9 per game) • Grabbed double figures in rebounds 11 times (had 13 or more seven times) • Was sixth in the ACC in field goal percentage and ninth in free throw percentage • One of three players (with Florida State's Al Thornton and BC's Jared Dudley) to rank in the Top 10 in both field goal and free throw accuracy • Was second

on the team in steals with 41 • Attempted 10 or more free throws 14 times • Made 24 consecutive free throws from Jan. 31 to Feb. 10 • Made 242 free throws and attempted 315 free throws, then the second-highest single-season marks in Carolina history.

### 2006-07 GAME HIGHLIGHTS

**November:** Had 29 points in the opener against Sacred Heart • Named to All-NIT Tournament Team • Had an outstanding, 21-point, 14-rebound performance in win over Ohio State, then the No. 1-ranked team in the coaches' poll.

**December:** Returned home to Missouri and had 15 points and 13

### **NEW YEAR, NEW CHAINS** Hansbrough's workouts are designed for his game.

by Adam Lucas, TarHeelBlue.com



Opponents have bumped Tyler Hansbrough. They've pushed him. Occasionally, they've forearmed him. But only Carolina strength and conditioning coach

Jonas Sahratian has been able to do what most every Tar Heel opponent has wanted to do: put Hansbrough in chains. Big, heavy chains.

Expect the ACC league office to have to issue a ruling on the legality of chaining up a player—it's easy to picture this idea having great popularity in Durham, Winston-Salem, Raleigh, or

numerous other conference outposts—after Hansbrough incorporated them into many of his summer workouts. "The idea was to add some resistance," Hansbrough said. "Doing squats

"The idea was to add some resistance," Hansbrough said. "Doing squats with chains makes it tougher."

It figures. Most people get enough of a workout going to the gym and using the basic machines. Hansbrough has to add raw metal to the equation.

A couple of years ago, that might have been a jaw-dropping story. Now it's more likely to elicit a shrug from Tar Heel fans—and Hansbrough's teammates—who have already seen a little bit of everything over the past three years. Lifting weights with chains? That's nice, but is it better than pushing trucks around the Smith Center parking lot, as Hansbrough did a couple summers ago? Is it better than sprinting the length of the floor and diving on a rolling basketball to secure a home win over Clemson, as Hansbrough did last season (by the way, he also scored 39 points and grabbed 13 rebounds in that game)?

It's hard to say. At this point, the amount of Hansbrough legends circulating around Chapel Hill is outnumbered only by the amount of trophies he's accumulated in his three seasons as a Tar Heel.


He's already qualified to have his jersey retired. He's been a part of two ACC Tournament championships and a Final Four berth. He spent part of his spring traveling around the country to pick up his latest national player of the year award—he won all the major ones.

Typical of Hansbrough, he never paused to consider those awards as a group. In fact, the first time he was in the same room with all his hardware came this summer, when he posed for a picture with all the trophies.

"It was kind of overwhelming," he said. "It was the first time I'd looked at them all together. It doesn't really hit you at the time that you're winning those things. It was nice, for that day. But now it's a new year."

A new year, with new challenges. And, of course, new chains.

TarHeelBlue.com



rebounds in win over Saint Louis.

**January:** Had 25 points and 13 rebounds in an 84-58 win over Florida State • Dominated the paint with 24 points and six rebounds in win over Georgia Tech • Made 14 of 15 from the free throw line • Posted his sixth double-double of the year with 22 points and 13 boards against Miami.

**February:** Led all scorers with 24 points and scored his 1,000 career point on a dunk at NC State • Hit four free throws in the last 31 seconds to help clinch the win at Duke • Led Carolina with 22 points and eight boards and was UNC's defensive player of the game in home loss to Virginia Tech • Had 20 points and seven rebounds in win over NC State.

**March:** Led all players with 26 points and a then career-high 17 rebounds in 86-72 win over Duke • Matched his career-best with nine offensive rebounds • Scored 18 points in the second half • Threepoint play with 12:08 to play ignited a 14-2 Tar Heel run • Left the game after being injured on a flagrant foul with 14.5 seconds to play that resulted in a non-displaced nasal

fracture • Also suffered an injury to his mouth in an earlier collision that resulted in a root canal after the season.

**2007** ACC Tournament: Played with protective mask and averaged 10.0 points and 6.7 rebounds • Had 13 rebounds and was UNC's defensive player of the game in semifinal win vs. Boston College • Set an ACC Tournament championship game record for best free throw percentage when he made 11 for 11 from the line against NC State.

NCAA 1st/2nd Rounds: Scored a season-high 33 points in second round vs. Michigan State • Most points by a Tar Heel in the NCAA Tournament since Al Wood scored 39 vs. Virginia in the 1981 Final Four • It was the first 30-point game by a Tar Heel in NCAA play since Shammond Williams had 32 vs. UNC Charlotte in 1998 • Made 10 of 17 from the floor and 13 of 17 from the line • Discarded the protective mask early in the first half of the MSU game • Had 21 points and 10 boards against Eastern Kentucky.

NCAA East Regional: Named

to NCAA All-East Regional Team • Had 26 points and 11 rebounds in the season-ending loss to Georgetown • Made 14 of 16 from the free throw line • The 14 free throws tied UNC's NCAA Tournament record • Made just one field goal and had a season-low five points in Sweet 16 win over USC.

### FRESHMAN SEASON (2005-06)

Only player in ACC history to earn first-team All-America honors as a freshman • First-team All-America by The Sporting News and Rupp and third-team All-America by the Associated Press, NABC and Basketball Times • Only the third ACC freshman to earn AP All-America honors (any team), joining Kenny Anderson and Stephon Marbury of Georgia Tech • USBWA, ESPN.com, The Sporting News and Basketball Times National Freshman of the Year • ACC Rookie of the Year (unanimous) • The first freshman in ACC history to earn unanimous first-team All-ACC honors • Sixth player to earn first-team All-ACC honors as a freshman (Clemson's Skip Wise in 1975, Anderson in 1990, Maryland's Joe Smith in 1994, Marbury in 1996 and Jamison in 1996) • Had the fourth-highest scoring average by a freshman in ACC history (highest by a Tar Heel) at 18.9 per game • Second in the ACC in scoring behind Redick · Only one freshman ever finished as high in ACC scoring (Georgia Tech's Mark Price led the league in 1982-83) • Carolina's seventh ACC Rookie of the Year • NABC and USBWA All-District selection Led the ACC in offensive rebounds (3.58 per game), was second in scoring (18.9), fifth in field goal percentage (.570) and sixth in rebounding (7.8) • Led Carolina in scoring, field goal percentage, rebounding, steals (38) and trips to the free throw line (187 of 253, 73.9 percent) • First UNC post player to lead in steals since Scott Williams in 1987-88 • First Tar Heel freshman to lead the team in scoring and rebounding • First Tar Heel and seventh ACC player to lead his team in scoring, rebounding, field goal percentage and steals in the same season.

Made 21 straight free throws in one stretch • Shot Smith Center record 14 for 14 from the line against NC State and 13 for 14 vs. Miami • His 187 free throws made and 253 attempts are UNC freshman records • The previous marks were 152 made by Perkins in 1980-81 and 205 attempts by Perkins and Jerry Stackhouse.

**TYLER HANSBROUGH** 

Scored in double figures 30 times and scored 20 or more in 14 games (and 25 or more five times) • Averaged 20.4 points and 7.6 rebounds and shot 56.2 percent from the floor and 78.7 percent from the line in ACC games.

Won ACC Freshman-of-the-Week honors 10 times, tying Anderson's ACC record set in 1989-90 • Previous UNC record was six by Perkins.

Carolina's defensive player of the game five times • Named Co-ACC Player of the Week after Virginia and Duke wins, the first freshman to win ACC Player of the Week honors in the regular season since Jamison in 1996.

### 2005-06 GAME HIGHLIGHTS

**November:** Posted his first double-double with 15 points and 11 rebounds versus UC Santa Barbara • Had nine offensive rebounds against UCSB.

**December:** Had eight steals against UNC Asheville • That tied the Smith Center record and equaled the second-most in any game ever by a Tar Heel • Only the third Tar Heel to have at least eight steals in a game (Derrick Phelps and Dudley Bradley).

January: Scored a game-high 20 points in 82-69 win over NC State • Went 14 for 14 from the free throw line, the best performance by a Tar Heel in a game since Phil Ford went 16 for 16 at NC State on Feb. 24, 1976 • Dunk with 2:32 to play broke a 69-all tie and began a 13-0 UNC run to end the game • Led all scorers on both teams with 20 points and grabbed nine rebounds in win at Virginia Tech • Scored a key basket with 1:08 to play, then made two free throws with nine seconds to play to seal the win • Led all players with 21

# PLAYER PROFILESCAROLINABASKETBALL

background: Grant Halverson



points and 11 rebounds in win over Arizona.

February: Led all scorers with 25 points on 11 of 17 shooting from the floor in 80-70 win at Miami • Set ACC single-game freshman record, UNC freshman record and Smith Center record with 40 points in win over Georgia Tech • Scored 23 in the first half and 17 in the second as UNC rallied from a 20-point deficit to win, 82-75 • Broke ACC freshman record of 38 points by Skip Wise of Clemson in 1974 • Most points by a Tar Heel at home since Charles Scott had 43 against Wake Forest in 1970 • Tied his own Smith Center record for free throws made (14) and set arena record for attempts (19) in a game • Scored 15 of Carolina's 20 points in an 11-minute span midway through the second half in which the Tar Heels went from eight points behind to one point ahead.

**March:** Led all scorers with 27 points, 19 of which came in the second half, and had 10 rebounds in 83-76 win at top-ranked Duke

• Three-pointer with two seconds left on the shot clock gave UNC a 75-64 lead with 3:18 to play • First-team All-ACC Tournament selection • Averaged 20.0 points and 9.5 rebounds in two games • Scored 23 in semifinals vs. Boston College • Was his 13th 20-point game, a UNC freshman record • Led all scorers with 24 points in 69-65 NCAA first round win over Murray State • Broke a 65-all tie with a baseline jump hook with 42 seconds to play • Held to 10 points in the season-ending loss to George Mason • Only game the entire year in which he did not attempt a free throw.

### PREP/PERSONAL

Led Poplar Bluff High School to back-to-back state championships • Coached by John David Patillo • Scored more than 2,500 career points • Had 29 points, 16 rebounds and two blocks in 72-56 win over Vashon High in state Class 5 championship game (ended Vashon's 60-game win streak) • Averaged 28.2 points and 13.4 rebounds as a senior • Season high of 44 points • Averaged 26 points in six playoff games • Gatorade Player of the Year in Missouri • McDonald's and Parade All-America • Had 15 points and eight rebounds in the McDonald's All-America game • Had 24 points and nine rebounds and was named co-MVP of the Jordan Classic • High School retired his number 50 • Scored 31 points in 106-98 USA win over the World Select Team in the Nike Hoop Summit in Memphis, tying the USA record for points in the game • Born Andrew Tyler Hansbrough on November 3, 1985 • Son of Gene and Tami Hansbrough • Majoring in communication studies.

### GET TO KNOW TYLER

Hobby: Golf	Favorite former Carolina basketball player:
Favorite video game: Mario Kart	Wes Miller
Favorite food: Sushi	This summer I worked on this part of my
Favorite TV shows: So You Think You Can	game: Jump shot
Dance and Hogan Knows Best	Talents I have outside of basketball: Ping
Favorite movie: The Dark Knight	Pong and golf
Favorite musical performer: Chris Brown	Non-basketball skill (or activity) I wish I
f I could spend three hours doing	could do better: Dancing
anything, it would be: Playing golf with my amily	Person or people in history I'd most like to meet: Abraham Lincoln
My best friend on another college team:	Person I admire the most and why: My
Ben Hansbrough (Notre Dame)	grandpa for how successful he is and the
f I could play another sport at Carolina, it	advice he gives me
would be: Football	The best advice I ever received (and who
chose my jersey number because: It was	told me that): "Hard work pays off" -My dad
my brother's old number	My most prized possession is: My truck
The best player I've ever guarded: Marvin	Post-school ambitions: Being successful
Williams	and having a happy life
My greatest sports moment: Going	My SportsCenter dream highlight would
to the Final Four and winning two state	be: Winning the NCAA tournament
championships in high school	The best thing about going to school at
pretended to be (this player) as a kid:	Carolina is: The campus
Vichael Jordan	The best part about being a Tar Heel
Favorite NBA player: Steve Nash	basketball player is: Being part of a tradition
Favorite NBA team: Phoenix Suns	The best thing about Coach Williams is:
1 (33)	His work ethic
THE CA. SHI	







senior
 asheville, n.c.
 t.c. roberson hs

### NOTING MOODY

In his second year with the Tar Heels after playing two seasons with the UNC junior varsity program • Played in 17 games in 2007-08 • Scored five points, grabbed nine rebounds, had two assists and three steals • Made his Tar Heel debut against Iona • Scored his first point from the free throw line against South Carolina State • Had one field goal in the home win over NC State • Saw action in three NCAA Tournament games • Hit two free throws against Mount St. Mary's in the NCAA opening round.

#### PREP/PERSONAL

Born Patrick William Moody on Oct. 29, 1986, in Washington, D.C. • Three-year starter at T.C. Roberson High School in Asheville for coach Rich Sizemore • Two-time team captain and all-conference selection • Led Roberson to three conference tournament titles and two regularseason first-place finishes • National Honor Society member • Graduated No. 6 in his class with a 4.6 grade point average • His brother, Christian, played basketball at the University of

### GET TO KNOW PATRICK

Hobbies: Music, movies, golf, camping, hiking, canoeing Favorite food: Mom's spaghetti Favorite TV shows: Arrested Development, The Office Nobody can believe I watch: The Bachelor Favorite musical performers: Coldplay, Hootie and the Blowfish, Chicago, REM, Kanye West, The Police My best friend on another college team:

Garrett Kelly (Loyola, Md.) If I could play another sport at Carolina, it

would be: Lacrosse I chose my jersey number because: It was Coach Jerod Haase's number The best player I've ever guarded: Christiar

The best player I've ever guarded: Christian Moody My greatest sports moment: Playing in the

NCAA Tournament Talent(s) I have outside of basketball:

Juggling and ping-pong Non-basketball skill (or activity) I wish I

could do better: Playing the guitar People I admire the most and why: My parents, because they set such great

examples for how to live

YEAR

2007-08

GP-GS

17-0


My most prized possession is: My family Post-school ambition: Medical school Kansas, where he played one season for Coach Roy Williams • Son of Mark and Mary Moody • Majoring in biology.



THE MOODY FILE
Full Name:
Patrick William Moody
Born:
Oct. 29, 1986, in Washington, D.C.
Parents:
Mark & Mary Moody
Prep Coach:
Rich Sizemore
Major:
Biology

### MOODY'S CAREER HIGHS

Points: 2 vs. NC State (Jan. 12, 2008) and Mount St. Mary's (March 21, 2008) Rebounds: 2 vs. Penn (Dec. 4, 2007) Assists: 1 vs. Iona (Nov. 18, 2007) and UC Santa Barbara (Dec. 22, 2007)





## PLAYER PROFILES CAROLINABASKETBALL

### NOTING TANNER

In his second season with the varsity after two years on the UNC junior varsity squad • Played in 18 games last year and scored 15 points • Was 5 for 13 from the floor with all but one attempt coming from three-point range • Made his Tar Heel debut against Iona and hit a three-pointer • Also made threes against South Carolina State, Nevada, NC State and Mount St. Mary's • Saw action in four NCAA Tournament games including the Final Four.

### PREP/PERSONAL

Born Johnnie Bryson Tanner IV on May 2, 1987, in Louisville, Ky. • Majoring in business administration • Attended three different high schools • Spent his freshman year in Fayetteville, Ga., his sophomore year in Lampasas, Texas, and his last two years at West Henderson High School in Hendersonville, N.C. • Lettered all four years • Averaged 17 points per game • Team captain, all-area and allconference selection in both his junior and senior years • National Honor Society member • Graduated No. 4 in his class • His brother, Ford, played

### GET TO KNOW J.B.

Favorite foods: Hamburgers, peach ice cream, cheesecake Nobody can believe I watch: The Bachelor e movie: Hoosiers My best friend on another college team: Mike McKee (UNC baseball) chose my jersey number because?: It was ny size and Dewey Burke wore it. I did this for fun this summer: Water-skiled Talent I have outside of basketball: Shag dancing The best advice I ever received (and who told me that): "Chase after your hopes and dreams with an overflowing attitude of love. Just do what you feel God wants you to do and things will work out." – My father Post-school ambitions: College coaching My SportsCenter dream highlight would be: Hitting 10 three-pointers in the national championship game, which we win. The best part about being a Tar Heel basketball player is: Playing in the Dean Dome in front of 22,000 Carolina fans. The best thing about Coach Williams is: He is always right.

on the UNC junior varsity in 2007-08 • Son of J. and Janice Tanner. Jeffrey Camarati



 THE TANNER FILE

 Full Name:

 Johnnie Bryson Tanner IV

 Born:

 May 2, 1987, in Louisville, Ky.

 Parents:

 J. & Janice Tanner

 Prep Coach:

 Rick Wood

 Major:

 Business Administration

senior • hendersonville, n.c. • west henderson h

### TANNER'S CAREER HIGHS

Points: 3 on five occasions, most recently vs. Mount St. Mary's (March 21, 2008) Rebounds: 1 vs. Rutgers (Dec. 16, 2008) and at Boston College (March 1, 2008)

<image>



						TANNER	S CAR	EER STAT	ristics	;									
YEAR	GP-GS	MIN	AVG	FGM-A	РСТ	3FGM-A	PCT	FTM-A	PCT	OFF	DEF	REB	AVG	Α	то	в	S	PTS	AVG
2007-08	18-0	29	1.6	5-13	38.5	5-12	41.7	0-0	—	1	1	2	0.1	0	1	0	1	15	0.8

Tar HeelBlue.con







JACK WOOTEN

ac

### WOOTEN'S CAREER HIGHS

Points: 5 vs. Mount St. Mary's (March 21, 2008) Field Goals: 2 vs. Mount St. Mary's (March 21, 2008) Three-Pointers: 1 vs. Mount St. Mary's (March 21, 2008) Rebounds: 2 vs. UC Santa Barbara (Dec. 22, 2007) Assists: 1 on three occasions, most recently vs. Arkansas (March 23, 2008)

### **NOTING WOOTEN**

In his second season with the Tar Heels after playing two years on Carolina's junior varsity team • Played in 18 games last year • Scored five points and had six rebounds • Scored all five of his points in the NCAA Tournament first round win over Mount St. Mary's • Made a pair of field goals, including a threepointer from the corner in that game • Made his Tar Heel debut against Iona · Had two rebounds against UC Santa Barbara.

#### **PREP/PERSONAL**

Born John Monroe Wooten on June 2, 1987, in Durham • Majoring in political science • Earned eight varsity letters in basketball, soccer and track at Walter M. Williams High School in Burlington • Captain in basketball and soccer • Earned all-conference and was team MVP in basketball as a senior • Three-time all-conference, two-time all-region center midfielder in soccer • Two-time city-county champion in the 400 meters • Student body president • National Honor Society member • Graduated No. 2 in his class • Member of English, Latin and math honor societies • Nephew of former Tar Heel basketball player and former Charlotte mayor Richard Vinroot • Son of Karen and Ed Wooten • Majoring in political science.

Jeffrey Camarati





Favorite food: Mom's pineapple casserole
Favorite TV shows: Arrested Development,
Jeopardy, Curb Your Enthusiasm
Nobody can believe I watch: Project
Runway
Favorite movie: The Shawshank
Redemption
If I could spend three hours doing
anything, it would be: Playing Taboo with
my family
I chose my jersey number because: I model
my game after Rasheed Wallace.
The best player I've ever guarded: Barack
Obama
My greatest sports moment: Making the
Carolina basketball team
I pretended to be (this player) as a kid: Rob Wooten (my brother)
I did this for fun this summer: Mission trip
at a sports camp in Kenya Talent I have outside of basketball: Trivia
Person or people I admire the most and
why: My parents, for their faith
My most prized possession is: Family
Post-school ambitions: Law school or
coaching
coaching



						WOOTEN	'S CAR	EER STA	<b>FISTIC</b>	5									
YEAR	GP-GS	MIN	AVG	FGM-A	РСТ	3FGM-A	РСТ	FTM-A	РСТ	OFF	DEF	REB	AVG	Α	то	в	S	PTS	AVG
2007-08	18-0	33	1.8	2-7	28.6	1-5	20.0	0-0	—	2	4	6	0.3	3	0	1	0	5	0.3





# PLAYER PROFILESCAROLINABASKETBALL



### **NOTING CAMPBELL**

Junior guard is in his third year in the program • Transferred to UNC after playing a year at UNC Greensboro • Played in 19 games in 2007-08, including four in the NCAA Tournament • Scored eight points and had seven assists • Made his Tar Heel debut against Iona • Scored his first points against UC Santa Barbara • Made a three-pointer vs. Nevada • Added a three-pointer in the NCAA second round win over Arkansas • Had a season-high three assists in the NCAA win vs. Mount St. Mary's.

### AT UNC GREENSBORO (2005-06)


Played in nine games, averaging 1.9 points and 0.4 rebounds per contest • Made 5 of 8 field goal attempts and 3 of 6 three-pointers.

### PREP/PERSONAL

Graduated from Ravenscroft High School as its all-time assists and steals leader and finished second all-time in scoring • Two-year starter at point

### GET TO KNOW MARC

Hobbies: Going to the beach, playing with my
dog, sleeping, hanging out with friends
Favorite food: My BBQ Chicken
Favorite TV shows: Entourage, Burn Notice,
The Hills, Buzzin'
Favorite musical performers: Linkin Park,
Jay-Z, Down Jones and FeyTality, and T.I.
My best friend on another college team:
Monty Sanders (Elon)
Favorite former Carolina basketball
players: Donald Williams and Hubert Davis
I did this for fun this summer: Went to
the beach and a Yankees game with Danny
Green
Talent I have outside of basketball:
Cooking
Non-basketball skill I wish I could do
better: Not snore in my sleep
People I admire the most and why: My
parents because of their guidance.
The best advice I ever received: "Be true to
you" – Marcus Ginyard
Post-school ambitions: Coach basketball
The best thing about Coach Williams is:
His honesty



guard • TISAC Conference Player of the Year as a senior • Twice earned all-conference and all-state honors • Averaged 21.7 ppg as a junior and 17.8 ppg as a senior • Compiled 1,628 points and 628 assists in his career • Team won three conference titles during his Ravenscroft career and was the NCSIAA state runnerup in 2003 and 2005 • Born Marc G. Campbell on July 16, 1986, in Raleigh, N.C. • Son of Greg and Anne Marie Campbell • His father lettered at Carolina during the 1965-66 season, appearing in 15 games and scoring 12 points • Majoring in communication studies.



### CAMPBELL'S CAREER HIGHS

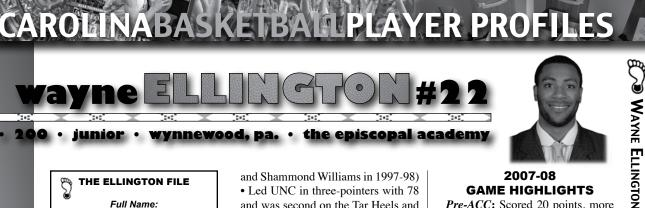
Points: 3 vs. Nevada (Dec. 27, 2007) and Arkansas (March 23, 2008) Rebounds: 1 on three occasions, most recently vs. Valparaiso (Dec. 30, 2007) Assists: 3 vs. Mount St. Mary's (March 21, 2008)



						CAMPBEL	L'S CA	REER STA	TISTI	cs									
YEAR	GP-GS	MIN	AVG	FGM-A	PCT	3FGM-A	PCT	FTM-A	PCT	OFF	DEF	REB	AVG	Α	то	в	S	PTS	AVG
2005-06*	9-0	59	6.6	5-8	62.5	3-6	50.0	4-6	66.7	0	4	4	0.4	6	10	0	4	17	1.9
2007-08	19-0	35	1.8	3-10	30.0	2-6	33.3	0-0	_	0	3	3	0.2	7	8	0	3	8	0.4
TOTALS	28-0	94	3.4	8-18	44.4	5-12	41.7	4-6	66.7	0	7	7	0.3	13	18	0	7	25	0.9
*2005-06	at UNC Gree	ensboro																	







junior • wynnewood, pa. • the episcopal academy



### THE ELLINGTON FILE Full Name: Wayne Robert Ellington Born: Nov. 29, 1987, in Philadelphia, Pa. Parents: Wayne & Elaine Ellington Prep Coach: Dan Dougherty Major: Communication Studies

### **CAREER NOTES**

Went past the 1,000-point mark with 24-point effort vs. Clemson in ACC championship game • Enters the season having scored 1,092 points, an average of 14.2 points a game • Became the 60th Tar Heel to score 1,000 career points, an NCAA record • Now 53rd at UNC in scoring • Shooting 83.0 percent from the free throw line (146 for 176) • Is ninth all-time at Carolina in free throw percentage • Has made at least one three-pointer in 66 games, two or more 45 times and three or more 22 times • Has averaged 16.8 points and shot 53.7 percent from the floor in six ACC Tournament games, all UNC victories.

Made himself eligible for the 2008 NBA Draft but did not sign with an agent and chose to return to school on June 16, retaining his collegiate eligibility.

### SOPHOMORE SEASON (2007-08)

Scored 647 points, the 16th highest single-season total in UNC history • Second-team All-ACC selection (the eighth-leading vote-getter) • USBWA all-district selection • Two-time ACC Player of the Week selection (after Ohio State/Kentucky games and Kent State/Clemson games) • Combined with Tyler Hansbrough to score 1,529 points, the highest scoring duo in Carolina single-season history (previous mark was 1,459 by Antawn Jamison and Shammond Williams in 1997-98) • Led UNC in three-pointers with 78 and was second on the Tar Heels and seventh in the ACC in scoring at 16.6 points per game • Scored 20 or more points nine times, including 36 at Clemson, 28 vs. Clemson in double-OT home win and 24 vs. Clemson in ACC championship game • Averaged 29.3 points in three games against the Tigers • Made 36 of 84 (.429) from beyond the arc in the last 16 contests · Made three or more three-pointers 14 times • Sixth in the ACC in field goal percentage (.467) • Scored in double figures 34 times, second-most on the team . Second on the team in field goal attempts with 507 (13.0 per game) • Averaged 17.2 points on the road.

### 2007-08 **GAME HIGHLIGHTS**

Pre-ACC: Scored 20 points, more than any game as a freshman, in the season-opening win at Davidson, including eight of UNC's 12 points in a stretch late in the second half in which the Tar Heels rallied from three points behind to take the lead for good • Scored 19 points, 14 in the first half, and made three 3FG in the win over South Carolina State • Scored 11 of his 17 points in the second half in the win over Old Dominion • Hit three second-half three-pointers as UNC outscored the Monarchs 56-43 after the break • Selected to the Las Vegas Invitational All-Tournament Team after scoring 15 points in the championship game win over BYU • Had nine second-half points, including a game-breaking three-pointer from



								REER ST	A I I S I I	CS									
YEAR GP	P-GS	MIN	AVG	FGM-A	PCT	3FGM-A	PCT	FTM-A	PCT	OFF	DEF	REB	AVG	Α	то	в	S	PTS	AVG
2006-07 38	38-37	909	23.9	164-379	43.3	66-178	37.1	51-61	83.6	28	81	109	2.9	79	47	1	29	445	11.7
2007-08 39	39-38	1214	31.1	237-507	46.7	78-195	40.0	95-115	82.6	41	133	174	4.5	78	66	7	44	647	16.6
TOTALS 77	77-75	2123	27.6	401-886	45.3	144-373	38.6	146-176	83.0	69	214	283	3.7	157	113	8	73	1092	14.2

# PLAYER PROFILESCAROTINABASKETBALL

Wayne Ellington 🕰

beyond the pro line with 2:33 to play that gave UNC a 67-61 lead • Led all scorers with 23 points at Ohio State • Long three-pointer as the shot clock expired with 3:28 to play gave UNC a nine-point lead • Grabbed a career-high eight rebounds • Had 18 points and two assists in win at Kentucky • Returned to Philadelphia for his "home" game and had 13 points, two assists and two steals in the win over Penn at the Palestra • Had 17 points and five rebounds and was UNC's defensive player of the game against UC Santa Barbara.

January: Nailed the game-winning three-pointer with 0.4 seconds left in overtime to cap a career-high 36 points and give Carolina a 90-88 come-from-behind win at Clemson • Scored 20 points in the second half and seven of UNC's nine points in overtime • Was 11 for 19 from the floor, 5 of 8 from three-point and 9 for 9 from the line • Most points by a Tar Heel guard since Joseph Forte had 38 against Tulsa on Nov 11, 2000 • Three-pointer with 2:28 left in regulation began comeback from 81-74 deficit • ACC Player of the Week on Jan. 7.


February: Second-highest scor-

### ELLINGTON'S CAREER HIGHS


Points: 36 at Clemson (1/6/08) Field Goals: 11 at Clemson (1/6/08) Three-Pointers: 5 on four occasions, most recently vs. Clemson (2/10/08) Free Throws: 9 at Clemson (1/6/08) Rebounds: 8 on four occasions, most recently vs. Washington State (3/27/08) Assists: 6 at Maryland (2/25/07), vs. Valparaiso (12/30/07) Turnovers: 5 vs. Clemson (2/10/08) Blocks: 2 vs. Virginia Tech 3/15/08)

**Steals:** 3 on four occasions, most recently vs. Kansas (4/5/08)

ing game of his career with 28 points in the double overtime win over Clemson • Matched his career-high with five three-pointers, including three he hit in a first-half span in which he scored 11 straight UNC points • With UNC trailing 70-58, he scored eight of UNC's next 10 points • Driving layup with 51 seconds left in the second OT gave UNC a 100-93 lead • Scored 19 at Virginia, including a bank shot from close range with 1:39 to play that gave UNC a 73-68 lead • Had 21 points and tied his high with eight rebounds in the 84-70 win at NC State • Three-pointer just before the end of the first half gave UNC a 34-31 lead at the break, its first lead since the 7:15 mark • Scored



vs. Sacred Heart*         4-8           vs. Winthrop*         6-11           Gardner-Webb*         8-10           vs. Gonzaga*         2-11           vs. Gonzaga*         2-11           vs. Gonzaga*         2-11           vs. Gonzaga*         2-11           vs. Tennessee*         5-10           Ohio State*         7-13           Kentucky*         6-14           High Point*         3-5           UNC Asheville*         6-14           Florida Atlantic*         5-9           at Saint Louis*         1-7           Rutgers*         5-7           Dayton*         6-11           Penn*         6-13           Florida State*         3-12           Virginia         2-7           at Virginia Tech*         4-12           at Clemson*         5-8           Georgia Tech*         3-9           at Arizona*         6-15           Miami*         5-9           at NC State*         3-9           at Duke*         2-8           Wake Forest*         3-7           Virginia Tech*         4-13           at Boston College*         5-8	2-5 1-5 2-4 1-7 2-3 3-8 3-8 1-7 2-4 3-3 3-8 1-1 2-4 3-3 3-3 0-4 <b>5</b> -6 3-5 <b>5</b> -6 3-5 2-7 1-7 2-8 1-7 2-8 3-5 <b>5</b> -8 3-5 <b>5</b> -8 <b>5</b> -5 <b>5</b>	FT 0-0 0-0 1-1 2-3 2-3 2-2 2-2 0-0 1-1 1-2 2-2 0-0 1-2 2-2 0-0 0-0 1-2 2-2 2-2 0-0 0-0 1-1 1-2 2-2 0-0 0-0 0-0 1-1 1-2 2-2 0-0 0-0 1-1 1-2 2-2 0-0 0-0 1-1 1-2 2-2 0-0 0-0 1-1 1-2 2-2 0-0 0-0 1-1 1-2 2-2 0-0 0-0 1-1 1-2 2-2 0-0 0-0 1-1 1-2 2-2 0-0 0-0 1-1 1-2 2-2 0-0 0-0 1-1 1-2 2-2 0-0 0-0 1-1 1-2 2-2 0-0 0-0 1-1 1-2 2-2 2-2 0-0 0-0 1-1 1-2 2-2 2-2 0-0 0-0 0-0 0-0 0-0 0	2006-07 REB 0-0-0 0-2-2 1-3-4 0-1-1 0-7-7 2-3-5 0-0-0 0-2-2 0-2-2 0-2-2 1-2-3 1-3-4 1-0-1 1-2-3 0-3-3 0-3-3 1-3-4 1-4-5	PF 2 0 2 1 3 1 3 1 1 1 1 1 1 2 2 0 0 2 1 0 0 0 0 0 0 0 0 0 0 0 0 0	PTS 10 13 19 5 14 19 17 7 15 17 7 7 7 7 7 12 11 7	A 1 0 0 3 1 2 3 4 2 2 2 1 1 5 4 1 5 4 1 3 4 2 2 2 1 1 5 4 3 4 2 2 2 1 1 5 4 2 2 2 3 4 2 2 2 3 4 2 2 2 2 2 3 4 2 2 2 2 2 2 2 2 2 2 2 2 2	1       3       2       1       2       2       2       2       2       2       2       2       2       3       2       3       2       3       2       3       2       3       2       3       2       3       2       3       2       3       2       3       2       3       3       2       3       3       3       2       3 <t< th=""><th>BLK 0 0 0 0 0 0 0 0 0 0 0 0 0 0 0 0 0 0 0</th><th><b>STL</b> 0 2 0 1 2 2 1 0 0 1 1 0 0 1 1 0 1 1 1</th><th>24 26 24 23 28 23 28 24 21 24 22 18 27 24 25 20 21</th></t<>	BLK 0 0 0 0 0 0 0 0 0 0 0 0 0 0 0 0 0 0 0	<b>STL</b> 0 2 0 1 2 2 1 0 0 1 1 0 0 1 1 0 1 1 1	24 26 24 23 28 23 28 24 21 24 22 18 27 24 25 20 21
vs. Sacred Heart*         4-8           vs. Winthrop*         6-11           Gardner-Webb*         8-10           vs. Gonzaga*         2-11           Kentucky*         6-14           High Point*         3-5           UNC Asheville*         6-14           Florida Atlantic*         5-9           at Saint Louis*         1-7           Rutgers*         5-7           Dayton*         6-11           Penn*         6-13           Florida State*         3-12           Virginia Tech*         4-12           at Clemson*         5-8           Georgia Tech*         3-9           at Arizona*         6-15           Miami*         5-9           at Arizona*         6-15           Miami*         5-9 <tr< th=""><th>2-5 1-5 2-4 1-7 2-3 3-8 3-8 1-7 2-4 3-3 3-8 1-1 2-4 3-3 3-3 0-4 <b>5</b>-6 3-5 <b>5</b>-6 3-5 2-7 1-7 2-8 1-7 2-8 3-5 <b>5</b>-8 3-5 <b>5</b>-8 <b>5</b>-8 <b>5</b>-8 <b>5</b>-8 <b>5</b>-8 <b>5</b>-8 <b>5</b>-8 <b>5</b>-8 <b>5</b>-8 <b>5</b>-8 <b>5</b>-8 <b>5</b>-5 <b>5</b>-5 <b>5</b>-5 <b>5</b>-5 <b>5</b>-5 <b>5</b>-5 <b>5</b>-5 <b>5</b>-5 <b>5</b>-5 <b>5</b>-5 <b>5</b>-5 <b>5</b>-5 <b>5</b>-5 <b>5</b>-5 <b>5</b>-5 <b>5</b>-5 <b>5</b>-5 <b>5</b>-5 <b>5</b>-5 <b>5</b>-5 <b>5</b>-5 <b>5</b>-5 <b>5</b>-5 <b>5</b>-5 <b>5</b>-5 <b>5</b>-5 <b>5</b>-5 <b>5</b>-5 <b>5</b>-5 <b>5</b>-5 <b>5</b>-5 <b>5</b>-5 <b>5</b>-5 <b>5</b>-5 <b>5</b>-5 <b>5</b>-5 <b>5</b>-5 <b>5</b>-5 <b>5</b>-5 <b>5</b>-5 <b>5</b>-5 <b>5</b>-5 <b>5</b>-5 <b>5</b>-5 <b>5</b>-5 <b>5</b>-5 <b>5</b>-5 <b>5</b>-5 <b>5</b>-5 <b>5</b>-5 <b>5</b>-5 <b>5</b>-5 <b>5</b>-5 <b>5</b>-5 <b>5</b>-5 <b>5</b>-5 <b>5</b>-5 <b>5</b>-5 <b>5</b>-5 <b>5</b>-5 <b>5</b>-5 <b>5</b>-5 <b>5</b>-5 <b>5</b>-5 <b>5</b>-5 <b>5</b>-5 <b>5</b>-5 <b>5</b>-5 <b>5</b>-5 <b>5</b>-5 <b>5</b>-5 <b>5</b>-5 <b>5</b>-5 <b>5</b>-5 <b>5</b>-5 <b>5</b>-5 <b>5</b>-5 <b>5</b>-5 <b>5</b>-5 <b>5</b>-5 <b>5</b>-5 <b>5</b>-5 <b>5</b>-5 <b>5</b>-5 <b>5</b>-5 <b>5</b>-5 <b>5</b>-5 <b>5</b>-5 <b>5</b>-5 <b>5</b>-5 <b>5</b>-5 <b>5</b>-5 <b>5</b>-5 <b>5</b>-5 <b>5</b>-5 <b>5</b>-5 <b>5</b>-5 <b>5</b>-5 <b>5</b>-5 <b>5</b>-5 <b>5</b>-5 <b>5</b>-5 <b>5</b>-5 <b>5</b>-5 <b>5</b>-5 <b>5</b>-5 <b>5</b>-5 <b>5</b>-5 <b>5</b>-5 <b>5</b>-5 <b>5</b>-5 <b>5</b>-5 <b>5</b>-5 <b>5</b>-5 <b>5</b>-5 <b>5</b>-5 <b>5</b>-5 <b>5</b>-5 <b>5</b>-5 <b>5</b>-5 <b>5</b>-5 <b>5</b>-5 <b>5</b>-5 <b>5</b>-5 <b>5</b>-5 <b>5</b>-5 <b>5</b>-5 <b>5</b>-5 <b>5</b>-5 <b>5</b>-5 <b>5</b>-5 <b>5</b>-5 <b>5</b>-5 <b>5</b>-5 <b>5</b>-5 <b>5</b>-5 <b>5</b>-5 <b>5</b>-5 <b>5</b>-5 <b>5</b>-5 <b>5</b>-5 <b>5</b>-5 <b>5</b>-5 <b>5</b>-5 <b>5</b>-5 <b>5</b>-5 <b>5</b>-5 <b>5</b>-5 <b>5</b>-5 <b>5</b>-5 <b>5</b>-5 <b>5</b>-5 <b>5</b>-5 <b>5</b>-5 <b>5</b>-5 <b>5</b>-5 <b>5</b>-5 <b>5</b>-5 <b>5</b>-5 <b>5</b>-5 <b>5</b>-5 <b>5</b>-5 <b>5</b>-5 <b>5</b>-5 <b>5</b>-5 <b>5</b>-5 <b>5</b>-5 <b>5</b>-5 <b>5</b>-5 <b>5</b>-5 <b>5</b>-5 <b>5</b>-5 <b>5</b>-5 <b>5</b>-5 <b>5</b>-5 <b>5</b>-5 <b>5</b>-5 <b>5</b>-5 <b>5</b>-5 <b>5</b>-5 <b>5</b>-5 <b>5</b>-5 <b>5</b>-5 <b>5</b>-5 <b>5</b>-5 <b>5</b>-5 <b>5</b>-5 <b>5</b>-5 <b>5</b>-5 <b>5</b>-5 <b>5</b>-5 <b>5</b>-5 <b>5</b>-5 <b>5</b>-5 <b>5</b>-5 <b>5</b>-5 <b>5</b>-5 <b>5</b>-5 <b>5</b>-5 <b>5</b>-5 <b>5</b>-5 <b>5</b>-5 <b>5</b>-5 <b>5</b>-5 <b>5</b>-5 <b>5</b>-5 <b>5</b>-5 <b>5</b>-5 <b>5</b>-5 <b>5</b>-5 <b>5</b>-5 <b>5</b>-5 <b>5</b>-5 <b>5</b>-5 <b>5</b>-5 <b>5</b>-5 <b>5</b>-5 <b>5</b>-5 <b>5</b>-5 <b>5</b>-5 <b>5</b>-5 <b>5</b>-5 <b>5</b>-5 <b>5</b>-5 <b>5</b>-5 <b>5</b>-5 <b>5</b>-5 <b>5</b>-5 <b>5</b>-5 <b>5</b>-5 <b>5</b>-5 <b>5</b>-5 <b>5</b>-5 <b>5</b>-5 <b>5</b>-5 <b>5</b>-5 <b>5</b>-5 <b>5</b>-5 <b>5</b>-5 <b>5</b>-5 <b>5</b>-5 <b>5</b>-5 <b>5</b>-5 <b>5</b>-5 <b>5</b>-5 <b>5</b>-5 <b>5</b>-5 <b>5</b>-5 <b>5</b>-5 <b>5</b>-5 <b>5</b>-5 <b>5</b>-5 <b>5</b>-5 <b>5</b>-5 <b>5</b>-5 <b>5</b>-5 <b>5</b>-5 <b>5</b>-5 <b>5</b>-5 <b>5</b>-5 <b>5</b></th><th>0-0 0-0 1-1 0-0 2-3 2-3 2-2 0-0 1-1 1-2 2-2 0-0 1-2 2-2 0-0 0-0 0-0 0-0 0-0 0-0 0</th><th>0-0-0 0-2-2 1-3-4 0-2-2 2-2-4 0-1-1 1-0-1 0-7-7 2-3-5 2-3-5 2-3-5 0-0-0 0-2-2 0-2-2 0-2-2 1-2-3 1-3-4 1-0-1 1-1-2 0-3-3 1-3-4</th><th>2 0 2 1 3 1 3 1 3 1 1 1 1 0 2 2 0 2 1 0</th><th>10           13           19           5           14           19           7           15           14           3           17           15           17           7           15           17           15           17           15           17           15           17           15           17           15           17           7           12           11           7</th><th>1 0 3 1 1 2 3 4 2 2 2 2 1 5 4 1 4 4</th><th>1       3       2       1       2       2       2       2       2       2       2       2       2       3       2       3       2       3       2       3       2       3       2       3       2       3       2       3       2       3       2       3       2       3       3       2       3       3       3       2       3    <t< th=""><th>0 0 0 0 0 0 0 0 0 0 0 0 0 0 0 0 0 0 0</th><th>0 0 2 0 1 2 2 1 0 0 1 1 0 1 0 1 0 1 0 1 0 1 1 0 1 1 0 1 1 0 1 1 0 1 1 0 1 1 0 1 1 0 1 1 0 1 1 0 1 1 0 1 1 0 1 1 0 1 1 0 1 1 0 0 1 1 0 0 1 1 0 0 1 1 0 0 1 1 0 0 0 1 1 0 0 0 0 1 1 0 0 0 0 0 0 0 0 0 0 0 0 0</th><th>24 26 24 23 28 23 28 24 21 24 22 18 27 24 25 20 21</th></t<></th></tr<>	2-5 1-5 2-4 1-7 2-3 3-8 3-8 1-7 2-4 3-3 3-8 1-1 2-4 3-3 3-3 0-4 <b>5</b> -6 3-5 <b>5</b> -6 3-5 2-7 1-7 2-8 1-7 2-8 3-5 <b>5</b> -8 3-5 <b>5</b> -8 <b>5</b> -5 <b>5</b>	0-0 0-0 1-1 0-0 2-3 2-3 2-2 0-0 1-1 1-2 2-2 0-0 1-2 2-2 0-0 0-0 0-0 0-0 0-0 0-0 0	0-0-0 0-2-2 1-3-4 0-2-2 2-2-4 0-1-1 1-0-1 0-7-7 2-3-5 2-3-5 2-3-5 0-0-0 0-2-2 0-2-2 0-2-2 1-2-3 1-3-4 1-0-1 1-1-2 0-3-3 1-3-4	2 0 2 1 3 1 3 1 3 1 1 1 1 0 2 2 0 2 1 0	10           13           19           5           14           19           7           15           14           3           17           15           17           7           15           17           15           17           15           17           15           17           15           17           15           17           7           12           11           7	1 0 3 1 1 2 3 4 2 2 2 2 1 5 4 1 4 4	1       3       2       1       2       2       2       2       2       2       2       2       2       3       2       3       2       3       2       3       2       3       2       3       2       3       2       3       2       3       2       3       2       3       3       2       3       3       3       2       3 <t< th=""><th>0 0 0 0 0 0 0 0 0 0 0 0 0 0 0 0 0 0 0</th><th>0 0 2 0 1 2 2 1 0 0 1 1 0 1 0 1 0 1 0 1 0 1 1 0 1 1 0 1 1 0 1 1 0 1 1 0 1 1 0 1 1 0 1 1 0 1 1 0 1 1 0 1 1 0 1 1 0 1 1 0 1 1 0 0 1 1 0 0 1 1 0 0 1 1 0 0 1 1 0 0 0 1 1 0 0 0 0 1 1 0 0 0 0 0 0 0 0 0 0 0 0 0</th><th>24 26 24 23 28 23 28 24 21 24 22 18 27 24 25 20 21</th></t<>	0 0 0 0 0 0 0 0 0 0 0 0 0 0 0 0 0 0 0	0 0 2 0 1 2 2 1 0 0 1 1 0 1 0 1 0 1 0 1 0 1 1 0 1 1 0 1 1 0 1 1 0 1 1 0 1 1 0 1 1 0 1 1 0 1 1 0 1 1 0 1 1 0 1 1 0 1 1 0 1 1 0 0 1 1 0 0 1 1 0 0 1 1 0 0 1 1 0 0 0 1 1 0 0 0 0 1 1 0 0 0 0 0 0 0 0 0 0 0 0 0	24 26 24 23 28 23 28 24 21 24 22 18 27 24 25 20 21
vs. Winthrop*         6-11           Gardner-Webb*         8-10           vs. Gonzaga*         2-11           vs. Gennessee*         5-10           Ohio State*         7-13           Kentucky*         6-14           High Point*         3-5           UNC Asheville*         6-14           Florida Attantic*         5-9           at Saint Louis*         1-7           Rutgers*         5-7           Dayton*         6-11           Penn*         6-13           Florida State*         3-12           Virginia*         2-7           at Clemson*         5-8           Georgia Tech*         3-9           at Arizona*         6-15           Miami*         5-9           at NC State*         3-9           at NC State*         3-9           at NC State*         3-9           at Boston College*         5-8           NC State*         2-9           at Maryland*         6-14	1-5 2-4 1-7 2-3 3-8 3-8 1-1 2-4 3-3 0-4 5-6 3-5 5-6 3-5 4-8 1-7 1-3 2-8 1-2 1-3 2-8 1-2 1-3 2-5 2-5 2-5 2-5 2-5 2-5 2-5 2-7 0-2 1-4	0-0 1-1 0-0 2-3 2-2 2-2 0-0 1-1 1-2 2-2 0-0 1-1 1-2 2-2 0-0 0-0 0-0 0-0 0-0 0-1 1-1 3-4	0-2-2 1-3-4 0-2-2 2-2-4 0-1-1 1-0-1 0-7-7 2-3-5 2-3-5 0-0-0 0-2-2 1-2-3 1-3-4 1-0-1 1-1-2 0-3-3 0-3-3 1-3-4	0 2 1 3 1 3 1 1 1 1 1 0 1 2 2 0 2 1 0 2 1 0 2 1 0 2 0 2 1 0 0 0 0 0 0 0 0 0 0 0 0 0	13         19         5         14         19         17         7         15         14         3         17         7         15         17         7         12         11         7	0 0 3 1 2 3 4 2 2 2 1 1 5 4 1 4 4 4	3 2 2 2 2 2 2 0 2 2 3 2 2 0 1 0 1 0 1 2	0 0 0 0 0 0 0 0 0 0 0 0 0 0 0 0 0 0 0	0 2 0 1 2 2 1 0 0 0 1 1 0 1 0 1 0 1	26           24           23           28           24           21           24           22           18           27           24           25           20           21
Gardner-Webb*         8-10           vs. Gonzaga*         2-11           vs. Tennessee*         5-10           Ohio State*         7-13           Kentucky*         6-14           High Point*         3-5           UNC Asheville*         6-14           Florida Atlantic*         5-9           at Saint Louis*         1-7           Rutgers*         5-7           Dayton*         6-11           Penn*         6-13           Florida State*         3-12           Virginia*         2-7           at Clemson*         5-8           Georgia Tech*         3-12           at Arizona*         6-15           Miami*         5-9           at NC State*         3-9           at NC State*         3-9           at NC State*         3-7           Virginia Tech*         4-13           at Boston College*         5-8           NC State*         2-9           at Maryland*         6-14	2-4 1-7 2-3 3-8 3-8 3-8 1-1 2-4 3-3 0-4 <b>5</b> -6 3-5 <b>5</b> -6 <b>5</b> -6 <b>5</b> -6 <b>5</b> -6 <b>5</b> -6 <b>5</b> -6 <b>5</b> -6 <b>5</b> -6 <b>1</b> -1 <b>1</b> -2 <b>4</b> -8 <b>1</b> -1 <b>1</b> -3 <b>2</b> -8 <b>1</b> -2 <b>1</b> -3 <b>2</b> -8 <b>1</b> -2 <b>2</b> -4 <b>5</b> -6 <b>3</b> -5 <b>2</b> -7 <b>0</b> -2 <b>1</b> -3 <b>2</b> -5 <b>2</b> -6 <b>3</b> -5 <b>2</b> -7 <b>0</b> -2 <b>1</b> -4 <b>1</b> -4 <b>1</b> -4	1-1 0-0 2-3 2-3 2-2 0-0 1-1 1-2 2-2 0-0 1-2 2-2 0-0 2-2 2-2 0-0 0-0 0-0 0	1-3-4 0-2-2 2-2-4 0-1-1 1-0-1 0-7-7 2-3-5 2-3-5 0-0-0 0-2-2 0-2-2 0-2-2 1-2-3 1-3-4 1-0-1 1-1-2 0-3-3 0-3-3 0-3-3 0-3-3 0-3-3	2 1 3 1 3 1 1 1 1 0 1 2 2 0 2 1 0 2 1 0	19       5       14       19       17       7       15       14       3       17       15       17       7       12       11       7	0 3 1 2 3 4 2 2 2 1 1 5 4 1 4 4 4 4 4	2 2 2 2 2 2 2 2 2 2 2 2 2 2 2 2 2 2 2	0 0 0 0 0 0 0 0 0 0 0 0 0 0 0 0 0	2 0 1 2 2 1 0 0 1 1 0 1 0 1 0 1	24 24 23 28 24 21 24 22 18 27 24 25 20 21
vs. Gonzaga*         2-11           vs. Tennessee*         5-10           Ohio State*         7-13           Kentucky*         6-14           High Point*         3-5           UNC Asheville*         6-14           Florida Atlantic*         5-9           at Saint Louis*         1-7           Rutgers*         5-7           Dayton*         6-11           Penn*         6-13           Florida State*         3-12           Virginia*         2-7           at Virginia Tech*         4-12           at Clemson*         5-8           Georgia Tech*         3-9           at Wake Forest*         8-12           at Arizona*         6-15           Miami*         5-9           at NC State*         3-9           at Duke*         2-8           Wake Forest*         3-7           Virginia Tech*         4-13           at Boston College*         5-8           NC State*         2-9           at Maryland*         6-14	1-7 2-3 3-8 3-8 1-1 2-4 3-3 5-6 5-6 3-5 4-8 1-7 1-3 2-8 1-7 1-3 2-8 1-2 2-5 2-6 3-5 2-7 0-2 1-4	0-0 2-3 2-3 2-2 0-0 1-1 1-2 2-2 0-0 1-2 0-0 2-2 2-2 0-0 0-0 0-0 0-0 0	0-2-2 2-2-4 0-1-1 1-0-1 2-3-5 2-3-5 0-0-0 0-2-2 1-2-3 1-2-3 1-2-3 1-3-4 1-0-1 1-1-2 0-3-3 0-3-3 1-3-4	1 3 3 1 1 1 1 0 1 2 0 2 1 0 2 1 0 2 1 0 2 1 0 2 1 0 2 0 2 1 0 0 2 0 0 0 0 0 0 0 0 0 0 0 0 0	5 14 19 17 7 15 14 3 17 15 17 7 7 7 12 11 7	3 1 2 3 4 2 2 2 2 1 1 5 4 1 4 4	1 2 2 2 2 0 2 3 2 2 0 2 2 0 1 0 1 2	0 0 0 0 0 0 0 0 0 0 0 0 0 0 0 0 0	0 1 2 2 1 0 0 1 1 0 1 0 1 0 1	24 23 28 24 21 24 22 18 27 24 25 20 21
vs. Tennessee*         5-10           Ohio State*         7-13           Kentucky*         6-14           High Point*         3-5           UNC Asheville*         6-14           Florida Atlantic*         5-9           at Saint Louis*         1-7           Rutgers*         5-7           Dayton*         6-11           Penn*         6-13           Florida State*         3-12           Virginia*         2-7           at Virginia Tech*         4-12           at Clemson*         5-8           Georgia Tech*         3-9           at Make Forest*         8-12           at Arizona*         6-15           Miami*         5-9           at NC State*         3-9           at Duke*         2-8           Wake Forest*         3-7           Virginia Tech*         4-13           at Boston College*         2-8           NC State*         2-9           at Maryland*         6-14	2-3 3-8 3-8 1-1 2-4 3-3 0-4 <b>5</b> -6 <b>4</b> -8 1-7 1-3 2-8 1-2 1-3 2-5 2-6 3-5 2-7 0-2 1-4	2-3 2-3 2-2 0-0 1-1 1-2 2-2 0-0 1-2 2-2 2-2 2-2 0-0 0-0 0-0 0-0 0-1 1-1 3-4	2-2-4 0-1-1 1-0-1 2-3-5 2-3-5 0-0-0 0-2-2 1-2-3 1-3-4 1-0-1 1-1-2 0-3-3 0-3-3 1-3-4	3 1 3 1 1 1 0 1 2 0 2 1 0 2 1 0 2 1 0 2 1 0 2 1 0 2 0 2 1 0 0 2 0 0 0 0 0 0 0 0 0 0 0 0 0	14       19       17       7       15       14       3       17       15       17       7       7       12       11       7	1 2 3 4 2 2 2 2 1 1 5 4 1 4	2 2 2 2 2 0 2 3 2 2 0 1 0 1 2 2 0 1 2	0 0 0 0 0 0 0 0 0 0 0 0 0 0 0 0	1 2 2 1 0 0 1 1 0 1 0 1 0 1	23 28 24 21 24 22 18 27 24 25 20 21
Ohio State*         7-13           Kentucky*         6-14           High Point*         3-5           UNC Asheville*         6-14           Florida Atlantic*         5-9           at Saint Louis*         1-7           Rutgers*         5-7           Dayton*         6-11           Penn*         6-13           Florida State*         3-12           Virginia*         2-7           at Virginia Tech*         4-12           at Clemson*         5-8           Georgia Tech*         3-9           at Make Forest*         8-12           at Arizona*         6-15           Miami*         5-9           at NC State*         3-9           at NC State*         3-9           at Duke*         2-8           Wake Forest*         3-7           Virginia Tech*         4-13           at Boston College*         5-8           NC State*         2-9           at Maryland*         6-14	3-8 3-8 1-1 2-4 3-3 0-4 <b>5</b> -6 3-5 4-8 1-7 1-3 2-8 1-2 2-5 2-5 2-5 2-7 0-2 1-4	2-3 2-2 0-0 1-1 1-2 2-2 0-0 1-2 2-2 2-2 0-0 0-0 0-0 0-0 0-0 0-1 1-1 3-4	0-1-1 1-0-1 0-7-7 2-3-5 2-3-5 0-0-0 0-2-2 0-2-2 1-2-3 1-3-4 1-0-1 1-1-2 0-3-3 0-3-3 1-3-4	1 3 1 1 1 0 1 2 2 0 2 1 0	19       17       7       15       14       3       17       15       17       7       7       12       11       7	1 2 3 4 2 2 2 1 1 5 4 1 4	2 2 0 2 3 2 2 0 1 0 1 2	0 0 0 0 0 0 0 0 0 0 0 0 0 0 0	2 2 1 0 1 1 0 1 0 1 0 1	28 24 21 24 22 18 27 24 25 20 21
Kentucky*         6-14           High Point*         3-5           UNC Asheville*         6-14           Florida Atlantic*         3-5           UNC Asheville*         6-14           Florida Atlantic*         5-9           at Saint Louis*         1-7           Rutgers*         5-7           Dayton*         6-11           Penn*         6-13           Florida State*         3-12           Virginia*         2-7           at Virginia*         5-8           Georgia Tech*         4-12           at Arizona*         6-15           Miami*         5-9           at NC State*         3-9           at NC State*         3-9           at Duke*         2-8           Wake Forest*         3-7           Virginia Tech*         4-13           at Boston College*         5-8           NC State*         2-9           at Maryland*         6-14	3-8 1-1 2-4 3-3 0-4 5-6 3-5 4-8 1-7 1-3 2-8 1-2 1-2 1-3 2-5 2-6 3-5 2-5 2-6 3-5 2-7 0-2 1-4	2-2 0-0 1-1 1-2 2-2 0-0 1-2 0-0 2-2 2-2 0-0 0-0 0-0 0-1 1-1 3-4	1-0-1 0-7-7 2-3-5 2-3-5 0-0-0 0-2-2 0-2-2 1-2-3 1-3-4 1-0-1 1-1-2 0-3-3 0-3-3 1-3-4	3 3 1 1 1 0 1 2 0 2 1 0	17 7 15 14 3 17 15 17 7 7 7 12 11 7	2 3 4 2 2 2 1 1 5 4 1 4	2 2 2 3 2 2 0 1 0 1 2	0 0 0 0 0 0 0 0 0 0 0 0	2 1 0 1 1 0 1 0 1 0 1	24 21 24 22 18 27 24 25 20 21
High Point*         3-5           UNC Asheville*         6-14           Florida Atlantic*         5-9           at Saint Louis*         1-7           Rutgers*         5-7           Dayton*         6-11           Penn*         6-13           Florida State*         3-12           Virginia*         2-7           at Virginia Tech*         4-12           at Clemson*         5-8           Georgia Tech*         3-9           at Wake Forest*         8-12           at Arizona*         6-15           Miami*         5-9           at NC State*         3-9           at Duke*         2-8           Wake Forest*         3-7           Virginia Tech*         4-13           at Doston College*         5-8           NC State*         2-9           at Maryland*         6-14	1-1 2-4 3-3 0-4 <b>5</b> -6 3-5 4-8 1-7 1-3 2-8 1-2 1-3 2-5 2-6 3-5 2-7 0-2 1-4	0-0 1-1 1-2 2-2 0-0 1-2 0-0 2-2 2-2 0-0 0-0 0-0 0-0 0	2-3-5 2-3-5 0-0-0 0-2-2 1-2-3 1-3-4 1-0-1 1-1-2 0-3-3 0-3-3 1-3-4	1 1 0 1 2 2 0 2 1 0	15 14 3 17 15 17 7 7 7 12 11 7	4 2 2 2 1 1 5 4 1 4 4	2 0 2 3 2 2 0 1 0 1 2	0 0 0 0 0 0 0 0 0	0 0 1 1 0 1 0 1 0 1	24 22 18 27 24 25 20 21
Florida Atlantic*         5-9           at Saint Louis*         1-7           Rutgers*         5-7           Dayton*         6-11           Penn*         6-13           Florida State*         3-12           Virginia*         2-7           at Clemson*         5-8           Georgia Tech*         4-12           at Clemson*         5-8           Georgia Tech*         8-12           at Arizona*         6-15           Miami*         5-9           at NC State*         3-9           at NC State*         3-9           at NC State*         3-9           at Boston College*         5-8           NC State*         2-9           at Maryland*         6-14	3-3 0-4 <b>5</b> -6 3-5 4-8 1-7 1-3 2-8 1-2 1-3 2-5 2-5 2-6 3-5 2-7 0-2 1-4	1-2 1-2 2-2 0-0 1-2 2-2 2-2 0-0 0-0 0-0 0-1 1-1 3-4	2-3-5 0-0-0 0-2-2 1-2-3 1-3-4 1-0-1 1-1-2 0-3-3 0-3-3 1-3-4	1 1 2 2 0 2 1 0	14 3 17 15 17 7 7 12 11 7	2 2 1 1 5 4 1 4	2 3 2 2 0 1 0 1 2	0 0 0 0 0 0 0 0 0	0 1 1 0 1 0 1 1	22 18 27 24 25 20 21
at Saint Louis*         1-7           Rutgers*         5-7           Dayton*         6-11           Penn*         6-11           Florida State*         3-12           Virginia*         2-7           at Virginia Tech*         4-12           at Clemson*         5-8           Georgia Tech*         3-9           at Wake Forest*         8-12           Miami*         5-9           at NC State*         3-9           at Duke*         2-8           Wake Forest*         3-7           Virginia Tech*         4-13           at Arizona*         6-15           Miami*         5-9           at Duke*         2-8           Wake Forest*         3-7           Virginia Tech*         4-13           at Boston College*         5-8           NC State*         2-9           at Maryland*         6-14	0-4 <b>5</b> -6 3-5 4-8 1-7 1-3 2-8 1-2 1-3 2-5 2-5 2-6 3-5 2-7 0-2 1-4	1-2 2-2 0-0 1-2 0-0 2-2 2-2 0-0 0-0 0-0 0-1 1-1 3-4	0-0-0 0-2-2 1-2-3 1-3-4 1-0-1 1-1-2 0-3-3 0-3-3 1-3-4	1 0 2 2 0 2 1 0	3 17 15 17 7 7 12 11 7	2 2 1 5 4 1 4	3 2 2 0 1 0 1 2	0 0 0 0 0 0 0 0	1 1 0 1 0 1	18       27       24       25       20       21
Rutgers*         5-7           Dayton*         6-11           Penn*         6-13           Florida State*         3-12           Virginia*         2-7           at Virginia Tech*         4-12           at Clemson*         5-8           Georgia Tech*         3-9           at Make Forest*         8-12           at Arizona*         6-15           Miami*         5-9           at Duke*         2-8           Wake Forest*         3-7           Virginia Tech*         4-13           at Duke*         2-8           Wake Forest*         2-7           at Boston College*         5-8           NC State*         2-9           at Maryland*         6-14	<b>5</b> -6 3-5 4-8 1-7 1-3 2-8 1-2 1-3 2-5 2-6 3-5 2-7 0-2 1-4	2-2 0-0 1-2 0-0 2-2 2-2 2-2 0-0 0-0 0-0 0-0 0-1 1-1 3-4	0-2-2 1-2-3 1-3-4 1-0-1 1-1-2 0-3-3 0-3-3 1-3-4	0 1 2 2 0 2 1 0	17 15 17 7 7 12 11 7	2 1 5 4 1 4	2 2 0 1 0 1 2	0 0 0 0 0 0	1 0 1 0 1	27 24 25 20 21
Dayton*         6-11           Penn*         6-13           Florida State*         3-12           Virginia*         2-7           at Virginia Tech*         4-12           at Clemson*         5-8           Georgia Tech*         3-9           at Arizona*         6-15           Miami*         5-9           at NC State*         3-9           at NC State*         3-9           at Duke*         2-8           Wake Forest*         3-7           Virginia Tech*         4-13           at Boston College*         5-8           NC State*         2-9           at Maryland*         6-14	3-5 4-8 1-7 1-3 2-8 1-2 1-3 2-5 2-6 3-5 2-7 0-2 1-4	0-0 1-2 0-0 2-2 2-2 2-2 0-0 0-0 0-0 0	0-2-2 1-2-3 1-3-4 1-0-1 1-1-2 0-3-3 0-3-3 1-3-4	1 2 0 2 1 0	15 17 7 7 12 11 7	1 5 4 1 4	2 0 1 0 1 2	0 0 0 0 0	0 1 0 1	24 25 20 21
Penn*         6-13           Florida State*         3-12           Virginia*         2-7           at Virginia Tech*         4-12           at Clemson*         5-8           Georgia Tech*         3-9           at Wake Forest*         8-12           at Arizona*         6-15           Miami*         5-9           at Duke*         2-8           Wake Forest*         3-7           Virginia Tech*         4-13           at Duke*         2-8           Wake Forest*         3-7           Virginia Tech*         4-13           at Boston College*         5-8           NC State*         2-9           at Maryland*         6-14	4-8 1-7 1-3 2-8 1-2 1-3 2-5 2-6 3-5 2-7 0-2 1-4	1-2 0-0 2-2 2-2 0-0 0-0 0-0 0-0 0-1 1-1 3-4	1-2-3 1-3-4 1-0-1 1-1-2 0-3-3 0-3-3 1-3-4	2 2 0 2 1 0	17 7 7 12 11 7	1 5 4 1 4	0 1 0 1 2	0 0 0 0	1 0 1	25 20 21
Florida State*         3-12           Virginia*         2-7           at Virginia Tech*         4-12           at Clemson*         5-8           Georgia Tech*         3-9           at Wake Forest*         8-12           at Arizona*         6-15           Miami*         5-9           at NC State*         3-9           at Duke*         2-8           Wake Forest*         3-7           Virginia Tech*         4-13           at Boston College*         5-8           NC State*         2-9           at Maryland*         6-14	1-7 1-3 2-8 1-2 1-3 2-5 2-6 3-5 2-7 0-2 1-4	0-0 2-2 2-2 0-0 0-0 0-0 0-1 1-1 3-4	1-3-4 1-0-1 1-1-2 0-3-3 0-3-3 1-3-4	2 0 2 1 0	7 7 12 11 7	5 4 1 4	1 0 1 2	0 0 0	0 1	20 21
Virginia*         2-7           at Virginia Tech*         4-12           at Clemson*         5-8           Georgia Tech*         3-9           at Wake Forest*         8-12           at Arizona*         6-15           miami*         5-9           at NC State*         3-9           at Duke*         2-8           Wake Forest*         3-7           Virginia Tech*         4-13           at Boston College*         5-8           NC State*         2-9           at Maryland*         6-14	1-3 2-8 1-2 1-3 2-5 2-6 3-5 2-7 0-2 1-4	2-2 2-2 0-0 0-0 0-0 0-1 1-1 3-4	1-0-1 1-1-2 0-3-3 0-3-3 1-3-4	0 2 1 0	7 12 11 7	4 1 4	0 1 2	0	1	21
at Virginia Tech*         4-12           at Clemson*         5-8           Georgia Tech*         3-9           at Make Forest*         8-12           at Arizona*         6-15           at Make Forest*         8-12           at Arizona*         6-15           Miami*         5-9           at NC State*         3-9           at Duke*         2-8           Wake Forest*         3-7           Virginia Tech*         4-13           at Boston College*         5-8           NC State*         2-9           at Maryland*         6-14	2-8 1-2 1-3 2-5 2-6 3-5 2-7 0-2 1-4	2-2 0-0 0-0 0-0 0-1 1-1 3-4	1-1-2 0-3-3 0-3-3 1-3-4	2 1 0	12 11 7	1 4	1 2	0		
at Clemson*         5-8           Georgia Tech*         3-9           at Wake Forest*         8-12           at Arizona*         6-15           Miami*         5-9           at Duke*         2-8           Wake Forest*         3-7           Virginia Tech*         4-13           at Soton College*         5-8           NC State*         2-9           at Maryland*         6-14	1-2 1-3 2-5 2-6 3-5 2-7 0-2 1-4	0-0 0-0 0-1 1-1 3-4	0-3-3 0-3-3 1-3-4	1 0	11 7	4	2			27
Georgia Tech*         3-9           at Wake Forest*         8-12           at Arizona*         6-15           Miami*         5-9           at NC State*         3-9           at Duke*         2-8           Wake Forest*         3-7           Virginia Tech*         4-13           at Boston College*         5-8           NC State*         2-9           at Maryland*         6-14	1-3 2-5 2-6 3-5 2-7 0-2 1-4	0-0 0-0 0-1 1-1 3-4	0-3-3 1-3-4	0	7				0	23
at Wake Forest*         8-12           at Arizona*         6-15           at Arizona*         6-15           at NC State*         3-9           at NC State*         3-9           at NC State*         3-9           at Duke*         2-8           Wake Forest*         3-7           Virginia Tech*         4-13           at Boston College*         5-8           NC State*         2-9           at Maryland*         6-14	2-5 2-6 3-5 2-7 0-2 1-4	0-0 0-1 1-1 3-4	1-3-4				1	0	0	21
at Arizona*         6-15           Miami*         5-9           at NC State*         3-9           at Duke*         2-8           Wake Forest*         3-7           Virginia Tech*         4-13           at Boston College*         5-8           NC State*         2-9           at Maryland*         6-14	2-6 3-5 2-7 0-2 1-4	0-1 1-1 3-4		-	18	1	1	1	1	23
Miami*         5-9           at NC State*         3-9           at Duke*         2-8           Wake Forest*         3-7           Virginia Tech*         4-13           at Boston College*         5-8           NC State*         2-9           at Maryland*         6-14	3-5 2-7 0-2 1-4	1-1 3-4		1	14	1		0	1	28
at NC State*         3-9         2           at Duke*         2-8         0           Wake Forest*         3-7         0           Virginia Tech*         4-13         0           at Boston College*         5-8         0           NC State*         2-9         0           at Maryland*         6-14         0	2-7 0-2 1-4	3-4	0-3-3	0	14	4		0	2	20
at Duke*         2-8         0           Wake Forest*         3-7         7           Virginia Tech*         4-13         3           at Boston College*         5-8         7           NC State*         2-9         3           at Maryland*         6-14         3	0-2 1-4		1-1-2	1	11	2		0	1	26
Virginia Tech*         4-13           at Boston College*         5-8         2           NC State*         2-9         0           at Maryland*         6-14         2		0-0	0-1-1	2	4	1		0	1	18
at Boston College*       5-8       2         NC State*       2-9       0         at Maryland*       6-14       2	1-6	4-4	0-1-1	1	11	5	0	0	0	21
NC State*         2-9           at Maryland*         6-14		5-7	2-1-3	1	14	1		0	1	30
at Maryland* 6-14		0-0	0-1-1	1	12	3		0	0	25
		2-2	1-5-6	0	6	3		0	1	27
at Georgia Lech* 5-12		2-2	2-3-5	3	17	6		0	1	25
		2-2	0-2-2	0	14	3		0	1	31
	0-2	<u>1-1</u> 4-4	0-2-2	20	3 18	20		0 0	0 2	15 26
		4-4 4-4	3-0-3	3	10	2		0	2	20
		4-4 2-2	0-3-3 1-2-3	<u> </u>	16	<u>2</u> 1		0	1	28
		2-2	2-4-6	4	12	5		0	1	24
		2-3	0-3-3	0	5	1		0	1	22
		0-0	2-2-4	1	12	0		0	1	28
		0-0	1-1-2	2	5	0		0	0	24
				-	0	•		•	•	
			2007-08							
		FT	REB	PF	PTS	<u>A</u>		BLK		MP
		3-4	0-3-3	1	20	1	0	1	0	33
		0-0	1-1-2	1	14	2	-	0	2	24
	-	<u>4-4</u> 0-0	2-2-4	2	<u>19</u> 17	<u>2</u> 1		<u>1</u> 0	3 2	24 31
		<u>0-0</u> 2-2	<u>0-0-0</u> 0-6-6	2	15	0		0	0	35
		3-4	1- <b>7-8</b>	2	23	0	0	1	0	32
		<u>-4</u>	1-2-3	2	18	2	0	1	0	30
		3-4	0-4-4	0	13	2	-	0	2	27
		2-2	<b>4</b> -3-7	3	13	0		0	2	29
		4-4	0-3-3	1	20	4		0	1	34
UCSB* 6-13 (	0-4	5-5	1-4-5	1	17	2	0	0	0	25
Nevada 8-12	<b>5</b> -8	2-2	0-5-5	2	23	2	4	0	2	28
		1-1	0-4-4	1	5	6		0	0	27
		0-2	0-0-0	0	17	3		0	1	28
		9-9	0-2-2	3	36	0		0	1	36
	3-6	4-4	3-1-4	0	19	2		0	1	32
			0-2-2	1	13	2	1	0	3	30
NC State* 4-9	1-2	4-4	0 0 0	4			2	<u>م</u>	2	24
NC State* 4-9 at Georgia Tech* 3-10	1-2 1-5	0-0	0-2-2	1	7	2		0	2	31
NC State*         4-9           at Georgia Tech*         3-10           Maryland*         6-16	1-2 1-5 2-7	0-0 0-0	3-5- <b>8</b>	1	7 14	2 5	1	0	0	31
NC State*         4-9           at Georgia Tech*         3-10           Maryland*         6-16         2           at Miami*         5-14         0	1-2 1-5 2-7 0-3	0-0 0-0 2-3	3-5- <b>8</b> 2-1-3	1 2	7 14 12	2 5 0	1 0	0 0	0 2	31 32
NC State*         4-9           at Georgia Tech*         3-10           Maryland*         6-16           at Miami*         5-14           Boston College*         6-10	1-2 1-5 2-7 0-3 2-5	0-0 0-0 2-3 0-0	3-5- <b>8</b> 2-1-3 1-4-5	1 2 1	7 14 12 14	2 5 0 5	1 0 3	0 0 0	0 2 0	31 32 25
NC State*         4-9           at Georgia Tech*         3-10           Maryland*         6-16           at Miami*         5-14           Boston College*         6-10           at Florida State*         3-9	1-2 1-5 2-7 0-3 2-5 1-2	0-0 0-0 2-3 0-0 1-2	3-5- <b>8</b> 2-1-3 1-4-5 2-2-4	1 2 1 2	7 14 12 14 8	2 5 0 5 2	1 0 3 3	0 0 0 0	0 2 0 0	31 32 25 35
NC State*         4.9           at Georgia Tech*         3-10           Maryland*         6-16           at Miami*         5-14           Boston College*         6-10           at Florida State*         3-9           Duke*         3-14	1-2 1-5 2-7 0-3 2-5 1-2 0-6	0-0 0-0 2-3 0-0 1-2 2-2	3-5- <b>8</b> 2-1-3 1-4-5 2-2-4 2-3-5	1 2 1 2	7 14 12 14 8 8	2 5 0 5 2 2	1 0 3 3 2	0 0 0	0 2 0 0 1	31 32 25 35 34
NC State*         4-9           at Georgia Tech*         3-10           Maryland*         6-16           at Miami*         5-14           Boston College*         6-10           at Florida State*         3-9           Duke*         3-14           Clemson*         9-22	1-2 1-5 2-7 0-3 2-5 1-2 0-6 <b>5-9</b>	0-0 0-0 2-3 0-0 1-2	3-5- <b>8</b> 2-1-3 1-4-5 2-2-4	1 2 1 2 4	7 14 12 14 8	2 5 0 5 2 2 3	1 0 3 3 2 5	0 0 0 0 0 0	0 2 0 0	31 32 25 35 34 <b>47</b>
NC State*         4-9           at Georgia Tech*         3-10           Maryland*         6-16           at Miami*         5-14           Boston College*         6-10           at Florida State*         3-9           Duke*         3-14           Clemson*         9-22           at Virginia*         7-15	1-2 1-5 2-7 0-3 2-5 1-2 0-6 <b>5-9</b> 3- <b>9</b>	0-0 0-0 2-3 0-0 1-2 2-2 5-5	3-5- <b>8</b> 2-1-3 1-4-5 2-2-4 2-3-5 1-2-3	1 2 1 2 4 1	7 14 12 14 8 8 28	2 5 0 5 2 2 3	1 0 3 3 2 5 4	0 0 0 0 0 0	0 2 0 0 1 0	31 32 25 35 34
NC State*         4-9           at Georgia Tech*         3-10           Maryland*         6-16           at Miami*         5-14           Boston College*         6-10           at Florida State*         3-9           Duke*         3-14           Clemson*         9-22           at Virginia*         7-15           virginia Tech*         7-9           at NC State*         8-13	1-2 1-5 2-7 0-3 2-5 1-2 0-6 <b>5-9</b> 3-9 3-4 3-4	0-0 0-0 2-3 0-0 1-2 2-2 5-5 2-4	3-5- <b>8</b> 2-1-3 1-4-5 2-2-4 2-3-5 1-2-3 1-4-5	1 2 1 2 4 1 1 4 2	7 14 12 14 8 8 28 19	2 5 0 5 2 2 3 3	1 0 3 2 5 4 2 1	0 0 0 0 0 0 0	0 2 0 1 0 0 1 2	31 32 25 35 34 <b>47</b> 37
NC State*         4-9           at Georgia Tech*         3-10           Maryland*         6-16           at Miami*         5-14           Boston College*         6-10           at Florida State*         3-9           Duke*         3-14           Clemson*         9-22           at Virginia*         7-15           Virginia Tech*         7-9           at NC State*         8-13           Wake Forest*         5-11	1-2 1-5 2-7 0-3 2-5 1-2 0-6 <b>5-9</b> 3-9 3-4 3-4 3-5	0-0 2-3 0-0 1-2 2-2 2-2 2-4 2-2 2-2 2-2 2-2 4-6	3-5-8 2-1-3 1-4-5 2-2-4 2-3-5 1-2-3 1-4-5 1-4-5 1-4-5 1- <b>7-8</b> 1-5-6	1 2 1 2 4 1 1 4 2 3	7 14 12 14 8 8 28 19 19 21 17	2 5 0 5 2 2 3 3 4 1 1	1 0 3 2 5 4 2 1 3	0 0 0 0 0 0 0 0 0 0 0	0 2 0 0 1 0 0 1 2 2	31 32 25 35 34 47 37 22 38 32
NC State*         4-9           at Georgia Tech*         3-10           Maryland*         6-16           at Miami*         5-14           Boston College*         6-10           at Florida State*         3-9           Duke*         3-14           Clemson*         9-22           at Virginia*         7-15           Virginia Tech*         7-9           at NC State*         8-13           Wake Forest*         5-11           at Boston College*         6-11	1-2 1-5 2-7 0-3 2-5 1-2 0-6 <b>5-9</b> <b>3-9</b> <b>3-9</b> <b>3-4</b> <b>3-4</b> <b>3-4</b> <b>3-5</b> 2-5	0-0 2-3 0-0 1-2 2-2 5-5 2-4 2-2 2-2 2-2 4-6 4-4	3-5-8 2-1-3 1-4-5 2-2-4 2-3-5 1-2-3 1-4-5 1-4-5 1-4-5 1-7-8 1-5-6 0-3-3	1 2 1 2 4 1 1 4 2 3 2	7 14 12 14 8 8 28 19 19 21 17 18	2 5 5 2 2 3 3 4 1 1 2	1 0 3 2 5 4 2 1 3 1	0 0 0 0 0 0 0 0 0 0 0 0	0 2 0 1 0 0 1 2 2 3	31         32         25         35         34         37         22         38         32         31
NC State*         4-9           at Georgia Tech*         3-10           Maryland*         6-16           at Miami*         5-14           Boston College*         6-10           at Florida State*         3-9           Duke*         3-14           Clemson*         9-22           at Virginia         7-15           Virginia Tech*         7-9           at NC State*         8-13           Wake Forest*         5-11           at Boston College*         6-11           Florida State*         2-9	1-2 1-5 2-7 0-3 2-5 1-2 0-6 <b>5-9</b> <b>5-9</b> <b>3-9</b> <b>3-4</b> <b>3-4</b> <b>3-4</b> <b>3-5</b> 2-5 0-4	0-0 2-3 0-0 1-2 2-2 5-5 2-4 2-2 2-2 2-2 4-6 4-4 2-4	3-5-8 2-1-3 1-4-5 2-2-4 2-3-5 1-2-3 1-4-5 1-4-5 1-4-5 1-7-8 1-5-6 0-3-3 1-6-7	1 2 1 2 4 1 1 4 2 3 2 0	7 14 12 14 8 8 28 19 21 17 18 6	2 5 5 2 2 3 3 4 1 2 3 3 3 3 4 3 3	1 0 3 2 5 4 2 1 3 1 1	0 0 0 0 0 0 0 0 0 0 0 0 0 0	0 2 0 1 0 0 1 2 2 3 2	31           32           25           35           34           47           37           22           38           32           31
NC State*         4-9           at Georgia Tech*         3-10           Maryland*         6-16           at Miami*         5-14           Boston College*         6-10           at Florida State*         3-9           Duke*         3-14           Clemson*         9-22           at Virginia*         7-15           virginia Tech*         7-9           at NC State*         8-13           Wake Forest*         5-11           at Boston College*         6-11           at Boston College*         6-11           at Duke*         6-14	1-2 1-5 2-7 0-3 2-5 1-2 0-6 <b>5-9</b> 3-4 3-5 2-5 0-4 2-3	0-0 0-0 2-3 0-0 1-2 2-2 5-5 2-4 2-2 2-2 4-6 4-4 2-4 2-2	3-5-8 2-1-3 1-4-5 2-2-4 2-3-5 1-2-3 1-4-5 1-4-5 1-4-5 1-5-6 0-3-3 1-6-7 0-3-3	1 2 4 1 1 4 2 3 2 0 2	7 14 12 14 8 8 28 19 21 17 18 6 16	2 5 2 2 3 3 4 1 1 2 3 2 3 3 2 2 2 3 2 2 2 3 2 2 2 3 2 2 2 3 2 2 3 2 2 2 3 3 2 2 2 3 3 2 2 2 2 3 3 2 2 2 2 3 3 2 3 2 2 3 3 3 2 3 3 2 3	1 0 3 2 5 4 2 1 3 1 1 1	0 0 0 0 0 0 0 0 0 0 0 0 0 0 0	0 2 0 0 1 0 1 2 2 3 2 0	31           32           25           35           34           47           37           22           38           32           31           35
NC State*         4-9           at Georgia Tech*         3-10           Maryland*         6-16           at Miami*         5-14           Boston College*         6-10           at Miami*         5-14           Douke*         3-9           Duke*         3-14           Clemson*         9-22           at Virginia*         7-15           Virginia Tech*         7-9           at NC State*         8-13           Wake Forest*         5-11           at Boston College*         6-11           Florida State*         2-9           at Duke*         6-14           FSU (ACC)*         7-13	1-2 1-5 2-7 0-3 2-5 1-2 0-6 <b>5-9</b> 3-4 3-4 3-4 3-5 2-5 0-4 2-3 3-5	0-0 0-0 2-3 0-0 1-2 2-2 5-5 2-4 2-2 2-2 2-2 4-6 4-4 2-4 2-2 2-2 2-2 2-2 2-2 2-2	3-5-8 2-1-3 1-4-5 2-2-4 2-3-5 1-2-3 1-4-5 1-4-5 1-5-6 0-3-3 1-6-7 0-3-3 2-3-5	1 2 4 1 1 4 2 3 2 0 2 2	7 14 12 14 8 8 28 19 19 21 17 18 6 16 19	2 5 2 2 3 3 4 1 1 2 3 2 2 3 2 2 2 2 2 2 2 2 2 2 2 2 2	1 0 3 2 5 4 2 1 3 1 1 1 3	0 0 0 0 0 0 0 0 0 0 0 0 0 0 0 0	0 2 0 1 0 1 2 2 3 2 0 1 1 2 2 1 2 1 2 1 2 1 2 1 2 1 2 1 2 1 2 1 2 1 2 1 2 1 2 1 2 1 2 1 2 1 2 1 2 1 2 2 1 2 2 1 2 2 1 2 2 2 2 2 2 2 2 2 2 2 2 2	31           32           25           35           34           47           37           22           38           32           31           35           31           35           31
NC State*         4.9           at Georgia Tech*         3-10           Maryland*         6-16           at Miami*         5-14           Boston College*         6-10           at Florida State*         3-9           Duke*         3-14           Clemson*         9-22           at Virginia         7-15           Virginia Tech*         7-9           at Roston College*         6-11           Thorida State*         2-9           at Boston College*         6-11           Florida State*         2-9           at Duke*         6-14           Florida College*         6-14           Florida College*         6-14           Ya. Tech (ACC)*         7-13           Ya. Tech (ACC)*         5-12	1-2 1-5 2-7 0-3 2-5 1-2 0-6 <b>5-9</b> 3-9 3-4 3-4 3-5 0-4 2-5 0-4 2-3 3-5 3-5 3-7	0-0 2-3 0-0 1-2 2-2 5-5 2-4 2-2 2-2 2-2 4-6 4-4 2-4 2-2 2-2 2-2 2-2 2-2 2-2	3-5-8 2-1-3 1-4-5 2-2-4 1-2-3 1-2-3 1-4-5 1-4-5 1-4-5 1-4-5 1-4-5 1-5-6 0-3-3 1-6-7 0-3-3 2-3-5 1-7-8	1 2 4 1 1 4 2 3 2 0 2 2 2	7 14 12 14 8 8 28 19 19 21 17 18 6 16 19 15	2 5 5 2 2 3 3 4 1 2 3 4 1 2 3 2 2 2 2	1 0 3 2 5 4 2 1 3 1 1 3 0	0 0 0 0 0 0 0 0 0 0 0 0 0 0 0 0 2	0 2 0 0 1 0 1 2 2 3 2 0 1 1 2 1 1 2 1 1 2 1 1 2 1 2 1 1 2 1 1 2 1 1 2 1 1 2 1 1 2 1 1 2 1 1 2 2 1 2 2 2 1 2 1 2 2 1 2 2 1 2 1 2 1 2 2 1 2 1 2 1 2 2 1 2 1 2 1 2 2 1 2 2 1 2 2 2 2 2 2 2 2 2 2 2 2 2	31           32           25           35           34           47           37           22           38           32           31           35           31           35           31           35           31           35
NC State*         4-9           at Georgia Tech*         3-10           Maryland*         6-16           at Miami*         5-14           Boston College*         6-10           at Florida State*         3-9           Duke*         3-14           Clemson*         9-22           at Virginia Tech*         7-15           virginia Tech*         7-9           at NC State*         8-13           Wake Forest*         5-11           at Boston College*         6-11           Florida State*         2-9           at Duke*         6-14           FSU (ACC)*         7-13           Va. Tech (ACC)*         5-12           Clemson (ACC)*         10-13	1-2 1-5 2-7 0-3 2-5 1-2 0-6 <b>5-9</b> 3-9 3-4 3-4 3-4 3-5 0-4 2-5 0-4 2-3 3-5 3-7 2-4	0-0 2-3 0-0 1-2 2-2 5-5 2-4 2-2 2-2 2-2 4-6 4-4 2-2 2-2 2-2 2-2 2-2 2-2 2-2	3-5-8 2-1-3 1-4-5 2-2-4 1-2-3 1-4-5 1-4-5 1-4-5 1-4-5 1-4-5 1-5-6 0-3-3 1-6-7 0-3-3 2-3-5 1-7-8 1-3-4	1 2 4 1 1 4 2 3 2 0 2 2 2 0	7 14 12 14 8 8 28 19 21 17 17 18 6 16 19 15 24	2 5 5 2 2 2 3 3 3 4 1 2 3 2 2 2 2 2 4	1 0 3 2 5 5 4 2 1 3 1 1 3 0 2	0 0 0 0 0 0 0 0 0 0 0 0 0 0 0 0 0 0 0	0 2 0 0 1 0 1 2 2 3 2 0 1 1 2 2 0 1 2 2 0 1 2 2 0 1 2 2 0 1 2 2 0 1 2 2 0 1 2 2 0 1 2 2 0 1 2 2 2 0 1 2 2 2 0 2 2 2 2 2 2 2 2 2 2 2 2 2	31           32           25           35           34           47           37           22           38           32           31           35           35           35           35           35           35           35
NC State*         4-9           at Georgia Tech*         3-10           Maryland*         6-16           at Miami*         5-14           Boston College*         6-10           at Florida State*         3-9           Duke*         3-14           Clemson*         9-22           at Virginia*         7-15           virginia Tech*         7-9           at NC State*         8-13           Wake Forest*         5-11           at Boston College*         6-11           Florida State*         2-9           at Duke*         6-14           FSU (ACC)*         7-13           Va. Tech (ACC)*         5-12           Clemson (ACC)*         10-13           MSM (NCAA)*         6-10	1-2 1-5 2-7 0-3 2-5 1-2 0-6 <b>5-9</b> 3-4 3-5 3-4 3-5 0-4 2-5 0-4 2-5 0-4 2-3 3-5 3-7 2-4 2-4	0-0 0-0 2-3 0-0 1-2 2-2 5-5 2-4 2-2 2-2 4-6 4-4 2-2 2-2 2-2 2-2 2-2 2-2 2-2	3-5-8 2-1-3 1-4-5 2-2-4 2-3-5 1-2-3 1-2-3 1-4-5 1-4-5 1-4-5 1-4-5 0-3-3 1-6-7 0-3-3 1-6-7 0-3-3 2-3-5 1-7-8 1-3-4 1-3-4 1-5-6	1 2 4 1 1 4 2 3 2 0 2 2 2 0 2 2 0 2	7 14 12 14 8 8 28 19 21 17 17 18 6 16 19 15 24 16	2 5 0 5 2 2 2 3 3 3 4 1 2 2 2 2 2 2 2 4 3	1 0 3 2 5 5 4 2 1 3 1 1 1 3 0 2 2 2 2 2	0 0 0 0 0 0 0 0 0 0 0 0 0 0 0 0 0 0 0	0 2 0 1 0 1 2 2 3 2 0 1 1 2 0 1 2 0 1 0 0 1 2 2 0 1 0 0 1 0 0 0 1 0 0 0 1 0 0 0 0 1 0 0 0 0 0 0 0 0 0 0 0 0 0	31           32           25           35           34           47           37           22           38           32           31           35           35           22
NC State*         4.9           at Georgia Tech*         3-10           Maryland*         6-16           at Miami*         5-14           Boston College*         6-10           at Florida State*         3-9           Duke*         3-14           Clemson*         9-22           at Virginia*         7-15           Virginia Tech*         7-9           at NC State*         8-13           Vake Forest*         5-11           at Boston College*         6-14           Florida State*         2-9           at Duke*         6-14           Florida State*         2-9           at Duke*         6-14           Va. Tech (ACC)*         5-12           Clemson (ACC)*         10-13           Va. Tech (ACC)*         5-12           Clemson (ACC)*         10-13           MSM (NCAA)*         6-10	1-2 1-5 2-7 0-3 2-5 1-2 0-6 <b>5-9</b> 3-9 3-4 3-5 3-4 3-5 3-5 3-5 3-7 2-4 2-4	0-0 2-3 0-0 1-2 5-5 5-5 2-2 2-2 2-2 2-2 4-6 4-4 2-2 2-2 2-2 2-2 2-2 2-2 2-2	3-5-8 2-1-3 1-4-5 2-2-4 2-3-5 1-2-3 1-4-5 1-4-5 1-4-5 1-5-6 0-3-3 1-6-7 0-3-3 2-3-5 1-7-8 1-3-4 1-5-6 1-5-6 1-5-6 1-5-6	1 2 4 1 1 4 2 3 2 0 2 2 2 0 2 2 0 2 0 0 2 0	7 14 12 14 8 8 28 19 19 21 17 18 6 16 19 15 24 16 20	2 5 0 5 2 2 2 3 3 4 1 1 2 3 2 2 2 2 2 4 3 1	1 0 3 2 5 4 2 1 3 1 1 3 1 1 3 0 2 2 0	0 0 0 0 0 0 0 0 0 0 0 0 0 0 0 0 0 0 0	0 2 0 1 0 1 2 2 3 2 0 1 1 2 0 1 2 0 1 0 0 1 2 2 0 0 1 0 0 0 1 0 0 0 0 1 0 0 0 0 0 0 0 0 0 0 0 0 0	31           32           25           35           34           47           37           22           38           32           31           35           31           35           31           35           35           35           35           22           25
NC State*         4.9           at Georgia Tech*         3-10           Maryland*         6-16           at Miamit*         5-14           Boston College*         6-10           at Florida State*         3-9           Duke*         3-14           Clemson*         9-22           at Virginia         7-15           Virginia Tech*         7-9           at NC State*         8-13           Wake Forest*         5-11           Florida State*         2-9           at Boston College*         6-14           Florida State*         2-9           at Duke*         6-14           FSU (ACC)*         7-13           Va. Tech (ACC)*         5-12           Clemson (ACC)*         10-13           MSM (NCAA)*         6-10           Arkansas (NCAA)*         8-12           Wash St (NCAA)*         4-13	1-2 1-5 2-7 0-3 2-5 1-2 0-6 <b>5-9</b> 3-4 3-4 3-4 3-4 3-4 3-4 3-4 3-4	0-0 2-3 0-0 1-2 5-5 2-2 2-4 2-2 2-2 4-6 4-4 2-2 2-4 2-2 2-4 2-2 2-4 2-2 2-4 2-2 2-4 2-2 2-4 2-2 2-4 4-4 2-2 2-4 2-2 2-4 2-2 2-4 2-2 2-4 2-2 2-2	3-5-8 2-1-3 1-4-5 2-2-4 2-2-4 2-2-4 2-3-5 1-2-3 1-4-5 1-3-8 1-3-8 1-5-6 0-3-3 1-6-7 0-3-3 1-6-7 1-3-4 1-3-6 1-2-3 2-6-8	1 2 4 1 1 2 4 2 3 2 2 0 2 2 2 0 2 2 0 3	7 14 12 14 8 8 28 19 19 21 17 18 6 16 19 15 24 16 20 13	2 5 0 5 2 2 2 3 3 3 4 1 1 2 2 2 2 2 2 4 3 1 0	1 0 3 3 2 5 5 4 4 2 1 3 1 1 1 3 0 2 2 0 3	0 0 0 0 0 0 0 0 0 0 0 0 0 0 0 0 0 0 0	0 2 0 1 0 1 2 2 3 2 0 1 2 0 1 2 0 1 2 0 1 2 0 1 2 0 1 2 0 1 2 0 1 2 0 1 2 2 0 1 1 0 0 1 2 2 0 1 1 2 1 0 1 1 2 2 0 1 1 1 1 1 1 1 1 1 1 1 1 1	31           32           25           35           34           47           37           22           38           32           31           35           31           35           31           35           32           31           35           32           33           31           35           32           33           35           32           33
NC State*         4-9           at Georgia Tech*         3-10           Maryland*         6-16           at Miami*         5-14           Boston College*         6-10           at Florida State*         3-9           Duke*         3-14           Clemson*         9-22           at Virginia Tech*         7-15           Virginia Tech*         7-9           at NC State*         8-13           Wake Forest*         5-11           at Boston College*         6-11           at NC State*         8-13           Wake Forest*         5-11           at Boston College*         6-14           FSU (ACC)*         7-13           Va. Tech (ACC)*         5-12           Clemson (ACC)*         10-13           MSM (NCAA)*         6-10           Mash St (NCAA)*         8-12           Wash St (NCAA)*         8-13	1-2 1-5 2-7 0-3 2-5 1-2 0-6 3-9 3-9 3-4 3-4 3-4 3-4 3-5 2-5 0-4 2-3 3-5 2-5 0-4 2-3 3-7 2-4 2-4 1-4	0-0 2-3 0-0 1-2 5-5 5-5 2-2 2-2 2-2 2-2 4-6 4-4 2-2 2-2 2-2 2-2 2-2 2-2 2-2	3-5-8 2-1-3 1-4-5 2-2-4 2-3-5 1-2-3 1-4-5 1-4-5 1-4-5 1-5-6 0-3-3 1-6-7 0-3-3 2-3-5 1-7-8 1-3-4 1-5-6 1-5-6 1-5-6 1-5-6	1 2 4 1 1 4 2 3 2 0 2 2 2 0 2 2 0 2 0 0 2 0	7 14 12 14 8 8 28 19 19 21 17 18 6 16 19 15 24 16 20	2 5 0 5 2 2 2 3 3 3 4 1 1 2 2 2 2 2 2 4 3 1 0	1 0 3 3 2 5 4 2 1 1 3 1 1 1 3 0 2 2 0 3 2 2 0 3 2 2 5 5 4 2 5 5 4 2 5 5 5 6 6 7 7 7 7 7 7 7 7 7 7 7 7 7	0 0 0 0 0 0 0 0 0 0 0 0 0 0 0 0 0 0 0	0 2 0 1 0 1 2 2 3 2 0 1 1 2 0 1 2 0 1 0 0 1 2 2 0 0 1 0 0 0 1 0 0 0 0 1 0 0 0 0 0 0 0 0 0 0 0 0 0	31           32           25           35           34           47           37           22           38           32           31           35           31           35           31           35           35           35           35           22           25



S TarHeelBlue.com

### GET TO KNOW WAYNE

Hobbies: Playing ball and hanging out with
family and friends
Favorite food: My grandmom's shrimp
linguine
Favorite TV shows: Fresh Prince of Bel Air
and Martin
Favorite movie: He Got Game
Favorite musical performers: Lil Wayne,
Jay-Z and T.I.
If I could spend three hours doing
anything, it would be: Hanging out with my
entire family
My best friend on another college team:
Gerald Henderson (Duke)
If I could play another sport at Carolina, it
would be: Baseball
I chose my jersey number because: A
friend of mine, who passed away, wore 22 The best player I've ever guarded: Gilbert
Arenas My greatest sports moment: Game-winner
against Clemson I pretended to be (these players) as a kid:
Michael Jordan and Kobe Bryant
Favorite NBA player: Kobe Bryant
Favorite former Carolina basketball player:
Michael Jordan
This summer I worked on this part of my
game: Everything
I did this for fun this summer: Hung out
with friends and family
Non-basketball skill (or activity) I wish I
could do better: Play tennis
People in history I'd most like to meet:
Martin Luther King Jr. and Malcolm X
The best advice I ever received (and who
told me that): "Be led by your dreams, not
pushed by your problems" - Coach Williams
My most prized possessions are: My All-
America rings and my Final Four ring
Post-school ambition: To be a successful
player in the NBA
The best things about going to school at
Carolina is: Campus and the fans
The best part about being a Tar Heel
basketball player is: Being part of a great
tradition of excellence
The best thing about Coach Williams is:
He is sincere and truly cares about each and
every one of his players

17 points against Wake Forest, including a three-pointer made while practically falling out of bounds in front of the Wake bench to beat the buzzer at the end of the first half • Fifth straight game with at least three 3FGs, the longest stretch in his career.

March: Sensational second half in the comeback win at Boston College as he scored 16 of his 18 points • Missed all four of his field goal attempts in the first half, then hit 6 of 7 in the second • Tied his season and career high with three steals • Hit two three-pointers the first cut BC's lead to six and the second gave Carolina a 71-67 lead • Won UNC's defensive player of the game award for the second time • Scored 16 points, including a key basket with 3:03 to play that tied the game at 68-all, in the win at Duke.

**ACC Tournament:** Earned first-team all-tournament honors for the

second year in a row after averaging 19.3 points, 5.7 rebounds and 2.7 assists per game • Shot 57.9 percent from the floor (22 of 38) and 50 percent from three-point range (8 of 16) • Scored a teamhigh 24 points on 10 of 13 shooting from the floor and added four assists and two steals in the championship game vs. Clemson • Most points by a Tar Heel in an ACC final since Jerry Stackhouse had 24 in 1995 • Three-point play with 15:35 to play broke a 49-all tie and gave UNC the lead for good • After UNC built a 13-point lead, Clemson scored eight straight points to close with five, but Ellington made a jumper from the left wing with 6:17 left to thwart the Tigers' rally.

Scored in double figures in six straight ACC Tournament games, including 19 vs. Florida State, 15 vs. Virginia Tech and 24 vs. Clemson in 2007-08 • Scored 11 secondhalf points against the Seminoles and 10 second-half points vs. the Hokies • In the semifinal win over Virginia Tech, hit a three-pointer to the game at 59-all with 3:14 to play, then hit another three to tie at 64-all with 2:05 remaining • Free throws (made last two of a three-shot foul) with 1:28 to play gave UNC its first lead of the second half • Tied his career high with eight rebounds and blocked a career-best two shots against the Hokies.

NCAA Tournament: Earned 2008 NCAA All-East Regional honors after leading the Tar Heels to their 17th Final Four appearance • Averaged 16.0 points in five games with a high of 20 against Arkansas in the second round • Had 18 points and six rebounds in Final Four vs. Kansas • Scored 13 second-half points, including eight in the opening nine minutes helping cut a 17-point halftime deficit to four • Made 3 of 17 from threepoint range and had no assists and eight turnovers in the last three games • Averaged 5.6 rebounds in the five games • Led all scorers with 20 points against Arkansas on 8 of 12 shooting • Had 16 points and six rebounds against Mount St. Mary's.

### FRESHMAN SEASON (2006-07)

Started 37 of 38 games (all but Senior Day) • Third on the team in scoring (11.7 ppg) and led the team with 66 three-point field goals • Hit at least one three-pointer in 33 of 38 games • Made two or more three-pointers 22 times, including all three ACC Tournament games and six of last 11 games . Scored in double figures 27 times with highs of 19 against Gardner-Webb and Ohio State • Had 48 assists and only 14 turnovers in regular-season ACC games • Had more assists than turnovers in 11 of the last 17 games and 19 overall • Converted 83.6 percent from the free throw line • Had a streak of 20 straight made free throws snapped in the Michigan State game • Made 34 of his last 38 free throws (.895).

### 2006-07 GAME HIGHLIGHTS

**November:** Earned ACC Rookie of the Week honors for his play against Ohio State and Kentucky • Scored 19 points against Ohio State on his 19th birthday • Hit three three-pointers in the win over Ohio State • Scored 17 of his 19 points against Ohio State in the

### second half.

**December:** Led the Tar Heels with 17 points in the win over Kentucky • Had a season-high seven rebounds against High Point • Had four assists and no turnovers against UNC Asheville • Went 3 for 3 from three-point range vs. Florida Atlantic • Had a seasonlow three points in the win at Saint Louis • Made 12 of 19 threes in a three-game stretch against Rutgers, Dayton and Penn • Made a seasonhigh five three-pointers (in six attempts) and had 17 points against Rutgers. **WAYNE ELLINGTON** 

January: Earned defensive player of the game honors for the first time against Penn • Went 3 for 12 from the floor, but had five assists against the Seminoles • Hit 5 of 8 shots from the floor (11 points) and added four assists in win at Clemson • Led all scorers on both teams with 18 points at Wake Forest • Tied his season high with eight field goals • Took a seasonhigh 15 shots and scored 14 points in the win at Arizona • Scored eight in the first half when he hit two three-point goals • Had 14 points, four assists and two steals vs. Miami • Went 3 for 5 from threepoint range.



# PLAYER PROFILESCAROLINABASKETBALL

background: Bob Lever



*February*: Scored 17 points, his second-highest ACC figure, in the loss at Maryland • Added a season-high six assists and five boards.

<u>March</u>: Scored 14 points and had three assists in a season-high 31 minutes at Georgia Tech.

**ACC Tournament:** Earned firstteam all-tournament honors after averaging 14.7 points and leading UNC in scoring in two of three wins • Shot 48.3 percent from the floor (14 of 29), 50 percent from three-point range (6 of 12) and was 10 for 10 from the free throw line • Led all scorers with 18 points and was UNC's defensive player of the game in quarterfinal win over Florida State • Shared UNC scoring honors with 16 points in the championship game win over NC State • Made 6 of 8 field goal tries in finals • Joined on all-tourney team by Brandan Wright and Ty Lawson, the first time in ACC history more than one freshman on a team won first-team honors.

**NCAA Tournament:** Had 12 points, six rebounds and five assists vs. Eastern Kentucky and hit two three-pointers for the fourth game in a row • Equaled his season low with one field goal against Michigan State • One of three Tar Heels in double figures with 12 points against USC • Had a spectacular reverse lay-up that gave Carolina a 67-59 lead with 4:40 to play.

### PREP/PERSONAL

Second-team USA Today All-America selection • Played in All-Star Game, McDonald's Jordan Classic and Nike Hoop Summit • McDonald's and Parade All-America selection • Won three-point contest at McDonald's Game • Tied event record with 31 points to lead United States to a win in 2006 Nike Hoop Summit (Tyler Hansbrough scored 31 in 2005 game) • Named Co-Most Valuable Player in Philadelphia by the Markward Basketball Club • Shared MVP honors with teammate Gerald Henderson, now a junior at Duke • Coached at Episcopal by Dan Dougherty • Led Episcopal to 27-4 record as a senior and 25-3 mark as a junior • Ranked

No. 1 in Philadelphia in 2005 and 2006 • Episcopal went 20-0 in the league and won the conference title in his last two seasons (school does not play in state tournament) • Averaged 21.9 points, 8.3 rebounds, 3.2 assists and shot 39 percent from three-point range as a senior • Averaged 21 points, five boards, three assists and shot 43 percent from beyond the arc in 2005 • Two-year letterman on the track team (high, triple and long jumps) • Originally attended Daniel Boone High School in Reading, Pa. • Scored 2,211 career points, including 455 at Daniel Boone and 1,756 at Episcopal Academy • Majoring in communication studies.




### CAROLINABASKETBALLPLAYER PROFILES

195 • junior • clinton, md. • oak hill academy (va.)

# ty LANSON #5



TY LAWSON




#### **CAREER NOTES**

Is 16th in UNC history with 378 assists • Has only 153 turnovers, an assist-error ratio of 2.47 to 1 • Averaging 5.4 assists per game, fifthbest in UNC history (behind only Ed Cota, Raymond Felton, Phil Ford and Kenny Smith) • Has more assists than turnovers in 56 of 70 games, including 42 of his last 48 games • Has scored in double figures 47 times with a career high of 26 at Rutgers on Dec. 16, 2007 • Has six 20-point games – three on the road and three at neutral sites • Top scoring games in the Smith Center are 17 points against Kent State and UNC Asheville • Handed out 10 assists in three games (Nevada, Miami and Boston College) • Made multiple three-pointers in 17 contests • Named to the ACC All-Freshman Team in 2006-07.

Made himself eligible for the 2008 NBA Draft but did not sign with an agent and chose to return to school on June 16, retaining his collegiate eligibility.

#### JUNIOR SEASON (2007-08)

Led the team in assists with 165 and was one of four Tar Heels averaging double figures in scoring •



#### Averaged 16.1 points in the eight games prior to being injured on Feb. 3 • Finished the year at 51.5 percent from the floor and 83.5 percent from the free throw line • Was 35 for 41 from the line in his final 11 games • Would have likely earned All-ACC honors, but missed six full conference games due to an injury • Honorable mention All-ACC selection • NABC All-District selection • One of 16 finalists for the Bob Cousy Award • Averaged 12.7 points, 5.2 assists (third in the ACC) and 1.6 steals and had an assist-error ratio of 2.36 to 1. which was No. 1 in the ACC • Led Tar Heel attack that was first in the ACC in scoring, field goal percentage, assists and assist-error ratio • More assists than turnovers in 26 of 32 games • Sixth in the ACC in free throw percentage at 83.5, 14.7 percentage points higher than the previous season • Scored in double figures 23 times with a career-high of 26 at Rutgers • Four 20-point games (26 at Rutgers, 23 vs. Old Dominion, 23 at Miami and 21 vs. Mount St. Mary's) • Missed seven full games and most of two others due to two separate ankle injuries • Had 45 assists, 21 turnovers and averaged 11.0 points in 11 games after returning to the lineup on March 1 • Had 20 assists and just one turnover in consecutive wins over Miami and Boston College prior to getting injured at Florida State on Feb. 3 • First Tar Heel to record double-doubles in points and assists in back-toback games since Felton in 2005.

#### 2007-08 GAME HIGHLIGHTS

**<u>Pre-ACC</u>**: Picked up three early fouls in the opening win at Davidson and had just one assist in that game, but he hit two clutch free throws in the final minute to preserve the road victory • Scored a then-career-high 23 points and helped UNC shoot

Leverone	Bob Leverone		P	TH CAN	A Dom				ĺ		an bu the vie	uls in d had it he l e fina ctory b poin	l just hit tv l min • Sc	one vo c iute	e assi clutch to pi d a t	is h re tł
				LAWSON	'S CAR		гізтіс	s								
MIN	AVG	FGM-A	РСТ	3FGM-A	PCT	FTM-A	PCT	OFF	DEF	REB	AVG	Α	то	в	S	
977	25.7	141-282	50.0	31-87	35.6	75-109	68.8	27	85	112	2.9	213	83	4	58	
810	25.3	140-272	51.5	30-83	36.1	96-115	83.5	15	72	87	2.7	165	70	1	51	
787	25.5	281-554	50.7	61-170	35.9	171-224	76.3	42	157	199	2.8	378	153	5	109	

TarHeelBlue.com>

CARDLINA BASKETBAL

GP-GS

38-31

32-29

70-60

YEAR

2006-07

2007-08

TOTALS

AVG

10.2

12.7

11.3

PTS

388

406

794


## PLAYER PROFILES CARO MABASKETBALL

70.9 percent against Old Dominion • Scored a career-high nine field goals on 11 attempts • Sprained his right ankle in the BYU game and did not play the final 38 minutes • Was unable to play at Ohio State • Returned to the starting lineup in the win at Kentucky and had 10 points and six assists • Scored 19 of his career-high 26 points in the first half at Rutgers • Added six rebounds, five assists and four steals • Had 15 points, six assists, four steals and just one turnover against UC Santa Barbara • Sparked a 19-0 run at the end of the first half and start of the second to lead UNC past Nevada • Scored six of Carolina's eight points in the final 49 seconds of the first half to give UNC a 14-point lead at the break • Finished with 16 points, six rebounds, a career-high 10 assists and a career-high five steals • First career double-double and UNC's first in points and assists since Felton in 2005 • Had 17 points and seven assists and matched his career-high with three three-pointers against Kent State.

January: Had 16 points, eight assists and six rebounds in overtime win at Clemson • Drove into the lane and pitched to Wavne Ellington for the winning threepointer • Also assisted on UNC's last three baskets in regulation • Sensational offensive game against UNC Asheville as he had 17 points, seven assists and no turnovers • Scored 16 points, all in the second half, and had five assists without a turnover in the 93-62 win over NC State • Made a career-high four from three-point range • Scored UNC's first 10 points of the second half • Sensational in the win at Miami as he posted his second double-double with 23 points and 10 assists against just one turnover • Scored 15 of his points in the first half, then had seven assists in the second half • Driving, off-

#### LAWSON'S CAREER HIGHS

Points: 26 at Rutgers (12/16/07)
Field Goals: 9 on three occasions,
most recently at Miami (1/23/08)
Three-Pointers: 4 vs. NC State
(1/12/08)
Free Throws: 8 vs. Boston College
(1/31/08)
Rebounds: 8 at Saint Louis (12/22/06)
& at Duke (2/7/07)
Assists: 10 on three occasions, most
recently vs. Boston College (1/31/08)
Turnovers: 7 at Clemson (1/17/07)
Steals: 5 vs. Nevada (12/27/07)



**TarkeelBlue.com** 

38

2008-09

balance basket and free throw with one second to play gave the Tar Heels a 47-40 lead at the break • Was devestatingly effective for the second game in a row as he posted his second straight double-double with 16 points, 10 assists and zero turnovers against Boston College • Matched his career high in assists • Made a career-high eight free

#### TY LAWSON, GAME-BY-GAME 2006-07 Game 3FG FT REB то BLK STL MP vs. Sacred Heart vs. Winthrop 0-1 2-2 4-7 1-3-4 10 18 4-6 2-5 1-3 2-2-4 18 9 С Gardner-Webb 4-5 1-1 0-0 0-1-1 9 17 vs. Gonzaga 4-5 1-2 2-2 1-2-3 11 23 vs. Tennessee 5-9 1-3 3-4 1-0-1 14 0 24 Ohio State 6-12 1-1-2 3-6 1-1 13 0 22 0-0-0 27 Kentucky\* 1-2 1-2 2-2 3-6 3-7 0-2 5-6 0-2-2 0-2 0-1 0-3-3 High Point\* 11 27 26 0 UNC Asheville' 0 6 Florida Atlantic\* 5-6 0-0 1-2 0-0-0 11 19 at Saint Louis' 4-11 1-7-8 33 2-2 12 Rutaers' 2-6 0-2 2-3 0-4-4 6 25 1 Dayton' 0-1 1-3 1-2-3 5 19 2-4 0 Penn\* 0-1 0-0 0-1-22 Florida State\* 2-6 0-0 0-0 0-3-3 26 4 0 Virginia\* 2-3 1-2 5-7 0-2-2 10 20 0 at Virginia Tech' 6-10 2-3 2-3 16 24 **3**-0-3 0 at Clemson\* 0-0 1-4 0-1 1-0-0 22 26 Georgia Tech' 2-5 1-2 2-5 0-5-5 0 at Wake Forest 5-8 15 2-4 3-4 0-1-1 1 21 8-14 1-5 1-2 18 30 at Arizona 1-2-3 0 Miami\* 0-0 0-0-0 20 5-8 3-5 13 0 at NC State\* 8-12 6-12 3-4 3-4 0-0-0 21 15 <u>31</u> 25 2-4 0 at Duke\* 0-2 2-6-8 0 Wake Forest 3-7 1-2 0-0 0-2-2 0 21 Virginia Tech\* 6-14 13 39 1-4 0-2 1-2-3 0 1-5-6 at Boston College 4-6 1-2 4-4 13 0 NC State\* 0-1 0 20 2-5 1-2 2-2-4 5 at Maryland\* 3-7 1-2 0-1 1-4-5 23 at Georgia Tech 2-6 0-2 2-2 1-1-2 6 0 25 Duke 4-8 0-1 4-5 0-1-1 12 0 29 vs. FSU (ACC) 4-8 0-2 6-6 0-4-4 14 0 29 vs. BC (ACC)\* 4-9 0-3 2-2 2-2-4 10 0 <u>31</u> 30 vs. NC State (ACC)\* 5-10 1-3-4 0-1 3-4 13 0 vs. EKU (NCAA)\* 0-1 0-4-4 23 5-9 2-2 12 0 vs. Mich St (NCAA)\* 6-10 5-6 2-3-5 20 36 3-5 vs. USC (NCAA)\* 2-10 0-3 0-1 2-5-7 32 Δ vs. G'town (NCAA)\* 2-9 1-4 0-0 0-0-0 40

				2007-0	8						
Game	FG	3FG	FT	REB	PF	PTS	Α	то	BL	K STL	MP
at Davidson*	2-7	0-1	4-5	0-1-1	3	8	1	4	0	0	21
lona*	4-7	2-4	3-3	0-2-2	1	13	9	4	0	3	24
SC State*	3-7	0-3	3-3	0-0-0	4	9	8	3	0	2	26
vs. Old Dominion*	<b>9</b> -11	2-2	3-4	0-1-1	3	23	6	3	0	2	27
vs. BYU*	0-1	0-0	0-0	0-0-0	0	0	0	0	0	0	2
at Ohio State				DNP - s	praine	d right a	ankle				
at Kentucky*	3-4	0-0	4-6	0-1-1	4	10	6	4	0	2	24
at Penn*	5-7	0-1	4-4	0-1-1	4	14	4	3	0	2	21
at Rutgers*	<b>9</b> -15	2-5	6-6	0-6-6	2	26	5	2	0	4	30
Nicholls State*	3-7	0-1	6-8	1-3-4	1	12	5	2	0	0	33
UCSB*	7-10	1-2	0-0	0-1-1	1	15	6	1	0	4	25
Nevada*	6-13	0-2	4-6	2-4-6	2	16	10	4	0	5	29
Valparaiso*	2-6	1-4	1-2	0-4-4	2	6	4	3	1	2	32
Kent State*	7-11	3-5	0-1	0-1-1	0	17	7	3	0	1	32
at Clemson*	5-13	0-2	6-7	1-5-6	4	16	8	5	0	1	36
UNC Asheville*	6-12	1-4	4-4	1-4-5	0	17	7	0	0	3	28
NC State*	6-11	4-6	0-0	1-0-1	0	16	5	0	0	2	27
at Georgia Tech*	6-13	0-2	1-1	<b>3</b> -2-5	1	13	5	4	0	1	33
Maryland*	4-9	2-6	1-2	0-4-4	4	11	4	3	0	0	31
at Miami*	9-16	2-3	3-3	1-4-5	1	23	10	1	0	1	33
Boston College*	4-6	0-2	<b>8</b> -9	0-3-3	1	16	10	0	0	3	28
at Florida State*	2-2	0-0	0-0	0-0-0	0	4	0	0	0	1	4
Duke				DNP - s	praine	d left ar	nkle				
Clemson				DNP - s	praine	d left ar	nkle				
at Virginia				DNP - s	praine	d left ar	nkle				
Virginia Tech				DNP - s	praine	d left ar	nkle				
at NC State				DNP - s	praine	d left ar	nkle				
Wake Forest				DNP - s	praine	d left ar	nkle				
at Boston College	1-5	0-2	2-2	0-1-1	3	4	5	1	0	2	21
Florida State	4-6	2-3	0-0	0-2-2	1	10	3	0	0	0	20
at Duke	4-10	0-2	2-2	1-2-3	1	10	3	2	0	3	23
FSU (ACC)*	2-4	0-2	4-6	0-1-1	2	8	3	2	0	0	21
Va. Tech (ACC)*	1-7	1-2	2-2	0-3-3	2	5	1	4	0	2	24
Clemson (ACC)*	4-10	0-2	4-6	<b>3</b> -2-5	4	12	8	4	0	0	28
MSM (NCAA)*	7-9	2-3	5-6	0-1-1	1	21	4	0	0	4	18
Arkansas (NCAA)*	6-9	2-4	5-5	0-4-4	2	19	7	0	0	0	24
Wash St (NCAA)*	5-11	1-3	1-2	0-5-5	1	12	0	2	0	0	26
Louisville (NCAA)*	2-5	1-3	6-6	0-2-2	0	11	9	4	0	1	31
Kansas (NCAA)*	2-8	1-2	4-4	1-2-3	1	9	2	2	0	0	28

### CAROLINABASKETBALLPLAYER PROFILES

#### GET TO KNOW TY

Hobby: Shopping
Favorite video game: Grand Theft Auto
Favorite food: Fettuccini Alfredo
Favorite TV shows: Spongebob and The
Fresh Prince of Bel Air
Nobody can believe I watch: Entourage
Favorite movie: Love Don't Cost a Thing
Favorite musical performers: Lil' Wayne
If I could spend three hours doing
anything, it would be: Chilling with friends
at the mall
My best friend on another college team:
Joel Barkers
If I could play another sport at Carolina, it
would be: Soccer
I chose my jersey number because:
Marcus Ginyard has No. 1
The best player I've ever guarded: LeBron
James
My greatest sports moment: Making the Final Four
I pretended to be (this player) as a kid:
Allen Iverson
Favorite NBA player: LeBron James
Favorite NBA team: Phoenix Suns
Favorite former Carolina basketball player:
Shammond Williams
This summer I worked on this part of my
game: Shooting
My favorite class: Psychology, because the
professor is funny
Talent I have outside of basketball:
Everything
Non-basketball skill (or activity) I wish I
could do better: Rapping
Person in history I'd most like to meet:
Ben FranklinAlways wondered what he
was thinking
Person I admire the most and why: My
Pops
The best advice I ever received: "It's my
world." - KD
My most prized possession is: Everything
Iown
Post-school ambitions: NBA and being
happy
My SportsCenter dream highlight would
<b>be:</b> Dunking on somebody, shattering the
glass and then running into the crowd. Then
the announcer starts to play, "Superman Dat,"
and everybody starts to do the dance.
The best thing about going to school at
Carolina is: The fans
The best part about being a Tar Heel
basketball player is: Being a part of tradition
The best thing about Coach Williams is:
His awkward comedy

throws • Helped UNC score 38 transition points.

**February:** Played only 3:48 at Florida State before suffering a sprained left ankle • Did not return to the game • Became entangled with a defender after driving into the lane and was wrestled to the ground, twisting his ankle in the process • Had scored the first two baskets of the game and helped UNC get off to an 8-1 start.


**March:** Played 21 minutes and was key in comeback win at Boston College • Had five assists and only one turnover • Played solid defense in the second half on Tyrese Rice, holding the BC guard to four field goals after he torched UNC for 34 points in the first half • Only field goal of the game was a baseline drive for a reverse layup that gave UNC a 64-63 lead • Had 10 points, three assists and three steals in win at Duke • Had a steal with 55 seconds left to play and UNC leading by four that helped clinch the victory.

**ACC Tournament:** Scored 12 points, 10 in the second half, and added eight assists in champion-ship game win over Clemson • Had two layups and an assist in a run that helped UNC race out to a 10-point lead midway through the second half • Most points and assists since Jan. 31 • Helped the Tar Heels shoot 56.7 percent in the second half.

<u>NCAA Tournament:</u> 2008 NCAA East Regional All-Tournament selection • Five-game totals included 14.4 points and 4.4 assists per game and shot 52.4 percent from the floor (22x42) and 91.3 percent from the free throw line (21x23) • Had eight turnovers in 127 minutes (one every 15.9 minutes) • Was not officially credited with an assist against Washington State, although a review of the game tape showed at least four • Had 11 points and nine assists and helped UNC shoot 53.4 percent from the floor against Louisville in regional final • Threepointer from the left corner gave UNC a 71-64 lead with 5:03 to play • Two-game totals in first and second round wins included 40 points, 11 assists and zero turnovers • Made 13 of 18 shots from the floor (72.2 percent), 4 of 7 from threepoint range (.571) and 10 of 11 free throws (.909) • In the two games in Raleigh, he had 21 points, four assists and four steals against Mount St. Mary's and 19 points and seven assists against Arkansas • Led a Tar Heel attack that averaged 110.5 points, shot 64.0 percent from the floor and averaged 26.5 assists and 8.0 turnovers in the two games.

#### FRESHMAN SEASON (2006-07)

Season Notes: Earned ACC allrookie team honors • Led the ACC in assist-turnover ratio (2.57 to 1) and was third in assists per game (5.6) • Had 184 assists and 64 turnovers in his 31 starts • Had more assists than turnovers 32 times (16 straight to end the year;



also had 13 straight in another stretch) • Led the team with 213 assists (tied for ninth-best at UNC single-season) and was fourth in scoring (10.2 points per game) • Had 101 assists and 29 turnovers in the last 16 games (3.48 to 1 ratio) • Had 45 assists and 13 turnovers in seven postseason games • Averaged 12.5 points in 10 road games • His top six scoring outputs came away from the Smith Center • Scored in double figures 22 times with highs of 21 at NC State, 20 vs. Michigan State and 18 at Arizona • Had 109 free throw attempts, thirdmost on the team • Made 22 of his last 27 free throw attempts • One of 17 national candidates for the Bob Cousy Award • Earned ACC Freshman of the Week honors for his play at Wake Forest (Jan. 24) and Arizona (Jan. 27) • Voted most improved player by his teammates and coaches.

#### 2006-07 GAME HIGHLIGHTS

**November:** Made his first start as a Tar Heel against Ohio State and had five assists and no turnovers to go along with 13 points in the win over the Buckeyes. **December:** Handed out seven assists against Kentucky • Had 11 points, eight assists and four steals and helped UNC shoot 66.1 percent from the floor against Florida Atlantic • Had 12 points, eight rebounds and eight assists in win at Saint Louis • Had nine assists and zero turnovers against Rutgers • Played only 19 minutes against Dayton after suffering a fall on a drive to the basket on which he bruised his right wrist.

January: Matched his season high with four steals against Florida State • Scored 16 points and added six assists, four turnovers and three steals in loss at Virginia Tech • Had 10 points and four assists in the final four minutes as UNC rallied from 20 down to within three • Scored all 15 of his points in the second half of the win at Wake Forest • Added five assists and three steals • Played one of his finest games in the 92-64 win at Arizona • Scored 18 points and had eight assists, just one turnover and four steals (matched season high) · Helped force Arizona senior guard Mustafa Shakur into eight turnovers • Made a season-high eight field goals • Helped Carolina

2008-09

(<sup>2</sup>2 39

# PLAYER PROFILESCAROLINABASKETBALL

shoot 56.8 percent in the second half and 51.3 for the game • Hit a season-high three three-pointers and had 13 points and three assists vs. Miami.

*February*: Scored a season-high 21 points, had seven assists and one turnover in loss at NC State • Had 15 points, eight rebounds and four assists in win at Duke • Scored 11 of his 15 points in the second half, including nine in the last 5:52 • Jumper tied the game with 5:52 to play, driving lay-up and threepoint play gave UNC a seven-point lead with 1:46 left, lefty lay-up in traffic at 0:46 upped the lead back to four and two free throws with five seconds to play were the final points of the game • Had 13 points, five assists and one turnover in home loss to Virginia Tech • Had shots to win at end of regulation and overtime, but missed a threepointer to end the second half and had his drive blocked from behind at the end of OT • Had 13 points, six rebounds and seven assists in win at Boston College • Helped Carolina shoot 51.9 percent in road win • Tied his season high with nine assists at Maryland.

**March:** Had 12 points, five assists and just one turnover in home win over Duke • Helped Carolina shoot 50 percent from the field.

ACC Tournament: Earned firstteam all-tournament honors after scoring 12.3 points per game, with 20 assists and four turnovers and helping UNC shoot 52.7 percent from the floor in the three wins • Had 14 points, eight assists and three steals vs. Florida State, 10 points and eight assists vs. Boston College and 13 points, four assists in final vs. NC State • Had two turnovers in quarterfinals, then just two over the next 61 minutes • Helped limit BC guard Tyrese Rice to 1 of 9 shooting, a day after Rice scored 32 points in the quarterfinals • Was UNC's defensive player of the game vs. NC State.

NCAA Tournament: Averaged

16 points, 4.5 rebounds, 7.5 assists and 1.5 turnovers in the first two rounds • Had 20 points with eight assists and one turnover against Michigan State • Helped UNC score 81 points, tops against the Spartans all year • Had six assists and no turnovers in first half as UNC built an eight-point edge • Made 5 of 7 three-pointers in the two games • Had four points, seven rebounds, four assists, one turnover and three steals vs. the Trojans • Picked up two fouls in the first half that limited his aggressive play • Equaled his second-lowest scoring output of the year and fewest since he had two points at Clemson on Jan. 17 • Fourth time in the last five game he had only one turnover • Had six assists and five turnovers against Georgetown (as many turnovers as he had in previous four games combined).

#### PREP/PERSONAL

Led Oak Hill Academy to a 42-1 record as a senior (won their

first 42 games) • First-team USA Today All-America selection • Averaged 23.8 points, 9.1 assists and five steals in 2006 • Shot 63 percent from the floor, including 42 percent from three-point range • Had a season-high 37 points, one of nine games in which he scored 30 or more • Had a season-high 18 assists and had double-digit assists 18 times • Played for coach Steve Smith • Participated in McDonald's All-Star Game, Jordan Classic and Nike Hoop Summit • McDonald's and Parade All-America selection • Had 17 points and six assists in Nike Hoop Summit • Also played soccer for one year at Oak Hill • Most Valuable Player at Oak Hill in 2005 • Most Valuable Player at World Juniors Tournament in France in June 2005 • Attended Bishop McNamara High School in Forestville, Md., for two years · Majoring in exercise and sport science.

background: Bob Leverone

Bob Levero





CAROLINABASKETBALLPLAYER PROFILES

junior • torrance, calif. •



DEON THOMPSON

# THE THOMPSON FILE Full Name: Deon Marshall Thompson Born: Sept. 16, 1988, in Torrance, Calif. Mother: Pat Thompson Prep Coach: George Tachibana Major: Sociology

#### **CAREER NOTES**

Averaging 6.6 points and 3.6 rebounds in 77 games as a Tar Heel • Shooting 50.6 percent from the floor • Scored his 500th career point in the Final Four against Kansas.

#### SOPHOMORE SEASON (2007-08)

Led UNC in blocks with 51 • Carolina's fifth-leading scorer at 8.4 points per game • Started 38 games at power forward • Third-leading rebounder at 4.8 per game • Scored in double figures 14 times with highs of 17 vs. Boston College and 16 vs. NC State and Arkansas • Scored eight or more points in 14 straight games prior to being injured on a breakaway attemp at Virginia on Feb. 12 • Began the year 3 for 16 (.188) from the free throw line, but made 41 of his last 58 (.707).

#### 2007-08 GAME HIGHLIGHTS

**Pre-ACC:** Had 13 points, six boards and two blocks against Iona • Had 14 points and seven rebounds at Ohio State • Scored 10 of his 14 in the second half, in which UNC rallied from a three-point deficit • Scored eight points in an 11-2 Tar Heel run that gave UNC a 53-42 lead • First career double-double with 12 points and 10 rebounds at Penn • Had nine rebounds (five offensive) and three blocked shots at Rutgers • Career-high 12 rebounds, including six on the offensive glass vs. UC Santa Barbara • Blocked a career-high five shots and added 11 points, eight rebounds and three assists against Valparaiso • Blocks helped key the 27-2 run in the second half that secured the win.

January: Had eight points, five boards, two blocks and two steals against Kent State • An active game at Clemson with nine points, seven boards, a career-high four assists and two steals . Matched his career high with six offensive rebounds against UNC Asheville • Finished with eight points and nine rebounds • Scored a then-career-high 16 points against NC State • Had 10 points and three blocks in the first half as UNC built a 43-13 lead • Attempted a career-high 15 shots from the floor • Strong game on both ends of the floor against Boston College - won his first-ever de-



fensive player of the game award and scored a career-high 17 points (13 in the first half) • Also tied his career highs with four assists and three steals • Made a career-high eight field goals in 10 attempts • Was 6 for 7 from the floor in the opening half as UNC built a 47-31 lead • All three steals led to Tar Heel baskets • Helped UNC force 17 turnovers and limit the Eagles to 42.4 percent shooting from the floor.

torrance hs

**Ebruary:** Had 11 points and five rebounds and was UNC's defensive player of the game at Florida State. • Scored eight of his 11 points in the first half as Carolina weathered the loss of Ty Lawson and kept a 31-29 lead at the half • Made 5 of 6 shots from the floor and had 12 points and five rebounds before fouling out in home loss against Duke • Played 18 minutes due to foul trouble • Picked up his fourth with 17 minutes to play

and UNC trailing by four points • Scored nine points in the opening half then added a three-point play to pull UNC within a point early in the second half • Had eight points, eight boards and two blocks in the double-OT win over Clemson • Had a big block on James Mays with 1:03 to play in regulation and the Tigers holding an 82-80 lead • Scored 12 points, eight in the second half, and had six rebounds and two steals despite playing with a hyperextended left knee for the last 36 minutes in the win at Virginia • Suffered the injury when he was fouled from behind on a breakaway attempt after he stole the ball near midcourt.

**March:** Had eight points, three assists and two blocked shots in the home win over Florida State • Scored seven points, grabbed nine rebounds (five offensive) and blocked a career-high tying five shots in the win at Duke • Helped UNC block 15 shots, second-

	-																				- 13
THOMPSON'S CAREER STATISTICS																					
	YEAR	GP-GS	MIN	AVG	FGM-A	РСТ	3FGM-A	PCT	FTM-A	PCT	OFF	DEF	REB	AVG	Α	то	в	S	PTS	AVG	
	2006-07	38-1	473	12.4	77-138	55.8	0-0		24-37	64.9	40	53	93	2.4	16	36	17	18	178	4.7	
	2007-08	39-38	836	21.4	142-295	48.1	0-0	—	44-74	59.5	74	113	187	4.8	41	53	51	27	328	8.4	
	TOTALS	77-39	1309	17.0	219-433	50.6	0-0	-	68-111	61.3	114	166	280	3.6	57	89	68	45	506	6.6	



# PLAYER PROFILES CAROLINABASKETBALL

most in UNC history • Four of his offensive rebounds led to seven points.

DEON THOMPSON 🕰

**ACC Tournament:** Had eight points, 10 rebounds and four blocks in the three wins • Made 3 of 15 shots from the floor • Carolina's defensive player of the game against Florida State • Did not score against Virginia Tech, the first time all year he failed to register a point • Had five rebounds, two blocks and two steals in the championship game against Clemson.

NCAA Tournament: Scored in double figures in three of the five NCAA Tournament games • Had 10 points against Louisville and six points, eight rebounds against Washington State in Charlotte • Key basket in the lane gave UNC a 68-64 lead over Louisville • Made 14 of 16 shots from the floor (87.5 percent) and averaged 15.5 points in opening weekend wins over Mount St. Mary's and Arkansas • The 31 points mark the highest back-to-back scoring totals in his career • Made all eight of his field goal attempts, scored 16 and added three assists and three blocks in 108-77 win over the Razorbacks • Had 15 points and eight rebounds against Mount St. Mary's • Scored nine first-half points (one more than he scored in three ACC Tourney games the previous week) • Was 6 for 8 from the floor and added four offensive boards.

#### FRESHMAN SEASON (2006-07)

Made 14 of his last 19 shots from the floor over the last six games • Shot 55.8 percent from the floor • Eleven of his last 16 rebounds came on the offensive glass • Scored in double figures twice -14 at Arizona and in the NCAA Tournament vs. Georgetown • Scored nine points against High Point, his highest output off the bench until the Georgetown game • Scored six points in nine minutes (3 of 4 from the floor) in the win over Ohio State, then the No. 1 ranked team in the coaches poll • Grabbed five rebounds in the win over Tennessee • Had eight points and three assists against Florida Atlantic • Scored eight points, including six straight UNC points

#### THOMPSON'S CAREER HIGHS

Points: 17 vs. Boston College (1/31/08) Field Goals: 8 vs. Boston College (1/31/08)

Free Throws Made: 5 vs. High Point (12/9/06)

Offensive Rebounds: 6 vs. UC Santa Barbara (12/22/07), UNC Asheville (1/9/08)

Rebounds: 12 vs. UC Santa Barbara (12/22/07)

Assists: 4 at Clemson (1/6/08), vs.

Boston College (1/31/08) Turnovers: 4 vs. Dayton (12/31/06) at

Davidson (11/14/07) Blocks: 5 vs. Valparaiso (12/30/07), at

Duke (3/8/08) Steals: 3 vs. Georgia Tech (1/20/07), vs.

Boston College (1/31/08)

in a key second-half run, in the win over Virginia • The Cavaliers led 46-41 before Thompson scored three straight UNC baskets • Also added two blocks and two steals in an active 13-minute stint • Scored all seven of his points in the first half of UNC's win at 14th-ranked Clemson • Added two assists and a steal • Had two points, two offensive boards and three steals vs. Georgia Tech • Made his first collegiate start at Arizona in place of Brandan Wright (who was sick) and responded with season highs of 14 points and six rebounds • Made 7 of 8 shots from the floor • Played a season-high 23 minutes • Had six points and a season-high seven rebounds in 104-67 win over Wake Forest • Scored six points and had five rebounds in home win over NC State • Was 2 for 2 from the floor in the ACC Tournament finals vs. NC State • Scored four points against both EKU and Michigan State • Had three offensive rebounds in 13 minutes against the Spartans • Was outstanding in the East Regional final vs. Georgetown as he scored 14 points on 6 of 7 shooting from the floor and had six rebounds (four offensive) in 21 minutes.

Played for Team USA in the summer of 2007 in the Under 19 World Championships in Serbia, where he was the team's thirdleading scorer (10.0 ppg) and the leading rebounder (6.1) • Had 18 points and 13 rebounds in the semifinal win over France, 17 points in an earlier game against Lithuania and 16 in the gold medal loss to host Serbia • Led the team in scoring in the last two medal-

DE	ON	THO	WP	50N, (	GA	ME-E	5Y-	GAN	/IE		
				2006-07	,						
Game	FG	3FG	FT	REB	PF	PTS	Α	то	BL	( STL	MP
vs. Sacred Heart	0-3	0-0	0-0	1-2-3	1	0	1	2	0	0	7
vs. Winthrop	2-3	0-0	0-0	0-1-1	0	4	0	0	0	0	7
Gardner-Webb	2-4	0-0	1-2	1-3-4	2	5	1	2	1	0	11
vs. Gonzaga	1-2	0-0	2-2	2-1-3	0	4	0	0	0	0	8
vs. Tennessee	1-2	0-0	0-0	1-4-5	1	2	0	2	0	0	10
Ohio State	3-4	0-0	0-0	1-1-2	1	6	0	1	1	0	9
Kentucky	2-5	0-0	0-0	2-2-4	1	4	0	0	0	0	11
High Point	2-2	0-0	5-6	0-2-2	1	9	0	1	0	0	16
UNC Asheville	2-5	0-0	0-0	2-1-3	2	4	1	0	0	0	15
Florida Atlantic	3-4	0-0	2-2	0-2-2	3	8	3	3	0	1	21
at Saint Louis	2-3	0-0	0-0	0-0-0	0	4	0	1	0	0	7
		0-0	1-2	1-2-3	3	7	1	0	1	1	14
Rutgers	3-6		2-2				1		2	2	
Dayton	0-2	0-0		0-2-2	4	2		4			<u>14</u> 12
Penn	2-3	0-0	2-3	1-1-2	3	6	0	1	0	0	
Florida State	1-1	0-0	2-2	0-0-0	2	4	0	1	0	1	16
Virginia	4-8	0-0	0-0	3-1-4	0	8	0	1	2	2	13
at Virginia Tech	3-3	0-0	0-2	0-0-0	2	6	0	0	0	0	10
at Clemson	3-6	0-0	1-1	1-1-2	1	7	2	0	0	1	13
Georgia Tech	1-2	0-0	0-0	2-0-2	0	2	1	2	1	3	13
at Wake Forest	1-1	0-0	0-0	0-1-1	3	2	0	0	0	0	14
at Arizona*	7-8	0-0	0-1	1-5-6	4	14	0	0	1	1	23
Miami	3-4	0-0	0-0	0-4-4	1	6	0	0	1	0	15
at NC State	1-2	0-0	0-0	0-1-1	2	2	0	2	0	1	12
at Duke	0-1	0-0	0-0	0-0-0	2	0	0	1	2	0	8
	3-8	0-0	0-0	3-4-7	3	6	1	2	0	1	20
Wake Forest				-							
Virginia Tech	1-2	0-0	2-2	0-2-2	2	4	0	0	0	0	13
at Boston College	2-6	0-0	1-2	3-0-3	2	5	1	2	0	1	12
NC State	3-6	0-0	0-0	3-2-5	0	6	0	0	1	0	12
at Maryland	2-4	0-0	0-0	0-0-0	4	4	0	1	1	0	11
at Georgia Tech	1-3	0-0	1-2	0-1-1	0	3	1	0	0	0	8
Duke	1-4	0-0	0-0	0-2-2	1	2	0	0	0	1	13
FSU (ACC)	1-1	0-0	0-2	2-1-3	4	2	1	3	0	0	14
BC (ACC)	1-1	0-0	0-0	2-0-2	2	2	0	0	0	0	10
NC State (ACC)	2-2	0-0	0-0	0-2-2	1	4	0	1	0	1	14
				-		4 4					
EKU (NCAA)	2-2	0-0	0-0	0-0-0	0	· ·	0	0	0	0	5
Mich St (NCAA)	2-4	0-0	0-0	3-0-3	2	4	0	0	0	0	13
vs. USC (NCAA)	1-4	0-0		1-1-2					1	0	9
			0-0		2	2	0	0			
	6-7	0-0	2-2	4-2-6	1	14	0	1	2	1	21
vs. G'town (NCAA)					1	14	0	1	2	1	
vs. G'town (NCAA) Game	6-7 FG	0-0 3FG	2-2 FT	4-2-6 2007-08 REB	1 PF	14 PTS	0	1 <b>TO</b>	2 BLF	1 ( STL	MP
vs. G'town (NCAA) Game at Davidson*	6-7 FG 2-5	0-0 <b>3FG</b> 0-0	2-2 FT 0-0	4-2-6 2007-08 REB 0-0-0	1 PF 2	14 PTS 4	0 <b>A</b> 1	1 TO 4	2 BLF 0	1 ( STL 0	<b>MP</b> 15
vs. G'town (NCAA) Game at Davidson* lona*	6-7 FG 2-5 6-8	0-0 3FG 0-0 0-0	2-2 FT 0-0 1-2	4-2-6 2007-08 REB 0-0-0 2-4-6	1 PF 2 4	14 PTS 4 13	0 <b>A</b> 1 2	1 <b>TO</b> 4 2	2 BLP 0 2	1 ( STL 0 1	<b>MP</b> 15 23
vs. G'town (NCAA) Game at Davidson* lona* SC State*	6-7 <b>FG</b> 2-5 6-8 4-8	0-0 <b>3FG</b> 0-0 0-0 0-0	2-2 FT 0-0 1-2 0-2	4-2-6 2007-08 REB 0-0-0 2-4-6 2-2-4	1 <b>PF</b> 2 4 3	14 PTS 4 13 8	0 A 1 2 1	1 <b>TO</b> 4 2 2	2 BLF 0 2 0	1 ( STL 0 1 1	<b>MP</b> 15 23 21
vs. G'town (NCAA) Game at Davidson* Iona* SC State* vs. Old Dominion*	6-7 FG 2-5 6-8 4-8 3-5	0-0 3FG 0-0 0-0 0-0 0-0	2-2 FT 0-0 1-2 0-2 0-0	4-2-6 2007-08 REB 0-0-0 2-4-6 2-2-4 1-3-4	1 PF 2 4 3 4	14 PTS 4 13 8 6	0 A 1 2 1 1	1 <b>TO</b> 4 2 2 1	2 BLF 0 2 0 1	1 ( STL 0 1 1 1	MP 15 23 21 25
vs. G'town (NCAA) Game at Davidson* lona* SC State* vs. Old Dominion* vs. BYU*	6-7 FG 2-5 6-8 4-8 3-5 3-8	0-0 <b>3FG</b> 0-0 0-0 0-0 0-0 0-0	2-2 FT 0-0 1-2 0-2 0-0 1-2	4-2-6 <b>2007-08</b> <b>REB</b> 0-0-0 2-4-6 2-2-4 1-3-4 0-0-0	1 PF 2 4 3 4 4	14 <b>PTS</b> 4 13 8 6 7	0 A 1 2 1 1 0	1 <b>TO</b> <b>4</b> 2 2 1 2	2 BLF 0 2 0 1 0	1 ( STL 0 1 1 1 2	MP 15 23 21 25 20
vs. G'town (NCAA) at Davidson* lona* SC State* vs. Old Dominion* vs. BYU* at Ohio State*	6-7 FG 2-5 6-8 4-8 3-5 3-8 7-12	0-0 3FG 0-0 0-0 0-0 0-0 0-0 0-0 0-0	2-2 FT 0-0 1-2 0-2 0-0 1-2 0-2	4-2-6 <b>2007-08</b> <b>REB</b> 0-0-0 2-4-6 2-2-4 1-3-4 0-0-0 2-5-7	1 PF 2 4 3 4 4 2	14 <b>PTS</b> 4 13 8 6 7 14	0 <b>A</b> 1 2 1 1 0 1	1 <b>TO</b> <b>4</b> 2 2 1 2 3	2 BLF 0 2 0 1 0 0	1 0 1 1 1 2 0	MP 15 23 21 25 20 20
vs. G'town (NCAA) at Davidson* lona* SC State* vs. Old Dominion* vs. BYU* at Ohio State* at Kentucky*	6-7 FG 2-5 6-8 4-8 3-5 3-8	0-0 <b>3FG</b> 0-0 0-0 0-0 0-0 0-0 0-0 0-0 0-	2-2 FT 0-0 1-2 0-2 0-0 1-2 0-2 0-2 0-0	4-2-6 <b>2007-08</b> <b>REB</b> 0-0-0 2-4-6 2-2-4 1-3-4 0-0-0 2-5-7 2-4-6	1 2 4 3 4 4 2 0	14 <b>PTS</b> 4 13 8 6 7 14 4	0 <b>A</b> 1 2 1 1 0 1 1 1	1 <b>TO</b> <b>4</b> 2 2 1 2 3 2	2 BLF 0 2 0 1 0 0 1 0 1	1 0 1 1 2 0 1	MP 15 23 21 25 20 20 20 22
vs. G'town (NCAA) at Davidson* lona* SC State* vs. Old Dominion* vs. BYU* at Ohio State* at Kentucky*	6-7 FG 2-5 6-8 4-8 3-5 3-8 7-12	0-0 3FG 0-0 0-0 0-0 0-0 0-0 0-0 0-0	2-2 FT 0-0 1-2 0-2 0-0 1-2 0-2	4-2-6 <b>2007-08</b> <b>REB</b> 0-0-0 2-4-6 2-2-4 1-3-4 0-0-0 2-5-7	1 PF 2 4 3 4 4 2	14 <b>PTS</b> 4 13 8 6 7 14	0 <b>A</b> 1 2 1 1 0 1	1 <b>TO</b> <b>4</b> 2 2 1 2 3	2 BLF 0 2 0 1 0 0	1 0 1 1 1 2 0	MP 15 23 21 25 20 20
vs. G'town (NCAA) at Davidson* lona* SC State* vs. Old Dominion* vs. BYU* at Ohio State* at Kentucky* at Renucky* at Penn*	6-7 <b>FG</b> 2-5 6-8 4-8 3-5 3-8 7-12 2-6	0-0 <b>3FG</b> 0-0 0-0 0-0 0-0 0-0 0-0 0-0 0-	2-2 FT 0-0 1-2 0-2 0-0 1-2 0-2 0-2 0-0	4-2-6 <b>2007-08</b> <b>REB</b> 0-0-0 2-4-6 2-2-4 1-3-4 0-0-0 2-5-7 2-4-6	1 2 4 3 4 4 2 0	14 <b>PTS</b> 4 13 8 6 7 14 4	0 <b>A</b> 1 2 1 1 0 1 1 1	1 <b>TO</b> <b>4</b> 2 2 1 2 3 2	2 BLF 0 2 0 1 0 0 1 0 1	1 0 1 1 2 0 1	MP 15 23 21 25 20 20 20 22
vs. G'town (NCAA) at Davidson* lona* SC State* vs. Old Dominion* vs. BYU* at Ohio State*	6-7 <b>FG</b> 2-5 6-8 4-8 3-5 3-8 7-12 2-6 6-10	0-0 <b>3FG</b> 0-0 0-0 0-0 0-0 0-0 0-0 0-0 0-	2-2 FT 0-0 1-2 0-2 0-2 0-2 0-2 0-0 0-2	4-2-6 <b>2007-08</b> <b>REB</b> 0-0-0 2-4-6 2-2-4 1-3-4 0-0-0 2-5-7 2-4-6 5-5-10	1 PF 2 4 3 4 4 2 0 2	14 <b>PTS</b> 4 13 8 6 7 14 4 12	0 A 1 2 1 1 0 1 1 0	1 <b>TO</b> <b>4</b> 2 2 1 2 3 2 1	2 0 2 0 1 0 0 1 0 0	1 0 1 1 2 0 1 1 1 1	MP 15 23 21 25 20 20 20 22 22
vs. G'town (NCAA) at Davidson* lona* SC State* vs. Old Dominion* vs. BYU* at Ohio State* at Kentucky* at Rutgers* Nicholls State*	6-7 FG 2-5 6-8 4-8 3-5 3-8 7-12 2-6 6-10 3-10 2-5	0-0 <b>3FG</b> 0-0 0-0 0-0 0-0 0-0 0-0 0-0 0-	2-2 FT 0-0 1-2 0-2 0-0 1-2 0-2 0-2 0-0 0-2 0-0 0-2 0-0 0-0	4-2-6 <b>2007-08</b> <b>REB</b> 0-0-0 2-4-6 2-2-4 1-3-4 0-0-0 2-5-7 2-4-6 5-5-10 5-4-9 0-3-3	1 PF 2 4 3 4 4 2 0 2 4 4 4 4	14 <b>PTS</b> 4 13 8 6 7 14 4 12 6 4	0 A 1 2 1 1 0 1 1 0 1 0 1 0 0	1 <b>TO</b> <b>4</b> 2 1 2 3 2 1 1 0	2 0 2 0 1 0 0 1 0 0 1 0 3 1	1 0 1 1 2 0 1 1 1 1 0	MP 15 23 21 25 20 20 22 22 22 24 16
vs. G'town (NCAA) at Davidson* lona* SC State* vs. Old Dominion* vs. BYU* at Ohio State* at Kentucky* at Renucky* at Renucky* at Renucky* at Renucky* utgers* Nicholls State* UCSB*	6-7 <b>FG</b> 2-5 6-8 4-8 3-5 3-8 7-12 2-6 6-10 3-10 2-5 3-7	0-0 <b>3FG</b> 0-0 0-0 0-0 0-0 0-0 0-0 0-0 0-	2-2 FT 0-0 1-2 0-2 0-2 0-2 0-2 0-2 0-2 0-0 0-2 0-0 0-2 0-0 1-6	4-2-6 <b>2007-08</b> <b>REB</b> 0-0-0 2-2-4 1-3-4 0-0-0 2-5-7 2-4-6 5-5-10 5-4-9 0-3-3 <b>6-6-12</b>	1 PF 2 4 3 4 4 2 0 2 2 4 4 4 1	14 <b>PTS</b> 4 13 8 6 7 14 4 12 6 4 7	0 <b>A</b> 1 2 1 1 0 1 1 0 1 0 3	1 <b>TO</b> <b>4</b> 2 2 1 2 3 2 1 1 0 1	2 0 2 0 1 0 0 1 0 0 3 1 3	1 0 1 1 2 0 1 1 1 1 0 0 0	MP 15 23 21 25 20 20 20 22 22 22 24 16 21
vs. G'town (NCAA) at Davidson* lona* SC State* vs. Old Dominion* vs. BYU* at Ohio State* at Kentucky* at Rentucky* at Rentucky* at Rentucky* at Rentucky* Nicholls State* Nicholls State* Nevada*	6-7 <b>FG</b> 2-5 6-8 4-8 3-5 3-8 7-12 2-6 6-10 3-10 2-5 3-7 5-10	0-0 <b>3FG</b> 0-0 0-0 0-0 0-0 0-0 0-0 0-0 0-	2-2 FT 0-0 1-2 0-2 0-2 0-2 0-2 0-2 0-2 0-0 0-2 0-0 0-2 0-0 1-6 2-2	4-2-6 <b>2007-06</b> <b>REB</b> 0-0-0 2-4-6 2-2-4 1-3-4 0-0-0 2-5-7 2-4-6 5-5-10 5-4-9 0-3-3 <b>6-6-12</b> 1-3-4	1 <b>PF</b> 2 4 3 4 4 2 0 2 4 4 1 1	14 <b>PTS</b> 4 13 8 6 7 14 4 12 6 4 7 12	0 A 1 2 1 1 0 1 1 0 1 0 3 2	1 <b>TO</b> <b>4</b> 2 2 1 2 3 2 1 1 0 1 0	2 0 2 0 1 0 0 1 0 0 1 0 3 1 3 2	1 0 1 1 2 0 1 1 1 1 0 0 1 1 0 0 1	MP 15 23 21 25 20 20 20 22 22 22 24 16 21 29
vs. G'town (NCAA) at Davidson* lona* SC State* vs. Old Dominion* vs. BYU* at Ohio State* at Kentucky* at Rutgers* Nicholls State* UCSB* Nevada* Valparaiso*	6-7 <b>FG</b> 2-5 6-8 3-5 3-8 7-12 2-6 6-10 3-10 2-5 3-7 5-10 4-8	0-0 <b>3FG</b> 0-0 0-0 0-0 0-0 0-0 0-0 0-0 0-	2-2 FT 0-0 1-2 0-2 0-0 1-2 0-2 0-2 0-2 0-2 0-0 0-2 0-0 1-6 2-2 3-4	4-2-6 <b>2007-06</b> <b>REB</b> 0-0-0 2-4-6 2-2-4 1-3-4 0-0-0 2-5-7 2-5-7 2-4-6 5-5-10 5-4-9 0-3-3 <b>6-6-12</b> 1-3-4 2- <b>6</b> -8	1 <b>PF</b> 2 4 3 4 4 2 0 2 4 4 1 1 0	14 <b>PTS</b> 4 13 8 6 7 14 4 12 6 4 7 12 11	0 A 1 2 1 1 0 1 1 0 1 0 3 2 3	1 <b>TO</b> <b>4</b> 2 2 1 2 3 2 1 1 0 1 0 1	2 0 2 0 1 0 0 1 0 0 1 0 0 1 3 3 1 3 2 5	1 0 1 1 2 0 1 1 1 0 0 1 1 0 0 1 1 1	MP 15 23 21 25 20 20 22 22 22 24 16 21 29 26
vs. G'town (NCAA) at Davidson* lona* SC State* vs. Old Dominion* vs. ByU* at Ohio State* at Kentucky* at Rutgers* Nicholls State* UCSB* Nevada* Valparaiso* Kent State*	6-7 <b>FG</b> 2-5 6-8 4-8 3-5 3-8 7-12 2-6 6-10 3-10 2-5 3-7 5-10 4-8 3-6	0-0 <b>3FG</b> 0-0 0-0 0-0 0-0 0-0 0-0 0-0 0-	2-2 FT 0-0 1-2 0-2 0-2 0-2 0-2 0-2 0-2 0-2 0	4-2-6 2007-02 REB 0-0-0 2-4-6 2-2-4 1-3-4 1-3-4 0-0-0 2-5-7 2-4-6 5-5-10 0-3-3 <b>6-6-12</b> 1-3-4 2- <b>6</b> -8 2-3-5	1 2 4 3 4 4 2 0 2 4 4 4 1 1 0 1	14 <b>PTS</b> 4 13 8 6 7 14 4 12 6 4 7 12 11 8	0 A 1 2 1 1 1 0 1 1 0 1 1 0 3 2 3 0	1 <b>TO</b> <b>4</b> 2 2 1 2 3 2 1 1 0 1 0 1 2	2 0 2 0 1 0 0 1 0 0 1 0 0 1 0 3 1 3 2 2 5 2	1 0 1 1 2 0 1 1 1 0 0 1 1 0 0 1 1 2	MP 15 23 21 25 20 20 22 22 24 16 21 29 26 27
vs. G'town (NCAA) at Davidson* lona* SC State* vs. Old Dominion* vs. BYU* at Ohio State* at Kentucky* at Kentucky* at Kentucky* Nevada* Valparaiso* Kent State* at Clemson*	6-7 <b>FG</b> 2-5 6-8 4-8 3-5 3-8 7-12 2-6 6-10 3-10 2-5 3-7 5-10 4-8 3-6 4-10	0-0 <b>3FG</b> 0-0 0-0 0-0 0-0 0-0 0-0 0-0 0-	2-2 FT 0-0 1-2 0-2 0-0 1-2 0-2 0-0 0-2 0-0 0-0 1-6 2-2 3-4 2-2 1-2	4-2-6 2007-08 REB 0-0-0 2-4-6 2-2-4 1-3-4 0-0-0 2-5-7 2-4-6 5-5-10 5-4-9 0-3-3 6-6-12 1-3-4 2-6-8 2-3-5 3-4-7	1 <b>PF</b> 2 4 3 4 4 2 0 2 4 4 1 1 0 1 3	14 <b>PTS</b> 4 13 8 6 7 14 4 12 6 4 12 6 7 12 11 8 9	0 A 1 2 1 1 0 1 1 0 1 1 0 3 2 3 0 4	1 <b>TO</b> <b>4</b> 2 2 1 2 3 2 1 1 0 1 0 1 2 2 2 1 1 2 2 1 1 2 2 1 1 2 2 1 1 2 2 2 1 2 2 1 2 2 1 2 2 2 1 2 2 1 2 2 1 2 2 1 2 2 1 2 2 1 2 2 1 2 2 1 2 2 1 2 2 1 1 2 2 2 1 1 2 2 1 1 2 2 1 1 2 2 1 1 2 2 1 1 2 2 1 1 1 2 2 1 1 2 2 1 1 2 2 1 1 2 2 1 1 2 2 1 1 2 2 1 1 2 2 2 1 1 2 2 1 1 2 2 2 1 1 2 2 1 1 2 2 1 1 2 2 1 1 2 2 2 1 1 2 2 2 2 1 1 2 2 2 1 1 2 2 2 2 1 1 2 2 2 1 1 2 2 2 2 1 1 2 2 2 2 1 1 2 2 2 2 2 1 2 2 2 2 2 2 2 2 2 2 2 2 2	2 BLP 0 2 0 1 0 0 1 0 0 1 1 0 0 1 3 2 5 2 0 0	1 0 1 1 2 0 1 1 1 0 0 1 1 1 0 0 1 1 1 2 2	MP 15 23 21 25 20 20 20 22 22 22 24 16 21 29 26 27 31
vs. G'town (NCAA) at Davidson* lona* SC State* vs. Old Dominion* vs. BYU* at Ohio State* at Kentucky* at Retnucky* at Retnucky* Nicholls State* UCSB* Nevada* Valparaiso* Kent State* at Clemson* UNC Asheville*	6-7 FG 2-5 6-8 4-8 3-5 3-8 7-12 2-6 6-10 3-10 2-5 3-7 5-10 4-8 3-6 4-10 3-14	0-0 3FG 0-0 0-0 0-0 0-0 0-0 0-0 0-0 0-	2-2 FT 0-0 1-2 0-2 0-0 1-2 0-2 0-0 0-2 0-0 0-0 1-6 2-2 3-4 2-2 1-2 2-2	4-2-6 2007-08 REB 0-0-0 2-2-4 1-3-4 0-0-0 2-5-7 2-4-6 5-5-10 5-5-70 5-4-9 0-3-3 6-6-12 1-3-4 2-6-8 2-3-5 3-4-7 3-7 3-7 3-7 3-7 3-7 3-7 3-7 3	1 <b>PF</b> 2 4 3 4 4 2 0 2 4 4 1 1 0 1 3 2	14 <b>PTS</b> 4 13 8 6 7 14 4 12 6 4 7 12 11 8 9 8	0 <b>A</b> 1 2 1 1 0 1 1 0 3 2 3 0 <b>4</b> 0	1 <b>TO</b> <b>4</b> 2 2 1 2 1 2 1 1 0 1 0 1 2 2 1 1 0 1 2 2 1 1 0 1 2 2 1 1 2 2 1 1 2 2 1 1 2 2 1 2 1 2 1 2 1 2 1 2 1 2 1 2 1 2 1 2 1 2 1 2 1 1 2 1 2 1 1 2 1 1 2 1 1 1 2 1 1 1 1 1 1 1 1 1 1 1 1 1	2 BLF 0 2 0 1 0 0 1 0 3 1 3 2 0 1 3 2 0 1 3 2 0 1 1 0 0 1 1 0 0 1 1 0 0 1 1 0 0 1 1 0 0 1 1 0 0 1 1 0 0 1 1 1 1 1 1 1 1 1 1 1 1 1	1 (STL 0 1 1 1 2 0 0 1 1 1 0 0 1 1 2 2 1	MP 15 23 21 25 20 20 22 22 22 24 16 21 29 26 27 31 27
vs. G'town (NCAA) at Davidson* lona* SC State* vs. Old Dominion* vs. BYU* at Ohio State* at Kentucky* at Rutgers* Nicholls State* UCSB* Nevada* Valparaiso* Kent State* at Clemson* UNC Asheville* NC State*	6-7 FG 2-5 6-8 4-8 3-5 3-8 7-12 2-6 6-10 3-10 2-5 3-7 5-10 4-8 3-6 4-10 3-14 7-15	0-0 3FG 0-0 0-0 0-0 0-0 0-0 0-0 0-0 0-	2-2 FT 0-0 1-2 0-2 0-2 0-2 0-2 0-2 0-2 0-0 0-2 0-0 1-6 2-2 3-4 2-2 1-2 2-2 2-2	4-2-6 2007-06 REB 0-0-0 2-4-6 2-2-4 1-3-4 0-0-0 2-5-7 2-4-6 5-5-10 5-4-9 0-3-3 6-6-12 1-3-4 2-6-8 2-3-5 3-4-7 6-3-9 2-3-5	1 <b>PF</b> 2 4 3 4 4 2 0 2 4 4 1 1 0 1 3 2 3 3	14           PTS           4           13           8           6           7           14           4           12           6           4           9           8           16	0 <b>A</b> 1 2 1 1 0 1 1 0 1 1 0 3 2 3 0 <b>4</b> 0 0 0	1 <b>TO</b> <b>4</b> 2 2 1 2 3 2 1 1 0 1 0 1 2 2 1 1 2 2 1 1 2 2 1 1 2 2 1 1 2 2 1 1 2 2 2 1 1 2 2 2 1 1 2 2 2 1 1 2 2 2 1 1 2 2 2 1 1 2 2 2 1 1 2 2 2 1 1 2 2 1 1 2 2 1 1 2 2 1 1 2 2 1 1 2 2 1 1 2 2 1 1 1 2 2 1 1 1 2 2 1 1 1 2 1 1 1 1 1 1 1 1 1 1 1 1 1	2 BLP 0 2 0 1 0 0 1 0 0 1 3 2 0 1 3 2 0 1 3 2 0 1 3 2 0 1 3 2 0 1 3 2 0 1 3 2 0 1 3 3 1 3 2 0 1 3 1 3 2 1 3 3 1 3 3 2 1 3 3 3 3 3 3 3 3 3 3 3 3 3	1 ( STL 0 1 1 1 2 0 1 1 1 0 0 1 1 1 2 1 1 2 1 1 1 2 0 1 1 1 2 0 1 1 1 2 0 1 1 1 1 2 0 1 1 1 1 2 0 1 1 1 1 2 0 1 1 1 1 2 0 1 1 1 1 2 0 1 1 1 1 2 0 1 1 1 1 2 0 1 1 1 1 2 0 1 1 1 1 2 0 1 1 1 1 1 2 0 1 1 1 1 1 1 1 1 1 1 1 1 1	MP 15 23 21 25 20 20 22 24 16 21 29 26 27 31 27 25
vs. G'town (NCAA) at Davidson* lona* SC State* vs. Old Dominion* vs. BYU* at Ohio State* at Kentucky* at Rutgers* Nicholls State* UCSB* Nevada* Valparaiso* Kent State* at Clemson* UNC Asheville* NC State*	6-7 <b>FG</b> 2-5 6-8 3-8 7-12 2-6 6-10 3-10 2-5 3-7 5-10 4-8 3-6 4-10 3-6 4-10 3-14 <b>FG</b> <b>FG</b> <b>FG</b> <b>FG</b> <b>FG</b> <b>F</b> <b>F</b> <b>F</b> <b>F</b> <b>F</b> <b>F</b> <b>F</b> <b>F</b>	0-0 3FG 0-0 0-0 0-0 0-0 0-0 0-0 0-0 0-	2-2 FT 0-0 1-2 0-2 0-0 1-2 0-2 0-0 0-2 0-0 0-0 1-6 2-2 3-4 2-2 1-2 2-2	4-2-6 2007-08 REB 0-0-0 2-2-4 1-3-4 0-0-0 2-5-7 2-4-6 5-5-10 5-5-70 5-4-9 0-3-3 6-6-12 1-3-4 2-6-8 2-3-5 3-4-7 3-7 3-7 3-7 3-7 3-7 3-7 3-7 3	1 <b>PF</b> 2 4 3 4 4 2 0 2 4 4 1 1 0 1 3 2	14 <b>PTS</b> 4 13 8 6 7 14 4 12 6 4 7 12 11 8 9 8	0 <b>A</b> 1 2 1 1 0 1 1 0 3 2 3 0 <b>4</b> 0	1 <b>TO</b> <b>4</b> 2 2 1 2 1 2 1 1 0 1 0 1 2 2 1 1 0 1 2 2 1 1 0 1 2 2 1 1 2 2 1 1 2 2 1 1 2 2 1 2 1 2 1 2 1 2 1 2 1 2 1 2 1 2 1 2 1 2 1 2 1 1 2 1 2 1 1 2 1 1 2 1 1 1 2 1 1 1 1 1 1 1 1 1 1 1 1 1	2 BLI 0 2 0 1 0 0 1 0 0 1 3 2 0 1 3 2 0 1 3 1 3 2 0 1 3 1 3 2 0 1 1 3 1 1 3 1 1 1 1 1 1 1 1 1 1 1 1 1	1 (STL 0 1 1 1 2 0 0 1 1 1 0 0 1 1 2 2 1	MP 15 23 21 25 20 20 22 22 22 24 16 21 29 26 27 31 27
vs. G'town (NCAA) at Davidson* lona* SC State* vs. Old Dominion* vs. BYU* at Ohio State* at Kentucky* at Rutgers* Nicholls State* UCSB* Nevada* Valparaiso* Kent State* at Clemson* UNC Asheville* NC State* at Georgia Tech*	6-7 FG 2-5 6-8 4-8 3-5 3-8 7-12 2-6 6-10 3-10 2-5 3-7 5-10 4-8 3-6 4-10 3-14 7-15	0-0 3FG 0-0 0-0 0-0 0-0 0-0 0-0 0-0 0-	2-2 FT 0-0 1-2 0-2 0-2 0-2 0-2 0-2 0-2 0-0 0-2 0-0 1-6 2-2 3-4 2-2 1-2 2-2 2-2	4-2-6 2007-06 REB 0-0-0 2-4-6 2-2-4 1-3-4 0-0-0 2-5-7 2-4-6 5-5-10 5-4-9 0-3-3 6-6-12 1-3-4 2-6-8 2-3-5 3-4-7 6-3-9 2-3-5	1 <b>PF</b> 2 4 3 4 4 2 0 2 4 4 1 1 0 1 3 2 3 3	14           PTS           4           13           8           6           7           14           4           12           6           4           9           8           16	0 <b>A</b> 1 2 1 1 0 1 1 0 1 1 0 3 2 3 0 <b>4</b> 0 0 0	1 <b>TO</b> <b>4</b> 2 2 1 2 3 2 1 1 0 1 0 1 2 2 1 1 2 2 1 1 2 2 1 1 2 2 1 1 2 2 1 1 2 2 2 1 1 2 2 2 1 1 2 2 2 1 1 2 2 2 1 1 2 2 2 1 1 2 2 2 1 1 2 2 2 1 1 2 2 1 1 2 2 1 1 2 2 1 1 2 2 1 1 2 2 1 1 2 2 1 1 1 2 2 1 1 1 2 2 1 1 1 2 1 1 1 1 1 1 1 1 1 1 1 1 1	2 BLP 0 2 0 1 0 0 1 0 0 1 3 2 0 1 3 2 0 1 3 2 0 1 3 2 0 1 3 2 0 1 3 2 0 1 3 2 0 1 3 3 1 3 2 0 1 3 1 3 2 1 3 3 1 3 3 2 1 3 3 3 3 3 3 3 3 3 3 3 3 3	1 ( STL 0 1 1 1 2 0 1 1 1 0 0 1 1 1 2 1 1 2 1 1 1 2 0 1 1 1 2 0 1 1 1 2 0 1 1 1 1 2 0 1 1 1 1 2 0 1 1 1 1 2 0 1 1 1 1 2 0 1 1 1 1 2 0 1 1 1 1 2 0 1 1 1 1 2 0 1 1 1 1 2 0 1 1 1 1 2 0 1 1 1 1 1 2 0 1 1 1 1 1 1 1 1 1 1 1 1 1	MP 15 23 21 25 20 20 22 24 16 21 29 26 27 31 27 25
vs. G'town (NCAA) at Davidson* lona* SC State* vs. Old Dominion* vs. BYU* at Ohio State* at Rutgers* Nicholls State* uCSB* Nevada* Valparaiso* Kent State* at Clemson* UNC Asheville* NC State* at Georgia Tech* Maryland*	6-7 <b>FG</b> 2-5 6-8 3-8 7-12 2-6 6-10 3-10 2-5 3-7 5-10 4-8 3-6 4-10 3-6 4-10 3-14 <b>FG</b> <b>FG</b> <b>FG</b> <b>FG</b> <b>FG</b> <b>F</b> <b>F</b> <b>F</b> <b>F</b> <b>F</b> <b>F</b> <b>F</b> <b>F</b>	0-0 3FG 0-0 0-0 0-0 0-0 0-0 0-0 0-0 0-	2-2 FT 0-0 1-2 0-2 0-0 1-2 0-2 0-0 0-2 0-0 0-2 0-0 0-2 1-2 0-2 1-2 2-2 2-2 2-2 2-2 1-1	4-2-6 2007-02 REB 0-0-0 2-4-6 2-2-4 1-3-4 0-0-0 2-5-7 2-4-6 5-5-10 5-4-9 0-3-3 6-6-12 1-3-4 2-6-8 2-3-5 3-4-7 6-3-9 2-3-5 1-2-3	1 <b>PF</b> 2 4 3 4 4 2 0 2 4 4 4 2 0 2 4 4 1 1 0 1 3 2 3 1	14           PTS           4           13           8           6           7           14           4           12           6           4           7           12           11           8           9           8           16           9	0 A 1 2 1 1 0 1 1 0 1 1 0 1 1 0 3 2 3 0 4 0 0 0 0 0 0	1 <b>TO</b> <b>4</b> 2 2 1 2 3 2 1 1 0 1 0 1 2 2 1 1 1 1 1 1 1 1 1 1 1 1 1	2 BLI 0 2 0 1 0 0 1 0 0 1 3 2 0 1 3 2 0 1 3 1 3 2 0 1 3 1 3 2 0 1 1 3 1 1 3 1 1 1 1 1 1 1 1 1 1 1 1 1	1           0           1           2           0           1           1           2           1           1           1           1           1           1           1           1           2           1           2           1           2           1           2           1           1           2           1           1           2           1           1           2           1	MP 15 23 21 25 20 20 22 22 24 16 21 29 26 27 31 27 27 25 24
vs. G'town (NCAA) at Davidson* lona* SC State* vs. Old Dominion* vs. BYU* at Ohio State* at Kentucky* at Rutgers* Nicholls State* UCSB* Nevada* Valparaiso* Kent State* at Clemson* UNC Asheville* UNC Asheville* NC State* at Georgia Tech* Maryland* at Miami*	6-7 2-5 6-8 4-8 3-5 3-8 7-12 2-6 6-10 3-10 2-5 3-7 5-10 4-8 3-6 4-10 3-14 7-15 4-7 4-7 4-7 4-7 5-10	0-0 3FG 0-0 0-0 0-0 0-0 0-0 0-0 0-0 0-	2-2 FT 0-0 0-0 1-2 0-2 0-2 0-2 0-2 0-0 0-2 0-0 0-0	4-2-6 2007-06 REB 0-0-0 2-4-6 2-2-4 1-3-4 0-0-0 2-5-7 2-4-6 5-5-10 5-4-9 0-3-3 0-3-3 <b>6-6-12</b> 1-3-4 2-6-8 2-3-5 3-4-7 <b>6</b> -3-9 2-3-5 1-2-3 3-0-5 2-3-5	PF           2           4           2           4           2           4           2           4           1           0           1           3           2           3           1           2           3           1           2           3           1           2           3	14           PTS           4           13           6           7           14           4           12           11           8           9           8           16           9           8           16           9           8           10	0 A 1 2 1 1 0 1 1 0 1 1 0 3 2 3 0 0 0 0 2 0 0	TO           4           2           1           2           1           2           1           0           1           2           1           0           1           2           1           0           1           0           1           0           1           0           1	2 BLF 0 2 0 1 0 0 1 0 0 1 0 0 1 3 2 5 2 0 1 3 1 2 1 2 1 3 1 2 2 1 1 3 2 2 1 1 3 2 2 1 1 3 2 2 1 1 3 2 2 1 1 3 2 1 1 3 2 2 1 1 3 2 2 1 1 3 2 1 1 3 2 2 1 1 1 3 2 2 1 1 1 3 2 2 1 1 1 3 2 2 1 1 1 1 1 1 1 1 1 1 1 1 1	1           0           1           1           2           1           0           1           2           1           1           0           1           1           0           1           1           0           1           1           0           1           1           0           1           0           1	MP 15 23 21 25 20 20 22 24 16 21 29 26 27 31 27 31 27 25 24 17 22
vs. G'town (NCAA) at Davidson* lona* SC State* vs. Old Dominion* vs. BYU* at Ohio State* at Kentucky* at Rutgers* Nicholls State* UCSB* Nevada* Valparaiso* Kent State* at Clemson* UNC Asheville* NC State* at Georgia Tech* Maryland* at Miami* Boston College*	6-7 2-5 6-8 3-5 3-8 7-12 2-6 6-10 3-10 2-5 3-7 5-10 4-8 3-6 4-10 3-6 4-10 3-6 4-10 3-6 4-10 5-10 4-7 4-7 4-7 4-7 5-10 8-10	0-0 3FG 0-0 0-0 0-0 0-0 0-0 0-0 0-0 0-	2-2 FT 0-0 1-2 0-2 0-2 0-2 0-0 0-2 0-0 1-2 0-2 0-0 0-0 1-2 1-2 1-2 1-2 1-2 1-2 1-2 1-2	4-2-6 2007-08 REB 0-0-0 2-2-4 1-3-4 0-0-0 2-5-7 2-4-6 5-5-10 5-4-9 0-3-3 6-6-12 1-3-4 2-6-8 3-4-7 6-3-9 2-3-5 1-2-3 3-0-3 2-3-5 1-2-3 3-0-3 2-3-5 1-2-3 3-0-3 2-3-5 1-2-3	PF           2           4           3           4           2           4           2           4           1           0           2           4           1           0           1           3           2           3           1           2           3           1           2           3           1	14           PTS           4           13           6           7           14           4           12           6           4           12           6           4           12           11           8           16           9           8           10           17	0 A 1 2 1 1 0 1 1 0 1 1 0 1 1 0 1 1 0 1 1 0 1 1 0 1 1 0 0 1 1 0 0 0 0 0 0 0 0 0 0 0 0 0	1 <b>TO</b> 4 2 2 1 2 3 2 1 1 0 1 2 2 1 1 0 1 2 2 1 1 0 1 1 0 0 1 1 0 0 1 0 0 0 0 0 0 0 0 0 0 0 0 0	2 <b>BLP</b> 0 2 0 1 0 0 1 0 0 3 1 3 2 2 0 1 3 1 2 1 1 1 2 1 1 1 2 1 1 1 2 1 1 1 1 1 2 1 1 1 1 1 1 1 1 1 1 1 1 1	1           0           1           1           2           1           0           1           2           1           2           1           0           1           0           1           0           1           2           1           0           1           2           1           0           1           3	MP 15 23 21 25 20 20 22 24 16 21 29 22 24 16 21 27 31 27 25 24 17 25 24 17 25 24 22 22 22 22 24 27 20 20 20 20 22 22 22 22 24 24 25 20 20 20 20 20 20 20 20 20 20
vs. G'town (NCAA) at Davidson* lona* SC State* vs. Old Dominion* vs. BYU* at Ohio State* at Rutgers* Nicholls State* UCSB* Nevada* Valparaiso* Kent State* UCSB* Nevada* Valparaiso* UNC Asheville* NC State* at Clemson* UNC Asheville* NC State* at Georgia Tech* Maryland* at Mami* Boston College* at Florida State*	6-7 FG 2-5 6-8 4-8 3-5 3-8 7-12 2-6 6-10 3-10 2-5 3-7 5-10 4-8 3-7 5-10 4-8 4-10 3-14 4-7 4-7 4-7 4-7 4-7 4-7 5-10 8-10 4-7 4-7 4-7 4-7 5-10 4-7 4-7 4-7 4-7 4-7 4-7 4-7 4-7	0-0 3FG 0-0 0-0 0-0 0-0 0-0 0-0 0-0 0-0 0-0 0-	2-2           FT         0-0           1-2         0-0           0-0         1-2           0-0         0-0           0-2         0-0           0-0         0-2           3-4         2-2           1-1         0-0           0-0         1-12           0-1         0-10           0-10         0-10           0-10         0-10           0-10         0-10           0-10         0-10           0-10         0-10           0-10         0-10           0-10         0-10           0-10         0-10           0-10         0-10           0-10         0-10           0-10         0-10           0-10         0-10           0-10         0-10           0-10         0-10           0-10         0-10           0-14         3-4	4-2-6 2007-06 REB 0-0-0 2-2-4 1-3-4 0-0-0 2-2-4 1-3-4 0-5-7 2-4-6 5-5-70 2-5-7 2-4-6 5-5-70 2-5-7 2-4-6 5-5-70 2-5-7 2-4-6 1-3-4 0-3-3 6-6-12 1-2-3 2-3-5 1-2-3 2-3-5 1-2-3 2-3-5 1-2-3 2-3-5 1-2-3 2-3-5 1-2-3	PF           2           4           3           4           2           4           1           0           2           4           1           0           1           3           2           3           1           2           3           1           2           3           1           2           3           1           2	14           PTS           4           13           8           6           7           14           4           12           6           4           12           6           7           12           14           4           12           6           9           8           16           9           8           10           17           11	0 A 1 2 1 1 0 1 1 0 1 1 0 1 1 0 1 1 0 1 1 0 1 1 0 1 1 0 0 1 1 0 0 0 0 0 0 0 0 0 0 0 0 0	1 <b>TO</b> <b>4</b> 2 2 1 2 3 2 1 1 1 0 1 2 2 1 1 1 0 1 1 0 1 1 0 1 1 0 1 1 0 1 1 0 1 1 0 1 1 0 1 1 0 1 1 0 1 1 0 1 1 0 1 1 0 1 1 0 1 1 0 1 1 0 1 1 0 1 1 1 0 1 1 1 0 1 1 1 0 1 1 1 0 1 1 1 0 1 1 1 1 0 1 1 1 1 1 0 1 1 1 1 1 1 1 1 1 0 1 1 1 1 1 1 1 1 1 1 1 1 1	2 BLF 0 2 0 1 0 0 1 0 0 1 0 1 0 1 2 0 1 3 2 0 1 1 2 0 1 1 0 1 1 0 1 1 0 1 1 0 1 1 1 2 1 1 1 1 1 1 1 1 1 1 1 1 1	1           (STL)           0           1           1           2           1           1           2           1           1           2           1           1           0           1           1           0           1           1           0           1           3	MP 15 23 21 25 20 20 22 24 16 21 29 26 27 27 25 24 17 22 24 17 22 24 27 28 29 29 20 29 29 20 29 20 20 20 20 20 20 20 20 20 20
vs. G'town (NCAA) at Davidson* lona* SC State* vs. Old Dominion* vs. BYU* at Ohio State* at Kentucky* at Rutgers* Nicholls State* UCSB* Nevada* Valparaiso* Kent State* at Clemson* UNC Asheville* NC State* at Clemson* UNC Asheville* NC State* at Georgia Tech* Maryland* at Miami* Boston College* at Florida State*	6-7 FG 2-5 6-8 3-8 3-8 7-12 2-6 6-10 2-5 3-7 5-10 4-8 3-14 4-7 5-10 8-10 4-7 5-6	0-0 3FG 0-0 0-0 0-0 0-0 0-0 0-0 0-0 0-	2-2 FT 0-0 1-2 0-2 0-2 0-0 0-0 0-2 0-0 0-0 0	4-2-6 2007-06 REB 0-0-0 2-4-6 2-2-4 1-3-4 0-0-0 2-5-7 2-4-6 5-5-10 5-4-9 0-3-3 6-6-12 1-3-4 2-3-5 3-4-7 2-6-8 2-3-5 1-2-3 3-0-3 2-3-5 0-6-6 2-3-5 3-2-5 3-2-5	PF           2           4           3           4           2           4           2           4           1           0           1           3           1           2           3           1           2           3           1           2           3           1           2           3           1           2           5	14           PTS           4           13           8           6           7           14           4           12           6           7           12           6           9           8           10           9           8           10           17           11           12	0 A 1 2 1 1 0 1 1 0 1 1 0 3 2 3 0 0 4 0 0 0 0 0 0 0 0 0 0 0 0 0	TO           4           2           1           2           1           0           1           0           1           2           1           0           1           0           1           0           1           0           1           0           1           0           1           0           3           1	2 BLP 0 2 0 1 0 0 1 0 0 1 0 1 0 3 1 2 0 1 3 2 0 1 1 0 0 1 0 1 0 1 0 1 0 1 0 1 1 0 1 1 0 1 1 0 1 1 1 1 1 1 1 1 1 1 1 1 1	1           ( STL           0           1           2           0           1           1           2           0           1           2           1           2           1           0           0           1           0           1           3           1           0	MP 15 23 21 25 20 20 22 22 24 16 21 27 29 26 27 31 27 25 24 17 25 24 17 25 28 18 18 18 19 19 19 19 19 19 19 19 19 19
vs. G'town (NCAA) at Davidson* lona* SC State* vs. Old Dominion* vs. BYU* at Ohio State* at Chio State* at Rutgers* Nicholls State* UCSB* Nevada* Valparaiso* Kent State* at Clemson* UNC Asheville* NC State* at Georgia Tech* Maryland* at Miami* Boston College* at Florida State* Duke* Clemson*	6-7 FG 2-5 6-8 4-8 3-5 3-8 4-8 3-5 3-7 7-12 2-6 6-10 3-10 2-5 3-7 5-10 4-8 3-6 4-10 3-10 3-10 8-10 4-7 4-7 4-7 4-7 4-7 4-7 4-7 4-7	0-0 3FG 0-0 0-0 0-0 0-0 0-0 0-0 0-0 0-0 0-0 0-	2-2 FT 0-0 1-2 0-2 0-0 0-2 0-0 0-2 0-2 0-2 0	4-2-6 2007-06 REB 0-0-0 2-4-6 2-2-4 1-3-4 0-0-0 2-5-7 2-4-6 5-5-10 5-4-9 0-3-3 0-3-3 0-3-3 0-3-3 0-3-3 2-3-5 1-2-3 3-4-7 6-3-9 2-3-5 1-2-3 3-0-3 2-3-5 1-2-3 3-0-3 2-3-5 0-6-6 2-3-5 0-6-6 2-3-5 2	1           PF           2           4           3           4           2           0           2           4           1           1           3           1           2           3           1           2           3           1           2           3           1           2           3           1           2           3           3	14           PTS           4           13           8           6           7           14           4           12           11           8           9           8           16           9           8           10           17           11           28	0 A 1 2 1 1 0 1 1 0 1 1 0 1 1 0 3 2 3 0 0 0 0 0 2 0 0 0 2 0 0 0 1 0 1 1 1 0 1 1 0 0 0 0 0 0 0 0 0 0 0 0 0	TO           4           2           1           2           1           0           1           0           1           1           0           1           0           1           0           3           1           2	2 BLF 0 2 0 1 0 0 1 0 0 1 0 0 1 0 0 1 0 0 1 1 3 2 5 5 2 0 1 1 2 0 1 1 2 1 1 1 2 1 1 2 1 1 1 2 1 1 1 2 1 1 1 2 1 1 1 2 1 1 1 2 1 1 1 2 1 1 1 1 1 1 1 2 1 1 1 1 1 1 1 1 1 1 1 1 1	1           ( STL           0           1           2           0           1           1           0           1           2           1           2           1           2           1           0           1           2           1           0           1           0           1           0           0           0           0	MP 15 23 20 20 22 24 16 21 29 26 21 27 31 27 25 24 17 7 25 24 17 7 22 26 8 8 18 34
vs. G'town (NCAA) Game at Davidson* lona* SC State* vs. Old Dominion* vs. BYU* at Ohio State* at Rutgers* Nicholls State* UCSB* Nevada* Valparaiso* UNC Asheville* NC State* at Clemson* UNC Asheville* NC State* at Georgia Tech* Maryland* at Mami* Boston College* at Florida State* Duke* Clemson* at Virginia*	6-7 FG 2-5 6-8 4-8 3-5 3-8 3-7 12-6 6-10 3-10 2-5 3-7 3-7 3-7 3-7 3-7 3-7 3-7 3-7	0-0 3FG 0-0 0-0 0-0 0-0 0-0 0-0 0-0 0-0 0-0 0-	2-2 FT 0-0 1-2 0-2 0-0 1-2 0-2 0-0 0-2 0-0 1-6 2-2 2-2 1-1 0-0 0-0 1-6 2-2 2-2 2-2 1-1 0-0 0-0 1-2 2-2 2-2 2-2 2-2 2-2 2-2 2-2	4-2-6 <b>2007-06</b> <b>REB</b> 0-0-0 2-2-4 1-3-4 0-0-0 2-5-7 2-4-6 5-5-70 2-5-7 2-4-6 5-5-70 3-5-7 2-4-6 3-2-7 <b>2-4-6</b> <b>3-2-7</b> <b>3-4-7</b> <b>3-3-7</b> <b>3-4-7</b> <b>3-4</b> <b>3-4</b> <b>3-4</b> <b>3-5</b> <b>3-2-7</b> <b>3-4</b> -6 <b>3-5</b> <b>3-2-7</b> <b>3-6</b> <b>6-12</b> <b>1-3-4</b> <b>2-6-8</b> <b>2-3-5</b> <b>3-2-5</b> <b>3-2-5</b> <b>3-2-5</b> <b>3-2-5</b> <b>3-2-5</b> <b>3-2-5</b> <b>3-2-5</b> <b>3-2-5</b> <b>3-2-5</b> <b>3-2-5</b> <b>3-2-5</b> <b>3-2-5</b> <b>3-2-5</b> <b>3-2-5</b> <b>3-2-5</b> <b>3-2-5</b> <b>3-2-5</b> <b>3-2-5</b> <b>3-2-5</b> <b>3-2-5</b> <b>3-2-5</b> <b>3-2-5</b> <b>3-2-5</b> <b>3-2-5</b> <b>3-2-5</b> <b>3-2-5</b> <b>3-2-5</b> <b>3-2-5</b> <b>3-2-5</b> <b>3-2-5</b> <b>3-2-5</b> <b>3-2-5</b> <b>3-2-5</b> <b>3-2-5</b> <b>3-2-5</b> <b>3-2-5</b> <b>3-2-5</b> <b>3-2-5</b> <b>3-2-5</b> <b>3-2-5</b> <b>3-2-5</b> <b>3-2-5</b> <b>3-2-5</b> <b>3-2-5</b> <b>3-2-5</b> <b>3-2-5</b> <b>3-2-5</b> <b>3-2-5</b> <b>3-2-5</b> <b>3-2-5</b> <b>3-2-5</b> <b>3-2-5</b> <b>3-2-5</b> <b>3-2-5</b> <b>3-2-5</b> <b>3-2-5</b> <b>3-2-5</b> <b>3-2-5</b> <b>3-2-5</b> <b>3-2-5</b> <b>3-2-5</b> <b>3-2-5</b> <b>3-2-5</b> <b>3-2-5</b> <b>3-2-5</b> <b>3-2-5</b> <b>3-2-5</b> <b>3-2-5</b> <b>3-2-5</b> <b>3-2-5</b> <b>3-2-5</b> <b>3-2-5</b> <b>3-2-5</b> <b>3-2-5</b> <b>3-2-5</b> <b>3-2-5</b> <b>3-2-5</b> <b>3-2-5</b> <b>3-2-5</b> <b>3-2-5</b> <b>3-2-5</b> <b>3-2-5</b> <b>3-2-5</b> <b>3-2-5</b> <b>3-2-5</b> <b>3-2-5</b> <b>3-2-5</b> <b>3-2-6</b> -6	1           PF           2           4           3           4           2           0           2           4           1           1           3           1           2           3           1           2           3           1           2           3           1           2           3           1           2           3           1           2           3           1           2           3           1           2           3           1	14           PTS           4           13           8           6           7           14           4           12           6           7           12           6           7           12           8           16           9           8           10           17           11           12	A           1           2           1           1           0           1           0           1           0           1           0           1           0           3           0           2           3           0           0           0           0           0           0           0           0           0           0           0           0           0           0           1           0           0           0           0           0           0           0           0           0           0	TO           4           2           1           2           1           0           1           0           1           0           1           0           1           0           1           0           1           0           3           1           2           1           0           3           1           2           1	2 BLP 0 2 0 1 0 0 1 0 0 1 0 0 1 0 0 1 0 0 1 1 0 0 1 1 2 0 1 1 0 0 1 1 0 0 1 1 0 0 1 1 0 0 1 1 0 0 1 1 0 0 1 1 0 0 1 1 1 1 1 1 1 1 1 1 1 1 1	1           0           1           2           0           1           1           1           1           1           1           1           1           1           1           1           2           1           1           2           1           0           1           0           1           0           1           0           1           0           1           0           1           0           1           0           1           0           2	MP 15 23 21 25 20 20 22 24 16 21 29 26 27 31 27 25 24 17 22 26 28 8 18 34 25
vs. G'town (NCAA) at Davidson* lona* SC State* vs. Old Dominion* vs. BYU* at Ohio State* at Kentucky* at Retnucky* at Retnucky* at Retnucky* at Retnucky* at Retnucky* at Retnucky* at Retnucky* at Retnucky* Nevada* Valparaiso* Kent State* UCS B* Nevada* Valparaiso* Kent State* at Clemson* UNC Asheville* NC State* at Georgia Tech* Maryland* at Florida State* Duke* Clemson* at Virginia*	6-7 FG 2-5 6-8 4-8 3-5 7-12 2-6 6-10 2-5 3-7 5-10 4-8 3-6 4-10 3-14 4-7 5-10 8-10 8-10 5-11 5-10 5-111 5-11 5-11 5-11 5-11 5-111 5-111 5-111 5-11	0-0 3FG 0-0 0-0 0-0 0-0 0-0 0-0 0-0 0-0 0-0 0-	2-2 FT 0-0 1-2 0-2 0-0 1-2 0-0 0-0 0-2 0-0 0-0 0-2 2-2 2	4-2-6 2007-06 REB 0-0-0 2-4-6 2-2-4 1-3-4 0-0-0 2-5-7 2-4-6 5-5-7 2-4-6 5-5-7 2-4-6 5-4-9 0-3-3 <b>6-6</b> 2-3-5 <b>3-6</b> -6 <b>2-3-5</b> <b>3-6</b> -8 <b>2-3-5</b> <b>3-6</b> -6 <b>2-3-5</b> <b>3-6</b> -8 <b>2-3-5</b> <b>3-6</b> -8 <b>2-3-5</b> <b>3-2-5</b> <b>2-6</b> -8 <b>2-3-5</b> <b>3-2-5</b> <b>2-6</b> -8 <b>2-3-5</b> <b>3-2-5</b> <b>2-6</b> -8 <b>2-3-5</b> <b>3-2-5</b> <b>2-6</b> -8 <b>2-3-5</b> <b>3-2-5</b> <b>2-6</b> -8 <b>2-3-5</b> <b>2-6</b> -8 <b>2-7</b> -8 <b>2-6</b> -8 <b>2-7</b> -8 <b>2-7</b> -8 <b>2-6</b> -8 <b>2-7</b> -8 <b>2-7</b> -8 <b>2-7</b> -8 <b>2-7</b> -8 <b>2-7</b> -8 <b>2-7</b> -8 <b>2-7</b> -8 <b>2-7</b> -8 <b>2-7</b> -8 <b>3-7</b> -7 <b>3-7</b> -7 <b>3-</b>	1           PF           2           4           2           4           2           4           2           4           1           0           2           4           1           0           1           2           3           1           2           3           1           2           3           1           2           3           1           2	14           PTS           4           13           8           6           7           14           4           7           12           11           8           16           9           8           10           17           12           8           10           17           8           10           11           12           8           12           4	0 A 1 2 1 1 1 0 1 1 0 1 1 0 0 0 0 0 0 0 0 0 0 1 0 0 0 0 1 1 0 0 0 0 0 0 0 0 0 0 0 0 0	TO           4           2           1           2           1           2           1           0           1           2           1           0           1           0           1           0           1           0           1           1           2           1           1           2           1	2 BLP 0 2 0 1 0 1 0 1 0 1 0 1 3 1 2 0 1 3 2 0 1 1 1 2 0 1 1 1 2 0 1 1 0 0 0 1 0 0 0 1 0 0 0 0 0 0 0 0 0 0 0 0 0	1           0           1           2           0           1           1           1           1           1           1           1           1           1           1           1           1           1           0           1           1           0           1           0           0           2           0           1           0           2           0           0           2           0           0           2           0	MP 15 23 21 20 20 22 24 16 21 29 26 27 31 27 31 27 25 24 17 22 26 28 18 <b>34</b> 325 9
vs. G'town (NCAA) at Davidson* lona* SC State* vs. Old Dominion* vs. BYU* at Ohio State* at Kentucky* at Retnucky* at Retnucky* at Retnucky* at Retnucky* at Retnucky* at Retnucky* at Retnucky* at Retnucky* at Retnucky* Nevada* Valparaiso* Kent State* UCS B* Nevada* Valparaiso* Kent State* at Clemson* UNC Asheville* NC State* at Georgia Tech* Maryland* at Florida State* Duke* Clemson* at Virginia*	6-7 FG 2-5 6-8 4-8 3-5 3-8 3-7 12-6 6-10 3-10 2-5 3-7 3-7 3-7 3-7 3-7 3-7 3-7 3-7	0-0 3FG 0-0 0-0 0-0 0-0 0-0 0-0 0-0 0-0 0-0 0-	2-2 FT 0-0 1-2 0-2 0-0 1-2 0-2 0-0 0-2 0-0 1-6 2-2 2-2 1-1 0-0 0-0 1-6 2-2 2-2 2-2 1-1 0-0 0-0 1-2 2-2 2-2 2-2 2-2 2-2 2-2 2-2	4-2-6 <b>2007-06</b> <b>REB</b> 0-0-0 2-2-4 1-3-4 0-0-0 2-5-7 2-4-6 5-5-70 2-5-7 2-4-6 5-5-70 3-5-7 2-4-6 3-2-7 <b>2-4-6</b> <b>3-2-7</b> <b>3-4-7</b> <b>3-3-7</b> <b>3-4-7</b> <b>3-4</b> <b>3-4</b> <b>3-4</b> <b>3-5</b> <b>3-2-7</b> <b>3-4</b> -6 <b>3-5</b> <b>3-2-7</b> <b>3-6</b> <b>6-12</b> <b>1-3-4</b> <b>2-6-8</b> <b>2-3-5</b> <b>3-2-5</b> <b>3-2-5</b> <b>3-2-5</b> <b>3-2-5</b> <b>3-2-5</b> <b>3-2-5</b> <b>3-2-5</b> <b>3-2-5</b> <b>3-2-5</b> <b>3-2-5</b> <b>3-2-5</b> <b>3-2-5</b> <b>3-2-5</b> <b>3-2-5</b> <b>3-2-5</b> <b>3-2-5</b> <b>3-2-5</b> <b>3-2-5</b> <b>3-2-5</b> <b>3-2-5</b> <b>3-2-5</b> <b>3-2-5</b> <b>3-2-5</b> <b>3-2-5</b> <b>3-2-5</b> <b>3-2-5</b> <b>3-2-5</b> <b>3-2-5</b> <b>3-2-5</b> <b>3-2-5</b> <b>3-2-5</b> <b>3-2-5</b> <b>3-2-5</b> <b>3-2-5</b> <b>3-2-5</b> <b>3-2-5</b> <b>3-2-5</b> <b>3-2-5</b> <b>3-2-5</b> <b>3-2-5</b> <b>3-2-5</b> <b>3-2-5</b> <b>3-2-5</b> <b>3-2-5</b> <b>3-2-5</b> <b>3-2-5</b> <b>3-2-5</b> <b>3-2-5</b> <b>3-2-5</b> <b>3-2-5</b> <b>3-2-5</b> <b>3-2-5</b> <b>3-2-5</b> <b>3-2-5</b> <b>3-2-5</b> <b>3-2-5</b> <b>3-2-5</b> <b>3-2-5</b> <b>3-2-5</b> <b>3-2-5</b> <b>3-2-5</b> <b>3-2-5</b> <b>3-2-5</b> <b>3-2-5</b> <b>3-2-5</b> <b>3-2-5</b> <b>3-2-5</b> <b>3-2-5</b> <b>3-2-5</b> <b>3-2-5</b> <b>3-2-5</b> <b>3-2-5</b> <b>3-2-5</b> <b>3-2-5</b> <b>3-2-5</b> <b>3-2-5</b> <b>3-2-5</b> <b>3-2-5</b> <b>3-2-5</b> <b>3-2-5</b> <b>3-2-5</b> <b>3-2-5</b> <b>3-2-5</b> <b>3-2-5</b> <b>3-2-5</b> <b>3-2-5</b> <b>3-2-5</b> <b>3-2-6</b> -6	1           PF           2           4           3           4           2           0           2           4           1           1           3           1           2           3           1           2           3           1           2           3           1           2           3           1           2           3           1           2           3           1           2           3           1           2           3           1	14           PTS           4           13           8           6           7           14           4           12           6           7           12           6           7           12           8           16           9           8           10           17           11           12	A           1           2           1           1           0           1           0           1           0           1           0           1           0           3           0           2           3           0           0           0           0           0           0           0           0           0           0           0           0           0           0           1           0           0           0           0           0           0           0           0           0           0	TO           4           2           1           2           1           0           1           0           1           0           1           0           1           0           1           0           1           0           3           1           2           1           0           3           1           2           1	2 BLP 0 2 0 1 0 0 1 0 0 1 0 0 1 0 0 1 0 0 1 1 0 0 1 1 2 0 1 1 0 0 1 1 0 0 1 1 0 0 1 1 0 0 1 1 0 0 1 1 0 0 1 1 0 0 1 1 1 1 1 1 1 1 1 1 1 1 1	1           0           1           2           0           1           1           1           1           1           1           1           1           1           1           1           2           1           1           2           1           0           1           0           1           0           1           0           1           0           1           0           1           0           1           0           1           0           2	MP 15 23 21 25 20 20 22 24 16 21 29 26 27 31 27 25 24 17 22 26 28 8 18 34 25
vs. G'town (NCAA) at Davidson* lona* SC State* vs. Old Dominion* vs. BYU* at Ohio State* at Kentucky* at Rutgers* Nicholls State* UCSB* Nevada* Valparaiso* Kent State* at Clemson* UNC Asheville* NC State* at Georgia Tech* Maryland* at Miami* Boston College* at Florida State* Duke* Clemson* at Virginia* Virginia Tech* at NC State*	6-7 FG 2-5 6-8 4-8 3-5 7-12 2-6 6-10 2-5 3-7 5-10 4-8 3-6 4-10 3-14 4-7 5-10 8-10 8-10 5-11 5-10 5-111 5-11 5-11 5-11 5-11 5-111 5-111 5-111 5-11	0-0 3FG 0-0 0-0 0-0 0-0 0-0 0-0 0-0 0-0 0-0 0-	2-2 FT 0-0 1-2 0-2 0-0 1-2 0-0 0-0 0-2 0-0 0-0 0-2 2-2 2	4-2-6 2007-06 REB 0-0-0 2-4-6 2-2-4 1-3-4 0-0-0 2-5-7 2-4-6 5-5-7 2-4-6 5-5-7 2-4-6 5-4-9 0-3-3 <b>6-6</b> 2-3-5 <b>3-6</b> -6 <b>2-3-5</b> <b>3-6</b> -6 <b>2-3-5</b> <b>3-6</b> -6 <b>2-3-5</b> <b>3-6</b> -6 <b>2-3-5</b> <b>3-6</b> -6 <b>2-3-5</b> <b>3-6</b> -6 <b>2-3-5</b> <b>3-6</b> -6 <b>2-3-5</b> <b>3-6</b> -6 <b>2-3-5</b> <b>3-6</b> -6 <b>2-3-5</b> <b>3-6</b> -6 <b>3-2-5</b> <b>2-6</b> -8 <b>2-3-5</b> <b>3-6</b> -6 <b>3-2-5</b> <b>2-6</b> -8 <b>2-3-5</b> <b>3-6</b> -6 <b>3-2-5</b> <b>2-6</b> -8 <b>2-3-5</b> <b>3-6</b> -6 <b>3-2-5</b> <b>3-6</b> -6 <b>3-2-5</b> <b>3-6</b> -6 <b>3-2-5</b> <b>3-6</b> -6 <b>3-2-5</b> <b>3-6</b> -6 <b>3-2-5</b> <b>3-6</b> -6 <b>3-2-5</b> <b>3-6</b> -6 <b>3-2-5</b> <b>3-6</b> -6 <b>3-2-5</b> <b>3-6</b> -6 <b>3-2-5</b> <b>3-2-5</b> <b>3-6</b> -6 <b>3-2-5</b> <b>3-2-5</b> <b>3-2-5</b> <b>3-2-5</b> <b>3-2-5</b> <b>3-2-5</b> <b>3-2-5</b> <b>3-2-5</b> <b>3-2-5</b> <b>3-2-5</b> <b>3-2-5</b> <b>3-2-5</b> <b>3-2-5</b> <b>3-2-5</b> <b>3-2-5</b> <b>3-2-5</b> <b>3-2-5</b> <b>3-2-5</b> <b>3-2-5</b> <b>3-2-5</b> <b>3-2-5</b> <b>3-2-5</b> <b>3-2-5</b> <b>3-2-5</b> <b>3-2-5</b> <b>3-2-5</b> <b>3-2-5</b> <b>3-2-5</b> <b>3-2-5</b> <b>3-2-5</b> <b>3-2-5</b> <b>3-2-5</b> <b>3-2-5</b> <b>3-2-5</b> <b>3-2-5</b> <b>3-2-5</b> <b>3-2-5</b> <b>3-2-5</b> <b>3-2-5</b> <b>3-2-5</b> <b>3-2-5</b> <b>3-2-5</b> <b>3-2-5</b> <b>3-2-5</b> <b>3-2-5</b> <b>3-2-5</b> <b>3-2-5</b> <b>3-2-5</b> <b>3-2-5</b> <b>3-2-5</b> <b>3-2-5</b> <b>3-2-5</b> <b>3-2-5</b> <b>3-2-5</b> <b>3-2-5</b> <b>3-2-5</b> <b>3-2-5</b> <b>3-2-5</b> <b>3-2-5</b> <b>3-2-5</b> <b>3-2-5</b> <b>3-2-5</b> <b>3-2-5</b> <b>3-2-5</b> <b>3-2-5</b> <b>3-2-5</b> <b>3-2-5</b> <b>3-2-5</b> <b>3-2-5</b> <b>3-2-5</b> <b>3-2-5</b> <b>3-2-5</b> <b>3-2-5</b> <b>3-2-5</b> <b>3-2-5</b> <b>3-2-5</b> <b>3-2-5</b> <b>3-2-5</b> <b>3-2-5</b> <b>3-2-5</b> <b>3-2-5</b> <b>3-2-5</b> <b>3-2-5</b> <b>3-2-5</b> <b>3-2-5</b> <b>3-2-5</b> <b>3-2-5</b> <b>3-2-5</b> <b>3-2-5</b> <b>3-2-5</b> <b>3-2-5</b> <b>3-2-5</b> <b>3-2-5</b> <b>3-2-5</b> <b>3-2-5</b> <b>3-2-5</b> <b>3-2-5</b> <b>3-2-5</b> <b>3-2-5</b> <b>3-2-5</b> <b>3-2-5</b> <b>3-2-5</b> <b>3-2-5</b> <b>3-2-5</b> <b>3-2-5</b> <b>3-2-5</b> <b>3-2-5</b> <b>3-2-5</b> <b>3-2-5</b> <b>3-2-5</b> <b>3-2-5</b> <b>3-2-5</b> <b>3-2-5</b> <b>3-2-5</b> <b>3-2-5</b> <b>3-2-5</b> <b>3-2-5</b> <b>3-2-5</b> <b>3-2-5</b> <b>3-2-5</b> <b>3-2-5</b> <b>3-2-5</b> <b>3-2-5</b> <b>3-2-5</b> <b>3-2-5</b> <b>3-2-5</b> <b>3-2-5</b> <b>3-2-5</b> <b>3-2-5</b> <b>3-2-5</b> <b>3-2-5</b> <b>3-2-5</b> <b>3-2-5</b> <b>3-2-5</b> <b>3-2-5</b> <b>3-2-5</b> <b>3-2-5</b> <b>3-2-5</b> <b>3-2-5</b> <b>3-2-5</b> <b>3-2-5</b> <b>3-2-5</b> <b>3-2-5</b> <b>3-2-5</b> <b>3-2-5</b> <b>3-2-5</b> <b>3-2-5</b> <b>3-2-5</b> <b>3-2-5</b> <b>3-2-5</b> <b>3-2-5</b> <b>3-2-5</b> <b>3-2-5</b> <b>3-2-5</b> <b>3-2-5</b> <b>3-2-5</b> <b>3-2-5</b> <b>3-7</b> <b>3-7</b> <b>3-7</b> <b>3-7</b> <b>3-7</b> <b>3-7</b> <b>3-7</b> <b>3-7</b> <b></b>	1           PF           2           4           3           4           2           4           2           4           1           0           2           4           1           0           1           3           1           2           3           1           2           3           1           2           3           1           2           3           1           2           3           1           2           3           1           2	14           PTS           4           13           8           6           7           14           4           7           12           11           8           16           9           8           10           17           12           8           10           17           8           10           11           12           8           12           4	0 A 1 2 1 1 1 0 1 1 0 1 1 0 0 0 0 0 0 0 0 0 0 1 0 0 0 0 1 1 0 0 0 0 0 0 0 0 0 0 0 0 0	TO           4           2           1           2           1           2           1           0           1           2           1           0           1           0           1           0           1           0           1           1           2           1           1           2           1	2 BLP 0 2 0 1 0 1 0 1 0 1 0 1 3 1 2 0 1 3 2 0 1 1 1 2 0 1 1 1 2 0 1 1 0 0 0 1 0 0 0 1 0 0 0 0 0 0 0 0 0 0 0 0 0	1           0           1           2           0           1           1           1           1           1           1           1           1           1           1           1           1           1           0           1           1           0           1           0           0           2           0           1           0           2           0           0           2           0           0           2           0	MP 15 23 21 20 20 22 24 16 21 29 26 27 31 27 31 27 25 24 17 22 26 28 18 <b>34</b> 325 9
vs. G'town (NCAA) at Davidson* lona* SC State* vs. Old Dominion* vs. BYU* at Ohio State* at Chio State* at Rutgers* Nicholls State* UCSB* Nevada* Valparaiso* Kent State* at Georgia Tech* Maryland* at Miami* Boston College* at Miami* Boston College* at Miami* Duke* Clemson* at Virginia Tech* at NC State* at NC State*	6-7 FG 2-5 6-8 4-8 3-5 3-8 7-12 2-6 6-10 3-10 3-10 3-10 3-5 3-7 5-10 4-8 3-6 4-10 3-10 4-8 4-8 4-10 3-10 4-8 4-8 4-7 4-12 4-8 4-8 4-8 4-8 4-8 4-8 4-8 4-8	0-0 3FG 0-0 0-0 0-0 0-0 0-0 0-0 0-0 0-0 0-0 0-	2-2 FT 0-0 1-2 0-2 0-0 0-2 0-0 0-2 0-0 0-2 0-0 0-2 2-2 1-1 0-2 2-2 1-2 1-2 2-2 1-2 1-2 2-2 2	4-2-6 2007-06 REB 0-0-0 2-4-6 2-2-4 1-3-4 0-0-0 2-5-7 2-4-6 5-5-10 5-4-9 0-3-3 <b>6-6-12</b> 1-3-4 2-6-8 2-3-5 3-4-7 <b>6-3</b> -9 <b>2-3</b> -5 1-2-3 3-0-3 -3-5 <b>2-3</b> -5 <b>2-3</b> -5 <b>2-6</b> -8 <b>2-3</b> -5 <b>2-3</b> -5 <b>2-6</b> -8 <b>2-3</b> -6 <b>1-0</b> -1 <b>0</b> -0-0	PF           2           4           3           4           4           2           4           1           0           2           4           1           0           1           1           2           3           1           2           3           1           2           3           1           2           3           1           2           3           1           2           3           1           2           3           1           2           3           1           2	14           PTS           4           13           8           6           7           14           4           7           12           11           8           16           9           8           10           17           11           12           8           12           4           2	A         1           2         1           1         1           0         1           1         0           3         2           3         0           0         0           0         0           0         0           0         0           0         0           1         1           1         1           1         1	TO           4           2           1           2           1           0           1           2           1           0           1           2           1           0           1           0           1           0           3           1           2           1           1           1           1           1	2 BLF 0 2 0 1 0 1 0 1 0 1 0 1 2 0 1 1 2 0 1 1 2 0 1 1 2 0 1 1 0 0 1 1 0 0 1 1 0 0 1 1 0 0 1 1 0 0 1 1 0 0 1 1 0 0 1 1 0 0 1 1 0 0 1 1 0 0 1 1 0 0 1 1 0 0 1 1 0 0 1 1 0 0 1 1 0 0 0 1 1 0 0 0 1 1 0 0 0 0 1 1 0 0 0 0 0 0 0 0 0 0 0 0 0	1           0           1           2           0           1           1           0           1           1           2           1           1           2           1           1           2           1           0           0           1           0           0           2           1           0           0           2           0	MP 15 23 21 20 20 22 24 16 21 29 26 27 21 27 25 31 17 22 26 8 18 18 34 25 34 39 13
vs. G'town (NCAA) at Davidson* lona* SC State* vs. Old Dominion* vs. BYU* at Ohio State* at Kentucky* at Retnucky* at Retnucky* at Retnucky* at Retnucky* at Retnucky* at Retnucky* at Retnucky* Nevada* Valparaiso* Kent State* UCSB* Nevada* Valparaiso* Kent State* at Clemson* UNC Asheville* NC State* at Georgia Tech* Maryland* at Miami* Boston College* at Virginia* Virginia Tech* at Virginia* Virginia Tech* at No State* Wake Forest* at Boston College*	6-7 FG 2-5 6-8 4-8 3-5 3-8 7-12 2-6 6-10 2-5 3-7 7-12 2-6 6-10 2-5 3-7 5-10 4-8 3-6 4-8 4-8 3-8 3-7 12 2-6 8-10 4-8 4-8 3-8 3-8 4-8 3-8 3-8 4-8 3-8 3-8 4-8 3-8 3-8 3-8 3-8 3-8 3-8 3-8 3	0-0 3FG 0-0 0-0 0-0 0-0 0-0 0-0 0-0 0-0 0-0 0-	2-2 FT 0-0 1-2 0-2 0-0 0-2 0-0 0-0 0-0 0-0 0	4-2-6 2007-06 REB 0-0-0 2-4-6 2-2-4 1-3-4 0-0-0 2-5-7 2-4-6 5-5-10 5-4-9 0-3-3 6-6-12 1-3-4 2-3-3 3-4-7 2-6-8 2-3-5 3-4-7 2-3-3 3-4-3 2-3-5 3-2-5 3-2-5 2-6-8 2-4-6 2-3-5 3-2-5 2-6-8 2-4-6 2-3-5 3-2-5 2-6-8 2-4-6 2-3-5 3-2-5 2-6-8 2-4-6 2-3-5 3-2-5	PF           2           4           2           4           4           2           4           1           1           3           2           3           1           3           2           3           1           2           3           1           2           3           1           2           3           1           2           1           2           1           2           1           2	14           PTS           4           13           8           6           7           14           4           12           12           11           8           10           9           8           10           11           12           8           10           11           12           4           2           3           6	A         1           1         2           1         1           0         1           1         0           3         2           3         0           4         0           0         0           2         0           0         0           1         0           0         0           1         0           0         0           1         0           0         0	TO           4           2           1           2           1           2           1           0           1           2           1           0           1           2           1           1           2           1           1           2           1           1           2           1           2           1	2 0 2 0 1 0 0 1 0 0 1 0 0 1 0 0 1 0 0 1 0 0 1 0 0 1 0 0 1 0 0 1 0 0 1 0 0 1 0 0 1 0 0 1 0 0 1 0 0 1 0 0 1 0 0 1 0 0 1 0 0 1 1 0 0 1 0 0 1 1 0 0 1 1 0 0 1 1 0 0 1 1 0 0 1 1 0 0 1 1 0 0 1 1 0 0 1 1 1 1 1 1 1 1 1 1 1 1 1	(STL)           0           1           1           2           1           1           1           2           1           1           2           1           1           2           1           0           1           2           1           0           0           1           0	MP 15 23 20 20 22 24 16 21 29 26 27 31 27 25 24 17 22 24 17 22 24 31 27 24 31 27 29 26 27 29 20 20 20 20 20 20 20 20 20 20
vs. G'town (NCAA) at Davidson* lona* SC State* vs. Old Dominon* vs. BYU* at Ohio State* at Kentucky* at Rutgers* Nicholls State* UCSB* Nevada* Valparaiso* Kent State* at Clemson* UNC Asheville* NC State* at Clemson* UNC Asheville* NC State* at Georgia Tech* Maryland* at Miami* Boston College* at Virginia* Virginia Tech* at NC State* at Boston College* Florida State	6-7 FG 2-5 3-8 4-8 3-5 3-8 7-12 2-6 6-10 3-10 2-5 3-7 5-10 3-10 2-5 3-7 5-10 4-8 3-6 4-18 3-6 4-18 3-6 4-8 4-8 3-8 3-7 12 2-6 3-7 12 2-6 3-7 12 2-6 3-7 12 2-6 3-7 12 2-6 3-7 12 2-6 3-7 12 2-6 3-7 12 2-6 3-7 12 2-6 3-7 12 2-6 3-7 12 2-5 3-7 12 2-6 3-7 12 2-5 3-7 12 2-6 3-7 12 2-5 3-7 12 2-5 3-7 12 2-5 3-7 12 2-5 3-7 12 2-5 3-7 12 2-5 3-7 12 2-5 3-7 12 2-5 3-7 12 2-5 3-7 10 4-8 3-10 2-5 3-7 10 4-8 3-10 2-5 3-7 10 4-8 3-10 2-5 3-7 10 4-8 3-10 4-7 3-10 4-7 3-10 4-7 3-10 4-7 3-10 4-7 3-10 4-7 3-10 4-7 3-10 3-10 2-5 3-10 3-10 2-5 3-10 3-10 2-5 3-10 3-14 3-14 3-14 3-10 3-1	0-0 3FG 0-0 0-0 0-0 0-0 0-0 0-0 0-0 0-0 0-0 0-	2-2 FT 0-0 1-2 0-2 0-0 0-0 1-2 0-0 0-0 0-0 0-0 0-0 0-0 0-0 0	4-2-6 2007-06 REB 0-0-0 2-4-6 2-2-4 1-3-4 0-0-0 2-5-7 2-4-6 5-5-10 5-4-9 0-3-3 0-3-5 1-2-3 0-3-5 0-6-6 0-2-5 2-6-8 2-4-6 1-0-1 0-0-0 0-1-1 0-1-1 0-1-1	PF           2           4           2           4           4           2           4           2           4           1           0           2           4           1           1           2           3           1           2           3           1           2           3           1           2           3           1           2           3           1           2           3           1           2           1           2	14           PTS           4           13           8           6           7           14           4           7           12           11           8           16           9           8           10           17           11           12           8           12           3           6           8	A         1           1         2           1         1           0         1           1         0           3         0           0         2           3         0           0         0           0         0           0         0           1         0           1         0           0         0           0         0           1         0           0         3	TO           4           2           1           2           1           0           1           2           1           0           1           2           1           1           0           3           1           2           1           1           2           1           1           2           1           3	2 BLF 0 2 0 1 0 0 1 0 0 1 1 3 2 0 1 1 2 0 1 1 2 0 1 1 2 0 1 1 2 0 0 1 1 2 0 0 1 1 2 0 0 1 1 1 2 1 1 1 1 2 1 1 1 1 1 2 1 1 1 1 1 1 1 1 1 1 1 1 1	1           0           1           1           1           1           1           1           1           1           1           1           1           1           1           1           1           1           1           0           1           1           0           1           0           1           0	MP 15 23 25 20 22 22 24 16 21 27 31 27 31 27 31 27 32 26 27 31 27 31 27 31 27 26 20 20 20 20 20 21 22 22 24 25 20 20 20 20 20 21 20 20 20 20 20 20 20 20 20 20
vs. G'town (NCAA) at Davidson* lona* SC State* vs. Old Dominion* vs. BYU* at Ohio State* at Kentucky* at Rutgers* Nicholls State* UCSB* Nevada* Valparaiso* Kent State* at Rutgers* Nicholls State* UNC Asheville* NC State* at Georgia Tech* Maryland* at Miami* Boston College* at NC State* Duke* Clemson* at NC State* at NC State* at NC State* at NC State* diviginia Tech* at NC State* at NC State*	6-7 FG 2-5 6-8 4-8 3-5 3-8 3-5 3-7 7-12 2-6 6-10 3-10	0-0           3FG           0-0	2-2 FT 0-0 1-2 0-0 0-2 0-0 0-2 0-0 0-2 0-0 0-2 0-0 0-2 2-2 1-1 1-2 0-0 0-2 1-2 2-2 2-2 2-2 2-2 2-2 2-2 2	4-2-6 2007-06 REB 0-0-0 2-4-6 2-2-4 1-3-4 0-0-0 2-5-7 2-4-6 5-5-10 5-4-9 2-3-5 3-4-7 6-3-3 0-3-3 0-3-3 0-3-3 2-3-5 1-2-3 3-4-7 6-3-9 2-3-5 1-2-3 3-0-3 2-3-5 1-2-3 3-0-3 2-3-5 1-2-3 3-0-3 2-3-5 0-6-6 2-3-5 2-3-5 0-6-6 2-3-5 2-6-8 2-4-6 1-0-1 0-0-0 0-1-1 1-1-2 2-4-9 0-7 0-7 0-7 0-7 0-7 0-7 0-7 0-7	1           2           4           3           4           2           4           1           1           3           1           2           3           1           2           3           1           2           3           1           2           1           2           1           2           1           2           1	14           PTS           4           13           8           6           7           14           4           12           11           8           9           8           16           9           8           10           17           11           12           4           2           3           6           8           7	A         1           1         1           1         1           0         1           1         1           0         1           1         1           0         1           1         0           3         0           0         0           0         0           0         0           0         0           1         0           1         0           0         0           1         0           3         0	TO           4           2           1           2           1           0           1           0           1           0           3           1           0           3           1           2           1           1           2           1           1           2           1           1           2           1           3           0	2 BLF 0 2 0 1 0 0 1 0 0 1 0 0 1 0 0 1 0 0 1 0 0 1 0 0 1 0 0 1 0 0 1 0 0 1 0 0 1 0 0 1 0 0 1 0 0 1 0 0 1 0 0 1 0 0 1 0 1 0 1 0 1 0 1 0 1 0 1 0 1 0 1 0 1 0 1 0 1 0 1 0 1 0 1 0 1 0 1 0 1 0 1 1 0 1 1 1 1 1 1 1 1 1 1 1 1 1	C STL           0           1           1           1           1           1           1           1           1           1           1           1           1           1           1           2           2           1           1           2           1           0 <td>MP 15 23 25 20 20 22 24 16 21 29 26 27 31 27 31 27 27 27 22 24 16 27 31 27 31 27 27 27 28 29 20 20 20 22 22 24 25 20 20 22 22 24 25 20 27 20 20 20 20 20 20 20 20 20 20</td>	MP 15 23 25 20 20 22 24 16 21 29 26 27 31 27 31 27 27 27 22 24 16 27 31 27 31 27 27 27 28 29 20 20 20 22 22 24 25 20 20 22 22 24 25 20 27 20 20 20 20 20 20 20 20 20 20
vs. G'town (NCAA) at Davidson* lona* SC State* vs. Old Dominion* vs. BYU* at Ohio State* at Rutgers* Nicholls State* at Rutgers* Nicholls State* UCSB* Nevada* Valparaiso* At Clemson* UNC Asheville* NC State* at Clemson* UNC Asheville* NC State* at Georgia Tech* Maryland* at Miami* Boston College* at Virginia* Virginia Tech* at Virginia* Virginia Tech* at No State* Wake Forest* at Boston College* Florida State at Duke* Florida State at Duke*	6-7 FG 2-5 6-8 3-8 3-8 3-12 2-6 6-10 2-5 3-7 2-6 6-10 2-5 3-7 3-7 3-7 4-8 3-6 4-8 3-8 4-7 4-8 3-10 3-14 4-7 4-7 5-10 8-10 3-14 4-7 5-10 8-10 3-14 4-7 5-10 8-10 3-14 4-7 5-10 8-10 3-14 4-7 1-7 5-10 8-10 3-14 4-7 1-7 5-10 8-10 3-14 4-7 1-7 1-7 5-10 8-10 3-14 4-7 1-7 1-7 5-10 8-10 3-14 4-7 1-7 1-7 5-10 8-10 3-14 4-7 1-7 1-7 5-10 8-10 3-14 4-7 1-7 1-7 5-10 8-10 3-14 4-7 1-7 5-10 8-10 3-14 4-7 1-7 5-10 8-10 3-14 4-7 1-7 5-10 8-10 3-14 4-7 1-7 5-10 8-10 3-10 3-14 4-7 1-7 5-10 8-10 3-10 3-14 4-7 1-7 5-10 8-10 3-10 3-10 1-7 5-10 8-10 3-10 1-7 5-10 8-10 3-10 1-7 5-10 8-10 3-10 1-7 5-10 8-10 3-10 1-7 1-7 1-7 1-7 1-7 1-7 1-7 1-7	0-0           3FG           0-0	2-2 FT 0-0 1-2 0-2 0-0 0-2 0-0 0-0 0-2 2-2 2	4-2-6 2007-06 REB 0-0-0 2-4-6 2-2-4 1-3-4 0-0-0 2-5-7 2-4-6 5-5-70 2-5-7 2-4-6 5-5-70 2-5-7 2-4-6 5-5-70 2-5-7 2-4-6 3-3-3 6-6-12 1-3-4 2-6-8 2-3-5 3-2-5 2-6-8 2-3-5 3-2-5 2-6-8 2-3-5 3-2-5 2-6-8 2-3-5 3-2-5 2-6-8 2-3-5 3-2-5 2-6-8 2-3-5 3-2-5 2-5-7 2-5-7 2-5-7 2-5-7 2-5-7 2-4-6 3-2-7 2-5-7 2-4-6 3-3-7 2-5-7 2-4-6 3-3-3 3-2-5 3-2-5 3-2-5 2-5-8 3-2-5 2-5-8 3-2-5 3-2-5 2-5-8 2-5-7 2-5-7 2-5-7 2-5-7 2-5-7 2-4-6 3-3-3 3-2-5 3-2-5 2-5-8 2-5-7	1           PF           2           4           2           3           4           2           4           2           4           1           0           1           3           1           2           3           1           2           3           1           2           3           1           2           1           2           1           2           3	14           PTS           4           13           8           6           7           12           6           9           8           10           9           8           10           11           12           8           10           9           8           10           11           12           8           10           9           8           10           9           8           11           12           8           10           6           8           12           4           2           3           6           8           7           5	A         1           1         1           0         1           1         1           0         1           1         1           0         1           1         1           0         1           0         1           0         1           0         1           0         1           0         1           0         1           0         1           0         3           0         2	TO           4           2           1           2           1           2           1           0           1           2           1           0           1           2           1           0           1           2           1           1           0           1           2           1           1           2           1           1           2           1           1           2           1           1           2           1           3           0           0	2 BLU 0 2 0 1 0 0 1 0 0 1 0 0 1 1 0 0 1 1 0 0 1 1 0 0 1 1 0 0 1 1 0 0 1 1 0 0 1 1 0 0 1 1 0 0 1 1 0 0 0 1 1 0 0 0 1 1 0 0 0 1 1 0 0 0 1 1 0 0 0 0 1 1 0 0 0 0 1 1 0 0 0 0 0 0 1 1 1 0 0 0 0 0 0 0 0 0 0 0 0 0	CSTL           0           1           1           2           1           1           1           2           1           1           2           1           1           2           1           1           0           1           0           1           0           1           0           1           0	MP 15 23 20 20 20 22 24 16 21 29 26 27 31 27 31 27 25 24 17 22 24 8 8 4 29 31 27 31 27 27 28 29 20 20 20 20 20 20 20 20 20 20
vs. G'town (NCAA) at Davidson* lona* SC State* vs. Old Dominon* vs. BYU* at Ohio State* at Kentucky* at Rutgers* Nicholls State* UCSB* Nevada* Valparaiso* Kent State* at Clemson* UNC Asheville* NC State* at Clemson* UNC Asheville* NC State* at Georgia Tech* Maryland* at Miami* Boston College* at Virginia Tech* at NC State* at NC State* at NC State* at NC State* at Virginia Tech* at NC State* at NC State* Make Forest* at Boston College* Florida State at Boston College* Florida State at Boston College* Florida State at Duke* FSU (ACC)* Va. Tech (ACC)*	6-7 FG 2-5 3-8 4-8 3-5 3-8 7-12 2-6 6-10 2-5 3-7 5-10 2-5 3-7 5-10 4-8 3-14 4-7 5-10 8-10 5-10 8-10 5-10 8-10 4-7 1-5 6-8 3-14 4-19 1-12	0-0 3FG 0-0 0-0 0-0 0-0 0-0 0-0 0-0 0-0 0-0 0-	2-2 FT 0-0 1-2 0-2 0-0 0-0 1-2 0-0 0-0 0-0 0-0 1-2 2-2 2-2 1-2 1-2 0-0 0-0 0-0 0-0 1-2 2-2 2-2 2-2 2-2 1-2 1-2 0-0 0-0 0-0 0-0 0-0 0-0 0-0 0	4-2-6 <b>2007-06</b> <b>REB</b> 0-0-0 2-4-6 2-2-4 1-3-4 0-0-0 2-5-7 2-4-6 5-5-10 5-4-9 1-3-4 0-3-3 <b>6-6-12</b> 1-3-4 <b>2-6-8</b> 2-3-5 1-2-3 3-4-7 <b>2-6-8</b> 2-3-5 1-2-3 <b>3-2-5</b> <b>2-6-8</b> <b>2-3-5</b> <b>1-2-3</b> <b>3-2-5</b> <b>2-6-8</b> <b>2-3-5</b> <b>1-2-3</b> <b>3-2-5</b> <b>2-6-8</b> <b>2-3-5</b> <b>1-2-3</b> <b>3-2-5</b> <b>2-6-8</b> <b>2-3-5</b> <b>1-2-3</b> <b>3-2-5</b> <b>2-6-8</b> <b>2-3-5</b> <b>1-0-1</b> <b>1-1</b> <b>0-0-0</b> <b>0-1-1</b> <b>1-1</b> -2 <b>5-4-9</b> <b>1-2-3</b> <b>3-2-5</b> <b>2-6-8</b> <b>2-3-5</b> <b>2-6-8</b> <b>2-3-5</b> <b>2-6-8</b> <b>2-3-5</b> <b>2-6-8</b> <b>2-3-5</b> <b>2-6-8</b> <b>2-3-5</b> <b>2-6-8</b> <b>2-3-5</b> <b>2-6-8</b> <b>2-3-5</b> <b>2-6-8</b> <b>2-3-5</b> <b>2-6-8</b> <b>2-3-5</b> <b>2-6-8</b> <b>2-3-5</b> <b>2-6-8</b> <b>2-3-5</b> <b>2-6-8</b> <b>2-3-5</b> <b>2-6-8</b> <b>2-3-5</b> <b>2-6-8</b> <b>2-3-5</b> <b>2-6-8</b> <b>2-3-5</b> <b>2-6-8</b> <b>2-3-5</b> <b>2-6-8</b> <b>2-3-5</b> <b>2-6-8</b> <b>2-3-5</b> <b>2-6-8</b> <b>2-3-5</b> <b>2-6-8</b> <b>2-3-5</b> <b>2-6-8</b> <b>2-3-5</b> <b>2-6-8</b> <b>2-3-5</b> <b>2-6-8</b> <b>2-3-5</b> <b>2-6-8</b> <b>2-3-5</b> <b>2-6-8</b> <b>2-3-5</b> <b>2-6-8</b> <b>2-3-5</b> <b>2-6-8</b> <b>2-3-5</b> <b>2-6-8</b> <b>2-3-5</b> <b>2-6-8</b> <b>2-3-5</b> <b>2-6-8</b> <b>2-3-5</b> <b>2-6-8</b> <b>2-3-5</b> <b>2-6-8</b> <b>2-3-5</b> <b>2-6-8</b> <b>2-3-5</b> <b>2-6-8</b> <b>2-3-5</b> <b>2-6-8</b> <b>2-3-5</b> <b>2-6-8</b> <b>2-3-5</b> <b>2-6-8</b> <b>2-3-5</b> <b>2-6-8</b> <b>2-3-5</b> <b>2-6-8</b> <b>2-3-5</b> <b>2-6-8</b> <b>2-3-5</b> <b>2-6-8</b> <b>2-3-5</b> <b>2-6-8</b> <b>2-3-5</b> <b>2-6-8</b> <b>2-3-5</b> <b>2-6-8</b> <b>2-3-5</b> <b>2-6-8</b> <b>2-3-5</b> <b>2-6-8</b> <b>2-3-5</b> <b>2-6-8</b> <b>2-3-5</b> <b>2-6-8</b> <b>2-3-5</b> <b>2-6-8</b> <b>2-3-5</b> <b>2-6-8</b> <b>2-3-5</b> <b>2-6-8</b> <b>2-3-5</b> <b>2-6-8</b> <b>2-3-5</b> <b>2-6-8</b> <b>2-3-5</b> <b>2-6-8</b> <b>2-3-5</b> <b>2-6-8</b> <b>2-3-5</b> <b>2-6-8</b> <b>2-3-5</b> <b>2-6-8</b> <b>2-3-5</b> <b>2-6-8</b> <b>2-3-5</b> <b>2-6-9</b> <b>1-1</b> 1 <b>1-1</b> -2 <b>1-2</b> -3 <b>1-2</b> -7 <b>1-2</b> -3 <b>1-2</b> -7 <b>1-2</b> -7 <b>1-2</b> -7 <b>1-2</b> -7 <b>1-2</b>	1           2           4           3           4           2           4           1           1           3           1           2           3           1           2           3           1           2           3           1           2           1           2           1           2           1           2           1	14           PTS           4           13           8           6           7           14           4           7           12           11           8           10           17           11           12           8           10           17           8           10           17           8           12           8           12           8           10           17           8           10           12           8           12           8           12           8           12           3           6           8           7           5           0	A         1           1         1           1         1           0         1           0         1           0         1           0         1           0         1           0         1           0         1           0         1           0         1           0         1           0         1           0         1           0         1           0         1           0         2           0         0	TO           4           2           1           2           1           0           1           2           1           0           1           2           1           1           0           1           2           1           1           2           1           1           2           1           3           0           1	2 BLF 0 2 0 1 0 0 1 0 0 1 1 0 3 1 1 3 2 0 1 3 2 0 1 1 0 0 3 1 1 2 0 1 1 0 0 1 1 0 0 1 1 0 0 1 1 0 0 1 1 0 0 1 1 0 0 1 1 0 0 1 1 0 0 1 1 0 0 1 1 0 0 1 1 0 0 1 1 0 0 1 1 0 0 0 1 1 0 0 0 1 1 0 0 0 0 1 1 0 0 0 0 0 0 0 0 0 0 0 0 0	C STL           0           1           1           1           1           1           1           1           1           1           1           1           2           1           1           2           1           1           2           1           0 <td>MP 15 23 25 20 22 22 24 16 21 27 31 27 27 31 27 27 27 27 27 27 27 27 31 27 27 27 27 27 27 27 27 27 27</td>	MP 15 23 25 20 22 22 24 16 21 27 31 27 27 31 27 27 27 27 27 27 27 27 31 27 27 27 27 27 27 27 27 27 27
vs. G'town (NCAA) at Davidson* lona* SC State* vs. Old Dominion* vs. BYU* at Ohio State* at Kentucky* at Renucky* at Renucky* at Renucky* at Renucky* utgers* Nicholls State* UCSB*	6-7 FG 2-5 6-8 3-8 3-8 3-12 2-6 6-10 2-5 3-7 2-6 6-10 2-5 3-7 3-7 3-7 4-8 3-6 4-8 3-8 4-7 4-8 3-10 3-14 4-7 4-7 5-10 8-10 3-14 4-7 5-10 8-10 3-14 4-7 5-10 8-10 3-14 4-7 5-10 8-10 3-14 4-7 1-7 5-10 8-10 3-14 4-7 1-7 5-10 8-10 3-14 4-7 1-7 1-7 5-10 8-10 3-14 4-7 1-7 1-7 5-10 8-10 3-14 4-7 1-7 1-7 5-10 8-10 3-14 4-7 1-7 1-7 5-10 8-10 3-14 4-7 1-7 1-7 5-10 8-10 3-14 4-7 1-7 5-10 8-10 3-14 4-7 1-7 5-10 8-10 3-14 4-7 1-7 5-10 8-10 3-14 4-7 1-7 5-10 8-10 3-10 3-14 4-7 1-7 5-10 8-10 3-10 3-14 4-7 1-7 5-10 8-10 3-10 3-10 1-7 5-10 8-10 3-10 1-7 5-10 8-10 3-10 1-7 5-10 8-10 3-10 1-7 5-10 8-10 3-10 1-7 1-7 1-7 1-7 1-7 1-7 1-7 1-7	0-0           3FG           0-0	2-2 FT 0-0 1-2 0-0 0-2 0-0 0-0 0-0 0-0 0-0 0	4-2-6 2007-06 REB 0-0-0 2-4-6 2-2-4 1-3-4 0-0-0 2-5-7 2-4-6 5-5-70 2-5-7 2-4-6 5-5-70 2-5-7 2-4-6 5-5-70 2-5-7 2-4-6 3-3-3 6-6-12 1-3-4 2-6-8 2-3-5 3-2-5 2-6-8 2-3-5 3-2-5 2-6-8 2-3-5 3-2-5 2-6-8 2-3-5 3-2-5 2-6-8 2-3-5 3-2-5 2-6-8 2-3-5 3-2-5 2-5-7 2-5-7 2-5-7 2-5-7 2-5-7 2-4-6 3-2-7 2-5-7 2-4-6 3-3-7 2-5-7 2-4-6 3-3-3 3-2-5 3-2-5 3-2-5 2-5-8 3-2-5 2-5-8 3-2-5 3-2-5 2-5-8 2-5-7 2-5-7 2-5-7 2-5-7 2-5-7 2-4-6 3-3-3 3-2-5 3-2-5 2-5-8 2-5-7	1           PF           2           4           2           3           4           2           4           2           4           1           0           1           3           1           2           3           1           2           3           1           2           3           1           2           1           2           1           2           3	14           PTS           4           13           8           6           7           14           4           7           12           11           8           9           8           10           17           11           2           3           6           8           7           5           0           3	A         1           1         1           0         1           1         1           0         1           1         1           0         1           1         1           0         1           0         1           0         1           0         1           0         1           0         1           0         1           0         1           0         3           0         2	TO           4           2           1           2           1           2           1           0           1           2           1           0           1           2           1           0           1           2           1           1           0           1           2           1           1           2           1           1           2           1           1           2           1           1           2           1           3           0           0	2 <b>BL</b> 0 2 0 1 0 0 1 0 0 1 0 0 1 0 0 1 1 2 5 2 0 1 1 1 1 2 1 1 1 2 0 0 1 1 1 1 2 0 0 1 1 1 1 2 0 0 1 1 1 1 2 0 0 1 1 1 1 2 0 0 1 1 1 1 2 0 0 1 1 1 1 2 0 0 1 1 1 2 0 0 1 1 1 2 0 0 1 1 1 1 1 2 0 0 1 1 1 1 1 1 2 0 0 1 1 1 1 1 2 0 0 1 1 1 1 1 1 1 2 1 1 1 1 1 1 2 0 0 1 1 1 1 1 2 0 0 1 1 1 1 1 2 1 1 1 1 1 2 1 1 1 1 1 2 0 0 1 1 1 2 0 0 1 1 1 2 1 1 1 2 0 0 1 1 2 1 1 2 1 1 2 1 1 2 0 0 1 1 2 1 1 2 0 0 1 1 2 2 0 0 1 1 2 1 1 2 1 1 2 0 0 2 2 0 0 2 2 0 0 2 2 0 0 2 2 0 0 2 2 2 0 0 2 2 2 0 0 2 2 2 2 0 0 2 2 2 2 0 0 1 2 2 2 0 0 1 2 2 2 0 0 1 1 2 2 0 0 1 1 2 2 0 0 1 1 2 2 2 2 2 2 2 2 2 2 2 2 2	CSTL           0           1           1           2           1           1           1           2           1           1           2           1           1           2           1           1           0           1           0           1           0           1           0           1           0	MP 15 23 25 20 22 22 24 16 21 29 26 27 31 27 31 27 25 24 17 22 26 34 34 25 9 13 14 12 21 21 21 22 22 24 24 25 27 27 27 27 27 27 27 27 27 27
vs. G'town (NCAA) at Davidson* lona* SC State* vs. Old Dominion* vs. BYU* at Ohio State* at Chio State* at Rutgers* Nicholls State* UCSB* Nevada* Valparaiso* Kent State* at Rutgers* Nicholls State* UCSB* Nevada* Valparaiso* Kent State* at Clemson* UNC Asheville* NC State* at Georgia Tech* Maryland* at Miami* Boston College* at Miami* Duke* Clemson* at NC State* at NC State* di NC State* Make Forest* at NC State at Duke* FSU (ACC)* Va. Tech (ACC)*	6-7 FG 2-5 3-8 4-8 3-5 3-8 7-12 2-6 6-10 2-5 3-7 5-10 2-5 3-7 5-10 4-8 3-14 4-7 5-10 8-10 5-10 8-10 5-10 8-10 4-7 1-5 6-8 3-14 4-19 1-12	0-0 3FG 0-0 0-0 0-0 0-0 0-0 0-0 0-0 0-0 0-0 0-	2-2 FT 0-0 1-2 0-2 0-0 0-0 1-2 0-0 0-0 0-0 0-0 1-2 2-2 2-2 1-2 1-2 0-0 0-0 0-0 0-0 1-2 2-2 2-2 2-2 2-2 1-2 1-2 0-0 0-0 0-0 0-0 0-0 0-0 0-0 0	4-2-6 <b>2007-06</b> <b>REB</b> 0-0-0 2-4-6 2-2-4 1-3-4 0-0-0 2-5-7 2-4-6 5-5-10 5-4-9 1-3-4 0-3-3 <b>6-6-12</b> 1-3-4 <b>2-6-8</b> 2-3-5 1-2-3 3-4-7 <b>2-6-8</b> 2-3-5 1-2-3 <b>3-2-5</b> <b>2-6-8</b> <b>2-3-5</b> <b>1-2-3</b> <b>3-2-5</b> <b>2-6-8</b> <b>2-3-5</b> <b>1-2-3</b> <b>3-2-5</b> <b>2-6-8</b> <b>2-3-5</b> <b>1-2-3</b> <b>3-2-5</b> <b>2-6-8</b> <b>2-3-5</b> <b>1-2-3</b> <b>3-2-5</b> <b>2-6-8</b> <b>2-3-5</b> <b>1-0-1</b> <b>1-1</b> <b>0-0-0</b> <b>0-1-1</b> <b>1-1</b> -2 <b>5-4-9</b> <b>1-2-3</b> <b>3-2-5</b> <b>2-6-8</b> <b>2-3-5</b> <b>2-6-8</b> <b>2-3-5</b> <b>2-6-8</b> <b>2-3-5</b> <b>2-6-8</b> <b>2-3-5</b> <b>2-6-8</b> <b>2-3-5</b> <b>2-6-8</b> <b>2-3-5</b> <b>2-6-8</b> <b>2-3-5</b> <b>2-6-8</b> <b>2-3-5</b> <b>2-6-8</b> <b>2-3-5</b> <b>2-6-8</b> <b>2-3-5</b> <b>2-6-8</b> <b>2-3-5</b> <b>2-6-8</b> <b>2-3-5</b> <b>2-6-8</b> <b>2-3-5</b> <b>2-6-8</b> <b>2-3-5</b> <b>2-6-8</b> <b>2-3-5</b> <b>2-6-8</b> <b>2-3-5</b> <b>2-6-8</b> <b>2-3-5</b> <b>2-6-8</b> <b>2-3-5</b> <b>2-6-8</b> <b>2-3-5</b> <b>2-6-8</b> <b>2-3-5</b> <b>2-6-8</b> <b>2-3-5</b> <b>2-6-8</b> <b>2-3-5</b> <b>2-6-8</b> <b>2-3-5</b> <b>2-6-8</b> <b>2-3-5</b> <b>2-6-8</b> <b>2-3-5</b> <b>2-6-8</b> <b>2-3-5</b> <b>2-6-8</b> <b>2-3-5</b> <b>2-6-8</b> <b>2-3-5</b> <b>2-6-8</b> <b>2-3-5</b> <b>2-6-8</b> <b>2-3-5</b> <b>2-6-8</b> <b>2-3-5</b> <b>2-6-8</b> <b>2-3-5</b> <b>2-6-8</b> <b>2-3-5</b> <b>2-6-8</b> <b>2-3-5</b> <b>2-6-8</b> <b>2-3-5</b> <b>2-6-8</b> <b>2-3-5</b> <b>2-6-8</b> <b>2-3-5</b> <b>2-6-8</b> <b>2-3-5</b> <b>2-6-8</b> <b>2-3-5</b> <b>2-6-8</b> <b>2-3-5</b> <b>2-6-8</b> <b>2-3-5</b> <b>2-6-8</b> <b>2-3-5</b> <b>2-6-8</b> <b>2-3-5</b> <b>2-6-8</b> <b>2-3-5</b> <b>2-6-8</b> <b>2-3-5</b> <b>2-6-8</b> <b>2-3-5</b> <b>2-6-8</b> <b>2-3-5</b> <b>2-6-8</b> <b>2-3-5</b> <b>2-6-8</b> <b>2-3-5</b> <b>2-6-8</b> <b>2-3-5</b> <b>2-6-8</b> <b>2-3-5</b> <b>2-6-8</b> <b>2-3-5</b> <b>2-6-8</b> <b>2-3-5</b> <b>2-6-8</b> <b>2-3-5</b> <b>2-6-8</b> <b>2-3-5</b> <b>2-6-8</b> <b>2-3-5</b> <b>2-6-8</b> <b>2-3-5</b> <b>2-6-8</b> <b>2-3-5</b> <b>2-6-9</b> <b>1-1</b> 1 <b>1-1</b> -2 <b>1-2</b> -3 <b>1-2</b> -7 <b>1-2</b> -3 <b>1-2</b> -7 <b>1-2</b> -7 <b>1-2</b> -7 <b>1-2</b> -7 <b>1-2</b>	1           2           4           2           4           2           4           2           4           4           2           4           1           0           1           3           1           2           3           1           2           3           1           2           3           1           2           1           2           3           1           2           3           1           2           3           1           2           1           2           3           2           3           2           3           2           3           3           3           3           3           3           3           3	14           PTS           4           13           8           6           7           14           4           7           12           11           8           10           17           11           12           8           10           17           8           10           17           8           12           8           12           8           10           17           8           10           12           8           12           8           12           8           12           3           6           8           7           5           0	A         1           1         1           1         1           0         1           0         1           0         1           0         1           0         1           0         1           0         1           0         1           0         1           0         1           0         1           0         1           0         1           0         1           0         2           0         0	TO           4           2           1           2           1           0           1           2           1           0           1           2           1           1           0           1           2           1           1           2           1           1           2           1           3           0           1	2 BLF 0 2 0 1 0 0 1 0 0 1 1 0 3 1 1 3 2 0 1 3 2 0 1 1 0 0 3 1 1 2 0 1 1 0 0 1 1 0 0 1 1 0 0 1 1 0 0 1 1 0 0 1 1 0 0 1 1 0 0 1 1 0 0 1 1 0 0 1 1 0 0 1 1 0 0 1 1 0 0 1 1 0 0 0 1 1 0 0 0 1 1 0 0 0 0 1 1 0 0 0 0 0 0 0 0 0 0 0 0 0	C STL           0           1           1           1           1           1           1           1           1           1           1           1           2           1           1           2           1           1           2           1           0 <td>MP 15 23 25 20 22 22 24 16 21 27 31 27 27 31 27 27 27 27 27 27 27 27 31 27 27 27 27 27 27 27 27 27 27</td>	MP 15 23 25 20 22 22 24 16 21 27 31 27 27 31 27 27 27 27 27 27 27 27 31 27 27 27 27 27 27 27 27 27 27
vs. G'town (NCAA) at Davidson* lona* SC State* vs. Old Dominion* vs. BYU* at Ohio State* at Kentucky* at Retnucky* at Retnucky* at Retnucky* at Retnucky* at Retnucky* at Retnucky* at Retnucky* at Retnucky* at Retnucky* Nevada* Valparaiso* Nevada* Valparaiso* Nevada* Valparaiso* Nevada* Valparaiso* Nevada* Valparaiso* NC State* at Clemson* at Virginia* Duke* Clemson* at Virginia* Virginia Tech* at No State* at No State* at Virginia* Virginia Tech* at No State* at No State* at No State* Duke* Clemson* at Ocerst* at Duke* FSU (ACC)* Vas Med ACC)* MSM (NCAA)*	6-7 FG 2-5 6-8 4-8 3-5 7-12 2-6 6-10 2-5 3-7 7-12 2-6 6-10 2-5 3-7 3-7 4-8 3-6 4-8 3-10 3-14 4-7 4-7 4-7 4-7 4-7 5-10 8-10 3-14 4-7 2-4 1-5 2-4 1-5 2-5 1-12 2-4 1-5 2-4 1-12 2-4 1-12 2-4 1-12 2-5 3-7 1-12 1	0-0           3FG           0-0	2-2 FT 0-0 0-2 0-2 0-2 0-2 0-2 0-2 0-2	4-2-6 2007-06 REB 0-0-0 2-4-6 2-2-4 1-3-4 0-0-0 2-5-7 2-4-6 5-5-10 5-4-9 0-3-3 6-6-12 1-3-4 2-6-8 2-3-5 3-4-7 6-3-9 2-3-5 3-4-7 3-2-5 3-2-5 3-2-5 3-2-5 3-2-5 3-2-5 3-2-5 3-2-5 3-2-5 3-2-5 3-2-5 3-2-5 3-2-5 3-2-5 3-2-5 3-2-5 3-2-3 3-2-2 3-2-2 3-2-2 3-2-2 3-2-2 3-2-2 3-2-2 3-2-2 3-2-2 3-2-2 3-2-2 3-2-2 3-2-2 3-2-2 3-2-5	1           PF           2           4           2           3           4           2           3           4           1           0           1           3           2           3           1           2           3           2           3           2           3           2           1           2           3           2           3           2           3           2           3           2           3           2           3           2           3           2	14           PTS           4           13           8           6           7           12           6           4           7           12           11           8           10           9           8           10           17           11           12           8           10           9           8           10           11           12           8           10           9           8           10           11           12           8           10           11           12           3           12           3           15	0           A           1           2           1           1           0           3           0           3           0           2           0           1           0           3           0           0           0           0           0           0           1           0           2           0           2           0           2           0	TO           4           2           1           2           1           2           1           2           1           0           1           2           1           0           1           2           1           1           0           1           2           1           1           2           1           2           1           1           2           1           2           1           2           1           2           1           2           1           3           0           0           1           2           1           2           1           3           0           0           0	2 <b>BLU</b> 0 2 0 1 0 0 1 0 0 1 0 0 1 0 0 1 0 0 1 0 0 1 0 0 1 0 0 1 0 0 1 0 0 1 0 0 1 0 0 1 0 0 1 0 0 1 0 0 0 1 0 0 0 1 0 0 0 1 0 0 0 1 0 0 0 1 0 0 0 1 0 0 0 1 0 0 0 1 0 0 0 0 1 0 0 0 0 1 0 0 0 0 0 1 0 0 0 0 0 0 0 0 0 0 0 0 0	(STL)           0           1           1           1           1           1           1           1           1           1           1           1           1           1           1           1           1           1           0           1           1           0           1           0           1           0           1           0 <td>MP 15 23 25 20 20 22 24 16 21 29 26 27 31 27 31 27 25 24 17 22 24 17 22 24 27 31 27 27 27 27 27 27 27 27 27 27</td>	MP 15 23 25 20 20 22 24 16 21 29 26 27 31 27 31 27 25 24 17 22 24 17 22 24 27 31 27 27 27 27 27 27 27 27 27 27
vs. G'town (NCAA) at Davidson* lona* SC State* vs. Old Dominion* vs. BYU* at Ohio State* at Chino State* at Rutgers* Nicholls State* UCSB* Nevada* Valparaiso* Kent State* UCSB* Nevada* Valparaiso* Kent State* at Clemson* UNC Asheville* NC State* at Georgia Tech* Maryland* at Miami* Boston College* at Florida State* Duke* Clemson* at Virginia Tech* at Nor State* at Nor State* at Nor State* Torida State Make Forest* at Boston College* Florida State at Boston College* Florida State Florida State at Duke* FSU (ACC)* Va. Tech (ACC)* MSM (NCAA)* Arkansas (NCAA)*	6-7 FG 2-5 3-8 4-8 3-5 7-12 2-6 6-10 2-5 3-7 5-10 2-5 3-7 5-10 4-8 3-14 4-7 5-10	0-0           3FG           0-0	2-2 FT 0-0 1-2 0-2 0-0 0-0 0-0 0-0 0-0 0-0 0	4-2-6 2007-06 REB 0-0-0 2-4-6 2-2-4 1-3-4 0-0-0 2-5-7 2-4-6 5-5-10 5-4-9 0-3-3 6-6-12 1-3-4 2-3-5 3-4-7 2-6-8 2-3-5 3-4-7 2-6-8 2-3-5 3-4-7 2-3-5 3-2-5 2-6-8 2-3-5 0-6-6 2-3-5 2-3-5 2-6-8 2-3-5 2-5-8 2-4-9 2-3-5 2-5-8 2-4-9 2-3-5 2-5-8 2-4-9 2-3-5 2-5-8 2-4-9 2-3-5 2-5-8 2-4-9 2-3-5 2-5-8 2-4-9 2-3-5 2-5-8 2-4-9 2-1-1 0-0-0 0-1-1 1-1-2 2-2-5 2-5-8 0-2-2 3-2-5 0-2-2 3-2-5 0-2-2 3-2-5 0-2-2 3-2-5 0-2-2 3-2-5 0-2-2 3-2-5 0-2-2 3-2-5 0-2-2 3-2-5 0-2-2 3-2-5 0-2-2 3-2-5 0-2-2 3-2-5 0-2-2 3-2-5 0-2-2 3-2-5 0-2-2 3-2-5 0-2-2 3-2-5 0-2-2 3-2-5 0-2-2 3-2-5 0-2-2 3-2-5	1           2           4           2           4           2           4           2           4           1           0           1           3           1           2           3           1           2           3           1           2           3           1           2           3           1           2           3           2           3           1           2           3           2           3           2           3           2           3           2           3           2           3           2           3           2           3           2           3           2           3           2           3           2	14           PTS           4           13           8           6           7           14           4           7           12           11           8           10           17           12           8           10           17           8           10           17           12           8           10           17           12           8           10           17           12           8           10           17           12           3           6           8           7           5           0           3           15           16	0           A           1           2           1           1           0           3           0           0           3           0           0           0           0           0           0           0           0           0           0           0           0           1           1           0           3           0           2           0           2           0           2           0           2           0           2           0           2           0           2           0           3	TO           4           2           1           2           1           0           1           2           1           0           1           2           1           1           0           1           2           1           1           2           1           2           1           2           1           2           1           2           1           2           1           2           1           2           1           2           1           2           0           1           2           0           2	2 BLU 0 2 0 1 0 0 0 1 0 0 0 1 0 0 0 1 0 0 0 1 0 0 0 1 0 0 0 0 1 0 0 0 0 0 1 0 0 0 0 0 0 0 0 0 0 0 0 0	1           0           1           1           2           0           1           1           2           1           1           2           1           1           2           1           1           2           1           0           1           2           1           0           1           0           1           0           1           0	MP 15 23 25 20 22 24 16 21 27 25 24 17 27 25 24 17 27 25 24 17 27 25 24 17 27 25 24 16 27 27 21 27 27 27 27 27 27 27 27 27 27
vs. G'town (NCAA) at Davidson* lona* SC State* vs. Old Dominion* vs. BYU* at Ohio State* at Kentucky* at Rutgers* Nicholls State* uCSB* Nevada* Valparaiso* Kent State* at Rutgers* Nicholls State* UCSB* Nevada* Valparaiso* Kent State* at Clemson* UNC Asheville* NC State* at Clemson* UNC Asheville* NC State* at Georgia Tech* Maryland* at Miami* Boston College* clemson* at NC State* at NC State* demson* at NC State* at NC State* at NC State at Duke* FSU (ACC)* Va. Tech (ACC)* Clemson (ACC)* MSM (NCAA)* MSAS (NCAA)* Wash St (NCAA)*	6-7 FG 2-5 3-8 4-8 3-5 3-8 3-7 1-2 2-6 6-10 3-10 2-5 3-7 5-10 3-10 2-5 3-7 5-10 4-8 3-6 4-10 3-10 2-5 3-7 5-10 3	0-0           3FG           0-0	2-2 FT 0-0 1-2 0-2 0-0 0-0 1-2 0-0 0-0 0-0 1-2 2-2 1-2 1-2 1-2 0-0 0-0 0-0 1-2 2-2 2-2 1-2 1-2 0-2 0-0 0-0 0-0 0-0 0-0 0-0 0	4-2-6 2007-06 REB 0-0-0 2-4-6 2-2-4 1-3-4 0-0-0 2-5-7 2-4-6 5-5-10 5-4-9 1-3-4 2-5-7 2-4-6 5-4-9 2-3-5 3-4-7 6-3-9 2-3-5 1-2-3 3-0-3 3-0-3 3-4-7 6-3-9 2-3-5 1-2-3 3-0-3 2-3-5 2	1           2           4           2           4           0           2           4           1           0           1           1           2           3           1           2           3           1           2           3           1           2           3           1           2           3           1           2           3           1           2           3           1           2           3           2           3           2           3           2           3           2           3           2           3           2           3           2           3           2           3           2           3           3	14           PTS           4           13           8           6           7           12           11           8           16           9           8           10           17           11           2           3           6           8           7           5           0           3           15           16	A         1           1         2           1         1           0         3           0         1           1         0           3         0           0         0           2         0           1         0           2         0           2         0           3         1	TO           4           2           1           2           1           0           1           2           1           1           0           1           1           0           1           1           2           1           1           2           1           2           1           2           1           2           1           2           1           2           1           2           1           2           1           2           0           0           1           2           3	2 <b>BLI</b> 0 2 0 1 0 1 0 1 0 1 0 1 0 1 0 1 0 1 0 1 1 2 0 1 1 2 0 1 1 2 0 1 1 2 0 1 1 2 0 1 1 2 0 1 1 2 0 0 1 1 2 0 0 1 1 2 0 0 1 1 2 0 0 1 1 2 0 0 1 1 2 0 0 1 1 2 0 0 1 1 2 0 0 1 1 2 1 0 0 0 1 1 2 1 0 0 0 1 1 1 2 1 0 0 0 1 1 1 2 1 0 0 0 1 1 1 1 1 1 1 1 1 1 1 1 2 1 0 0 1 1 1 1 2 1 1 1 1 1 1 1 1 2 1 0 0 1 1 1 2 1 1 1 1 2 1 0 0 1 1 2 1 1 1 1 2 1 1 1 1 2 1 0 0 1 1 2 1 1 1 1 2 1 0 0 0 1 1 2 1 0 0 0 1 1 2 1 1 1 1 2 1 0 0 0 1 1 2 1 0 0 0 1 1 2 1 0 0 0 1 1 2 1 0 0 0 1 1 2 2 1 0 0 0 0 0 1 1 2 2 1 3 0 0 0 0 1 1 2 2 1 3 0 0 0 0 0 0 1 0 0 0 0 0 0 0 0 0 0 0 0 0	C STL           0           1           1           1           1           1           1           1           1           1           1           1           1           1           1           2           1           1           2           1           0           0           1           1           0           0           0           0           0           0           0           0           0           0           0           0           0           0           0           0	MP 15 23 25 20 22 22 24 16 21 29 26 27 31 27 31 27 31 27 25 24 16 27 31 27 27 26 27 27 27 27 27 27 27 27 27 27
vs. G'town (NCAA) at Davidson* lona* SC State* vs. Old Dominion* vs. BYU* at Ohio State* at Kentucky* at Rutgers* Nicholls State* UCSB* Nevada* Valparaiso* Kent State* at Rutgers* Nicholls State* UCSB* Nevada* Valparaiso* Kent State* at Clemson* UNC Asheville* NC State* at Georgia Tech* Maryland* at Miami* Boston College* Clemson* at NC State* at Duke* FSU (ACC)* Va. Tech (ACC)* Clemson (ACC)*	6-7 FG 2-5 3-8 4-8 3-5 7-12 2-6 6-10 2-5 3-7 5-10 2-5 3-7 5-10 4-8 3-14 4-7 5-10	0-0           3FG           0-0	2-2 FT 0-0 1-2 0-2 0-0 0-0 0-0 0-0 0-0 0-0 0	4-2-6 2007-06 REB 0-0-0 2-4-6 2-2-4 1-3-4 0-0-0 2-5-7 2-4-6 5-5-10 5-4-9 0-3-3 6-6-12 1-3-4 2-3-5 3-4-7 2-6-8 2-3-5 3-4-7 2-6-8 2-3-5 3-4-7 2-3-5 3-2-5 2-6-8 2-3-5 0-6-6 2-3-5 2-3-5 2-6-8 2-3-5 2-5-8 2-4-9 2-3-5 2-5-8 2-4-9 2-3-5 2-5-8 2-4-9 2-3-5 2-5-8 2-4-9 2-3-5 2-5-8 2-4-9 2-3-5 2-5-8 2-4-9 2-3-5 2-5-8 2-4-9 2-1-1 0-0-0 0-1-1 1-1-2 2-2-5 2-5-8 0-2-2 3-2-5 0-2-2 3-2-5 0-2-2 3-2-5 0-2-2 3-2-5 0-2-2 3-2-5 0-2-2 3-2-5 0-2-2 3-2-5 0-2-2 3-2-5 0-2-2 3-2-5 0-2-2 3-2-5 0-2-2 3-2-5 0-2-2 3-2-5 0-2-2 3-2-5 0-2-2 3-2-5 0-2-2 3-2-5 0-2-2 3-2-5 0-2-2 3-2-5 0-2-2 3-2-5	1           2           4           2           4           2           4           2           4           1           0           1           3           1           2           3           1           2           3           1           2           3           1           2           3           1           2           3           2           3           1           2           3           2           3           2           3           2           3           2           3           2           3           2           3           2           3           2           3           2           3           2           3           2	14           PTS           4           13           8           6           7           14           4           7           12           11           8           10           17           12           8           10           17           8           10           17           12           8           10           17           12           8           10           17           12           8           10           17           12           3           6           8           7           5           0           3           15           16	0           A           1           2           1           1           0           3           0           0           3           0           0           0           0           0           0           0           0           0           0           0           0           1           1           0           3           0           2           0           2           0           2           0           2           0           2           0           2           0           2           0           3	TO           4           2           1           2           1           0           1           2           1           0           1           2           1           1           0           1           2           1           1           2           1           2           1           2           1           2           1           2           1           2           1           2           1           2           1           2           1           2           0           1           2           0           2	2 BLU 0 2 0 1 0 0 0 1 0 0 0 1 0 0 0 1 0 0 0 1 0 0 0 1 0 0 0 0 1 0 0 0 0 0 1 0 0 0 0 0 0 0 0 0 0 0 0 0	1           0           1           1           2           0           1           1           2           1           1           2           1           1           2           1           1           2           1           0           1           2           1           0           1           0           1           0           1           0	MP 15 23 25 20 22 24 16 21 27 25 24 17 27 25 24 17 27 25 24 17 27 25 24 17 27 25 24 16 27 27 21 27 27 27 27 27 27 27 27 27 27

round games • Shot 56.3 percent from the floor in the nine games, eight of which the USA won.

42 🐼 2008-09


### CAROLINABASKETBALLPLAYER PROFILES

#### GET TO KNOW DEON

Hobby: Finding new musi Favorite video game: NBA 2K8 Favorite food: Mac 'n' Cheese Nobody can believe I watch: The Hills Favorite movie: Way too many Favorite musical performers: The Game, Lil Wayne, Shwayze If I could spend three hours doing nything, it would be: Sleeping My best friend on another college team: De Andre Thompson If I could play another sport at Carolina, it would be: Baseball I chose my jersey number because: It was Kevin Garn ett's number The best player I've ever guarded: Marvin Williams My greatest sports moment: CIF championship (Torrance High) I pretended to be (this player) as a kid: lichael Jordan Favorite NBA player: Amare Stoudemire Favorite NBA team: The Phoenix Suns (before Shaq) Favorite former Carolina basketball player Rasheed Wallace I did this for fun this summer: Chilled at Wrightsville Beach Talent I have outside of basketball: Playing the guitar Non-basketball skill (or activity) I wish I could do better: play the guitar Person in history I'd most like to meet: Person I admire the most: My mommy The best advice I ever received: Don't eve My most prized possession is: My chain around my neck, because my mom gave it to me Post-school ambition: Play in the NBA My SportsCenter dream highlight would be: Game-winning shot in the Final Four


be: Game-winning shot in the Final Four The best thing about going to school at Carolina is: All the nice people The best part about being a Tar Heel basketball player is: Running out of the tunnel on game nights The best thing about Coach Williams is:

The best thing about Coach Williams is: His realness



#### PREP/PERSONAL

Scored 30 or more points five times and had 20 or more rebounds on six occasions as a senior at Torrance High School • Had a foot injury early in his senior season • Played for head coach George Tachibana • Torrance Daily Breeze 2006 Player of the Year • Averaged 21.5 points, 13.8 rebounds and 4.6 blocked shots as a senior and 19.4 points, 11.3 boards and 4.6 blocks in 2005 • Senior scoring high of 36 points against Reno • Had 22 points and 22 rebounds in playoff win over South Torrance and 27 points, 16 rebounds and six blocks in regional loss to Hoover • Led Torrance to California Division II-A finals in 2006 and quarterfinals in 2005 • Had 28 points and 10 rebounds in upset win over No. 2 seed Paso Robles in 2006 Division II-A semifinals • Pioneer League co-MVP in 2005 • Majoring in sociology.



2008-09 (23 43

### **PLAYER PROFILES** BASKETBALI



#### **GENERAL INFO**

Sat out the 2006-07 season as a redshirt before serving as a backup wing player in 2007-08.

#### **FRESHMAN SEASON** (2007-08)

Fourth on the team in three-pointers made with 19 • Played in all but three games • Was 9 for his last 17 from three-point range • Scored 42 points in his last 82 minutes of action • Shot 44.2 percent from three-point range • Made 19 of his 27 field goals from three-point range • No turnovers in nine of his last 11 games.

Had five rebounds in his collegiate debut against Iona • Scored his first collegiate points as he hit a pair of three-pointers against South Carolina State and finished with seven points . Scored five points and had two rebounds at Rutgers • Scored in double figures for the first time as a Tar Heel when he rang up four three-pointers and was 5 for 6 from the floor overall en route to 14 points against Valparaiso • Made 4 of 5 from three-point range against Valpo · Scored the last five points of UNC's decisive 27-2 run in the second half after the game had been tied at 37-all • Grabbed a season-high six rebounds against Kent State.

Did not play against NC State on Jan. 12 due to an illness • Scored in double figures in an ACC game for the first time as he netted 10 points on 4 of 5 shooting from the floor against Virginia Tech • Hit two threepointers, the first time since December 30 he hit more than one three in a game • Also played turnover-free ball in 10 minutes • Hit a three-pointer against Maryland with 4:20 to play to give UNC a 73-72 lead, but the Tar Heels eventually lost, 82-80 • Hit a pair of three-pointers and assisted on a Danny Green three in the 89-73 win over Wake Forest • Second time in three games that he made two threepointers in a game (Virginia Tech and Wake Forest).

Hit a three-pointer and totaled five points and a steal in win at Boston College • Was in the five-man substitution that sparked comeback from 17 points behind • Scored six points and had three rebounds and two assists in home win over Florida State · Hit a three-pointer from the corner to give UNC a 62-53 lead, moments after FSU closed to within six points, the closest margin of the second half • Played 10 minutes against Virginia Tech in ACC semifinals • Secondhalf bucket cut Tech's lead to two.


Scored seven points and added six rebounds and two assists in 13 minutes in NCAA Tourney first round win over Mount St. Mary's • Tied season highs for rebounds and assists and the 13 minutes were one shy of his longest stint (14 vs. Kent State) • Played three minutes against Kansas in the national semifinal.


#### PREP/PERSONAL

Led Greensboro Dudley to backto-back state 3-A championships (both won at the Smith Center) • Had 28 points and eight rebounds and was named Most Outstanding Player of the 2006 state title game • 2006 North Carolina High School Player of the Year and leading vote-getter on the all-state team by the AP • Was a second-team all-state pick in 2004 and 2005 • Had 24 points and nine rebounds and was named MVP of the 2006 N.C. East-West All-Star Game • Coached by David Price • Scored a record 30 points vs. South Carolina in the Carolina All-Stars Classic • Led Dudley to a 25-4 record as a senior • Averaged 25.1 points, 10.6 rebounds and 3.7 assists in 2006 and 20.8 points, 8.8 rebounds and 3.4 assists in 2005 • Shot 44 percent from three-point range

THE GRAVES FILE
Full Name:
William Thomas Graves
Born:
May 15, 1988, in Greensboro, N.C.
Parents:
William & Gloria Graves
Prep Coach:
David Price
Major:
Sociology

as a senior • Had a season-high 48 points in conference tournament win over Western Guilford • Hit six threepointers en route to 42 points against Northwest Guilford • Majoring in sociology.







**GRAVES' CAREER STATISTICS** GP-GS MIN YEAR AVG FGM-A PCT 3FGM-A PCT FTM-A PCT OFF DEF REB AVG то В s PTS AVG 2007-08 36-0 27-69 19-43 7-12 58.3 12 186 52 39.1 44.2 19 33 52 1.4 11 80 22



### CAROLINABASKETBALLPLAYER PROFILES



bert Crawford



GET TO KNOW WILL Favorite video games: NBA Live and Madden Favorite food: Bacon, egg and cheese sandwich Favorite TV shows: Martin, SportsCenter Favorite movie: He Got Game avorite musical performers: T.I., Lil Nayne, Joe Budden If I could spend three hours doing anything, it would be: Riding jet skis If I could play another sport at Carolina, it would be: Football I chose my jersey number because: It is my mother's favorite number and she is verv dear to me The best player I've ever guarded: Jerry Stackhouse My greatest sports moment: My first basket nade at UNC pretended to be (this player) as a kid: Vichael Jordan Favorite NBA player: Tracy McGrady Favorite former Carolina basketball player: Ed Cota did this for fun this summer: Sleep Falent I have outside of basketball: Shower singing My most prized possession is: My basketball My SportsCenter dream highlight would be: Hitting a shot to win the national championship

**GRAVES' CAREER HIGHS** 

Points: 14 vs. Valparaiso (12/30/07)

Three-Point Field Goals: 4 vs. Val-

Rebounds: 6 vs. Kent State (1/2/08),

Assists: 2 on three occasions, most

recently vs. Mount St. Mary's (3/21/08)

Field Goals: 5 vs. Valparaiso

Mount St. Mary's (3/21/08)


(12/30/07)

paraiso (12/30/07)

The best thing about going to school at Carolina is: Fan support The best part about being a Tar Heel basketball player is: Tradition The best thing about Coach Williams is: He is like a second father Game FG 3FG FT REB PF PTS A TO BLK STL MP at Davidson DNP 0-2 0-0 10 0-2 3-2-5 Iona SC State 6 1-2 0-2vs. Old Dominion 0-0 0-0 0-0 0-0-0 0 0 vs. BYU 0-0 0-0 0-0 0-0-0 0 0 0 at Ohio State 0-0 0-0 0-0 0-0-0 С at Kentucky 0-0 0-0 0-0 0-0-0 0 С at Penn 1-2 1-1 0-0 1-2-3 C at Rutgers 2-3 1-2 0-2-2 0-0 0 0 Nicholls State 0-0 0-0 0-0 0-0-0 0 0 0 UCSB 0-2 0-1 0-0 1-0-1 0 0 Nevada 0-1 0-1 0-0 1-0-1 0 0 4-5 0-1 0-1-1 5-6 14 Valparaiso 0 Kent State 2-4-6 1-5 0-1 0-0 0 14 at Clemson 0-4 0-2 0-0 0-0-0 0 0 0 UNC Asheville 0-0-0 1-2 1-2 0-0 0 3 0 0 NC State DNP - illness at Georgia Tech 0-0 0-0 0-0 0-0-0 0 0 0 0 Maryland 1-2 1-2 0-0 1-0-1 0 0 0 Λ at Miami 0-0 0-0 0-0 0-1-1 0 0 0 0 0 Boston College 0-2 0-1 0-0 1-2-3 0-1 at Florida State 0-3 0-0 2-0-2 1-0-1 0 0 0 Duke 0-0 1-2 0 0-2 Clemson 0-3 0-0 0-1-1 0 0 0 0 5 at Virginia 0-1 0-1 0-0 1-1-2 0 Virginia Tech at NC State 4-5 2-3 0-0 0-2-2 10 0 10 0-0 2-3 0-1 0-0 0-0-0 0 0 0 3 2-3 Wake Forest 0-0 0-1-1 at Boston College 1-1 0-1-1 1-1 2-2 0 0 4 Florida State 2-4 1-3 1-2 1-2-3 6 0 11 0 0 0-0 0-0 0-0 0-0-0 at Duke C 0 6 FSU (ACC) 0-0 0-1-1 0 1-1 Va. Tech (ACC) 1-3 0-1 0-1 0-2-2 10 Clemson (ACC) 0-2 0-0 1-3 0-0 1-1-2 0 4 0 0 MSM (NCAA) 2-6 2-4-6 13 2-2 0 Arkansas (NCAA) 1-1 0-0 0-1-1 0 6 Wash St (NCAA) 0-0 0-0 0-0 0-0-0 0 0 0 0 1 Louisville (NCAA) DNP Kansas (NCAA) 0-2 0-1 0-0 0 0 0 3 0 1-0-1 0

WILL GRAVES, GAME-BY-GAME

2007-08









# PLAYER PROFILES CAROLINA BASKETBALL



Played for Coach Sean McAloon at Benedictine High School • Led Benedictine to two state championships • Averaged 22 points, 14 rebounds and seven blocks as a senior • Named 2008 Mr. Basketball in Virginia by the Roanoke News • Played in the McDonald's All-Star Game and the Jordan Classic • Averaged 18.5 points and 13.2 rebounds and 4.4 blocks as a junior in leading Benedictine to a 29-3 record and Virginia Independent Schools Division I championship • Played first two years at Mechanicsville (Va.) Hanover High School • Three-time all-metro, co-player of the year in 2007 • His dad, Terry, played 10 seasons (1989-2001) in the NBA with Miami, Dallas, Denver and Washington • Born on June 5, 1989, in Washington, D.C. • Son of Angela Jones and Terry Davis.





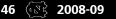
#### THE DAVIS FILE

Full Name: Edward A. Davis Born: June 5, 1989, in Washington D.C. Parents: Angela Jones & Terry Davis Prep Coach: Sean McAloon

#### GET TO KNOW ED

Favorite video game: NBA 2K8 Favorite food: Baked chicken Favorite TV show: SportsCenter Favorite movie: Shottas avorite musical performers: Gucci Mane Lil Wayne, Lil Boosie My best friend on another college team: Devin Ebanks (West Virginia) If I could play another sport at Carolina, it would be: Football chose my jersey number because: Could not get number 2 The best player I've ever guarded: Marvin Williams pretended to be (this player) as a kid: . Kevin Garnett Favorite NBA player: Chris Bosh Favorite former Carolina basketball player: Vince Carter This summer I worked on this part of my game: Strength Talent I have outside of basketball: Dancing Non-basketball skill (or activity) I wish I could do better: Play football Person in history I'd most like to meet: Martin Luther King Jr. People I admire the most and why: Mom and dad because of their inspiration. My most prized possessions are: asketball or my sidekick Post-school ambition: NBA My SportsCenter dream highlight would be: Windmill dunk while getting fouled for a three-point play. The best thing about going to school at Carolina is: Fan support The best part about being a Tar Heel basketball player is: The love you get around campus and the tradition The best thing about Coach Williams is: He gets the best out of you with everything you do.





Jeffrev Camarati

### CAROLINABASKETBALLPLAYER PROFILES

180 • freshman • encino, calif. • woodland hills taft hs



#### THE DREW FILE

Full Name: Larry Donelle Drew II Born: March 5, 1990, in Los Angeles Parents: Larry & Sharon Drew Prep Coach: Derrick Taylor

#### GET TO KNOW LARRY

Hobbies: Going to movies, swimming Favorite video games: Halo 3, Guitar Hero Favorite food: Mexican Favorite TV shows: Lost, Heroes Nobody can believe I watch: Desperate

Housewives Favorite movie: Dark Knight Favorite musical performers: Lil Wayne,

Eminem If I could play another sport at Carolina, it

would be: Track and field I chose my jersey number because: I was

10 all my life and it is retired, so 11 is the next step.

The best player I've ever guarded: Chauncey Billups

I pretended to be (this player) as a kid: Isiah Thomas Favorite NBA player: Kobe Bryant

Favorite NBA team: San Antonio Spurs Favorite former Carolina basketball player:

Vince Carter This summer I worked on this part of my game: My jump shot

did this for fun this summer: Went to Disneyworld


Talent I have outside of basketball: Guitar Hero 3 Person or people in history I'd most like to

meet: Malcolm X Person I admire the most and why: My


mother, because of her hard work and determination

My SportsCenter dream highlight would be: A 360-degree, two-hand reverse dunk The best thing about going to school at Carolina is: The support system The best part about being a Tar Heel

basketball player is: The exposure The best thing about Coach Williams is: Never steers you wrong



Played for Coach Derrick Taylor at Woodland Hills Taft High School • Won the John Wooden Award as the 2008 Los Angeles City Section Player of the Year • Averaged 13.9 points, 9.2 assists and 4.5 rebounds as a senior and 14.8 points, 6.3 assists and 4.5 rebounds as a junior • Had 24 points and six assists to beat Los Angeles Fairfax High to win the L.A. City Championship final at the Sports Arena • Fourtime all-region, three-time all-state and three-time all-city selection • Won the three-point contest at the 2008 Mc-Donald's All-Star Game in Milwaukee • Also played in the Kentucky Derby Classic in Louisville • His dad, Larry Drew Sr., played 10 years in the NBA, handed out more than 3,700 career assists and is an assistant coach with the Atlanta Hawks • Also competed in track and field as a senior, running the 100 and 200 meters, the 4x100 and the high jump • Born Larry Donelle Drew II on March 5, 1990, in Los Angeles • Son of Larry and Sharon Drew.




### PLAYER PROFILES BASKETBAL






#### PREP/PERSONAL

Played for Coach Kim Annas at Jordan, where he averaged 24.4 points, 8.7 rebounds and 2.0 rebounds per game • Had a season-high 34 points against Northern Durham • Also an outstanding student • Was the Pac-6 Conference Player of the Year, District 6 Player of the Year, three-time all-conference selection and Jordan Most Valuable Player • Made the all-tournament team at the GlaxoSmithKline Tournament • Two-time team captain • Born Justin Lee Watts on July 1, 1990, in Durham, N.C. • Son of Gregory and Linda Watts • His dad played at Troy State • His cousin, Hank Poteat, played eight NFL seasons with Pittsburgh, Tampa Bay, New England and the New York Jets.



TarHeelBlue.com>



#### THE WATTS FILE

Full Name: Justin Lee Watts Born: July 1, 1990, in Durham, N.C Parents: Gregory & Linda Watts Prep Coach: Kim Annas

#### **GET TO KNOW JUSTIN**

Hobbies: Playing ball and listening to music Favorite video games: NBA 2K8, Grand Theft Auto IV

Favorite food: Macaroni and Cheese Favorite TV shows: Jamie Foxx, Fresh Prince of Bel Air and Sportscenter Favorite musical performers: Lil Wayne

If I could spend three hours doing anything, it would be: Playing basketball My best friend on another college team:

Julian Gamble (Miami)

If I could play another sport at Carolina, it would be: Football

chose my jersey number because: Kobe Bryant is my favorite player and Marcus Ginyard had my high school number My greatest sports moment: Hitting

the game winning shot in the conference tournament

pretended to be (this player) as a kid: Michael Jordan

Favorite NBA player: Kobe Bryant Favorite NBA team: Los Angeles Lakers Favorite former Carolina basketball player: /ince Carter

This summer I worked on these parts of my game: Shooting and ball handling I did this for fun this summer: Workout Non-basketball skill (or activity) I wish I

could do better: Sing or Rap The best advice I ever received (and who told me that): Stay at work - my father.

My most prized possession is: Grandmother's jewelry Post-school ambitions: Be an engineer or

own my own business My SportsCenter dream highlight would

be: Number one play for a game winne The best thing about going to school at Carolina is: The people

The best parts about being a Tar Heel basketball player are: The teammates and former players, coaching staff

The best thing about Coach Williams is: His ability to relate to you on and off the court



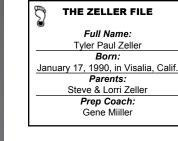




# tyler ZELLER #44

220 • freshman • washington, ind. • washington hs





#### GET TO KNOW TYLER

Hobby: Hanging out with friends Favorite video game: March Madness 2008 Favorite food: Seafood and fruit roll-ups Favorite TV shows: The Office, ESPN Favorite movie: Hoosiers If I could spend three hours doing anything, it would be: Playing basketball My best friend on another college team: Luke Zeller (Notre Dame)

I chose my jersey number because: It was my uncle's old number when he played for Missouri and the Pistons

The best player I've ever guarded: Marvin Williams

My greatest sports moment: Winning a state championship as a senior

Favorite NBA player: Tim Duncan Favorite NBA team: San Antonio Spurs Favorite former Carolina basketball player: Michael Jordan

I did this for fun this summer: I took a vacation to the beach and since I am from Indiana we do not get to go to the beach very

often, so it was a big deal **Talents I have outside of basketball**: The piano and tennis

Person or people in history I'd most like to meet: Jesus The best advice I ever received (and who

told me that): "Do your best in everything you do and you will never regret anything" – my father

Post-school ambition: Open a Christian camp with my brothers and dad The best thing about going to school at


Carolina is: The atmosphere on campus everyday The best part about being a Tar Heel

basketball player is: Being able to play and compete with the best competition in the nation everyday

The best things about Coach Williams are: A hall of fame coach that is easy to talk to and down to earth

#### PREP/PERSONAL

Played for Coach Gene Miiller at Washington High School • Selected Indiana's Mr. Basketball in 2008 • Also won Gatorade Player of the Year honors for the Hoosier State • Averaged 33.1 points and 11.0 rebounds per game as a senior and shot 69 percent from the floor and 82 percent from the free throw line • Led Washington to 2005 and 2008 3-A state titles and four sectional crowns • Scored 43 points in the state finals in the win over Fort Wayne Harding • The 43 points are the most ever scored in any Indiana state title game (previous high was 40 set in 1970) • Earned Most Valuable Player honors in leading Indiana high school all-stars to win over Kentucky all-stars in Indianapolis with 22 points, seven rebounds and two blocks • McDonald's All-America • Had 15 points, five boards and three blocks in 2008 Kentucky Derby Festival in Louisville • Won the three-point contest at the Derby Festival • Was MVP of the 2007 Bob Gibbons Memorial Day Tournament • Averaged 18.3 points and 9.5 rebounds as a junior in leading Washington to the sectional title • Threetime all-conference selection • Won the best post player award at the 2007 NBA Players Top 100 camp • Also played on the tennis team for three years • 3.97 GPA, was third in his senior class academically • Brother Luke was a 2005 McDonald's All-America and plays at Notre Dame • Volunteered with Habitat for Humanity, Read Across America and the United Way • Born Tyler Paul Zeller on Jan. 17, 1990 in Visalia, Calif. • Son of Steve and Lorri Zeller • His uncle, Al Eberhard, played for four seasons with the NBA's Detroit Pistons.





ARDLINA BASKETBAL

#### NATIONAL COACH OF THE YEAR 1990 (USBWA) 1991 (Los Angeles Times) 1992 (AP)

1997 (Naismith, The Sporting News) 2005 (New York Athletic Club) 2006 (AP, USBWA, Rupp)

#### CONFERENCE

COACH OF THE YEAR 1990 (Big Eight - AP/UPI) 1992 (Big Eight - AP) 1995 (Big Eight - coaches 1996 (Big Eight - coaches co-winner) 1997 (Big 12 - AP/coaches) 2002 (Big 12 - AP/coaches) 2003 (Big 12 - AP/coaches) 2006 (ACC)

#### Head Coach

hortly after Carolina beat

Louisville to win the 2008

NCAA East Regional, the

team bus carrying the victorious

Tar Heels was headed north out of

Charlotte on I-85. Longtime assistant

coach Joe Holladay leaned over to

Roy Williams at the front of the bus

and said with astonishment: "Wow,

four Final Fours in seven years.

Indeed it is. Not only has Williams

led Carolina to Final Fours in 2005

and 2008 after leading Kansas there

in 2002 and 2003, he has done it with

three almost completely different

groups of players. The Jayhawks

featured Drew Gooden, Nick Collison

and Kirk Hinrich. The 2005 national

champion Tar Heels included Sean

That's pretty remarkable."

ers. Different paths to glory. One constant - Hall of Fame coach Roy

Highest active winning percentage in the NCAA

Williams. Over the last seven years, the 58-year-old Asheville, N.C., native has won 205 games, including 24 in the NCAA Tournament. That's more Final Fours, more wins and more NCAA Tournament victories than any coach in the nation.

He has led Carolina to the most wins in the school's illustrious history for one year (36 in 2007-08), two years (67), three years (90) and four years (123 from 2005-08). Last year he became only the second coach in college basketball history to lead two different schools to multiple Final Fours (with Jack Gardner of Kansas State and Utah).

Williams also had the distinction of coaching the consensus National Player of the Year (Hansbrough) in the same season in which Paul Pierce, one of his former All-Americas at Kansas, was the NBA Finals Most

Valuable Player. A school record for wins, Atlantic Coast Conference regular-season and Tournament titles, East Regional crown, passing John Wooden and Bob Knight in all-time NCAA Tournament victories - it was quite a year.

Yet there he was this past July taking a week's worth of 5 a.m. wakeup calls to get to summer camps, recruiting as hard as he did 30 years ago when his mentor, Dean Smith, tabbed him to be one of his assistants on the Tar Heel bench. Williams knows only one way to approach his job – with hard work.

It is a work ethic that helped lead a small-town boy from the mountains of North Carolina to the Naismith Memorial Basketball Hall of Fame. Williams was inducted into the Hall of Fame in 2007. Twenty-three of his former players from Carolina and Kansas joined him in Springfield, Mass., for the induction ceremony. Hall historians called the turnout one

#### THE WILLIAMS FILE

#### Career: 560-134 (20 seasons) UNC: 142-33 (five seasons)

• Has the highest winning percentage (80.7) of any active head coach in the nation, ranking third all-time · Has led his teams to six Final Fours in 20 seasons, including four in the last seven years, and the 2005 NCAA championship Was an assistant to head coach Dean Smith at Carolina for 10 seasons from

1978-88 • Born: August 1, 1950, in Asheville, N.C. • Education: North Carolina, 1972; 1973

(Master's) Playing experience: UNC freshman team. 1968-69

 Previous head coaching experience: Kansas (1988-2003) Owen High School (1973-78)

 Previous assistant coaching experience: North Carolina (1978-88)

• Family: Wife - Wanda; Has a son, Scott (31), and a daughter, Kimberly (28)

#### Naismith Hall of Famer

oy Wil

Robert Crawford

of the largest in recent memory.

"This will fuel my competitiveness even more to make those people that chose me to be in the Hall of Fame feel they made the right decision," Williams told ESPN's Andy Katz.

Williams became the eighth coach or player from Carolina to be enshrined in the Hall of Fame, joining an elite group that includes Dean Smith, Larry Brown, Billy Cunningham, James Worthy and Bob McAdoo.

Few coaches have compiled a resume as distinguished as Williams. He has led the Tar Heels to a 142-33 record in his first five seasons and sports a 20-year mark of 560-134. His winning percentage of .807 is third best in college basketball history and first among active coaches. His teams have won 12 regular-season conference titles, six conference tournament championships, been ranked No. 1 in the nation at least one time in nine different seasons and

Different seasons. Different play-

#### BALLSTAFF IRO

#### **ROY WILLIAMS BY THE NUMBERS**

80.7 79.7 78.5 77.3 76.7

#### **HIGHEST WINNING PERCENTAGE, ACTIVE COACHES**

(minimum five years	as a Division I head coach in Divi	sion I)
Roy Williams	North Carolina	560-134
Mark Few	Gonzaga	236-60
Bruce Pearl	Tennessee	394-108
Bo Ryan	Wisconsin	556-163
Jamie Dixon	Pittsburgh	132-40

#### HIGHEST WINNING PERCENTAGE, ALL-TIME

	(minimum 10 years as a head coach in Division I)								
82.6	Clair Bee	Rider, Long Island	412-87						
82.2	Adolph Rupp	Kentucky	876-190						
80.7	Roy Williams	Kansas, North Carolina	560-134						
80.4	John Wooden	Indiana State, UCLA	664-162						
79.7	John Kresse	College of Charleston	560-143						

#### **MOST WINS AFTER 20 SEASONS AS A HEAD COACH**

560	Roy Williams	Kansas, North Carolina
501	Jerry Tarkanian	Long Beach State, UNLV
483	Jim Boeheim	Syracuse
477	Denny Crum	Louisville
475	Nolan Richardson	Tulsa. Arkansas

**30-WIN SEASONS** 

9	Mike Krzyzewski	Duke	
8	Roy Williams	Kansas, North Carolina	
6	Jim Calhoun	Connecticut	
5	John Calipari	Massachusetts, Memphis	
4	six coaches tied — k	night Pitino Richardson Rupp Tarkanian Wood	den

#### **CONSECUTIVE NCAA TOURNAMENT APPEARANCES**

23	Dean Smith	North Carolina	1975-97					
23 <b>19</b>	Roy Williams	Kansas, North Carolina	1990-					
15	Bob Knight	Indiana	1986-2000					
14	John Thompson	Georgetown	1979-92					
14	Bob Huggins	Cincinnati	1992-2005					
14 14	Tubby Smith	Tulsa, Georgia, Kentucky	1994-2007					
14	Lute Olson*	Arizona	1985-98					
*Olson has an actual streak of 23 appearances but Arizona's 1999 appearance								

was later vacated by the NCAA Committee on Infractions

#### **CURRENT CONSECUTIVE NCAA TOURNAMENT APPEARANCES**

19	Roy Williams	Kansas, North Carolina	1990-
13	Rick Barnes	Clemson, Texas	1996-
13	Mike Krzyzewski	Duke	1996-
11	Tom Izzo	Michigan State	1998-
10	Mike Montgomery	Stanford	1995-2004
10	Bill Self	Tulsa, Illinois, Kansas	1999-


#### **ALL-TIME NCAA TOURNAMENT WINS**

69	Mike Krzyzewski, Duke	
65	Dean Smith, North Carolina	
49	Roy Williams, Kansas, North Carolina	
47	John Wooden, UCLA	
46	Lute Olson, Iowa, Arizona	
45	Bob Knight, Indiana, Texas Tech	
	-	

#### ACTIVE NCAA TOURNAMENT WINNING

PERCENTAGE	2
(minimum 10 games)	alle selles
Mike Krzyzewski, Duke (69-21)	
Billy Donovan, Florida (22-7)	
Rick Pitino, Louisville (35-12)	and the
Steve Fisher, San Diego State (14-5)	
Roy Williams, North Carolina (49-18)	
Tom Izzo, Michigan State (26-10)	
Bill Self, Kansas (22-9)	
Ben Howland, UCLA (17-7)	12
Jim Calhoun, Connecticut (39-17)	
Tubby Smith, Minnesota (29-13)	
FINAL FOUR APPEARANCES	
John Wooden, UCLA	14 13
Dean Smith, North Carolina	
Mike Krzyzewski, Duke	
Roy Williams, Kansas, North Carolina	
Denny Crum, Louisville	
Adolph Rupp, Kentucky	
	Mike Krzyzewski, Duke (69-21) Billy Donovan, Florida (22-7) Rick Pitino, Louisville (35-12) Steve Fisher, San Diego State (14-5) <b>Roy Williams, North Carolina (49-18)</b> Tom Izzo, Michigan State (26-10) Bill Self, Kansas (22-9) Ben Howland, UCLA (17-7) Jim Calhoun, Connecticut (39-17) Tubby Smith, Minnesota (29-13) <b>FINAL FOUR APPEARANCES</b> John Wooden, UCLA Dean Smith, North Carolina Mike Krzyzewski, Duke <b>Roy Williams, Kansas, North Carolina</b> Denny Crum, Louisville





Williams accepts induction into the Naismith Hall of Fame in 2007 with Dean Smith and Larry Brown by his side.

earned a No. 1 NCAA Tournament seed eight times.

In five years at Carolina, the Associated Press has ranked the Tar Heels in the Top 25 in 90 of 96 polls (all six exceptions were in 2005-06, although UNC finished that year ranked No. 10). That includes 69 Top 10 rankings, 51 times in the Top 5 and 15 weeks as the No. 1 team in the country.

But as impressive as his accomplishments are, Williams most enjoys the relationships he builds with players and staff, the journey to greatness and the opportunity to compete.

"CoachWilliamshelpedmebecome a man," says Marvin Williams, who was the ACC Rookie of the Year in 2005 and the second player selected in that year's NBA Draft. "He always held me accountable for my actions on the court. He's a father figure and he's my coach. He'll always be my coach."

Wayne Simien, who played two seasons for Williams at Kansas and was on the team that Williams left for Chapel Hill, echoes those thoughts: "Coach means so much to me. He's been not only a coach, but a positive role model and a father figure."

"As a coach, I remember him as just an easygoing guy," Michael Jordan told Tar Heel Monthly in 2007. "You could definitely sit down and talk to him and he wasn't intimidating at all. He seemed like a guy right down the street.

"My father and he really connected," says Jordan. "I think it was Roy's down-homeness. It was his whole background and his understanding for where we were coming from. He made the transition so much easier. At that time I was totally unknown. Coach Williams was the best educator about what we were going through.

"His willingness to understand the athlete and get the best out of the athlete is what makes Roy a Hall of Famer," adds Jordan. "His patience, his knowledge for the game, his effort and diligence to understand the game and understand the player and how they can co-exist. To me, that's a Hall of Fame-type guy, someone who makes adjustments according to the personnel rather than forcing his way of thinking on a team or a player."

An editorial in the Lawrence (Kan.) Journal-World stated: "Williams is a winner, not only on the basketball court but also as a person. Collegiate sports need more coaches such as Williams, men and women who set an example for others to try and match."

Williams has won 28 games per season. He is the only coach to win a game in 19 consecutive NCAA Tournaments, is third behind Dean

Smith and Lute Olson for most consecutive years playing in the NCAA Tournament and is second in 30-win seasons (eight). In 30 years on college coaching staffs, Williams has been part of 835 wins and just 195 defeats.

Williams has a 59-21 record in ACC regular-season games, the most wins ever by a coach in his first five years in the No. 1 conference in America.

Williams won 418 games at Kansas from 1988-2003 and is the secondwinningest coach in KU history behind Phog Allen. His 560 wins are 59 more than any other coach won in their first 20 years. Incredibly, he is already ahead of Jerry Tarkanian's mark of 530 wins after 21 seasons.

He has won national coach of the year honors six times, conference coach of the year eight times and received the John Wooden Legends of Coaching award from the Los Angeles Athletic Club in 2003.

Last year, Williams led the Tar Heels to a school-record 36 wins and became the seventh coach in ACC history to win at least three regular season championships. He is the only coach to win three regular-season titles in his first five years in the league. The Tar Heels were ranked No. 1 in the country for 14 weeks in the Associated Press poll, including the final poll. The No. 1 finish marked the 13th time in 20 years that his teams have finished the year ranked in the AP's Top 10.

Hansbrough was the consensus National Player of the Year, joining Gooden, Collison and May as the fourth man to play for Williams to earn Player of the Year honors.

Carolina won the ACC Tournament for the second year in a row, marking the first time since 1977 that UNC won the regular-season title outright and the ACC Tournament. The Tar Heels were a No. 1 seed in the NCAA Tournament for the third time in the last five years.

The 2007-08 Tar Heels went a perfect 13-0 record on the road. The 13 road wins were the second-most in school history and the most since the 1945-46 team went 14-2 on the road.

UNC led the nation in rebounding and was second in scoring at 88.6 points per game. That was the sixth time in the last seven years his teams have been in the top four nationally in scoring (first in 2002 and 2005, second in 2007 and 2008, third in 2003 and fourth in 2004). His teams have averaged 80 or more points in

17 of 20 seasons and have averaged 85.1 points in his five years at UNC. Carolina scored 100 or more points eight times (26 in the last five years) and had 90 or more points in 20 of 39 games.

His teams have finished in the Top 10 nationally in scoring in nine of his 20 seasons, in scoring margin 14 times, in field goal percentage 12 times, in win-loss percentage nine times and in field goal defense four times. Also, his squads have finished in the top seven nationally in assists per game in six of the last seven years and in the top eight nationally in rebounding margin in 10 of the last 12 years.

Williams' crowning achievement as a coach to date came on April 4, 2005, when the Tar Heels defeated No. 1 ranked Illinois, 75-70, to win UNC's fourth NCAA championship.

The 2005 national championship capped a season in which the Tar Heels went 33-4, including a 14-2 mark in the ACC. "Coach Williams put me in positions to be successful,"

	MOST WI							
	LAST SEVEN S	EASONS						
Rk.	Coach	Wins						
1.	Roy Williams	205						
2.	John Calipari	198						
3.	Mike Krzyzewski	197						
4.	Bill Self	192						
5.	Mark Few	184						
N	IOST NCAA TOU	IRNAMENT						
W	<b>NS, LAST SEVE</b>	N SEASONS						
Rk.	Coach	Wins						
1.	Roy Williams	24						
2.	Ben Howland	17						
3.	Rick Barnes	15						
	Jim Calhoun	15						
	Bill Self	15						
6.	Billy Donovan	14						
	-							
(through 2007-08)								



AS A HEAD COACH												
Overall Big 8/12 Big 8/12 NCAA AP Coaches												
Year	School	w	L	Pct.	W	L	Finish	Tournament	Tournament	Poll	Poll	
1988-89	Kansas	19	12	61.3	6	8	6th	1st Round	-	NR	NR	
1989-90	Kansas	30	5	85.7	11	3	T-2nd	Semifinals	2nd Round	5	5	
1990-91	Kansas	27	8	77.1	10	4	T-1st	Semifinals	Final Four, 2nd	12	12	
1991-92	Kansas	27	5	84.4	11	3	1st	Champions	2nd Round	2	2	
1992-93	Kansas	29	7	80.6	11	3	1st	Semifinals	Final Four, T-3rd	9	8	
1993-94	Kansas	27	8	77.1	9	5	3rd	Semifinals	Sweet 16	13	12	
1994-95	Kansas	25	6	80.8	11	3	1st	Semifinals	Sweet 16	5	10	
1995-96	Kansas	29	5	85.3	12	2	1st	Finals	Final Eight	4	5	
1996-97	Kansas	34	2	94.4	15	1	1st	Champions	Sweet 16	1	5	
1997-98	Kansas	35	4	89.7	15	1	1st	Champions	2nd Round	2	8	
1998-99	Kansas	23	10	69.7	11	5	T-2nd	Champions	2nd Round	22	23	
1999-00	Kansas	24	10	70.6	11	5	5th	Semifinals	2nd Round	NR	NR	
2000-01	Kansas	26	7	78.8	12	4	T-2nd	Semifinals	Sweet 16	12	7	
2001-02	Kansas	33	4	89.2	16	0	1st	Finals	Final Four, T-3rd	2	2	
2002-03	Kansas	30	8	78.9	14	2	1st	Semifinals	Final Four, 2nd	6	2	

		Ove	rall		AC	2		ACC	NCAA	AP	Coaches
Year	School	w	L	Pct.	w	L	Finish	Tournament	Tournament	Poll	Poll
2003-04	UNC	19	11	63.3	8	8	5th	Quarterfinals	2nd Round	18	22
2004-05	UNC	33	4	89.2	14	2	1st	Semifinals	Champions	2	1
2005-06	UNC	23	8	74.2	12	4	2nd	Semifinals	2nd Round	10	14
2006-07	UNC	31	7	81.6	11	5	T-1st	Champions	Final Eight	4	T-5
2007-08	UNC	36	3	92.3	14	2	1st	Champions	Final Four, T-3rd	1	3

Career	20 seasons	560	134	80.7	
at Kansas	15 seasons	418	101	80.5	175
at UNC	five seasons	142	33	81.1	59

	••••			
101	80.5	175	49	
33	81.1	59	21	

AS AN ASSISTANT COACH											
		Ove	rall		ACC	;		ACC	NCAA	AP	Coaches
Year	School	W	L	Pct.	W	L	Finish	Tournament	Tournament	Poll	Poll
1978-79	UNC	23	6	79.3	9	3	T-1st	Champions	1st Round	9	3
1979-80	UNC	21	8	72.4	9	5	T-2nd	Semifinals	1st Round	15	15
1980-81	UNC	29	8	78.4	10	4	2nd	Champions	Final Four, 2nd	6	6
1981-82	UNC	32	2	94.1	12	2	T-1st	Champions	Champions	1	1
1982-83	UNC	28	8	77.8	12	2	T-1st	Semifinals	Final Eight	8	8
1983-84	UNC	28	3	90.3	14	0	1st	Semifinals	2nd Round	1	1
1984-85	UNC	27	9	75.0	9	5	T-1st	Finals	Final Eight	7	7
1985-86	UNC	28	6	82.4	10	4	3rd	Quarterfinals	Sweet 16	8	8
1986-87	UNC	32	4	88.9	14	0	1st	Finals	Final Eight	2	3
1987-88	UNC	27	7	79.4	11	3	1st	Finals	Final Eight	7	8
Totals	10 seasons	275	61	81.8	110	28					



Jeffrev Camarat

says May, the MVP of the 2005 Final Four. "He pulled out my strengths, hid my weaknesses and taught me how to run the floor. I never wanted to run until I came here, now I love it."

Carolina led the nation in scoring average, scoring margin and assists and became the third team in history to lead the nation in scoring and win the NCAA championship.

"We all wanted to win for the seniors, but I especially wanted a national championship for Coach Williams," May said. "He's a great person and a great coach and I wanted to be on his first national championship team. I know he's going to win more, but we can always say we were on his first."

Williams takes great pride in his teams playing unselfish basketball, taking the best shots available, rebounding and playing tenacious, man-to-man defense. The 2005 Tar Heels exhibited all of those traits.

"Winning the national championship means all the preparation we had done to get to that point paid off," said McCants. "You sit back and think, all the things we did in practice every day were perfect for us. You have to commend a coach to understand that - he just designed something perfect for a bunch of players who had never won anything and for us to do everything that we've done in this short period of time is amazing."

In 2005-06, Carolina lost its top seven scorers, which was unprecedented in ACC history. Sports

75	3/23/91	93-81, Arkansas	Advances to first Final Four
76	3/30/91	79-73, North Carolina	Advances to national champions
100	3/13/92	84-66, Colorado	100th win in 129 games
102	3/15/92	66-57, Oklahoma State	First Big 8 Tournament champio
132	3/27/93	83-77, Indiana	Beats No. 1 ranked Hoosiers to
200	1/28/96	88-73, Nebraska	8th-fastest ever to 200 wins
285	11/21/98	91-67, Fort Hays State	Last of school-record 62 straight
300	2/20/99	60-50, Oklahoma	Tied for 3rd-fastest to 300 behind
304	3/7/99	53-47, Oklahoma State	Third straight Big 12 Tournamen
388	3/24/02	104-86, Oregon	Returns Kansas to Final Four
400	1/15/03	98-70, Wyoming	4th fastest to 400 wins
417	3/29/03	78-75, Arizona	Earns second straight trip to Fina
418	4/5/03	94-61, Marquette	Last win at Kansas, advances to
	100           102           132           200           285           300           304           388           400           417	76         3/30/91           100         3/13/92           102         3/15/92           132         3/27/93           200         1/28/96           285         11/21/98           300         2/20/99           304         3/7/99           388         3/24/02           400         1/15/03           417         3/29/03	76         3/30/91         79-73, North Carolina           100         3/13/92         84-66, Colorado           102         3/15/92         66-57, Oklahoma State           132         3/27/93         83-77, Indiana           200         1/28/96         88-73, Nebraska           285         11/21/98         91-67, Fort Hays State           300         2/20/99         60-50, Oklahoma           304         3/7/90         53-47, Oklahoma State           388         3/24/02         104-86, Oregon           400         1/15/03         98-70, Wyoming           417         3/29/03         78-75, Arizona

#### **ROY WILLIAMS' MILESTONE WINS**

Win	Date	Score, Opponent	Note
1	11/25/88	94-81, Alaska-Anchorage	First win as college head coach
75	3/23/91	93-81, Arkansas	Advances to first Final Four
76	3/30/91	79-73, North Carolina	Advances to national championship game
100	3/13/92	84-66, Colorado	100th win in 129 games
102	3/15/92	66-57, Oklahoma State	First Big 8 Tournament championship
132	3/27/93	83-77, Indiana	Beats No. 1 ranked Hoosiers to reach 2nd Final Four
200	1/28/96	88-73, Nebraska	8th-fastest ever to 200 wins
285	11/21/98	91-67, Fort Hays State	Last of school-record 62 straight home wins
300	2/20/99	60-50, Oklahoma	Tied for 3rd-fastest to 300 behind Bee, Rupp
304	3/7/99	53-47, Oklahoma State	Third straight Big 12 Tournament title
388	3/24/02	104-86, Oregon	Returns Kansas to Final Four
400	1/15/03	98-70, Wyoming	4th fastest to 400 wins
417	3/29/03	78-75, Arizona	Earns second straight trip to Final Four
418	4/5/03	94-61, Marquette	Last win at Kansas, advances to national title game
419	11/22/03	90-64, Old Dominion	First win as head coach at North Carolina
463	3/6/05	75-73, Duke	Clinches outright ACC regular-season title
468	3/27/05	88-82, Wisconsin	Wins NCAA Syracuse Regional, 5th Final Four
470	4/4/05	75-70, Illinois	Beats No. 1-ranked Illinois for NCAA championship
500	12/9/06	94-69, High Point	Fastest to 500 wins
521	3/11/07	89-80, NC State	Wins first ACC Tournament title
560	3/29/08	83-73, Louisville	Wins NCAA East Regional, 6th Final Four
			-
Overall R	ecord: 560-134		Against No. 1-Ranked Teams: 6-4
Conferen	ce Record: 234	-70	In Conference Tournament: 32-14
Home Ree	cord: 271-26		In NCAA Tournament: 49-18
Against R	anked Teams:	100-68	In Overtime: 14-13

Illustrated predicted Carolina would miss the NCAA Tournament and the Tar Heels were picked by the media to finish sixth in the ACC. However, Williams earned National and ACC Coach of the Year honors, leading the youngest team in Carolina history to 23 wins, a second-place ACC finish, a win at top-ranked Duke and a No. 3 regional seed in the NCAA Tournament.

"UNC's starting lineup consists of two true freshmen, two former walkons and a guy who wasn't even firstteam all-state in high school," wrote David Glenn at ACCSports.com. "All of this is a tribute to the players, of course, but it's an even bigger tribute to their leader. Williams wasn't the only coach in America who lost all five starters from last season. He's the only one who's winning big anyway.'

In 2006-07, Carolina went 31-7, won a share of the ACC regularseason title and the ACC Tournament. UNC was a No. 1 seed in the NCAA East Regional and came within an overtime of advancing to another Final Four. Hansbrough was a consensus first-team All-America and Brandan Wright became the third Tar

Heel in as many years to win ACC Rookie of the Year honors. Carolina led the ACC and was second in the nation in scoring at 85.7 points per game.

SKETBALLSTAFF

On Dec. 9, 2006, Carolina beat High Point for his 500th win. No coach in history had won 500 games in less than 20 seasons.

"Roy's really a bright man," says Dean Smith. "He has the whole package of what you want as a college head coach. You want somebody who knows basketball, can judge talent, is a competent leader and can teach it in practice, makes good decisions in the

(•⊠ડे 53

"His willingness to understand the athlete and get the best out of the athlete is what makes Roy a Hall of Famer — his patience, his knowledge for the game, his effort and diligence to understand the game and understand the player and how they can co-exist.

To me, that's a Hall of Fame type guy, someone who makes adjustments according to the personnel rather than forcing his way of thinking on a team or a player. That's not Coach Williams.

– Former Tar Heel Michael Jordan

# STAFFCAR

game, is highly organized, and also is honest in recruiting.

"He's like Tiger Woods in golf they have the whole package," Smith adds. "I don't know anyone else who does. I certainly consider him to be the best college coach in the country."

Williams became the UNC head coach on April 14, 2003, 10 days after leading Kansas to the NCAA championship game against Syracuse.

"Roy Williams is one of the select few of the greatest coaches in the entire game of basketball," says Bill Walton, Hall of Fame player and TV analyst. "His impact on young people's lives throughout this great land will change the course of history."

Williams, whose teams are 271-26 at home (70-9 at the Smith Center), has established himself as one of the top coaches and premier program builders in America. He is one of the most respected men in college basketball among coaches, players, parents, administrators and media. It was evident by the number of well-wishes, congratulatory calls and letters Williams received before and after winning the national championship and being elected to the Hall of Fame, including many from former Kansas players and parents.

"I know so much more about basketball," said Marvin Williams. "Coach Williams has so much knowledge about the game it is unbelievable. He is a great coach and he loves to teach. He's taught me so much about basketball, especially the little things. I didn't know little things made that big of a difference in a basketball game."

Williams has taken six teams to the Final Four, including 1991, 1993, 2002 and 2003 at Kansas and 2005 and 2008 at Carolina. Only John Wooden, Dean Smith and Mike Krzyzewski have more Final Four appearances.

2008-09

The Williams family — Scott, Katie, Kimberly, Wanda and Roy – on a recent trip to Hawaii.

Williams has won 20 or more games 18 times in 20 years (winning 19 in his first seasons at Kansas and Carolina), including 14 straight seasons at Kansas, a streak that equals the third longest in NCAA history.

"He's going to teach you the fundamentals of the game and off the court he cares about his kids," says Jackie Manuel, starting guard on the 2005 national champions. "He wants the best for his kids. He's going to push you; he's trying to bring the best out of you. If I have a son, I would definitely let him play for Coach Williams."

"Roy is as good as it gets in a person," says Hall of Fame guard and NBA executive Jerry West. "There's nothing deceptive about him. He is what he is - a wonderful person and a great coach. If you watch his teams, you know they've been coached. If you go to his practices, you know why his teams are successful. His

players play the right way. They're team-

Williams spent assistant coach under Smith at Carolina. From 1978-88, he helped coach such Tar Heel standouts as Mike O'Koren, Al Wood, James Worthy, Sam Perkins, Matt Doherty,

Jordan, Brad Daugherty, Kenny Smith, Joe Wolf, Steve Hale, Jeff Lebo, J.R. Reid and Scott Williams.

The Tar Heels played in the NCAA Tournament in each of his 10 seasons as an assistant. Carolina won the NCAA title in 1982, finished second in 1981 and won or shared six ACC regular-season titles and three ACC Tournament championships (1979, 1981, 1982).

"When I think of him, I think of his honesty, integrity and tremendous work ethic," says Daugherty, a fivetime NBAAll-Star with the Cleveland Cavaliers. "He is a classy, classy individual. But he is also one of the toughest people I have ever met in my life. No one is tougher than Roy Williams, but he is fair. That's why the kids love him so much. When you have played four years for him he will be a friend for life and you will be a better man, and appreciate every ounce of the experience when

Roy Williams & the NBA
(player, last year under Williams)
Rick Calloway, 1990
Kevin Pritchard, 1990
Mark Randall, 1991
Adonis Jordan, 1993
Rex Walters, 1993
Darrin Hancock, 1994
Greg Ostertag, 1995
*Scot Pollard, 1997
*Jacque Vaughn, 1997
*Raef LaFrentz, 1998
*Paul Pierce, 1998
Ryan Robertson, 1999
Eric Chenowith, 2001
*Drew Gooden, 2002
*Nick Collison, 2003
*Kirk Hinrich, 2003
•Wayne Simien, 2003
*Marvin Williams, 2005
*Raymond Felton, 2005
*Sean May, 2005
*Rashad McCants, 2005
David Noel, 2006
*Brandan Wright, 2007
(*indicates active NBA player)

#### **Roy Williams'**

First-Round NBA Draft Picks
Mark Randall, 1991
Rex Walters, 1993
Greg Ostertag, 1995
Scot Pollard, 1997
Jacque Vaughn, 1997
Raef LaFrentz, 1998
Paul Pierce, 1998
Drew Gooden, 2002
Kirk Hinrich, 2003
Nick Collison, 2003
Marvin Williams, 2005
Raymond Felton, 2005
Sean May, 2005
Rashad McCants, 2005
Wayne Simien, 2005
Brandan Wright, 2007


you are gone.

"If I had to go to war, I'd grab him for my foxhole without question."

Williams was named head coach at Kansas on July 8, 1988, replacing another former Tar Heel, Larry Brown. "He's as good a coach as our sport has," says Brown. "If you ask

oriented. They play a fun way offensively. They're aggressive. He changes defenses. He does it all. He's just a wonderful coach." 10 seasons as an







### CAROLINABASKETBALLSTAFF



people around the country, they'll say there's no better college coach than Roy Williams."

He has earned National Coach of the Year honors in 1990, 1991, 1992, 1997, 2005 and 2006. He was Big Eight/Big 12 Coach of the Year seven times (1990, 1992, 1995, 1996, 1997, 2002 and 2003) and ACC Coach of the Year in 2006.

Williams coached a number of the finest Kansas players in history, including Mark Randall, Adonis Jordan, Rex Walters, Greg Ostertag, Scot Pollard, Jacque Vaughn, Raef LaFrentz, Paul Pierce, Drew Gooden, Nick Collison, Kirk Hinrich and Wayne Simien.

The Jayhawks averaged 27.9 wins per season with a high of 35 in 1997-98. He also won 30 in 1989-90, 34 in 1996-97, 33 in 2001-02 and 30 in 2002-03. The Jayhawks reached the Sweet 16 nine times and the Final Eight on five occasions.

Kansas went 30-8 in 2002-03, his final year in Lawrence. Led by Collison, the NABC National Player of the Year, and Hinrich, another All-America, the Jayhawks reached the national championship game. It was KU's first back-to-back appearance in the Final Four since 1952-53.

In seven years of Big 12 Conference play, his teams went 94-18, capturing the regular-season title in 1997, 1998, 2002 and 2003 and the postseason tournament crown in 1997, 1998 and 1999. In 2001-02, KU became the first Big 12 team to go 16-0 in league play. From 1995-98, Kansas was a combined 123-17 – an average of 30.8 wins per season. Kansas was a regular in the AP Top 25 from 1991 to 1999, placing in the AP poll for 145 consecutive weeks. Overall, Williams had Kansas in the AP Top 25 in 242 of 268 weekly polls. Kansas reached the No. 1 ranking in the country in six different seasons and was ranked at least No. 2 in the nation in 11 of the 15 seasons.

The Jayhawks went 201-17 (92.2) in Allen Fieldhouse, and won 62 consecutive games in Allen from February 1994 to December 1998.

Williams has coached players to 23 first-team all-conference honors, including six UNC selections (McCants in 2003-04, Felton and May in 2004-05 and Hansbrough in each of the last three seasons). Hansbrough became the first freshman in league history to be selected unanimously to the All-ACC team, and last year became only the third player in ACC history to be unanimously selected three times. Six players – five Jayhawks and Hansbrough – have won conference player of the year honors.

Hansbrough, who will finish his career as one of the most decorated players in ACC history, was a repeat All-America last year, the 11th firstteam All-America season by one of Williams' players. It also marked the fourth consecutive year Carolina's top inside threat earned first-team All-America honors (May in 2005, Hansbrough in 2006, 2007 and 2008).

Gooden (2002), Collison (2003), May (2005) and Hansbrough (2008) were National Players of the Year and LaFrentz (1997 and 1998), Pierce (1998), Gooden (2002), Collison (2003) and Hansbrough (2007 and 2008)

have earned consensus firstteam All-America honors.

"I was just coming (to Kansas) to play basketball for a man I knew I could trust and a man I hoped would make my dreams a reality,' said LaFrentz, a two-time Big 12 Player of the Year. "Thanks to Coach Williams for doing that. Thanks to him for always being there, for always being an example for every player who has come into his program and, most importantly, thanks for being a friend."

Sixteen of his players have been selected in the first round of the NBA Draft, including the four Tar Heels who were selected in the first 14

picks in the 2005 draft.

Academic priority is an important characteristic of Williams' program. Each Carolina senior in his tenure has either received his degree or is on track to do so. Three of his players have earned first-team Academic All-America honors – Vaughn (twice), Haase and Ryan Robertson – and 33 have earned first-team academic all-conference honors.

> "He will win with class and dignity because that's what the man is about," says Joe Posnanski, who covered the Jayhawks for the Kansas City Star. "He will have the Tar Heels running fast and scoring in bunches, and he will Jeffrey Camarat

Roy WILLIAMS

### **STAFFCAROLINAB** ASKETB




build on the legacy of the man he admires most."

Williams grew up outside of Asheville, N.C., in the small community of Biltmore. He attended T. C. Roberson High School, where he earned letters in basketball and baseball for four seasons. In basketball, playing for Coach Buddy Baldwin, he was named all-county and all-conference for two years (1967 and 1968), all-western North Carolina in 1968 and served as captain in the North Carolina Blue-White All-Star Game.

Much of Williams' coaching style comes from spending so many years observing and then coaching with Smith. Williams played on Carolina's freshman team in 1968-69 under Bill Guthridge.

Williams often sat in on Smith's varsity practice sessions taking notes



and furthering his knowledge of the game, notes Williams maintains even today. Williams' practices are intense, instructive and precise.

"Practices are very intense, you get a lot done in a small amount of time," says 2005 Tar Heel tri-captain Jawad Williams. "When you put fun and hard work together, that's very nice. We get a lot more accomplished."

Roy Williams earned two degrees from Carolina – a bachelor's degree in education in 1972 and an M.A.T. in 1973

In 1973, Williams began his

than any coach in history

Fame in September 2007

appearances with six

wins with 49

✓ No.1 in the country in win

percentage among active coaches (80.7)

✓ Third all-time in win percentage

✓ Reached 500 wins in fewer seasons

✓ Inducted into the Naismith Hall of

✓ Tied for fourth all-time in Final Four

✓ Third all-time in NCAA Tournament

✓ Third all-time in consecutive NCAA

Smith (23) and Lute Olson (23)

Tournament win percentage (73.1)

NCAA championship game

teams to multiple Final Fours

season, second-most all-time

Tournament eight times

more in all 20 years)

Tournament appearances (19) behind only Dean

in each of the last 19 seasons (an NCAA record)

✓ Fifth among active coaches in NCAA

✓ Only coach to win an NCAA Tournament game

 $\checkmark$  Third coach in history to lead two schools to the

✓ Second coach in history to lead two different

✓ His teams have been a No. 1 seed in the NCAA

✓ Won regular-season conference titles 12 times

✓ 36 wins in 2007 marked his eighth 30-win

✓ Won 20 or more games 18 times (and 19 or

✓ Averaged 80 points or more per game 17 times

behind Clair Bee and Adolph Rupp

coaching career at Owen High School in Swannanoa, N.C. He coached basketball and boys' golf for five years, ninth-grade football for four years and served as athletic director for two years.

He joined Smith's staff as an assistant coach in 1978, adding to his income by traveling all over the state selling basketball team calendars and delivering Smith's weekly TV show to affiliates. While a member of Smith's staff, the Tar Heels went 275-61.

He coached for USA Basketball

teams in the 1991 World University Games in England, the 1992 U.S. Olympic Development Team, a U-22 tournament in Argentina in 1993, and the 2004 Olympics in Greece. He was NABC president in 2001-02 and served on the NCAA rules committee for six years, chairing the committee in 2000-01.

Several of his staff and players have gone on to head coaching positions, including Matt Doherty (the former head coach at Notre Dame, UNC and Florida Atlantic, now in his third year at SMU), Neil Dougherty (six

**ROY WILLIAMS FAST FACTS** 

in 20 years

✓ Unbeaten home record seven times ✓ Second-winningest coach in Kansas history

 $\checkmark$  Has won more games than any coach after eight, nine, 10, 11, 12, 13, 14, 15, 16, 17, 18, 19 and 20 seasons as a head coach

✓ One of three UNC coaches (with Frank McGuire and Dean Smith) to win an NCAA title

✓ 29-year record as assistant and head coach - 835 wins, 195 losses

✓ Served as a 2004 United States Olympic Team assistant coach

✓ National Coach of the Year in 1990, 1991, 1992, 1997, 2005 and 2006

✓ Conference Coach of the Year eight times

✓ Received the John Wooden Legends of

Coaching Award from the Los Angeles Athletic Club in 2003

✓ Home record (at Allen Fieldhouse and Dean E. Smith Center) of 271-26, a win rate of 91.2 percent

✓ Teams have been ranked No. 1 in the nation in nine seasons and at least No. 2 in the country in 14 of 20 seasons

✓ Has coached four National Players of the Year, 11 first-team All-Americas, seven conference player or athletes of the year, 23 first-team all-conference

players and 33 academic all-conference selections

✓ Has coached 16 first-round NBA Draft picks



#### NCAA STATISTICAL LEADERS **UNDER ROY WILLIAMS** (TOP-10 RANKINGS)

at	North Carol	ina	
Category	Year	Stat	Rank
Rebound margin	2007-08	11.0	1st
Points per game	2007-08	88.6 16.1	2nd 3rd
Scoring margin Winning pct.	2007-08	.923	3rd
Field Goal pct.	2007-08	.488	10th
Points per game	2006-07	85.7	2nd
Scoring margin	2006-07	17.1	2nd
Assists per game Rebound margin	2006-07	18.3 8.5	3rd 3rd
Field Goal pct.	2006-07	.499	4th
Winning pct.	2006-07	.816	10th
Rebound margin	2005-06	8.1	5th
Assists per game Points per game	2005-06 2004-05	<u>17.8</u> 88.0	6th 1st
Scoring margin	2004-05	17.8	1st
Assists per game	2004-05	19.1	1st
Winning pct.	2004-05	.892	2nd
Field Goal pct.	2004-05	.499	5th
3FG pct. Rebound margin	2004-05	.403 7.5	7th 8th
Points per game	2004-03	82.1	4th
Assists per game	2003-04	17.9	5th
	at Kansas	<b>.</b>	<b>B</b>
Category Scoring margin	<b>Year</b> 2002-03	<b>Stat</b> 15.8	<b>Rank</b> 1st
Rebound margin	2002-03	7.9	2nd
Points per game	2002-03	82.7	3rd
Field goal pct.	2002-03	.494	6th
Assists per game	2002-03	17.2	7th
Steals per game	2002-03	9.9	9th
Points per game Field goal pct.	2001-02	90.9 .506	1st 1st
Assists per game	2001-02	20.7	1st
Winning pct.	2001-02	.892	1st
Scoring margin	2001-02	16.2	3rd
Rebound margin	2001-02	8.7	3rd
<u>3FG pct.</u> Blocks per game	2001-02	.418 5.7	3rd 10th
Field goal defense	2000-01	.378	1st
Field goal pct.	2000-01	.502	4th
i iciu goui pol.		.302	401
Rebound margin	2000-01	7.6	7th
Rebound margin Rebound margin	2000-01 1999-2000	7.6 8.2	7th 4th
Rebound margin Rebound margin Winning pct.	2000-01 1999-2000 1997-98	7.6 8.2 .897	7th 4th 2nd
Rebound margin Rebound margin Winning pct. Scoring margin	2000-01 1999-2000 1997-98 1997-98	7.6 8.2 .897 17.2	7th 4th 2nd 3rd
Rebound margin Rebound margin Winning pct. Scoring margin Rebound margin	2000-01 1999-2000 1997-98	7.6 8.2 .897	7th 4th 2nd
Rebound margin Rebound margin Winning pct. Scoring margin Rebound margin Field goal pct. Points per game	2000-01 1999-2000 1997-98 1997-98 1997-98	7.6 8.2 .897 17.2 8.9	7th           4th           2nd           3rd           4th           7th           8th
Rebound margin Rebound margin Winning pct. Scoring margin Rebound margin Field goal pct. Points per game Winning pct.	2000-01 1999-2000 1997-98 1997-98 1997-98 1997-98 1997-98 1996-97	7.6 8.2 .897 17.2 8.9 .493 84.6 .944	7th           4th           2nd           3rd           4th           7th           8th           1st
Rebound margin Rebound margin Winning pct. Scoring margin Rebound margin Field goal pct. Points per game Winning pct. Points per game	2000-01 1999-2000 1997-98 1997-98 1997-98 1997-98 1997-98 1996-97 1996-97	7.6 8.2 .897 17.2 8.9 .493 84.6 .944 84.9	7th           4th           2nd           3rd           4th           7th           8th           1st           2nd
Rebound margin Rebound margin Winning pct. Scoring margin Rebound margin Field goal pct. Points per game Winning pct. Points per game Scoring margin	2000-01 1999-2000 1997-98 1997-98 1997-98 1997-98 1997-98 1996-97 1996-97 1996-97	7.6 8.2 .897 17.2 8.9 .493 84.6 .944 84.9 18.8	7th           4th           2nd           3rd           4th           7th           8th           1st           2nd           2nd           2nd
Rebound margin Rebound margin Winning pct. Scoring margin Rebound margin Field goal pct. Points per game Winning pct. Points per game Scoring margin Rebound margin	2000-01 1999-2000 1997-98 1997-98 1997-98 1997-98 1997-98 1996-97 1996-97	7.6 8.2 .897 17.2 8.9 .493 84.6 .944 84.9 18.8 10.4	7th           4th           2nd           3rd           4th           7th           8th           1st           2nd
Rebound margin Rebound margin Winning pct. Scoring margin Rebound margin Field goal pct. Points per game Winning pct. Points per game Scoring margin	2000-01 1999-2000 1997-98 1997-98 1997-98 1997-98 1997-98 1996-97 1996-97 1996-97 1996-97	7.6 8.2 .897 17.2 8.9 .493 84.6 .944 84.9 18.8	7th 4th 2nd 3rd 4th 7th 8th 1st 2nd 2nd 2nd
Rebound margin Rebound margin Winning pct. Scoring margin Rebound margin Field goal pct. Points per game Winning pct. Points per game Scoring margin Rebound margin Scoring margin Field goal defense Winning pct.	2000-01 1999-2000 1997-98 1997-98 1997-98 1997-98 1996-97 1996-97 1996-97 1996-97 1995-96 1995-96 1995-96	7.6 8.2 .897 17.2 8.9 .493 84.6 .944 84.9 18.8 10.4 15.4 .387 .853	7th           4th           2nd           3rd           4th           7th           8th           1st           2nd           2nd           5th           5th           8th
Rebound margin Rebound margin Winning pct. Scoring margin Rebound margin Field goal pct. Points per game Winning pct. Points per game Scoring margin Rebound margin Scoring margin Field goal defense Winning pct. Field goal defense	2000-01 1999-2000 1997-98 1997-98 1997-98 1997-98 1997-98 1996-97 1996-97 1996-97 1996-97 1995-96 1995-96 1995-96 1995-96	7.6 8.2 .897 17.2 8.9 .493 84.6 .944 84.9 18.8 10.4 15.4 .387 .853 .378	7th           4th           2nd           3rd           4th           7th           8th           1st           2nd           2nd           5th           5th           8th           2nd
Rebound margin Rebound margin Winning pct. Scoring margin Rebound margin Field goal pct. Points per game Winning pct. Points per game Scoring margin Rebound margin Scoring margin Field goal defense Winning pct. Field goal defense Scoring margin	2000-01 1999-2000 1997-98 1997-98 1997-98 1997-98 1996-97 1996-97 1996-97 1996-97 1995-96 1995-96 1995-96 1994-95	7.6 8.2 .897 17.2 8.9 .493 84.6 .944 84.9 18.8 10.4 15.4 .387 .853 .378 13.0	7th           4th           2nd           3rd           4th           7th           8th           1st           2nd           2nd           2nd           5th           5th           2nd           9th
Rebound margin Rebound margin Winning pct. Scoring margin Rebound margin Field goal pct. Points per game Winning pct. Points per game Scoring margin Rebound margin Scoring margin Field goal defense Winning pct. Field goal defense Scoring margin Field goal defense	2000-01 1999-2000 1997-98 1997-98 1997-98 1997-98 1996-97 1996-97 1996-97 1996-97 1995-96 1995-96 1995-96 1995-96 1994-95 1994-95	7.6 8.2 .897 17.2 8.9 .493 84.6 .944 84.9 18.8 10.4 15.4 .387 .853 .378 13.0 .383	7th           4th           2nd           3rd           4th           8th           1st           2nd           2nd           2nd           2nd           2nd           2nd           2nd           2th           9th           9th           4th
Rebound margin Rebound margin Winning pct. Scoring margin Rebound margin Field goal pct. Points per game Winning pct. Points per game Scoring margin Rebound margin Scoring margin Field goal defense Winning pct. Field goal defense Scoring margin Field goal defense Scoring margin Field goal defense Scoring margin	2000-01 1999-2000 1997-98 1997-98 1997-98 1997-98 1996-97 1996-97 1996-97 1996-97 1995-96 1995-96 1995-96 1994-95	7.6 8.2 .897 17.2 8.9 .493 84.6 .944 84.9 18.8 10.4 15.4 .387 .853 .378 13.0	7th           4th           2nd           3rd           4th           7th           8th           1st           2nd           2nd           2nd           5th           5th           2nd           9th
Rebound margin Rebound margin Winning pct. Scoring margin Rebound margin Field goal pct. Points per game Winning pct. Points per game Scoring margin Rebound margin Scoring margin Field goal defense Winning pct. Field goal defense Scoring margin Field goal defense Scoring margin Field goal defense Scoring margin Field goal pct. Scoring margin	2000-01 1999-2000 1997-98 1997-98 1997-98 1997-98 1996-97 1996-97 1996-97 1996-97 1995-96 1995-96 1995-96 1995-96 1995-96 1994-95 1994-95 1994-95 1993-94 1993-94 1992-93	7.6 8.2 .897 17.2 8.9 .493 84.6 .944 84.9 18.8 10.4 15.4 .387 .378 13.0 .383 12.1 .515 14.7	7th           4th           2nd           3rd           4th           7th           8th           1st           2nd           2nd           2nd           5th           5th           9th           4th           7th           6th
Rebound margin Rebound margin Winning pct. Scoring margin Rebound margin Field goal pct. Points per game Winning pct. Points per game Scoring margin Rebound margin Scoring margin Field goal defense Winning pct. Field goal defense Scoring margin Field goal defense Scoring margin Field goal defense Scoring margin Field goal defense Scoring margin Field goal pct. Scoring margin Scoring margin	2000-01 1999-2000 1997-98 1997-98 1997-98 1997-98 1996-97 1996-97 1996-97 1995-96 1995-96 1995-96 1995-96 1994-95 1994-95 1993-94 1993-94 1992-93 1992-93	7.6 8.2 .897 17.2 8.9 .493 84.6 .944 84.9 18.8 10.4 15.4 15.4 15.4 .387 .378 13.0 .383 12.1 .515 14.7 16.4	7th           4th           2nd           3rd           4th           7th           8th           1st           2nd           2nd           2nd           2nd           2nd           2nd           2nd           2nd           9th           4th           7th           6th           2nd
Rebound margin Rebound margin Winning pct. Scoring margin Rebound margin Field goal pct. Points per game Winning pct. Points per game Scoring margin Rebound margin Scoring margin Field goal defense Winning pct. Field goal defense Scoring margin Field goal defense Scoring margin Field goal defense Scoring margin Field goal defense Scoring margin Field goal pct.	2000-01 1999-2000 1997-98 1997-98 1997-98 1997-98 1996-97 1996-97 1996-97 1996-97 1995-96 1995-96 1995-96 1995-96 1994-95 1994-95 1993-94 1993-94 1992-93 1992-93	7.6 8.2 .897 17.2 8.9 .493 84.6 .944 84.9 18.8 10.4 15.4 .387 .378 13.0 .383 12.1 .515 14.7 16.4 .515	7th           4th           2nd           3rd           4th           7th           8th           1st           2nd           2nd           2nd           2nd           2nd           9th           9th           9th           6th           2nd
Rebound margin Rebound margin Winning pct. Scoring margin Rebound margin Field goal pct. Points per game Winning pct. Points per game Scoring margin Rebound margin Scoring margin Field goal defense Winning pct. Field goal defense Scoring margin Field goal defense Scoring margin Field goal defense Scoring margin Field goal pct. Scoring margin Field goal pct. Scoring margin Field goal pct. Winning pct.	2000-01 1999-2000 1997-98 1997-98 1997-98 1997-98 1996-97 1996-97 1996-97 1996-97 1995-96 1995-96 1995-96 1995-96 1994-95 1993-94 1993-94 1993-94 1992-93 1992-93 1991-92 1991-92	7.6 8.2 .897 17.2 8.9 .493 84.6 .944 84.9 18.8 10.4 15.4 .387 .378 13.0 .378 13.0 .383 12.1 .515 14.7 16.4 .515 .844	7th           4th           2nd           3rd           4th           8th           1st           2nd           2nd           2nd           5th           8th           2nd           9th           9th           9th           2nd           2nd           2nd           2th           5th           8th           2nd           4th           7th           5th           8th           2nd           4th           7th           5th           8th
Rebound margin           Rebound margin           Winning pct.           Scoring margin           Rebound margin           Field goal pct.           Points per game           Winning pct.           Points per game           Winning pct.           Points per game           Scoring margin           Rebound margin           Scoring margin           Field goal defense           Winning pct.           Field goal defense           Scoring margin           Field goal defense           Scoring margin           Field goal defense           Scoring margin           Field goal pct.           Scoring margin           Field goal pct.           Scoring margin           Field goal pct.           Winning pct.           Field goal pct.           Winning pct.           Field goal pct.	2000-01 1999-2000 1997-98 1997-98 1997-98 1997-98 1996-97 1996-97 1996-97 1996-97 1995-96 1995-96 1995-96 1995-96 1994-95 1994-95 1993-94 1993-94 1992-93 1992-93	7.6 8.2 .897 17.2 8.9 .493 84.6 .944 84.9 18.8 10.4 15.4 .387 .378 13.0 .383 12.1 .515 14.7 16.4 .515	7th           4th           2nd           3rd           4th           7th           8th           1st           2nd           2nd           2nd           2nd           2nd           9th           9th           9th           6th           2nd
Rebound margin Rebound margin Winning pct. Scoring margin Rebound margin Field goal pct. Points per game Winning pct. Points per game Scoring margin Rebound margin Scoring margin Field goal defense Winning pct. Field goal defense Scoring margin Field goal defense Scoring margin Field goal defense Scoring margin Field goal pct. Scoring margin Field goal pct. Winning pct. Field goal pct. Scoring margin Field goal pct. Scoring margin Field goal pct.	2000-01 1999-2000 1997-98 1997-98 1997-98 1997-98 1996-97 1996-97 1996-97 1995-96 1995-96 1995-96 1995-96 1995-96 1994-95 1994-95 1994-95 1993-94 1992-93 1992-93 1992-93 1991-92 1991-92 1990-91 1990-91	$\begin{array}{c} 7.6\\ 8.2\\ .897\\ 17.2\\ 8.9\\ .493\\ 84.6\\ .944\\ 84.9\\ 18.8\\ 10.4\\ 15.4\\ .387\\ .853\\ 12.1\\ .515\\ 13.0\\ .383\\ 12.1\\ .515\\ 14.7\\ 16.4\\ .515\\ .844\\ .518\\ .844\\ .518\\ .844\\ .518\\ .844\\ .533\\ \end{array}$	7th         4th         2nd         3rd         4th         7th         8th         1st         2nd         2nd         5th         5th         9th         4th         7th         5th         6th         2nd         5th         5th         5th         5th         5th         5th         5th         5th         5th         6th         2nd         5th         5th         1st
Rebound margin Rebound margin Winning pct. Scoring margin Rebound margin Field goal pct. Points per game Winning pct. Points per game Scoring margin Rebound margin Scoring margin Field goal defense Winning pct. Field goal defense Scoring margin Field goal defense Scoring margin Field goal defense Scoring margin Field goal pct. Scoring margin Field goal pct. Winning pct. Field goal pct. Scoring margin Field goal pct.	2000-01 1999-2000 1997-98 1997-98 1997-98 1997-98 1996-97 1996-97 1996-97 1996-97 1995-96 1995-96 1995-96 1994-95 1994-95 1993-94 1993-94 1992-93 1992-93 1991-92 1991-92 1991-92 1990-91 1989-90 1989-90	7.6 8.2 .897 17.2 8.9 .493 84.6 .944 84.9 18.8 10.4 15.4 .383 .378 13.0 .383 12.1 .515 14.7 16.4 .515 .844 .515 .844 .515 .844 .513 19.7	7th           4th           2nd           3rd           4th           7th           8th           1st           2nd           2nd           2nd           2nd           2nd           9th           9th           9th           6th           2nd           9th           4th           7th           5th           6th           2nd           4th           7th           1st           2nd
Rebound margin Rebound margin Winning pct. Scoring margin Rebound margin Field goal pct. Points per game Winning pct. Points per game Scoring margin Rebound margin Scoring margin Field goal defense Winning pct. Field goal defense Scoring margin Field goal defense Scoring margin Field goal defense Scoring margin Field goal defense Scoring margin Field goal pct. Scoring margin Field goal pct.	2000-01 1999-2000 1997-98 1997-98 1997-98 1997-98 1996-97 1996-97 1996-97 1996-97 1995-96 1995-96 1995-96 1995-96 1994-95 1993-94 1993-94 1992-93 1992-93 1992-93 1991-92 1991-92 1991-92 1991-92 1990-91 1989-90 1989-90	7.6 8.2 .897 17.2 8.9 .493 84.6 .944 84.9 18.8 10.4 15.4 .387 .387 .378 13.0 .383 12.1 .515 14.7 16.4 .515 .844 .515 .844 .518 14.6 .533 19.7 .857	7th           4th           2nd           3rd           4th           8th           1st           2nd           2nd           2nd           5th           5th           9th           9th           4th           7th           5th           8th           2nd           4th           7th           5th           8th           2nd           4th           7th           5th           6th           2nd           4th           5th           6th           2nd           4th           5th           5th           2nd           4th           5th           5th           2nd           3rd
Rebound margin Rebound margin Winning pct. Scoring margin Rebound margin Field goal pct. Points per game Winning pct. Points per game Scoring margin Rebound margin Scoring margin Field goal defense Winning pct. Field goal defense Scoring margin Field goal defense Scoring margin Field goal defense Scoring margin Field goal pct. Scoring margin Field goal pct. Winning pct. Field goal pct. Scoring margin Field goal pct.	2000-01 1999-2000 1997-98 1997-98 1997-98 1997-98 1996-97 1996-97 1996-97 1996-97 1995-96 1995-96 1995-96 1994-95 1994-95 1993-94 1993-94 1992-93 1992-93 1991-92 1991-92 1991-92 1990-91 1989-90 1989-90	7.6 8.2 .897 17.2 8.9 .493 84.6 .944 84.9 18.8 10.4 15.4 .383 .378 13.0 .383 12.1 .515 14.7 16.4 .515 .844 .515 .844 .515 .844 .513 19.7	7th           4th           2nd           3rd           4th           7th           8th           1st           2nd           2nd           2nd           2nd           2nd           9th           9th           9th           6th           2nd           2nd           9th           4th           7th           5th           6th           2nd           4th           7th           1st           2nd

years at TCU), Jerry Green (at Oregon and Tennessee), Steve Robinson (two years at Tulsa and five at Florida State and now an assistant at UNC), Kevin Stallings (in his 10th season at Vanderbilt), Mark Turgeon (in his ninth year overall and second at Texas A&M) and Rex Walters (second year overall and first at San Francisco).

Williams (born August 1, 1950) and his wife, Wanda, a 1972 Carolina graduate, have a son, Scott, and a daughter, Kimberly.

Scott earned a business degree from UNC and played point guard on the basketball team in 1997-98 and 1998-99. He and his wife, Katie (Wolford), live in Charlotte. Katie is a 2001 Carolina graduate and former cheerleader. She earned a doctorate in physical therapy from Boston University. Kimberly, who lives in Charlotte, is a 2002 Carolina graduate with a degree in English and a former member of the UNC dance team.

Williams family The has contributed more than \$250,000 to the Carolina Covenant, an initiative at UNC that allows low-income

students to attend the University debt free. Roy and Wanda serve as honorary co-chairs of a \$10 million campaign to endow the program. The Williams also have hosted an annual Coaches vs. Cancer breakfast that has raised more than \$500,000 and directed the autograph basketball drive that has contributed more than \$400,000 to local charities.





# **STAFFCAROLINABASKETBALL**

### Assistant Coach

One of the nation's most experienced assistant coaches, Joe Holladay is in his sixth season as an assistant coach with the Tar Heels and his 16th as a member of Roy Williams' coaching staff. He has a combined record of 454-104 (.814) on the bench with Williams.

Holladay's duties include recruiting, scouting and day-today basketball operations and he oversees the team's academic progress.

He works closely with the Tar Heel big men, including three-time first-team All-America and 2008 National Player of the Year Tyler Hansbrough. Under Holladay's tutelage, Sean May was named

National Player of the Year and Final Four MVP in 2005.

Carolina won the 2008 Atlantic Coast Conference Tournament after also capturing the conference regular season title. It was the ninth time Holladay's teams have finished first in the conference race. The Tar Heels reached the 2008 NCAA Final Four, marking Holladay's fourth Final Four appearance in the last seven years.

2007 ACC Tournament after tying for the regular season title. The Tar Heels won the

Carolina also won the

2004-05 ACC regularseason title and the NCAA championship. The Tar



Heels were No. 1 in the nation in scoring, assists and scoring margin, fifth in field goal percentage and eighth in rebounding. Holladay came to Carolina prior to the 2003-04 season and helped the Tar Heels return to the NCAA Tournament.

Including former Tar Heels Brandan Wright, Marvin Williams, Raymond Felton, May and Rashad McCants, 14 of Holladay's players have been selected in the first round of the NBA Draft. Four of his studentathletes earned first-team academic All-America honors and he has coached 26 first-team academic all-conference honorees in the last 13 years. Holladay joined Williams at the University of Kansas prior to the 1993-94 season after 23 stellar years as a high school coach, teacher and administrator. The Jayhawks posted a cumulative record of 312-71 (.815) during his tenure. Kansas played in the 2002 and 2003 NCAA Final Fours, including the 2003 national championship game.

Kansas finished the year ranked in the Top 10 in the Associated Press poll six times, including No. 1 in 1997 and No. 2 in 1998 and 2002.

A 1969 University of Oklahoma graduate with a degree in history, Holladay was a standout guard for the Sooners from 1966-69. As a senior, he served as team captain.

Holladay earned a master's degree in counseling in 1975 from East Central State University in Oklahoma.



#### THE HOLLADAY FILE

• Has been named one of the top 25 recruiters in the nation among assistant coaches

• Duties at UNC include recruiting, scouting, academic oversight and bench coaching

• Is in his 16th year as a member of Roy Williams' staff

Born: September 14, 1947
 Education: Oklahoma, 1969; East
Central State, 1975 (Master's)
 Playing experience: Oklahoma
(1966-69)

• Previous head coaching experience: Jenks (Okla.) HS, 13 seasons; also served as a prep head coach in the Oklahoma towns of Bartlesville, Tulsa and Lindsay

• Previous assistant coaching experience: Kansas (1993-2003); North Carolina (2004-present)

• Family: Wife - Roi; Has a daughter, Heather (36), and a son, Mathew (33)

He went to Kansas after working 13 years as head coach and eight years as athletics director at Jenks (Okla.) High School. Holladay previously served as a prep coach in the Oklahoma towns of Norman, Bart-lesville, Tulsa, and Lindsay.

In 1998, Holladay was inducted into the Oklahoma High School Coaches Association Hall of Fame, and in 2002, he was inducted into the inaugural 20-member group of the Oklahoma Basketball Coaches Association Hall of Fame.

One of his top players at Jenks High School, Steve Hale, played at North Carolina from 1982-86 under then-assistant coach Roy Williams.

Holladay was an outstanding prep baseball player. He was selected by the Chicago White Sox in the Major League Baseball Draft.

Holladay and his wife, Roi, a former schoolteacher, have a daughter, Heather, who is in television commercial production. Their son, Mathew, a graduate of the U.S. Military Academy and UNC's Kenan-Flagler Business School, works for Bank of America.







Steve Robinson

Ranking among the nation's top recruiters and a former head coach. Steve Robinson is in his sixth year as an assistant coach the University at North Carolina of and his 14th as a member of Roy Williams' coaching staff. He has been

named one of the top 25 recruiters in college basketball three times since coming to Carolina.

His primary responsibilities include scouting, recruiting and bench coaching. He helped recruit future NBA Draft Lottery picks Marvin Williams, Brandan Wright and Paul Pierce to Carolina and Kansas.

Last season, the Tar Heels won the ACC Tournament and conference regular season championships for the second straight year while also reaching the NCAA Final Four.

In 2006-07, Carolina won a share of the ACC regular season crown and the ACC Tournament, reaching the NCAA regional finals.

In 2004-05, the Tar Heels went 33-4, won the ACC regular-season title and beat the No. 1 ranked team in the nation to win the NCAA championship.

Robinson was head coach at the University of Tulsa for two years (1995-97) and at Florida State University for five years (1997-2002).

As head coach at Florida State, he led the Seminoles to the second round of the 1998 NCAA Tournament, becoming the first coach in school history to reach the NCAA field in his first season. The Seminoles beat No. 5-ranked Arizona, the defending national champions, and upset fifthseeded TCU in the NCAA first round. Robinson was head coach at Tulsa

in 1995-96 and 1996-97. He led the

Golden Hurricane to a 46-18 record and back-to-back appearances in the NCAA Tournament. In his first year, Tulsa won 22 games and won the Missouri Valley Tournament for the first time in 10 years. In 1996-97, Tulsa went 24-10 and advanced to the second round of the NCAA Tournament. For his efforts, Robinson was named the Coach of the Year in the WAC Mountain Division. The 24 wins were the second-most in Tulsa history.

Robinson has a record of 333-84 (.799) on the bench with Williams. He was an assistant at Kansas from 1988-95 and in 2002-03, during which the Jayhawks posted a combined record of 214-59. He was the team's academic coordinator; nine players made the Big Eight All-Academic Team and 37 had grade point averages of 3.0 or better.

Before joining Williams in 1988, Robinson spent two years as an assistant coach at Cornell and three seasons at his alma mater, Radford. In 1988, Cornell won the Ivy League title and advanced to the NCAA Tournament for the first time in 35 years.

A native of Roanoke, Va., Robinson graduated from William

Fleming High School, and attended Ferrum Junior College, where he played basketball for two seasons. He was one of three student-athletes to receive Radford's first athletic scholarships, and was team captain in 1980 and 1981. He earned his bachelor's degree in health and physical education in 1981 and his master's degree in counseling in 1985, both from Radford.

He is a member of both the Ferrum Junior College and Radford University Halls of Fame.

Robinson was born Oct. 29, 1957. He and his wife, Lisa, have



THE ROBINSON FILE

 Three times named one of the top 25 recruiters in the nation among assistant coaches
 Duties at UNC include recruiting, scouting and bench coaching
 Has seven years of head coaching

experience, including two at Tulsa (1995-97) and five at Florida State (1997-2002)

• Born: October 29, 1957

• Education: Radford, 1981; Radford, 1985 (Master's)


• Playing experience: Ferrum JC (1976-78); Radford (1978-80)

• Previous head coaching experience: Tulsa (1995-97), Florida State (1997-2002)

• Previous assistant coaching experience: Kansas (1988-95; 2002-2003), Cornell (1986-88), Radford (1983-86); North Carolina (2004-present)

• Family: Wife - Lisa; Has two sons, Tarron (20) and Denzel (17), and two daughters, Shauna (29) and Kiaya (16)

four children – daughters, Shauna and Kiaya, and sons, Tarron and Denzel. Tarron is a sophomore at Carolina and a member of the Tar Heel baseball team.



STEVE ROBINSON

# STAFFCAROLINABASKETBA

#### THE McGRATH FILE

 Also served as an assistant coach in 2004-05 and 2006-07 and Director of Basketball Operations in 2003-04, 2005-06 and 2007-08. In his third season as head coach of the Carolina junior varsity team · Supervises the administrative aspects of team clinics and the Roy Williams Carolina Basketball Camp

.B. McGRATH

Was a member of two NCAA Final Four teams at Kansas · Began his career as a walk-on but earned a scholarship prior to his

freshman season • Born: November 21, 1975

• Education: Kansas, 1998; Kansas, 2000 (Master's) Playing experience: Kansas,

1994-98

 Previous coaching experience: Kansas (Administrative Assistant, 1999-2003): North Carolina (Director of Basketball Operations, 2003-04, 2005-06 and 2007-08; Assistant Coach 2004-05 and 2006-07)

• Family: Wife - Kris; Has twin daughters, Kate and Addison, born in August 2006 and a son, Hunter, born in August 2008

Assistant coach C.B. McGrath is in his sixth year at the University of North Carolina and his 10th season as a member of Roy Williams' basketball staff. McGrath played point guard for Williams at Kansas. He was a team captain in 1997-98 and lettered in four seasons.

In addition to his bench duties, McGrath oversees the Roy Williams Carolina Basketball Camp and the high school coaches clinic. He is entering his third season as the head coach of the UNC junior varsity program.

Carolina won the 2008 Atlantic Coast Conference Tournament after also capturing the conference regular season title. The Tar Heels also reached the NCAA Final Four, marking McGrath's fourth Final Four berth in the last seven years.

In 2007, McGrath helped guide Carolina to a 31-7 record, a share of the Atlantic Coast Conference regular season title and the 2007 ACC Tournament championship.

McGrath was an assistant coach for the first time in 2004-05 as the Tar Heels went 33-4, won the ACC regular-season title with a 14-2 record and claimed the NCAA championship with a 75-70 win over Illinois. Point guard Raymond Felton earned first-team All-ACC



and All-NCAA Final Four honors and was the winner of the Bob Cousy Award as the top point guard in the nation.

In his nine years on Williams' staff at Kansas and Carolina, those teams have a combined record of 255-62 and played in four Final Fours.

McGrath earned a scholarship prior to the start of his freshman season at Kansas. He was the top reserve behind first-team All-America Jacque Vaughn in 1994-95 and Ryan Robertson as a senior.

During his playing career, the Jayhawks won four Big Eight or Big 12 regular-season championships and the Big 12 Tournament championship in 1997 and 1998. Kansas went 123-17 and was ranked No. 5, 4, 1 and 2 in the nation, respectively, in the final Associated Press polls.

The Jayhawks were a perfect 58-0 at Allen Fieldhouse in McGrath's career.

In 1997-98, McGrath was a tri-captain. McGrath roomed with current Tar Heel director of basketball operations Jerod Haase.

McGrath played in 112 career games, scored 82 points, had 113 assists and 35 steals. He had a better than 2:1 assist to turnover ratio, including 61 assists and just 24 turnovers as a senior. He scored his first basket as a freshman a three-pointer - at NC State's Reynolds Coliseum.

He was a two-time Academic All-Big 12 selection.

Colin Bryan (C.B.) McGrath was

#### 6th Year at UNC

CoBo MeGR Assistant Coach

born Nov. 21, 1975, Indianapolis, in Ind. He is one of 20 members of his family who attended the University of Kansas.

McGrath attended Topeka West High School, where he earned 13 varsity letters in basketball, cross country, track

and golf. He was the Kansas High School Player of the Year in basketball as a senior and placed in the top 10 in the state in cross

country and golf. He earned a B.A. in human biology and master's education. in McGrath's Kris, played tennis at KU, where she was the Big 12 Player of the Year. The couple had twin daughters,

a

degree

wife.

Kate and Addison, in August 2006. Their son, Hunter, was born in August 2008.





### CAROLINABASKETBALLSTAFF

#### THE HAASE FILE

JEROD HAASE

• Also served as an assistant coach in 2003-04, 2005-06 and 2007-08 and Director of Basketball Operations in 2004-05 and 2006-07 • Has served as head coach of the UNC junior varsity team for three seasons

 Was a Naismith and Wooden Award candidate as a player at Kansas

• Was a first-team Academic All-America as a senior in 1997 at Kansas with a degree in business administration

• Born: April 1, 1974 • Education: Kansas, 1997; Kansas, 2000 (Master's)

• Playing experience: California, 1992-93; Kansas, 1994-97

• Previous coaching experience: Kansas (Administrative Assistant, 1999-2003); North Carolina (Assistant Coach, 2003-04, 2005-06 and 2007-08; Director of Basketball Operations, 2004-05 and 2006-07)

• Family: Wife - Mindy; Has a son, Gavin, born in September 2006

93 as a freshman at Cal, where he teamed in the backcourt with Jason Kidd. Haase scored 13 points in the Bears' NCAA second round win over Duke.

In 1995, Haase teamed with Tim Duncan, Allen Iverson and Kerry Kittles to win the gold medal at the World University Games.

A 1997 Kansas graduate in business administration, Haase was a first-team GTE Academic All-America as a senior. He was also a second-team Academic All-America in 1996 and was academic all-conference for three years. He earned a Master's of Science degree in business at KU in 2000.

Haase, who roomed with C.B. McGrath in college, co-wrote *Floor Burns*, detailing the 1996-97 KU season, which sold more than 30,000 copies. Floor burns are a statistic the Kansas stat crew created in honor of Haase, who had 165 of them as a junior. He also produced a basketball instructional video.

Born April 1, 1974, Haase is one of five brothers and sisters to play intercollegiate sports. He was married to the former Mindy Meidinger of Lenexa, Kan., in 1999. The couple has a son, Gavin, born in September 2006.

Director of Basketball Operations

A Naismith and Wooden Award candidate while playing shooting guard at the University of Kansas, Director of Basketball Operations Jerod Haase is in his sixth year at North Carolina and his 10th season as a member of Roy Williams' staff.

In addition to his administrative and team duties, which include organizing the squad's travel, Haase has spent three seasons as the head coach of UNC's junior varsity program.

Carolina won the 2008 Atlantic Coast Conference Tournament after also capturing the conference regular season title. The Tar Heels also reached the NCAA Final Four, marking Haase's fourth Final Four berth in the last seven years. In 2006-07, Haase

6th Year at UNC

helped Carolina to a 31-7 record, a share of the Atlantic Coast Conference regular season title and the 2007 ACC Tournament championship.

In 2004-05, Haase helped lead the Tar

Heels to a 33-4 record and 2005 NCAA championship.

Kansas and Carolina have combined to win 255 of 317 games (80.4 percent) in his nine years on Williams' staff.

Haase attended the University





1992-93, and then transferred to Kansas. He helped lead the Jayhawks to three consecutive conference titles and finished his career ranked in the Top 10 among school leaders in assists, three-point field goals and steals. 99 of 101 games at

of California in

wood Haase

He started 99 of 101 games at Kansas and scored 1,264 points, averaging 12.5 per game and reaching double figures 74 times.

In his three years, the Jayhawks went 89-13 and were ranked No. 5, 4 and 1 in the nation in the final media poll, respectively. As a senior, Haase started with Jacque Vaughn, Scot Pollard, Paul Pierce and Raef LaFrentz as Kansas went 34-2. He averaged 12.0 points despite playing with a broken wrist.

He scored a career-high 30 points against Temple as a junior. That year he was named to the Big Eight All-Defensive Team. He scored 16 points, including the game-winning three-point field goal, to beat Arizona, 83-80, in the 1996 NCAA regional semifinal.

As a sophomore in 1994-95, the South Lake Tahoe, Calif., native was named the Big Eight Conference Newcomer of the Year and was a second-team all-conference selection. He led Kansas with 15.0 points a game.

He started 23 games in 1992-

TarHeelBlue.com>





Jonas Sahratian is entering his fifth season the strength as and conditioning coordinator for the Tar Heel men's basketball program after serving in the same capacity at the University Kansas of for five seasons.

Sahratian coordinates strength and conditioning for men's basketball and also works with the diving team.

He worked with Carolina head coach Roy Williams in Lawrence from January 1999 to April 2003. In 2003-04, he worked with KU basketball and also coordinated strength and conditioning for the volleyball, swimming and diving teams.

A native of Detroit, Mich., Sahratian graduated from Western Michigan University in 1997 with a bachelor of science degree in exercise science. In 2000, he received his master's in exercise physiology from Kansas.

In addition to working with Kansas athletics, Sahratian interned for two years at the Chicago Bulls/Vermeil's Sports and Fitness in Deerfield, Ill. He worked there during the Bulls' NBA championship seasons in 1996-97 and 1997-98.

He is a certified strength and conditioning specialist through the National Strength and Conditioning Association and a certified club coach through USA Weightlifting.

Sahratian (pronounced suh-RAY-shun) and his wife, Grechen, reside in Durham.





Chris Hirth is in his first season as the head athletic trainer for men's basketball at the University of North Carolina and his 13th year overall working in the Carolina athletic department. In addition to his duties

with the basketball team,

Hirth is the head trainer for the UNC swimming and diving teams, supervisor of the Smith Center training room and a lecturer in the Exercise and Sport Science Department. He also is a staff physical therapist with Carolina's Campus Health Services. In his tenure at UNC, Hirth has worked with the men's soccer, gymnastics, women's lacrosse and track and field squads. He was a part of the 2001 Tar Heel men's soccer team that won the NCAA championship.

Hirth earned a BS in physical therapy from the University of Wisconsin-LaCrosse in 1989 and a MS in human movement science from UNC in 1994.

Hirth is a member of the National Athletic Trainers Association and the American Physical Therapy Association. He has a PES and CES through the National Academy of Sports Medicine.

Hirth is a native of Milwaukee, Wis. He and his wife, Anna, have a son, Blake.

#### ERIC HOOTS Video Coordinator



Eric Hoots is in his fifth season as video coordinator in the UNC Basketball office. His primary duties include taping TarHeel games and practices, coordinating the exchange of scouting

tape and supervising day-to-day video needs.

Hoots, a 2004 UNC graduate with a degree in African-American Studies and Interpersonal Communications, was a three-year Tar Heel letterman as a varsity manager from 2001-2004. He served as head manager as a senior.

A native of Newton, N.C., Hoots attended Bandys High School in Catawba, where he played two years of varsity basketball.

Hoots is curently working toward his Master's in Sports Administration from Virginia Commonwealth University.

He is engaged to marry Amy Howe, the assistant director of tickets and parking for the Rams Club, in the spring of 2009.

#### WAYNE WALDEN Associate Director of the Academic Support Center



Wayne Walden enters his sixth season with the University of North Carolina academic advisory staff, having arrived in the summer of 2003 after spending 16 years in the student support services office at the University of Kansas.

At Carolina, Walden coordinates academic support for men's basketball, volleyball and men's and women's swimming and diving. He oversees scheduling, registration, structured study halls, tutorial services and progress toward degrees for the student-athletes in those programs.

Walden was the Director of Degree and Career Counseling at Kansas and worked with the men's basketball, baseball, tennis and volleyball programs. He was also an instructor in KU's School of Education, where he taught a course designed to help seniors make the transition to post-college experiences.

Walden is a native of Topeka, Kan. He graduated from KU in 1984 with a degree in business administration and earned his master's in counseling psychology from Kansas in 1990.

Robert Crawf



TarHeelBlue.com

Jeffrev Camarati

#### BALLSTAFF SKEI



Brandon Rhodes Head Manager



Manager



**Bobby Cooper** Manager



Zach Lagod Manager



BASKETBALL STAFF

Manager



Sean Stout Manager



Kaye Chase





**Cynthia Stone** Office Staff



**Catherine Frank** Academic Support





**Ronnie Sykes** Smith Center Security



**Dr. Tom Brickner** Team Physician



**Dr. Tim Taft** Director of Sports Medicine



**Angie Bitting** Smith Center Managing Director



**Clara Andrews** Assistant to Smith Center Managing Director



Smith Center Maintenance Staff (left to right): David Thomas, Chad Wade, Mitchell Kivett, Randy Young (Director), Ron Pendleton, Jonathan Guthrie, Danny Maddox, Randy Morris, Chris Sparrow, Michael Copeland, Billy Modlin



### CAROLINA IN THE NCAA TOURNAMENT

• UNC has made 40 NCAA Tournament appearances, No. 2 all-time

 The Tar Heels' four NCAA Tournament championships rank No. 4 alltime

 Carolina has reached the Final Four 17 times, tied for No. 1 among all schools

• UNC has won 96 NCAA Tournament games and played in 135, both No. 2 all-time

 Carolina has a 71.1 winning percentage in NCAA Tournament play, No. 3 all-time

NORTH

ROLINA

9:

 UNC has been selected as a No. 1 seed 12 times, more than any other program






Carolina is one of only four schools - and the only one in the ACC - to have won four or more NCAA Championships.

BASKE TBAL CHAMPIONS

# NATIONAL CHAMPIONS 1924 - 1957 - 1982 - 1993 - 2005






### CAROLINA IN THE NCAA FINAL FOUR

• Carolina has played in eight Final Fours in the last 18 years, more than any other school in the nation during that span.

#### **All-Time Final Fours**

- North Carolina 17
- UCLA 17
- Duke 14
- Kansas 13
- Kentucky 13





### **17 FINAL FOUR APPEARANCES**

۳D/

23

33

1946 • 1957 • 1967 • 1968 • 1969 1972 • 1977 • 1981 • 1982 • 1991 1993 • 1995 • 1997 • 1998 2000 • 2005 • 2008

nRig

195 NCAA

e You



### UNIVERSITY OF NORTH CAROLINA

• U.S. News & World Report has consistently ranked UNC in the top five nationally among public universities and in the top 30 of all colleges.

• Carolina was rated among 25 "New Ivy" campuses in 2007 by Kaplan/Newsweek.

• UNC ranked third among major U.S. universities in the percentage of African-American students in the 2007 first-year class, according to *The Journal* of *Blacks in Higher Education*.

• Kenan-Flagler Business School ranked 12th in Business-Week magazine's list of the best undergraduate business programs. Fortune Small Business magazine ranked Carolina as one of America's best colleges for entrepreneurs for MBA, undergraduate and double major programs.

• The University of North Carolina at Chapel Hill was the nation's first state university to open its doors and the only public university to award degrees in the 18th century. Authorized by the N.C. Constitution in 1776, the University was chartered by the N.C. General Assembly Dec. 11, 1789.


• The Class of 2011's 3,895 students – part of a class that is more diverse than ever – came from 94 N.C. counties, 45 states, the District of Columbia and 22 countries. "If a moviemaker needs an idyllic setting for a film about college life, Chapel Hill might just take the prize."

and many

Newsweek magazine



Ty Lawson at Polk Place



As the nation's premier leadership development program in collegiate athletics, the Carolina Leadership Academy develops, challenges and supports student-athletes, coaches and staff in their continual quest to become world-class leaders in athletics, academics and life.



### ACADEMIC EXCELLENCE

• When the NCAA released its multiyear Academic Progress Rate (APR) figures in 2008, the Carolina men's basketball team passed with flying colors. The Tar Heels' APR of 995 ranked in the top 10 percent among all Division I basketball programs. In 2007 rankings, UNC boasted a graduation rate of 86 percent for classes entering in 1997-2000. UNC was the only 2008 Final Four team to graduate 50 percent or more of its players in that span.

• Every senior during coach Roy Williams' years at Carolina has graduated or is on track to receive his degree.

• "A lot of the other programs were telling me how I could be this and that, but Carolina always talked about getting an education first. I know how important it is to Coach Smith that the players get their degrees. In some ways it is a show of respect for Coach and the Carolina family to go ahead and work and get your degree."

– Antawn Jamison NBA All-Star and National Collegiate Player of the Year

• "When you've got youngsters thinking about going pro early, and they see guys like Marvin [Williams] and Sean [May] come back ... I think it plants a seed that carries on, so it does nothing but help our program. Those are just special kids. I know they know about Vince Carter coming back, Antawn coming back, Michael Jordan coming back, J.R. Reid ..."

– Joe Holladay UNC Assistant Coach



### WHY CAROLINA?

• "What's unique is the unity and the bond established in the short time you are at the University. It's a family atmosphere. You find yourself taking care of family members. It's hard for people outside of that to understand, but as long as people within understand it's something we cherish, no matter what happens to us or where we go. You will always cherish that relationship from the University of North Carolina."

- Michael Jordan

• "Simply put, North Carolina has everything you want in a basketball program: tradition, historical success, current success, an enormous and passionate fan base, quality facilities, complete national recruiting reach and a Hall of Fame coach who already has won a national title at the school."

- ESPN.com, 2007

• Sports Illustrated ranked Carolina's athletic department as the nation's best in 2007, lauding UNC's across-the-board success in all sports.

• Carolina has won 90 games in the last three seasons, equaling the most wins in any three-year stretch in program history.

### "You will always cherish that relationship from the University of North Carolina." - Michael Jordan

### **Carolina Basketball**

CARLOW

5 national championships 17 NCAA Final Fours 11 National Players of the Year 33 first-team All-Americas 17 ACC Tournament titles 26 ACC regular-season crowns 11 ACC Players of the Year 8 Naismith Hall of Famers 29 NBA championship rings No. 2 all-time in NCAA wins 36 NBA first-round draft picks

NORT

12.21



### CAROLINA FAMILY


• "Coming to Carolina is the best decision I've ever made. People in this community opened their arms to me. It's a place where I can always say I love. It's a place where I can always call home, where I can see myself living for a long time. I'm forever grateful for my memories here and the people I've met here, the relationships I've developed. It's something I'll always cherish for the rest of my life."

> – Sean May, Charlotte Bobcats

• "The bond among all these Tar Heels, including Michael Jordan ... the bond among these Tar Heels who played for Dean Smith especially, is extraordinary over generations. It's extraordinary."

> -Tony Kornheiser, ESPN's Pardon the Interruption, April 29, 2008

 "I came to Carolina because I wanted to play for Coach Williams. Being a Carolina basketball player is that pride you have, the tradition of winning, being a part of something so special. That feeling of running out of the tunnel in the Smith Center is amazing. I remember the first time I did it. I was speechless. It's been a dream of mine to play at Carolina my whole life, so to run out of that tunnel every game is a special feeling." - Marvin Williams. Atlanta Hawks



"I'm forever grateful for my memories here and the people I've met here, the relationships I've developed. It's something I'll always cherish for the rest of my life." – Sean May

MAY

42

Sam Perkins and James Worthy

Senator Barack Obama played a pickup game with the Tar Heels last spring.



### OVER-THE-TOP ATMOSPHERE

• UNC averaged 20,497 fans for home games at the Smith Center last year, ranking second in the NCAA. The Tar Heels have been in the top five nationally in home attendance in 21 of the past 22 seasons.


• Carolina students receive approximately 6,000 tickets for each home game, more than at any other ACC school.

• After his team played at the Smith Center, Ohio State coach Thad Matta said, "I think I've never been in a building that was as loud as that building."





### "This is one heck of a homecourt advantage." - Connecticut coach Jim Calhoun



## THE DEAN E. SMITH CENTER A Home Like No Other





### UNMATCHED FACILITIES

• The Tar Heels receive top-notch training and instruction from strength & conditioning coordinator Jonas Sahratian, formerly of the NBA's Chicago Bulls.

• "It means the world to me for Coach Williams to allow me to come back and train [at UNC]. Jonas Sahratian, the strength coach there, he's kind of been my mentor and a big part of my life. I don't know what my career would look like if it weren't for him. I get back there and train with him when I can."

– Atlanta Hawk Marvin Williams to Inside Carolina magazine

• In 2007, Carolina ranked first in the nation on STACK magazine's firstever list of the nation's premier NCAA programs that combine the best in athletics and academia.

• A new hydrotherapy area was built adjacent to the Tar Heel locker room in 2008 to enhance players' recovery and regeneration after practices and games. The area includes thermal and polar plunge pools that hold 750 gallons per pool.

 Ribbon boards and top-of-the-line video boards have been added to the Smith Center in recent years.

• The Peebles Practice Facility ensures that the Tar Heels always have a first-class court available for practices and pick-up games.

• Carolina's lounge and lockerroom area is larger and features more amenities than many NBA facilities, including study areas for players.







### CAROLINA BASKETBALL MUSEUM

• Opened in January 2008, the Carolina Basketball Museum features artifacts, videos, photos and statistical and historial panels that highlight the history of the Carolina basketball program. The museum experience begins with a six-minute theater presentation and includes video tributes to Dean Smith, Roy Williams and the Carolina family, Phil Ford, Michael Jordan and the history of UNC Basketball.

• The museum includes interactive presentations highlighting Carolina's 17 Final Four appearances, 17 Atlantic Coast Conference Tournanament championships and many of the greatest games and most exciting finishes in Tar Heel history.

• Some items included among the memorabilia are Dean Smith's personal collection, several Michael Jordan artifacts, Lennie Rosenbluth's 1957 uniform and the center court from the 2005 NCAA championship game in St. Louis.

• The museum is open on game days and has become a must-see attraction for Tar Heel fans.





## ROY WILLIAMS

• Tar Heel coach Roy Williams was inducted into the Naismith Basketball Hall of Fame in 2007 in recognition of his outstanding career.

• Williams has guided his teams to six Final Fours and the 2005 NCAA title.

• Over the last seven years, Williams leads all NCAA coaches in total wins (205) and NCAA Tournament wins (24), averaging 29.3 victories per season over that span.

• Williams is one of only two coaches in NCAA history to win 30 or more games in eight or more seasons.

 Williams has been named National Coach of the Year six times.

• Williams' career winning percentage of 80.7 is the highest of any active coach and ranks third alltime.

• Twenty-four players coached by Williams have played in the NBA and 16 have been first-round draft picks.



Roy Williams earned his 500th career victory quicker than any coach in college basketball history.

## A Hall of Fame career with more success to come

IAMS

"Roy Williams is one of the select few of the greatest coaches in the entire game of basketball. His move to North Carolina ensures for the foreseeable future excellence both on and off the court. The championships will now fall time after time to Chapel Hill."

> – Bill Walton Hall-of-Famer and NBA analyst



Williams with his family at the Hall of Fame induction: Daughter Kimberly, wife Wanda, son Scott and daughter-in-law Katie



### ROY WILLIAMS

• Williams' teams have ranked in the top four in the nation in scoring four times in the last seven years.

• "Williams recruits to his very uptempo style of play and uses the depth he recruits," wrote ESPN.com in May 2007.

"I want it to be a fast game ... For me, the question of speed is something I look at in recruiting whether it's a point guard or a center. I want someone that can run, that can run exceptionally fast and have the stamina to do it every time." – Williams to The Sporting News, Oct. 8, 2007

• "Every day I get a chance to talk to Coach Williams or see Coach Williams is a special day to me. He means so much to me. He's been involved in every major experience in my life – with my family, with my marriage. When I was drafted he was one of the first ones to call. When I had kids he was the first one to write a note. He calls and checks on me every couple of weeks to see how I'm doing. I'm so happy to see him ... every day I live, I try to make him proud."

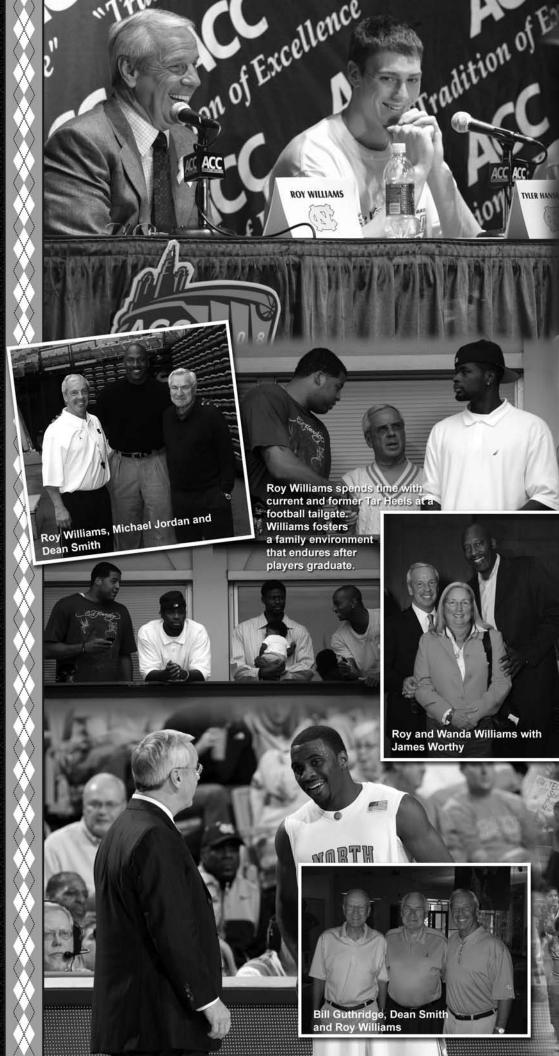
 University of San Francisco head coach Rex Walters


• "Coach Williams helped me become a man. He always held me accountable for my actions on the court. He's a father figure and he's my coach. He'll always be my coach."

Atlanta Hawk Marvin Williams

 "Coach means so much to me. I've known him since the seventh grade.
 He's been not only a coach, but a positive male role model and a father figure as well."

 Miami Heat forward Wayne Simien, who played at Kansas for Williams







### NATIONAL EXPOSURE


• All Carolina games in 2008-09 will be televised and the Tar Heels will make 25 national TV appearances during the regular season.

• Over 80 percent of UNC's games in the last five seasons have been nationally televised.

• ESPN College Gameday broadcast live from the Smith Center for the 2007 game against Georgia Tech and from Carolina's win at Duke in 2008. The show is scheduled to originate from Chapel Hill twice during the 2008-09 season.

• Carolina is one of only four basketball programs in the country to be featured on the front of a Wheaties box.

• UNC annually ranks in the top five nationally in sales of licensed apparel.





## TAR HEELS IN THE NBA

 Carolina coach Roy Williams has coached 16 NBA first-round draft picks.


• UNC's 12 NBA players made a combined \$69.4 million in salaries last season.

 In 2005, North Carolina became the first school in the nation to have four players selected in the same NBA Draft Lottery.

• UNC has had more players drafted by the NBA and more first-round picks than any other school.

. "When it comes to the impact on the NBA, one program clearly stands apart. Two schools, North Carolina and UCLA, have developed the most quality NBA talent over the span of the 60 years of league history, and over the last 25 years the Tar Heels have left the Bruins far behind. Carolina has had more first round draft picks than any other program. Those draft picks have gone on to consistently meet or beat expecations for their performance in the NBA. As icing on the cake, Carolina has also had more former players develop into winning NBA coaches than any other college program, and in this regard there is not even a close second." - DraftExpress.com, Nov. 9, 2006

UNC's 2005 NBA Lottery picks: Rashad McCants, Seah May, Marvin Williams and Raymond Felton







## MICHAEL JORDAN

• ESPN's "Greatest Athlete of the 20th Century"

- Five-time NBA MVP
- Six-time NBA Champion
- Six-time NBA Finals MVP

• Ten-time All-NBA first-team selection

 Nine-time NBA All-Defensive team choice

 Ten-time NBA scoring champion

Three-time NBA All-Star Game
MVP

• Among the NBA's 50 Greatest Players

• 1982 NCAA champ at Carolina

• Two-time college National Player of the Year



College Player of the Year 1983 • 1984 NORTH CAROLINA NBA Most Valuable Player *iON* 1988 • 1991 • 1992 1996 • 1998 BULLS





### CAROLINA IN THE COMMUNITY

• Coach Roy Williams donated approximately \$110,000 raised from the team's holiday clinic and the sale of team-autographed basketballs to Chapel Hill-area charities in 2007-08. Williams has donated \$400,000 over his first five seasons at Carolina.

• Tar Heel players host an annual clinic for Special Olympians during the season.

• The Carolina team shops for area families during each holiday season, donating gifts and toys to those in need.

• "Roy Williams' Fast Break Against Cancer" is a charity breakfast raising money for cancer research at UNC Hospitals.

• Former Tar Heel All-America and 17-year NBA veteran Sam Perkins is the Indiana Pacers Vice President of Player Relations, heading up the team's community service efforts.

• NBA All-Star Antawn Jamison spearheads the "A Better Tomorrow" campaign, funding need-based scholarships and other programs to help communities in Washington, D.C., and Charlotte.

• David Noel hosted a reduced-fee camp in his native Durham and a charity golf tournament with fellow former Tar Heel Sean May in 2008.

• Rashad McCants hosted his second annual "Shoot for the Cure" cancer benefit in 2008 in Asheville.

• Jerry Stackhouse donated \$50,000 to the Lenoir Memorial Foundation to benefit the Diabetes Program at the Minges Wellness Center at Lenoir Memorial Hospital (in Kinston, N.C.).



## SEASON KICKOFF

• Before the Tar Heels get down to business, they kick off the season with an evening of fun at the annual Late Night with Roy festivities. Skits, songs and dances performed before a full house at the Smith Center help get fans and players alike even more excited about the season to come. At the end of the night, the Tar Heels hit the court for their first practice of the year.







The Tar Heels with ESPN's Stuart Scott, a UNC alum and Late Night with Roy emcee

## CAROLINABASKETBALL2007-08REVIEW



### **17TH FINAL FOUR**

North Carolina (36-3, 14-2 Atlantic Coast Conference) won the outright ACC regular season championship and ACC Tournament and made its 17th appearance in the NCAA Final Four in 2007-08. No other school has more Final Four appearances than Carolina (UCLA also made its 17th Final Four appearance in 2007-08). **Roy Williams** reached the Final Four for the fourth time in the last seven seasons.

### HANSBROUGH IS UNC'S 14TH NCAA REGIONAL MVP

◆ Tyler Hansbrough was named the Most Outstanding Player of the 2008 NCAA East Regional after averaging 23.0 points and 11.0 rebounds in wins over Washington State and Louisville.

### SECOND STRAIGHT ACC TITLE

◆ Wayne Ellington scored 24 points and Tyler Hansbrough had 18 points and 11 rebounds as Carolina beat Clemson, 86-81, to win its second consecutive ACC Tournament championship and an ACC-record 17th overall. Hansbrough earned MVP honors and was joined on the all-tournament team by Ellington and Marcus Ginyard.

### ACC REGULAR SEASON AND TOURNAMENT CHAMPIONS

◆ Carolina won the ACC regular season championship and the ACC Tournament in 2008. In 2007, the Tar Heels tied Virginia for the ACC regular-season title, then won the conference tournament in Tampa, Fla.

◆ Carolina has won both the ACC regular season and Tournament championships in the same year 10 times — in 1957, 1967, 1968, 1969, 1972, 1977, 1979, 1982, 2007 and 2008.

### THIRD ACC REGULAR-SEASON TITLE IN THE LAST FOUR YEARS

◆ Carolina (14-2) finished atop the ACC regular season standings for the third time in the last four years under Roy Williams.

### NCAA-RECORD 12TH NO. 1 SEED

◆ The Tar Heels were the No. 1 seed overall in the NCAA Tournament and the East Regional. UNC has earned more No. 1 seeds than any team in NCAA Tournament history.

◆ The 2007-08 season marked the 12th time Carolina has been a No. 1 seed in the NCAA Tournament; It was the third time in the last four years and the ninth time in the last 18 years.

### **90 WINS IN THREE SEASONS**

◆ Carolina has won 90 games in the last three seasons, which equals the most wins in any three-year stretch in program history. The Tar Heels also amassed 90 wins from 1993-95.

### UNC RECORD FOR WINS IN A SEASON

◆ The Tar Heels reached the 30-win plateau for the ninth time and broke the school record for wins in a season (previously 34, set in 1992-93 and 1997-98). Carolina has posted three 30win seasons in the last four seasons.

### **39 GAMES**

◆ Carolina (36-3) set a school record when it played its 39th game of 2007-08.

◆ The Tar Heels played 38 games in 2006-07 (31-7), in the NCAA championship season of 1992-93 (34-4) and the Final Four season of 1997-98 (34-4).

◆ Tyler Hansbrough, Wayne Ellington, Danny Green, Deon Thompson and Marcus Ginyard each set a school record when they played in their 39th game, which came against Kansas in the Final Four.

### 22-1 AWAY FROM HOME

◆ Carolina went 22-1 in games played away from Chapel Hill. That included a 13-0 record in road games and a 9-1 mark in neutral site

### 2007-08 INDIVIDUAL HONORS

### Wayne Ellington

- NCAA East Regional All-Tournament Team
- First-Team ACC All-Tournament Team
- Second-team All-ACC
- First-team All-District (USBWA)
- Las Vegas Invitational All-Tournament Team
- ♦ ACC Player of the Week (Dec. 3 co-winner, Jan. 7)

### Marcus Ginyard

2007-08 Review Notes

- ◆ First-Team ACC All-Tournament Team
- ◆ ACC All-Defensive Team (media)
- ◆ ACC All-Defensive Team (coaches)

### Danny Green

◆ Las Vegas Invitational All-Tournament Team

### Tyler Hansbrough

♦ National Player of the Year (AP, USBWA, Naismith, Wooden, NABC, Sports Illustrated, The Sporting News, ESPN.com, Rupp, CBS Chevrolet, Basketball Times)

- First-team All-America (Associated Press, Wooden, NABC, Sports Illustrated, The Sporting News, US-BWA, ESPN.com, FoxSports.com)
- NCAA East Regional MVP
- ♦ NCAA East Regional All-Tournament Team
- ♦ ACC Player of the Year (unanimous)
- ACC Tournament MVP
- First-Team ACC All-Tournament Team
- First-team All-ACC (unanimous)
- District Player of the Year (USBWA)
- First-team All-District (NABC, USBWA)
- Las Vegas Invitational MVP
- ◆ ACC Player of the Week (Nov. 26, Dec. 10, Dec.
- 24, Dec. 31 co-winner, Feb. 4, Feb. 11, Feb. 25, March 16)
- ACC Athlete of the Year

#### Ty Lawson

- NCAA East Regional All-Tournament Team
- First-team All-District (NABC)
- ◆ Honorable Mention All-ACC

### **CAROLINA IN THE POLLS**

Date	AP	ESPN/USA Today
Preseason	1	1
Nov. 12	1	1
Nov. 19	1	1 (tie)
Nov. 26	1	2
Dec. 3	1	1
Dec. 10	1	1
Dec. 17	1	1
Dec. 24	1	1
Dec. 31	1	1
Jan. 7	1	1
Jan. 14	1	1
Jan. 21	5	4
Jan. 28	4	4
Feb. 4	3	3
Feb. 11	5	5
Feb. 18	3	3
Feb. 25	3	2
Mar. 3	1	1
Mar. 10	1	1
Mar. 17	1 (final)	1
Postseason	-	3 (final)

Current consecutive weeks in AP poll: 45 Most consecutive weeks in AP poll: 172 All-time weeks ranked in AP poll: 742 All-time weeks in AP Top 10: 572 All-time weeks at AP No. 1: 96 Times ranked preseason No. 1 by AP: 6

2008-09



## 2007-08REVIEW CAROLINABASKETBALL

### SEASON & CAREER TOTALS

	<b>'07-'08</b>	Career
	ire Scoring G	
Wayne Ellington	34	61
Bobby Frasor	0	8
Marcus Ginyard	9	18
Will Graves	2	2
Danny Green	24	37
Tyler Hansbrough	39	102
Ty Lawson	23	45
Alex Stepheson	4	5
Quentin Thomas	2	2
Deon Thompson	14	16
20-P	oint Games	
Wayne Ellington	9	9
Danny Green	2	2
Tyler Hansbrough	27	58
Ty Lawson	4	6
30-P	oint Games	
Wayne Ellington	1	1
Tyler Hansbrough	3	5
3+-Three-	Point FG Gar	nes
Wayne Ellington	14	22
Bobby Frasor	1	2
Will Graves	1	1
Danny Green	5	11
Ty Lawson	2	4
10-Reb	ound Games	5
Marcus Ginyard	1	1
Danny Green	1	2
Tyler Hansbrough	19	37
Alex Stepheson	1	1
Deon Thompson	2	2
10-As	ssist Games	
Bobby Frasor	0	1
Ty Lawson	3	3
-		

contests (only loss to Kansas in San Antonio, Texas). The Tar Heels went 13-0 in road games, winning more road games than any UNC team since ACC play began. It was UNC's fourth undefeated road campaign in the last 83 years and the first since the 1983-84 team went 9-0.

### WILLIAMS LEADS NATION IN WINS IN THE LAST SEVEN SEASONS

◆ Roy Williams leads all NCAA coaches in total wins in the last seven seasons with 205. Williams also leads all coaches in NCAA Tournament wins in the last seven seasons (24).

### HANSBROUGH AND SINGLE-SEASON SCHOOL RECORDS

◆ Tyler Hansbrough compiled 882 points and 399 rebounds in 2007-08. The 399 rebounds are a school record and the scoring figure is second-best in Tar Heel history.

### HANSBROUGH & ACC LEGENDS

◆ Tyler Hansbrough earned the following honors in 2007-08: National Player of the Year, ACC Player of the Year, ACC Tournament Most Valuable Player, ACC Athlete of the Year and NCAA Tournament Regional MVP. He joins



### MOST WINS, LAST SEVEN SEASONS (through 2007-08)

Rk. Coach	Wins
1. Roy Williams	205
2. John Calipari	198
3. Mike Krzyzewski	197
4. Bill Self	192
5. Mark Few	184

Lennie Rosenbluth, Christian Laettner of Duke and Antawn Jamsion as the fourth player to win all of the above honors in the same season.

### HIGHEST-SCORING JUNIOR IN ACC HISTORY

◆ **Tyler Hansbrough** scored 2,168 points through three seasons, setting a record for most points by an ACC player as a junior.

### HANSBROUGH'S DOUBLE-FIGURE SCORING GAMES

◆ Tyler Hansbrough scored in double figures in all 39 games in 2007-08, the most in one season in Carolina history. Hansbrough's 39 double-figure scoring games are tied as the highest single-season total in ACC history.

### HANSBROUGH SETS ACC

◆ Tyler Hansbrough hit 5 of 7 free throw attempts in the NCAA second round win over Arkansas to set a new record for most career free throws made by an ACC player. He has 733 made free throws through the end of the 2007-08 season. He also has attempted more free throws than any player in ACC history.

### HANSBROUGH UNANIMOUS ACC PLAYER OF THE YEAR

◆ Tyler Hansbrough was the 2008 ACC Player of the Year, becoming only the third player in ACC history to win player of the year voting in unanimous fashion. He joins NC State's David Thompson (1975) and Wake Forest's Josh Howard (2003) as unanimous winners.

### HANSBROUGH THREE-TIME UNANIMOUS ALL-ACC

◆ Tyler Hansbrough earned unanimous first-team All-ACC honors for the third consecutive year, joining NC State's David Thompson and Duke's Art Heyman as the only players in the 55-year history of the ACC to accomplish that feat.

### HANSBROUGH CONSENSUS NATIONAL PLAYER OF THE YEAR

◆ Tyler Hansbrough became the fourth Tar Heel and the 16th ACC player since 1975 to earn consensus National Player of the Year honors. Hanasbrough won all four awards that determine the consensus Player of the Year – the Associated Press, the NABC, *The Sporting News* and the USBWA.

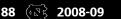
### HANSBROUGH A THREE-TIME FIRST-TEAM ALL-AMERICA

◆ Tyler Hansbrough earned first-team All-America honors from The Associated Press, USBWA, NABC, *Sporting News*, *Sports Illustrated*, Los Angeles Athletic Club and ESPN. com. Hansbrough is the fifth three-time firstteam All-America in UNC history.

### HANSBROUGH LEADS ACC IN SCORING AND REBOUNDING

◆ Tyler Hansbrough led the ACC in both scoring and rebounding, ending the season averaging 22.6 points and 10.2 rebounds per game. He led the ACC in offensive and defensive rebounds. Hansbrough is the fourth Tar Heel and 10th ACC player to lead the conference in scoring and rebounding in the same season.

2007-08 Review Notes 🔊



## CAROLINABASKETBALL2007-08REVIEW



Senator Barack Obama (center) played pickup basketball with the Tar Heels in Chapel Hill shortly after the conclusion of the 2007-08 season.

### ELLINGTON NAMED SECOND-TEAM ALL-ACC, GINYARD TO ACC ALL-DEFENSIVE TEAM

Jeffrey Camarat

◆ Wayne Ellington earned second-team All-ACC honors and Marcus Ginyard earned All-Defensive Team honors. Ginyard was the leading vote-getter on the all-defensive team chosen by the ACC's 12 head coaches.

### THOMAS IS THE WINNINGEST PLAYER IN UNC HISTORY

◆ Senior point guard **Quentin Thomas** was a member of Carolina teams that won 123 games in his four-year career in Chapel Hill, breaking the school record for winningest four-year class in program history. The 1983-84 senior class won 117 games.

◆ Thomas started nine ACC games as a senior and led UNC to an 8-1 record in those contests. He had 113 assists and 62 turnovers for the season.

### TAR HEELS TOP FINAL AP POLL

◆ Carolina was ranked No. 1 in the nation in the final Associated Press poll for 2007-08. UNC topped the poll for a third consecutive week after also spending the first 11 weeks of the season atop the AP rankings.

◆ Carolina has finished at No. 1 in the final AP poll six times in its history — 1956-57, 1981-82, 1983-84, 1993-94, 1997-98 and 2007-08.

### **14 ACC WINS**

• Carolina won its 14th ACC game of the season with a 76-68 win at Duke on March 8. The 2007-08 season was the sixth time in school history UNC has won 14 ACC games (14-0 records in 1956-57, 1983-84 and 1986-87 and 14-2 seasons in 1992-93, 2004-05 and 2007-08).

### **ELLINGTON HOT VS. TIGERS**

◆ Wayne Ellington scored 36, 28 and 24 points in three hard-fought wins over Clemson. He hit the game-winning three-pointer with less than a second to play in overtime in UNC's 90-88 win at Clemson. Ellington and Tyler Hansbrough combined to score 1,529 points on the season, the most ever by two players in one season in Carolina history.

#### ACC SCORING & REBOUNDING LEADERS (same season)

The following players have led the ACC in scoring and rebounding in the same season:

### Year — Player, school (averages)

ioui i lugoi, concer (uverugee)
1957 — Grady Wallace, SC (31.2 ppg/14.4 rpg)
1958 — Pete Brennan, UNC (21.3 ppg/11.7 rpg)
1959 — John Richter, NCSU (17.0 ppg/14.2 rpg)
1961 — Len Chappell, WF (26.6 ppg/14.0 rpg)
1962 — Len Chappell, WF (30.1 ppg/15.2 rpg)
1964 — Billy Cunningham, UNC (26.0 ppg/15.8 rpg)
1965 — Billy Cunningham, UNC (25.4 ppg/14.3 prg)
1978 — Rod Griffin, WF (21.5 ppg/10.0 rpg)
1987 — Horance Grant, Clem (21.0 ppg/9.6 rpg)
1997 —Tim Duncan, WF (20.8 ppg/14.7 rpg)
1998 — Antawn Jamison, UNC (22.2 ppg/10.5 rpg)
2008 — Tyler Hansbrough, UNC (22.6 ppg/10.2 rpg)

### TAR HEELS TO AVERAGE A DOUBLE-DOUBLE (season)

Year	Double-Double seasons
Lennie Rosenbluth	1954-55, 1955-56
Pete Brennan	1956-57, 1957-58
Doug Moe	1959-60, 1960-61
Lee Shaffer	1959-60
Jim Hudock	1961-62
Billy Cunningham	1962-63, 1963-64, 1964-65
Larry Miller	1965-66
Franklin "Rusty" Clark	1966-67, 1967-68
Robert McAdoo	1971-72
Bobby Jones	1972-73
Mitch Kupchak	1974-75, 1975-76
Antawn Jamison	1997-98
Sean May	2004-05
Tyler Hansbrough	2007-08 (22.8 ppg, 10.3 rpg)

Fourteen Tar Heels have averaged a double-double in points and rebounds for a full season.

### **DEPARTED PLAYER BIOS**

#### Alex Stepheson 6-9 | 235 | Forward



Finished his Carolina career with 237 points (3.2 per game), 252 rebounds (3.4) and 45 blocked shots • Averaged 4.3 ppg and 4.5 rpg in 2007-08, appearing in 37 of 39 games • Scored a career-high 12 points in the 2008 NCAA first round against Mount St. Mary's • Grabbed a career-high 11 rebounds against Boston 2007-08 Review Notes

College on Jan. 31, 2008 • Transferred to Southern California after the 2007-08 season.

### Quentin Thomas 6-3 | 190 | Guard



Finished his career with 221 points, 155 rebounds, 285 assists and 54 steals at Carolina • The Tar Heels won 123 games during his four-year career, setting a new school record previously set by the class of 1984 (117) • Played in 57 ACC wins (regular season and Tournament), breaking the previous school record of

56 • Posted a career assist/turnover ratio of 1.70 to 1 • Started the last nine games of the 2007-08 regular season (eight wins) after Ty Lawson suffered an ankle injury • Scored 114 points as a senior after totaling a combined 107 in his first three seasons • Graduated in May 2008 with a degree in African-American studies.

### Surry Wood 6-5 | 210 | Forward



Played three seasons on the Tar Heel varsity after one season on the UNC junior varsity squad • Finished his Carolina career with 22 points and 31 rebounds • Transferred from Hampden-Sydney prior to the 2004-05 season • Graduated in May 2008 with a degree in economics and management & society (double major).

### FASTEST TAR HEELS TO 2,000 POINTS

Player (years)	Games
Lennie Rosenbluth (1954-57)	75
Charles Scott (1967-70)	91
Tyler Hansbrough (2005-pres.	) 100
Phil Ford (1974-78)	110
Al Wood (1977-81)	125
Sam Perkins (1980-84)	127

CAROLINA'S 30-WIN SEASONS								
Season	Record							
2007-08	36-3							
1992-93	34-4							
1997-98	34-4							
2004-05	33-4							
1956-57	32-0							
1981-82	32-2							
1986-87	32-4							
2006-07	31-7							
1944-46	30-5							

## TarHeelBlue.com>



## 2007-08REVIEW CAROLINABASKETBAL

### 36-3, 14-2 ACC NCAA Final Four, ACC Regular Season & Tournament Champion

	· •			-	
Date	Opponent	Result	Site	Attendance	Record
Nov. 14	at Davidson	W, 72-68	Charlotte, N.C.	19,299	1-0
Nov. 18	Iona (Las Vegas Invitational)	W, 107-72	Chapel Hill	18,970	2-0
Nov. 20	South Carolina State (Las Vegas Invitational)	W, 110-64	Chapel Hill	18,318	3-0
Nov. 23	vs. Old Dominion (Las Vegas Invitational)	W, 99-82	Las Vegas, Nev.	5,500	4-0
Nov. 24	vs. Brigham Young (Las Vegas Invitational)	W, 73-63	Las Vegas, Nev.	5,500	5-0
Nov. 28	at Ohio State (Big Ten/ACC Challenge)	W, 66-55	Columbus, Ohio	19,049	6-0
Dec. 1	at Kentucky	W, 86-77	Lexington, Ky.	24,252	7-0
Dec. 4	at Penn	W, 106-71	Philadelphia, Pa.	8,722	8-0
Dec. 16	at Rutgers	W, 93-71	Piscataway, N.J.	8,312	9-0
Dec. 19	Nicholls State	W, 88-78	Chapel Hill	17,706	10-0
Dec. 22	UC Santa Barbara	W, 105-70	Chapel Hill	20,520	11-0
Dec. 27	Nevada	W, 106-70	Chapel Hill	21,750	12-0
Dec. 30	Valparaiso	W, 90-58	Chapel Hill	21,046	13-0
Jan. 2	Kent State	W, 90-61	Chapel Hill	20,356	14-0
Jan. 6	at No. 19/19 Clemson	W, 90-88 (OT)	Clemson, S.C.	10,000	15-0, 1-0
Jan. 9	UNC Asheville	W, 93-81	Chapel Hill	20,326	16-0
Jan. 12	NC State	W, 93-62	Chapel Hill	21,750	17-0, 2-0
Jan. 16	at Georgia Tech	W, 83-82	Atlanta, Ga.	9,191	18-0, 3-0
Jan. 19	Maryland	L, 80-82	Chapel Hill	21,033	18-1, 3-1
Jan. 23	at Miami	W, 98-82	Coral Gables, Fla.	7,000	19-1, 4-1
Jan. 31	Boston College	W, 91-69	Chapel Hill	21,247	20-1, 5-1
Feb. 3	at Florida State	W, 84-73 (OT)	Tallahassee, Fla.	11,066	21-1, 6-1
Feb. 6	No. 2/2 Duke	L, 78-89	Chapel Hill	21,750	21-2, 6-2
Feb. 10	Clemson	W, 103-93 (2OT)	Chapel Hill	20,767	22-2, 7-2
Feb. 12	at Virginia	W, 75-74	Charlottesville, Va	. 13,765	23-2, 8-2
Feb. 16	Virginia Tech	W, 92-53	Chapel Hill	20,890	24-2, 9-2
Feb. 20	at NC State	W, 84-70	Raleigh, N.C.	19,700	25-2, 10-2
Feb. 24	Wake Forest	W, 89-73	Chapel Hill	21,004	26-2, 11-2
Mar. 1	at Boston College	W, 90-80	Chestnut Hill, Mas	s. 8,606	27-2, 12-2
Mar. 4	Florida State	W, 90-77	Chapel Hill	20,520	28-2, 13-2
Mar. 8	at No. 6/5 Duke	W, 76-68	Durham, N.C.	9,314	29-2, 14-2
Mar. 14	vs. Florida State (ACC Tournament)	W, 82-70	Charlotte, N.C.	20,035	30-2
Mar. 15	vs. Virginia Tech (ACC Tournament)	W, 68-66	Charlotte, N.C.	20,035	31-2
Mar. 16	vs. Clemson (ACC Tournament)	W, 86-81	Charlotte, N.C.	20,035	32-2
Mar. 21	vs. Mount St. Mary's (NCAA Tournament)	W, 113-74	Raleigh, N.C.	19,477	33-2
Mar. 23	vs. Arkansas (NCAA Tournament)	W, 108-77	Raleigh, N.C.	19,477	34-2
Mar. 27	vs. No. 21/21 Washington St. (NCAA Tournament)	W, 68-47	Charlotte, N.C.	19,092	35-2
Mar. 29	vs. No. 13/13 Louisville (NCAA Tournament)	W, 83-73	Charlotte, N.C.	19,092	36-2
Apr. 5	vs. No. 4/4 Kansas (NCAA Final Four)	L, 66-84	San Antonio, Texa	s 43,718	36-3



### **Individual Statistics**

			— All F	G —	— 3-Pt.	FG —	— FT	— FT —									
	GP-GS	Min-Avg	M-A	Pct.	M-A	Pct.	M-A	Pct.	OffDefTot.	Avg.	PF-D	Α	то	Bik.	Stl.	Pts.	Avg.
Tyler Hansbrough	39-39	1286-33.0	289-535	54.0	0-7	0.0	304-377	80.6	151-248-399	10.2	93-0	35	83	13	59	882	22.6
Wayne Ellington	39-38	1214-31.1	237-507	46.7	78-195	40.0	95-115	82.6	41-133-174	4.5	62-0	78	66	7	44	647	16.6
Ty Lawson	32-29	810-25.3	140-272	51.5	30-83	36.1	96-115	83.5	15-72-87	2.7	56-0	165	70	1	51	406	12.7
Danny Green	39-1	869-22.3	161-343	46.9	56-150	37.3	69-79	87.3	67-126-193	4.9	91-3	77	74	47	48	447	11.5
Deon Thompson	39-38	836-21.4	142-295	48.1	0-0	—	44-74	59.5	74-113-187	4.8	91-1	41	53	51	27	328	8.4
Marcus Ginyard	39-39	1099-28.2	98-222	44.1	12-30	40.0	63-97	64.9	75-100-175	4.5	79-1	85	62	3	42	271	6.9
Alex Stepheson	37-0	536-14.5	69-128	53.9	0-0	—	21-47	44.7	65-103-168	4.5	75-2	7	35	33	6	159	4.3
Bobby Frasor	12-1	195-16.3	13-38	34.2	9-30	30.0	3-6	50.0	2-20-22	1.8	9-0	25	10	2	12	38	3.2
Quentin Thomas	37-9	588-15.9	43-78	55.1	3-13	23.1	25-32	78.1	6-46-52	1.4	55-2	113	62	5	17	114	3.1
Will Graves	36-0	186-5.2	27-69	39.1	19-43	44.2	7-12	58.3	19-33-52	1.4	18-0	12	11	3	5	80	2.2
Mike Copeland	25-0	102-4.1	12-18	66.7	0-0	—	6-9	66.7	8-13-21	0.8	16-0	3	14	8	0	30	1.2
J.B. Tanner	18-0	29-1.6	5-13	38.5	5-12	41.7	0-0	—	1-1-2	0.1	1-0	0	1	0	1	15	0.8
Surry Wood	17-1	34-2.0	6-11	54.5	0-0	—	2-6	33.3	3-5-8	0.5	3-0	1	3	0	0	14	0.8
Greg Little	10-0	15-1.5	2-11	18.2	1-6	16.7	0-0	—	2-3-5	0.5	3-0	2	1	0	0	5	0.5
Marc Campbell	19-0	35-1.8	3-10	30.0	2-6	33.3	0-0	—	0-3-3	0.2	2-0	7	8	0	3	8	0.4
Patrick Moody	17-0	33-1.9	1-7	14.3	0-0	—	3-6	50.0	6-3-9	0.5	2-0	2	4	0	3	5	0.3
Jack Wooten	18-0	33-1.8	2-7	28.6	1-5	20.0	0-0	—	2-4-6	0.3	2-0	3	0	1	0	5	0.3
Team									68-64-132	3.5	0		3				
Carolina	39	7900	1250-256	4 48.8	216-580	37.2	738-975	75.7	605-1090-1695	43.5	658-9	656	560	174	318	3454	88.6
Opponents	39	7900	1061-249	0 42.6	278-852	32.6	428-641	66.8	446-820-1266	32.5	807	534	628	195	309	2828	72.5

IarHeelBlue.com



## CAROLINABASKETBALL2007-08REVIEW

	PTS	FG	FG%	1st	2nd	3FG	3FG%	FT	FT%	O-D-REB	PF	А	то	в	ST	
Carolina, W	72	24-52	.462	.577	.346	4-13	.308	20-28	.714	6-34-40	20	12	19	3	4	
at Davidson Carolina, W	68 <b>107</b>	26-67 32-63	.388 .508	.382 .469	.394 .548	4-22 10-24	.182 .417	12-15 33-46	.800 .717	8-25-33 18-28-47	24 22	14 <b>21</b>	12 21	4	7 16	
lona	72	25-54	.464	.333	.567	9-23	.391	13-20	.650	4-18-22	33	14	23	2	10	
Carolina, W South Carolina St	110 64	36-67 23-57	.537 .404	.474 .419	.621 .385	9-22 7-11	.409 .636	29-39 11-22	.744 .500	17-25-42 13-18-31	20 31	24 13	18 32	7 7	15 11	
Carolina, W	99	39-55	.709	.680	.733	7-11	.636	14-22	.636	9-15-24	14	12	9	1	7	
vs. ODU	82	31-56	.554	.500	.615	10-23	.435	10-15	.667	15-15-30	18	12	18	3	3	
Carolina, W vs. BYU	73 63	24-59 25-62	.407 .403	.433 .423	.379 .389	2-11 7-23	.182 .304	23-30 6-9	.767 .667	13-26-39 14-29-43	13 24	6 6	10 21	3 2	9 4	
Carolina, W	66	27-71	.380	.324	.441	5-18	.278	7-14	.500	18-40-58	13	13	11	5	2	
at Ohio State Carolina, W	<b>55</b> 86	<b>19-70</b> 26-61	.271 .426	.314 .324	.229 .556	10-33 7-14	.303 .500	7-9 27-34	.778 .794	12-30-42 16-26-42	<b>14</b> 19	9 13	10 13	<b>9</b> 5	7 12	
at Kentucky	77	26-58	.420	.324 .467	.429	7-14	.300	18-22	.818	10-20-42	25	13	13	5	7	
Carolina, Ŵ	106	43-75	.573	.500	.667	2-7	.286	18-26	.692	20-29-49	16	16	19	3	13	
at Penn Carolina, W	71 93	<b>30-63</b> 34-80	.476 .425	.432	.394 .419	3-19 6-15	. <b>158</b> .400	8-15 19-21	<b>.533</b> .905	7-17-24 22-30-52	<b>18</b> 20	14 15	22 12	<b>4</b> 5	<b>10</b> 14	
at Rutgers	71	25-65	.385	.357	.405	4-17	.235	17-26	.654	15-25-40	18	8	20	7	3	
Carolina, W	88	28-58	.483	.517	.448	3-12	.250	29-39	.744	15-22-37	14	16	13	2	6	
Nicholls State Carolina, W	78 105	26-55 44-77	.473 .571	<u>.414</u> .541	<b>.538</b> .600	14-28 3-16	.500 .188	12-14 14-24	.857 .583	7-23-30 21-36-57	27 10	20 25	<b>15</b> 16	<b>0</b> 5	7 12	
UCSB	70	28-78	.359	.419	.319	10-26	.385	4-4	1.000	13-17-30	17	10	17	6	11	
Carolina, W	106	38-71	.535	.450	.645	9-18	.500	21-25	.840	14-31-45	13	23	16	3	12	
Nevada Carolina, W	<b>70</b> 90	29-70 33-65	.414 .508	.533	.400 .486	3-20 9-21	. <b>150</b> .429	<b>9-11</b> 15-20	.818 .750	10-23-33 12-35-47	<b>20</b> 13	<b>8</b> 23	20 11	7 12	<b>10</b> 11	
Valparaiso	58	23-65	.354	.364	.344	9-29	.310	3-10	.300	11-20-31	17	10	15	4	6	
Carolina, W Kent State	90 61	34-65 27-68	.523 .397	.500 .500	.545 .325	5-13 3-18	.385 .167	17-20 4-5	.850 .800	17-23-40 17-13-30	7 18	18 18	16 19	5 6	9 10	
Carolina, W (ot)	90	30-72	.417	.368	.325	6-16	.375	24-30	.800	16-34-50	20	18	19	1	6	
at Clemson	88	34-79	.430	.375	.487	6-24	.250	14-27	.519	17-28-45	23	15	14	11	11	
Carolina, W UNC Asheville	93 81	33-77 33-62	.429 .532	.435 .586	.419 .485	7-19 7-19	.368 .368	20-26 8-15	.769 .533	19-26-45 8-26-34	15 17	20 16	9 18	1 6	11 5	
Carolina, W	93	36-74	.486	.429	.538	6-11	.545	15-18	.833	18-32-50	18	27	12	9	8	
NC State	62	24-65	.369	.176	.581	4-15	.267	10-16	.625	13-21-34	13	18	17	3	8	
Carolina W at Georgia Tech	83 82	30-63 33-73	.476 .452	.559 .513	.379 .382	2-10 8-21	.200 .381	21-26 8-10	.808. .800.	16-24-40 17-21-38	14 18	12 17	15 12	4 5	10 8	
Carolina, L	80	30-79	.380	.351	.405	7-23	.304	13-15	.867	21-25-46	19	16	10	3	3	
Maryland Carolina, W	82 98	30-64 36-75	.469 .480	.486 .415	.444	6-16 <b>4-10</b>	.375 .400	16-20 22-24	.800 .917	11-27-38 20-20-40	16 <b>19</b>	20 13	10 7	5 3	5 8	
at Miami	82	30-61	.492	.500	.484	9-22	.400	13-15	.867	13-19-32	21	17	17	4	4	
Carolina, W	91	35-68	.515	.600	.447	4-16	.250	17-25	.680	13-31-44	17	25	13	3	12	
Boston College Carolina, W (ot)	69 <b>84</b>	25-59 26-61	.424 .426	.429	.419 .417	7-24 5-13	.292	12-19 27-33	.632 .818	6-22-28 18-36-54	21 19	<u>18</u> 9	17 <b>21</b>	4 5	<u>8</u>	
at FSU	73	28-70	.400	.344	.447	6-31	.194	11-15	.733	7-19-26	27	10	10	4	14	
Carolina, L	78 89	28-69 30-66	.406	.485 .421	.333	3-17 13-29	.176	19-30 16-27	.633	20-29-49 11-27-38	26	17	20 15	4 6	3	
Duke Carolina, W (2ot)	103	30-00	.455 .438	.421	.500 .477	8-18	.448 .444	31-36	.593 .861	17-31-48	24 14	16 <b>18</b>	20	7	11 8	
Clemson	93	40-89	.449	.500	.371	12-28	.429	1-7	.143	18-27-45	31	22	22	8	13	
Carolina, W at Virginia	75 74	31-59 28-74	.525 .378	.533 .367	.517 .386	6-16 9-31	.375 .290	7-12 9-11	.583 .818	11-32-43 15-21-36	16 15	12 12	17 7	5 3	2 8	
Carolina, W	92	32-64	.500	.472	.536	6-14	.429	22-29	.759	18-36-54	17	20	19	7	8	
Virginia Tech	53	14-54	.259	.259	.259	4-18	.222	21-28	.750	8-16-24	27	11	21	7	11	
Carolina, W at NC State	84 70	34-64 25-51	.531 .490	.469 .522	.594 .464	3-6 6-19	.500 .316	13-18 14-20	.722 .700	14-21-35 9-19-28	17 15	11 18	11 18	2 4	9 6	
Carolina, W	89	28-50	.560	.593	.522	7-14	.500	26-34	.765	9-29-38	18	17	20	5	11	
Wake Forest	73 90	29-60	.483	.485 .393	.481	7-20 7-16	.350	8-17	.471	8-16-24 12-20-32	<b>24</b> 20	14 14	<b>18</b> 9	<u>5</u> 4	<b>8</b> 8	
Carolina, W at Boston College	90 80	30-59 27-54	.508 .500	.607	.613 .385	9-19	.438 .474	23-26 17-23	.885 .739	12-20-32	20	14	9 11	4 6	8 4	
Carolina, W	90	31-57	.544	.400	.704	6-16	.375	22-29	.759	14-27-41	21	22	14	3	3	
Florida State Carolina, W	77 76	27-63 31-76	.429 .408	.393 .447	. <b>457</b> .368	6-24 5-11	. <b>250</b> .455	<b>17-25</b> 9-12	. <b>680</b> .750	<b>12-14-26</b> 20-33-53	25 13	8 12	8 12	<b>2</b> 15	<u>7</u> 6	
at Duke	68	25-76	.329	.313	.341	10-29	.345	8-9	.889	19-25-44	15	13	13	7	3	
Carolina, W	82	30-57	.526	.467	.593	6-13	.462	16-24	.667	9-21-30	19	19	10	2	3	
FSU (ACC) Carolina, W	70 68	27-55 24-60	.491 .400	<u>.423</u> .419	. <b>552</b> .379	<b>10-21</b> 5-14	.476 .357	6-12 15-19	. <b>500</b> .789	10-20-30 12-31-43	<b>20</b> 19	<u>14</u> 7	16 17	<b>3</b> 6	<b>8</b> 9	
Virginia Tech (ACC)	66	23-58	.397	.400	.391	5-17	.294	15-20	.750	7-26-33	19	11	12	4	12	
Carolina, W	86 81	34-69	.493	.436	.567	4-10	.400	14-24	.583	19-30-49 15-19-34	22	16 14	20	4	9 14	
Clemson (ACC) Carolina, W	81 113	<b>29-69</b> 43-71	.606	.400 .579	. <b>441</b> .636	9-26 7-16	.346 .438	14-26 20-25	<b>.538</b> .800	15-19-34 18-30-48	<b>20</b> 16	14 25	<b>17</b> 9	<u>10</u> 4	<u>14</u> 11	
Mt St Mary's (NCAA)	74	28-65	.431	.486	.367	7-22	.318	11-14	.786	9-13-22	18	16	15	1	7	
Carolina, W Arkansas (NCAA)	108	44-65 28-59	.677 475	.613 357	.735	8-16 5-18	.500 .278	12-17 16-23	.706 .696	11-21-32 14-13-27	18 13	28 11	7 9	5	3 5	
Arkansas (NCAA) Carolina, W	77 68	<b>28-59</b> 25-58	.475 .431	. <b>357</b> .481	. <b>581</b> .387	<b>5-18</b> 5-15	.333	13-19	.684	<b>14-13-27</b> 14-32-46	<b>13</b> 16	<b>11</b> 11	13	<b>3</b> 5	<b>5</b>	
Wash St (NCAA)	47	18-57	.316	.346	.290	2-16	.125	9-15	.600	9-23-32	18	9	10	5	6	
Carolina, W Louisville (NCAA)	83 73	31-58 29-55	.534 .527	.581 .519	.481 .536	3-11 6-19	.273 .316	18-21 9-16	.857 .563	15-18-33 13-14-27	17 19	16 15	14 19	0 5	9 7	
Carolina, L	66	29-55	.358	.290	.417	5-24	.208	13-15	.867	13-20-33	14	7	18	<b>3</b>	7	
Kansas (NCAA)	84	34-64	.531	.545	.516	5-15	.333	11-14	.786	11-31-42	21	17	19	9	10	



()

2008-09 💮 91

TarHeelBlue.com>



#### OPPONENT SUPERI ATIVES

2007-08RE	University of North Carolina University of No	KETBALL
CAROLINA Field Goals	TEAM & OPPONENT SUPERLATIVES High 44 vs. UC Santa Barbara; Arkansas	Low 24 at Davidson; vs. BYU; vs. Virginia Tech, March 1 vs. Kansas
Field Goal Attempts	80 at Rutgers	50 vs. Wake Forest
FG Percentage	.709 vs. Old Dominion, 39x55	.358 vs. Kansas, 24x67
FG Percentage in a Half	.735 (2nd) vs. Arkansas, 25x34	.290 (1st) vs. Kansas, 9x31
3-Point Field Goals	10 vs. Iona	2 vs. BYU; at Penn; at Georgia Tech
3-Point Attempts	24 vs. Iona, vs. Kansas	6 at NC State, Feb. 20
3-Point Percentage Free Throws Made	.636 vs. Old Dominion, 7x11 33 vs. Iona	.176 vs. Duke, 3x17, Feb. 6 7 at Ohio State; at Virginia
Free Throw Attempts	46 vs. lona	12 at Virginia; at Duke March 8
FT Pct. (min. 10 att.)	.917 at Miami, 22x24	.500 at Ohio State, 7x14
Offensive Rebounds	22 at Rutgers	6 at Davidson
Defensive Rebounds	40 at Ohio State	15 vs. Old Dominion
Total Rebounds	58 at Ohio State	24 vs. Old Dominion
Rebound Margin	+30 vs. Virginia Tech (54-24), Feb. 16 28 vs. Arkansas	-9 vs. Kansas (33-42) 7 vs. Virginia Tech, March 15; vs. Kansas
Assists Turnovers	28 vs. Arkansas 21 vs. Iona; at Florida State, Feb. 3	7 vs. virginia Tech, March 15; vs. Kansas 7 at Miami; vs. Arkansas
Blocked Shots	15 at Duke, March 8	0 vs. Louisville
Steals	16 vs. Iona	2 at Ohio State; at Virginia
Points	113 vs. Mount St. Mary's	66 at Ohio State vs. Kansas
Points in a Half Scoring Margin	69, 2nd half and overtime vs. Clemson, Feb. 10 +46 vs. South Carolina State (110-64)	27, 1st half vs. Kansas -18 vs. Kansas (66-84)
OPPONENTS	High	Low
Field Goals Field Goal Attempts	40 by Clemson, Feb. 10 89 by Clemson, Feb. 10	14 by Virginia Tech, Feb. 16 51 at NC State, Feb. 20
Field Goal Attempts FG Percentage	.554 by Old Dominion, 31x56	.259 by Virginia Tech, 14x54
FG Percentage in a Half	.615, 2nd half by Old Dominion, 16x26	.176, 1st half by NC State, 6x34 Jan. 12
3-Point Field Goals	14 by Nicholls	2 by Washington State
3-Point Attempts	33 at Ohio State	11 by South Carolina State
3-Point Percentage	.636 by South Carolina State, 7x11	.125 by Washington State, 2x16
Free Throws Made	21 by Virginia Tech, Feb. 16	1 by Clemson, Feb. 10
Free Throw Attempts FT Pct. (min. 10 att.)	28 by Virginia Tech, Feb. 16 .867 at Miami, 13x15	4 by UC Santa Barbara .300 by Valparaiso, 3x10
Offensive Rebounds	19 at Duke, March 8	4 by Iona
Defensive Rebounds	31 by Kansas	13 by Kent State; by Mount St. Mary's; by Arkansas
Total Rebounds	45 at Clemson, Jan. 6; 45 by Clemson, Feb. 10	22 by Iona
Assists	22 by Clemson, Feb. 10	6 by BYU
Turnovers Blocked Shote	32 by South Carolina State	7 at Virginia
Blocked Shots Steals	11 at Clemson, Jan. 6 14 at Florida State, Feb. 3; by Clemson, March 16	0 by Nicholls 3 by Old Dominion; at Rutgers; at Duke, March 8
Points	93 by Clemson, Feb. 10	47 by Washington State
Points in a Half	54, 1st at Boston College, March 1	13, 1st by NC State, Jan. 12
Points	INDIVIDUAL SUPERLATIVES 39 by Tyler Hansbrough vs. Clemson, Feb. 10	46 by Tyrese Rice at Boston College, March 1
Field Goals	12 by Tyler Hansbrough at Penn; vs. Duke; vs. Louisville	14 by Tyrese Rice at Boston College, March 1
Field Goal Attempts	22 by Wayne Ellington vs. Clemson, Feb. 10	25 by Tyrese Rice at Boston College, March 1
Field Goal Percentage (min. 10 attempts)	.818 (9x11) by Ty Lawson vs. Old Dominion .818 (9x11) by Tyler Hansbrough vs. UC Santa Barbara	.833 (10x12) by Haminn Quaintance, Kent State
3-Point Field Goals	5 by Wayne Ellington vs. Nevada; at Clemson; vs. Clemson	8 by Tyrese Rice at Boston College, March 1
3-Field Goal Attempts	9 by Danny Green at Florida State; vs. Kansas 9 by Wayne Ellington vs. Clemson, Feb. 10; at Virginia; vs. Kan	16 by Jonathan Tavernari, BYU
3-Point Field Goal Percentage (min. 3 made)	.800 (4x5) by Danny Green vs. Valparaiso .800 (4x5) by Will Graves vs. Valparaiso	.800 (4x5) by Gil Verner, Nicholls
Free Throws Made	17 by Tyler Hansbrough vs. Clemson, Feb. 10	10 by Tyrese Rice at Boston College, March 1
Free Throw Attempts	19 by Tyler Hansbrough vs. Clemson, Feb. 10	11 by Malcolm Delaney, Virginia Tech 11 by Tyrese Rice at Boston College, March 1
Free Throw Percentage (min. 5 made)	1.000 (11x11) by Tyler Hansbrough vs. Kent State	1.000 (6x6) by Stephon Curry at Davidson
Offensive Rebounds	7 by Tyler Hansbrough vs. Iona; at Penn; at Duke, March 8; vs. Louisville	7 by Trevor Booker, Clemson, Feb. 10
Defensive Rebounds Total Rebounds	17 by Tyler Hansbrough at Florida State 21 by Tyler Hansbrough at Florida State	14 by Trent Plaisted, BYU 17 by Trent Plaisted, BYU
Assists	10 by Ty Lawson vs. Nevada; at Miami; vs. BC, Jan. 31	11 by Greivis Vasquez, Maryland
Turnovers	6 by Quentin Thomas vs. Duke 6 by Marcus Ginyard vs. Wake Forest	7 by Derrick Davis, South Carolina State 7 by Brandon Johnson, Old Dominion 7 by Earl Clark, Louisville
Blocked Shots	7 by Danny Green at Duke, March 8	7 by Sherron Collins, Kansas 6 by Othello Hunter at Ohio State 6 by Trevor Booker, Clemson, March 16
Steals	5 by Ty Lawson vs. Nevada 5 by Tyler Hansbrough at NC State, Feb. 20	6 by KC Rivers, Clemson, March 16
Minutes Played	47 by Tyler Hansbrough vs. Clemson, Feb. 10 (2 overtimes)	46 by Cliff Hammonds, Clemson, Feb. 10 (2 overtim

92 (2) 2008-09



## CAROLINABASKETBALLHISTORY

### ACC Championships

The Tar Heels went 14-2 in ACC play in 2008, winning their 26th regular-season Atlantic Coast Conference championship. Carolina also won the 2008 ACC Tournament in Charlotte, N.C.

UNC has won 16 regular-season championships outright, shared 10 others and won 17 ACC Tournament titles. Carolina's 26 regularseason titles are eight more than Duke and three more than the other 10 ACC teams combined.

### ACC 50

The Tar Heels placed 12 on the ACC 50th Anniversary Team, more than any other school. Carolina's honorees included Lennie Rosenbluth, Billy Cunningham, Larry Miller, Charles Scott, Bobby Jones, Walter Davis, Phil Ford, James Worthy, Sam Perkins, Michael Jordan, Brad Daugherty and Antawn Jamison.

### **ACC Players of the Year**

Eleven Tar Heels have been named ACC Player of the Year, including Larry Miller, who won the award in 1967 and 1968. Other Tar Heel recipients include Lennie Rosenbluth (1957), Pete Brennan (1958), Lee Shaffer (1960), Billy Cunningham (1965), Mitch Kupchak (1976), Phil Ford (1978), Michael Jordan (1984), Antawn Jamison (1998), Joseph Forte (2001) and Tyler Hansbrough (2008).

### **All-Americas**


Forty-seven Tar Heels have earned All-America honors, including 34 first-team honorees. The most recent first-team selection was Tyler Hansbrough in 2005-06, 2006-07 and 2007-08.

Jack Cobb (1924-26), Phil Ford (1976-78), Mike O'Koren (1978-80), Sam Perkins (1982-84) and Hansbrough (2006-08) earned firstteam All-America honors on three occasions. Ford, O'Koren, Perkins, Hansbrough, NC State's David Thompson and Virginia's Ralph Sampson are the only three-time, first-team All-Americas in ACC history.

Carolina is tied for second in NCAA history with 15 consensus first-team All-Americas. They include George Glamack (1940 and 1941), Lennie Rosenbluth (1957), Larry Miller (1968), Robert McAdoo (1972), Ford (1977 and 1978), James Worthy (1982), Michael Jordan (1983 and 1984), Perkins (1983 and 1984), Kenny Smith (1987), J.R. Reid (1988), Jerry Stackhouse (1995), Antawn Jamison (1998), Joseph Forte (2001) and Hansbrough (2007 and 2008).

### All-ACC

Carolina has placed 67 players on the All-ACC first team, the most in league history. Duke is second with 55. Tyler Hansbrough was a unanimous selection in 2005-06, 2006-07 and



2007-08.

Seven Tar Heels have earned first-team honors three times – Lennie Rosenbluth (1956-58), York Larese (1959-61), Billy Cunningham (1963-65), Charles Scott (1968-70), Phil Ford (1976-78), Sam Perkins (1982-84), Antawn Jamison (1996-98) and Hansbrough (2006-08).

Hansbrough, NC State's David Thompson and Duke's Art Heyman are the only threetime unanimous all-conference choices in ACC history.

### **Draft Day**

Carolina has had 92 players selected in the NBA Draft, including 36 players taken in the first round. The Tar Heels have had 17 players drafted in the first round in the last 20 years, including Lottery pick Brandan Wright in 2007.

In 2005, Marvin Williams (2nd), Raymond Felton (5th), Sean May (13th) and Rashad Mc-Cants (14th) became the first school to have four players taken in the NBA Draft Lottery.


UNC's James Worthy and Brad Daugherty were selected No. 1 overall in the draft. Wor-

thy was selected in 1982 by the Los Angeles Lakers; Daugherty was taken No. 1 by Cleveland in 1986.

Michael Jordan was the third player selected in the 1984 Draft behind Hakeem Olajuwon (Houston) and Sam Bowie (Portland).

### **Final Four**

Carolina has played in 17 Final Fours, tied with UCLA for most in the nation. The Tar Heels played in the Final Four in 1946, 1957,



1967, 1968, 1969, 1972, 1977, 1981, 1982, 1991, 1993, 1995, 1997, 1998, 2000, 2005 and 2008. The Tar Heels won the NCAA title in 1957, 1982, 1993 and 2005.

Rusty Clark (1967-69), Bill Bunting (1967-69) and Ed Cota (1997-98, 2000) are the only Tar Heels to start in three different Final Fours. Carolina holds the NCAA record for most players who have played in a Final Four with 149.

### Final Four MVPs

Sean May had 26 points and 10 rebounds in Carolina's 75-70 win over Illinois in the 2005 NCAA championship game and was named the Most Outstanding Player of the Final Four. May is the third Tar Heel to win that award, along with James Worthy in 1982 and Donald Williams in 1993.

### 500 ACC Wins

The Tar Heels have won 562 regular-season ACC games, more than any other school in league history.



2008 ACC and NCAA East Regional champions

## HISTORY CAROLINA BASKETBALL

### Freshmen

Carolina has had 13 players named to the ACC All-Freshman Team since its inception in 1992-93. Ty Lawson and Brandan Wright made the team in 2006-07, joining Tyler Hansbrough, Marvin Williams, Raymond Felton, Rashad Mc-Cants, Jawad Williams, Joseph Forte, Kris Lang, Ed Cota, Antawn Jamison, Jerry Stackhouse and Rasheed Wallace as All-ACC Freshman selections.

Eight Carolina players have been named ACC Rookie of the Year, including Sam Perkins (1981), Michael Jordan (1982), J.R. Reid (1987), Cota (1997), Forte (2000), Marvin Williams (2005), Hansbrough (2006) and Wright (2007).

Twenty-five Tar Heels have started their first game, the latest being Wayne Ellington and Brandan Wright in 2006-07.

### Hall of Famers

Eight Tar Heel coaches and players are members of the Naismith Basketball Hall of Fame, including 2007 inductee Roy Williams, who joined Larry Brown, coach Ben Carnevale, Billy Cunningham, Robert McAdoo, coach Frank McGuire, coach Dean Smith and James Worthy.

### **National Players of the Year**

Eleven Tar Heels have won National Player of the Year honors, including consensus winners Phil Ford (1978), Michael Jordan (1984), Antawn Jamison (1998) and Tyler Hansbrough (2008). Other winners are Jack Cobb (1926), George Glamack (1940 and 1941), Lennie Rosenbluth (1957), James Worthy (1982), Kenny Smith (1987), Jerry Stackhouse (1995) and Sean May (2005). Jordan, named by eight organizations as a junior, also was The Sporting News' pick as a sophomore in 1983.

Associated Press (since 1961) – Jordan (1984), Jamison (1998), Hansbrough (2008)

**Wooden Award (since 1977)** – Ford (1978), Jordan (1984), Jamison (1998), Hansbrough (2008)

- Naismith Award (since 1969) Jordan (1984), Jamison (1998), Hansbrough (2008)
- **NABC (since 1975)** Ford (1978), Jordan (1984), Jamison (1998), Hansbrough (2008)

**USBWA (since 1959) –** Ford (1978), Jordan (1984), Jamison (1998), Hansbrough (2008)

### **NBA Champions**


Michael Jordan won six NBA championship rings. He is one of 13 former Tar Heels who have gone on to win NBA championship rings as players. Those 13 players have accounted for 29 rings. The rest of the ACC has a combined 21 players winning 35 rings.

### **NBA 50**

In the late 1990s, the NBA selected its All-Time 50 Greatest Players. Former Tar Heels Billy Cunningham, Michael Jordan and James Worthy were named to the team. Carolina, Houston and LSU were the only schools to have three players on the team.

### **NCAA Tournament**


Carolina is second in NCAA history with 40 appearances, 135 games played and 96 wins in the NCAA Tournament. The Tar Heels established an all-time record with 27 consecutive trips to the Tournament from 1975-2001. UNC has the third-best win percentage (.711) in Tournament history.



### Wins

The Tar Heels have won 1,950 basketball games, the second-most in NCAA history. Carolina, Kentucky and Kansas are the only programs in the country with at least 1,900 wins.





### No. 1

Carolina has been ranked No. 1 in the nation in the Associated Press poll in 17 different seasons since the AP began its rankings in 1948-49. Those seasons include 1957, 1958, 1959, 1978, 1982, 1983, 1984, 1986, 1987, 1988, 1993, 1994, 1995, 1998, 2001, 2007 and 2008.

The Tar Heels have been No. 1 on 96 occasions. Carolina is second in weeks ranked No. 1 in the country behind UCLA (128).

Carolina has been ranked in the Top 10 in 573 polls. That is the second-highest figure in NCAA basketball history. Carolina has appeared in the AP poll 742 times, more than any other school in history. Duke is second in ACC history, having been ranked 602 times.

Carolina is the only school in the country with 12 wins over the No. 1 ranked team in the AP poll, including most recently a victory at Duke in 2006.

### No. 1 vs. No. 2


Carolina has played in seven games involving the top two ranked teams in the country in the Associated Press poll and the Tar Heels are 7-0 in those games (4-0 as No. 1 and 3-0 as No. 2).

A list of those games:

March 23, 1957 – No. 1 UNC 54, No. 2 Kansas 53 Dec. 26, 1981 – No. 1 UNC 82, No. 2 Kentucky 69 Jan. 9, 1982 – No. 1 UNC 65, No. 2 Virginia 60 Feb. 4, 1986 – No. 1 UNC 78, No. 2 Ga. Tech 77 Feb. 3, 1994 – No. 2 UNC 89, No. 1 Duke 78 Feb. 5, 1998 – No. 2 UNC 97, No. 1 Duke 73 Apr. 4, 2005 – No. 2 UNC 75, No. 1 Illinois 70

### 1,000-Point Scorers

The Tar Heels have had 60 players reach 1,000 points. That figure is the most in the nation. Lousville is second with 59. Phil Ford (2,290), Tyler Hansbrough (2,168), Sam Perkins (2,145), Lennie Rosenbluth (2,045), Al Wood (2,015) and Charles Scott (2,007) have netted at least 2,000 points.



Two-time All-America George "The Blind Bomber" Glamack once scored 45 points in a game and led Carolina to its first NCAA Tournament appearance in 1941.

**Jan. 27, 1910:** Carolina defeats Virginia Christian, 42-21, in first game.

**Feb. 20, 1915:** Lynchburg YMCA wins 63-20, the most lopsided loss in UNC history (43 points).

**Feb. 28, 1922:** Cartwright Carmichael and Monk McDonald lead UNC to a 40-26 win over Mercer for Southern Conference (SoCon) Tournament title.

**March 4, 1924:** 26-16 win over Alabama wins SoCon title and caps 26-0 season. Helms Foundation later selects Carolina as national champions.

**Feb. 18, 1926:** A 17-8 loss to NC State marks the fewest points in UNC history, but two weeks later, Carolina beats Mississippi State to win the SoCon Tournament.

**Feb. 10, 1941:** Two-time All-America **George Glamack** scores a record 45 points in 76-53 win over Clemson. Later that year, UNC loses to Pittsburgh and Dartmouth in first-ever NCAA Tournament appearance.

**March 21, 1946:** 57-49 win over NYU in Madison Square Garden is Carolina's first in the NCAA Tournament. Five days later, Oklahoma A&M beats UNC, 43-40, in NCAA champion-ship game. **"Hook" Dillon** scores 16 for Tar Heels in title game, but Bob Kurland leads A&M with 23.

**Dec. 3, 1951:** 100-57 win over Furman marks the first of 169 games in which Carolina scores 100 or more points. The Tar Heels are 151-18 in those games.

**Feb. 29, 1952:** Duke's Dick Groat scores 48, Bernie Jernicki grabs 31 rebounds in 94-64 Blue Devil win.

ROLINABASKEI

**Dec. 1, 1952: Frank McGuire** Era begins with 70-50 win over The Citadel. McGuire would post a 164-58 record in nine seasons.

**Dec. 12, 1953:** 82-56 win over South Carolina is UNC's first ACC game and win.

**Feb. 8, 1954:** Virginia's Buzz Wilkinson scores 48 in 83-69 Wahoo win, most points ever vs. UNC in an ACC game.

**March 4, 1954:** UNC loses first-ever ACC Tournament game, 52-51, to eventual champion NC State.

**Dec. 14, 1955:** Lennie Rosenbluth scores 29 as 16th-ranked Carolina beats fifth-ranked Alabama, 99-77, in UNC's first game as ranked team in AP poll.

**Jan. 14, 1956:** Rosenbluth ties UNC record with 45 points in a 103-99 win at Clemson. The Bronx native goes 15 for 23 from the floor and 15 for 24 from the line.

**Feb. 24, 1956:** Rosenbluth has 31 points and 14 boards in 73-65 win over Duke that clinches UNC's first-ever ACC regular-season title. Tar Heels, 11-3 in ACC, get first ACC Tournament win (over Virginia in quarterfinal), but are upset by No. 20 Wake Forest in semifinals.

BALLHISTORY

**Dec. 4, 1956:** Rosenbluth sets UNC scoring record with 47 in season-opening win over Furman. Rosenbluth makes 20 of 37 shots from the floor and adds 17 rebounds.

**Dec. 29, 1956:** Carolina beats Wake Forest, 63-55, to win Dixie Classic for first time, one of four UNC wins that year over the Deacons (by a combined 18 points).

**Jan. 30, 1957:** Tar Heels beat Western Carolina, 77-59, in UNC's first-ever game as No. 1 ranked team in the nation (poll released Jan. 22).

**Feb. 5-9, 1957:** Rosenbluth scores eight of UNC's extra-session points in double-overtime win at Maryland followed by a 75-73 win over Duke as **Tommy Kearns** hits two free throws in the final minute to keep their unbeaten streak alive.

**March 1, 1957:** Rosenbluth scores 40 at Duke to cap perfect 14-0 ACC record. Rosenbluth, the National Player of the Year, sets UNC record averaging 28.0 points for the season.

**March 7-9, 1957:** Carolina wins first ACC Tournament title with wins over Clemson, Wake Forest and South Carolina. Rosenbluth has 45 in

	NCA			ERS IN AL	L-TIME WI	NS	
		(enteri	ing the 20	008-09 sea	ison)		
No.	School	Season	Yrs.	Won	Lost	Tied	Pct.
1.	Kentucky	1903	105	1,966	621	1	76.0
2.	North Carolina	1911	98	1,950	699	0	73.6
3.	Kansas	1899	110	1,943	785	0	71.2
4.	Duke	1906	103	1,846	808	0	69.6
5.	Syracuse	1901	107	1,725	796	0	68.4
6.	Temple	1895	112	1,689	948	0	64.1
7.	St. John's (N.Y.)	1908	101	1,670	850	0	66.3
8.	Penn	1897	108	1,647	931	2	63.9
9.	UCLA	1920	89	1,646	717	0	69.7
10.	Indiana	1901	108	1,635	884	0	64.9

### NCAA DIVISION I LEADERS IN ALL-TIME WINNING PERCENTAGE

(entering the 2008-09 season)									
No.	School	Season	Yrs.	Won	Lost	Tied	Pct.		
1.	Kentucky	1903	105	1,966	621	1	76.0		
2.	North Carolina	1911	98	1,950	699	0	73.6		
3.	UNLV	1959	50	1,037	418	0	71.3		
4.	Kansas	1899	110	1,943	785	0	71.2		
5.	UCLA	1920	89	1,646	717	0	69.7		
6.	Duke	1906	103	1,846	808	0	69.6		
7.	Syracuse	1901	107	1,725	796	0	68.4		
8.	Western Ky.	1915	89	1,577	771	0	67.2		
9.	St. John's (N.Y.)	1908	101	1,670	850	0	66.3		
10.	Utah	1909	100	1,613	848	0	65.5		
(sou	rce: NCAA)								

## HISTORY CAROLINA BASKETBALL

1990-91

1991-92

1992-93

1993-94

1994-95

1995-96

1996-97

1997-98

1998-99

1999-00

2000-01

2003-04

2004-05

2005-06

2006-07

2007-08

4th

4th

1st

4th

4th

1st

6th

18th

2nd

10th

4th

1st

13th

Not Ranked

25th

18th

CAROLINA'S FINAL NATIONAL POLL RANKINGS							
	Media Poll	Coaches Poll					
Year	(Started 1949)	(Started 1951)					
1955-56	13th	11th					
1956-57	1st	1st					
1957-58	13th	12th					
1958-59	9th	6th					
1959-60	Not Ranked	14th					
1960-61	5th	6th					
1966-67	4th	3rd					
1967-68	4th	4th					
1968-69	4th	2nd					
1970-71	13th	13th					
1971-72	2nd	2nd					
1972-73	11th	12th					
1973-74	12th	8th					
1974-75	9th	10th					
1975-76	8th	6th					
1976-77	5th	3rd					
1977-78	16th	10th					
1978-79	9th	3rd					
1979-80	15th	15th					
1980-81	6th	6th					
1981-82	1st	1st					
1982-83	8th	8th					
1983-84	1st	1st					
1984-85	7th	7th					
1985-86	8th	8th					
1986-87	2nd	3rd					
1987-88	7th	8th					
1988-89	5th	4th					
-							

first round over Tigers and hits three-point play to beat Deacs in semifinals. The 45 points stand today as the ACC Tournament single-game record.

**March 22, 1957:** Pete Brennan sends national semifinal vs. Michigan State into second overtime with four seconds left and UNC wins, 74-70 in triple overtime. Rosenbluth (31) and Bob Cunningham (19) lead the Tar Heels.

**March 23, 1957:** No. 1 Carolina beats No. 2 Kansas, 54-53, in another triple overtime classic. Kearns jumps center against 7-0 All-America center Wilt Chamberlain. Rosenbluth scores 20, but fouls out in regulation. UNC center **Joe Quigg** hits the winning free throws with six seconds left in the third OT and Carolina caps perfect 32-0 season as national champions.

**Dec. 21, 1957:** Jerry West leads eighthranked West Virginia to 75-64 win over No. 1 Carolina in the finals of the Kentucky Invitational, ending UNC's 37-game win streak.

**Jan. 14, 1959:** Third-ranked UNC beats No. 1 NC State, 72-68, the first of an NCAA record 11 wins over No. 1 ranked teams.

**Dec. 29, 1959:** York Larese sets ACC record in 75-53 win over Duke by making 21 free throw attempts.


**Dec. 2, 1961:** Bryan McSweeney and Jim Hudock each score 20 and Larry Brown has 12 points and eight rebounds as Carolina beats Virginia, 80-46, in **Dean Smith's** first game as head coach.

**Dec. 17, 1962:** Yogi Poteet scores 17 and **Billy Cunningham** grabs 17 rebounds in Dean Smith's first of 13 wins against Kentucky

> (against only three losses), a 68-66 victory in Lexington.

**Jan. 13, 1964:** Cunningham scores 40 and has 28 rebounds in 97-88 win over Maryland, one of the Kangaroo Kid's 40 consecutive double-doubles.

**Dec. 7, 1964:** Bob Lewis and Cunningham score 23 and 22 points, respectively, and Carolina beats 11th-ranked Kentucky, 82-67, in Charlotte, Dean Smith's first win over a ranked opponent.



Jan. 13, 1964: Billy Cunningham has 40 points and 28 rebounds against Maryland, one of his 40 consecutive double-doubles.

**Dec. 4, 1965:** UNC beats William and Mary, 82-68, in the first game played at Carmichael Auditorium.

**Dec. 16, 1965:** Lewis scores a UNC-record 49 points in 115-80 win over Florida State, a mark that stands today. Lewis goes 18 of 25 from the floor and 13 of 16 from the line and adds seven boards and five assists. He averages 27.4 points that year, second-best ever by a Tar Heel.

**March 4, 1966:** Mike Lewis hits a free throw to break a 20-all tie and give second-ranked Duke a 21-20 win in the ACC semifinals. **John Yokley** and Duke's Steve Vacendak share game-scoring honors with six points. Only a combined 36 field goal attempts are taken in a classic delay game. The Blue Devils led 7-5 at halftime.

**March 11, 1967:** Carolina had won the ACC regular-season title for the first time under Dean Smith, then beat Duke for the third time, 82-73, to win Smith's first ACC Tournament crown. MVP Larry Miller had 32 points and Lewis added 26.

**March 17, 1967:** Fourth-ranked Carolina beats No. 5 Princeton for Dean Smith's first NCAA Tournament win. Lewis earns regional MVP honors as UNC beats Boston College the next day to advance to the Final Four, where they lose to Dayton in the national semifinal.



4th

12th

1st

9th

3rd

24th

4th

3rd

18th

11th

10th

22nd


1st

14th

3rd

tied 5th

March 23, 1957: Fans celebrate on Franklin Street in Chapel Hill after Carolina wins its first NCAA title.



March 15, 1969: Charles Scott hits a gamewinning jump shot to beat Davidson and send Carolina to a third consecutive Final Four



Feb. 25, 1978: Phil Ford races off the court in celebration of his career-high 34 points in his final home game, an 87-83 win that clinched a third consecutive ACC regular-season title for Carolina.

## INABASKETBALLHISTORY

Feb. 21, 1968: Rusty Clark sets UNC record with 30 rebounds in 83-60 win over Maryland.

March 2, 1968: Thirdranked UNC had already clinched its second straight ACC regular-season title, but lose in triple overtime at 10th-ranked Duke, 87-86. Miller plays all 55 minutes and has 15 points and 15 rebounds.

March 9, 1968: Miller (21 points) earns his second ACC Tournament MVP in a row as Carolina beats NC State, 87-50, still the largest margin in ACC championship game history.

### March 15-16, 1968:

Fourth-ranked Tar Heels beat No. 3 St. Bonaventure and No. 8 Davidson behind regional MVP Clark to advance to Final Four. Clark has 22 points and 17 rebounds in regional final. Tar Heels beat Ohio State in Final Four, but fall to Lew Alcindor and UCLA, 78-55, for national title in Los Angeles Sports Arena.

Feb. 26, 1969: Bill Bunting leads balanced effort with 14 points as Tar

Heels beat South Carolina in Columbia to wrap up third straight ACC regular-season title.

March 8, 1969: Charles Scott scores 40 points, 29 in the second half, as Carolina beats Duke, 85-74 in ACC title game. Duke leads by nine at the half, but Scott sets ACC championship game scoring record and wins MVP honors.

March 15, 1969: Scott hits the gamewinning jumper at the buzzer to beat Lefty Driesell's Davidson Wildcats, 87-85, to win NCAA East Regional and advance to third consecutive Final Four. Carolina loses to Purdue behind Rick Mount's 36 points.

Jan. 17, 1970: Scott scores 43 in 91-90 loss to Wake Forest. Later that year, the ACC's leading scorer and co-Male Athlete of the Year scores 41 points in ACC Tournament loss to Virginia. Scott averages 27.1 points, the thirdhighest mark by a Tar Heel.

### FOUR-YEAR STARTERS (since 1972-73)

Player	Seasons
Walter Davis	1974-77
Phil Ford	1975-78
Mike O'Koren	1977-80
Sam Perkins	1981-84
Brad Daugherty	1983-86
Kenny Smith	1984-87
Jeff Lebo	1986-89
Ademola Okulaja	1996-99
Jason Capel	1999-2002
Kris Lang	1999-2002

FII	RST	-G	AM	IE S	<b>БТА</b>	RTE	R	S
	(	sin	ICe	19	72-	73)		
			-			- /		

The following Carolina players started

their first game as freshmen:						
Name Season						
Phil Ford	1974-75					
Mike O'Koren	1976-77					
James Worthy	1979-80					
Michael Jordan	1981-82					
Kenny Smith	1983-84					
J.R. Reid	1986-87					
Pete Chilcutt	1987-88					
Rick Fox	1987-88					
Vince Carter	1995-96					
Antawn Jamison	1995-96					
Ed Cota	1996-97					
Brendan Haywood	1997-98					
Jason Capel	1998-99					
Kris Lang	1998-99					
Joseph Forte	1999-00					
Adam Boone	2000-01					
Jawad Williams	2001-02					
Raymond Felton	2002-03					
Sean May	2002-03					
Rashad McCants	2002-03					
Quentin Thomas	2004-05					
Bobby Frasor	2005-06					
Marcus Ginyard	2005-06					
Tyler Hansbrough	2005-06					
Wayne Ellington	2006-07					
Brandan Wright	2006-07					

March 13, 1971: South Carolina beats UNC, 52-51, on a Tom Owens lay-up at the buzzer in the ACC championship game. Owens' basket followed a jump ball with just three seconds to play. Lee Dedmon shared MVP honors as a member of the second-place team.

CAROLINA BASKETBALL TIMELINE

March 27, 1971: Bill Chamberlain scores 34 points and has 10 rebounds as UNC beats Georgia Tech, 84-66, to win the NIT. The Tar Heels also beat Julius Erving and Massachusetts in the first round, Providence and Duke (in the semifinal), all in Madison Square Garden.

Jan. 29, 1972: A 92-72 win over Maryland is Carolina's 1,000th victory. The Terps won the rematch in overtime, but Carolina won the rubber match, 73-59, to win the ACC Tournament. MVP Robert McAdoo averaged 15 points in the Tournament and Dennis Wuycik scored 24 in the championship game.

March 18, 1972: Second-ranked Carolina beats No. 3 Penn, 73-59, to ad-

vance to the Final Four. Wuycik (18), McAdoo (17) and George Karl (16) lead Carolina past the Quakers. McAdoo has 24 points and 15 rebounds in Final Four loss to Florida State, but fouled out with 13 minutes to play. McAdoo declares for the NBA after his junior year, his only year as a Tar Heel, and was selected No. 1 in the NBA Draft.

Jan. 19, 1974: All-America Bobby Jones steals the ball and drives the length of the floor for a game-winning lay-up as time expires in 73-71 win at Duke.

March 2, 1974: Freshman Walter Davis banks in a 35-footer at the buzzer to send the game to overtime, where the Tar Heels beat Duke, 96-92. Carolina trails the Blue Devils by eight points with 17 seconds to play in regulation, but UNC rallies behind Jones, who had four points and a steal.

## HISTORYCAROLINABASKETBALL

MILESTONE WINS IN CAROLINA BASKETBALL HISTORY						
Victory No.	Score	Opponent				
1	42-21	Virginia Christian, Jan. 27, 1911				
100	29-23	at Duke, March 7, 1922				
200	45-14	Salisbury YMCA, Dec. 10, 1927				
300	24-23	at Virginia, Jan. 29, 1934				
400	42-38	at Asheboro McCrary Eagles, Dec. 30, 1939				
500	55-28	NC State in Southern Conf. Tournament, Feb. 22,1945				
600	64-42	South Carolina, Jan. 18, 1950				
700	63-55	Wake Forest in Dixie Classic, Dec. 29, 1956				
800	100-71	Virginia at Greensboro, N.C., Jan. 13, 1962				
900	82-54	Georgia Tech at Charlotte, N.C., Jan. 27, 1968				
1,000	92-72	Maryland, Jan. 29, 1972				
1,100	79-74	Georgia Tech at Charlotte, N.C., Feb. 6, 1976				
1,200	73-70 (OT)	Rutgers at Madison Square Garden, Feb. 14,1980				
1,300	64-51	St. John's at Madison Square Garden, Dec. 29, 1983				
1,400	96-80	Clemson, Feb. 21, 1987				
1,500	92-70	N.C. State, Feb. 7, 1991				
1,600	90-67	Pittsburgh, Nov. 29, 1994				
1,700	60-45	Virginia, Feb. 11, 1998				
1,800	68-65	Connecticut, Jan. 18, 2003				
<u>1,900</u>	77-61	Georgia Tech, Jan. 20, 2007				
1st ACC Win	82-56	South Carolina, Dec. 12, 1953				
1st ACC Tournament Win	81-77	Virginia at Raleigh, N.C., March 1, 1956				
1st Win in ACC Final	95-75	South Carolina at Raleigh, N.C., March 9, 1957				
1st NCAA Tournament Win	57-49	NYU at Madison Square Garden, March 21, 1946				
1st NCAA championship	54-53 (3 OT)	Kansas at Kansas City, Mo., March 23, 1957				
1st win under Dean Smith	80-46	Virginia, Dec. 2, 1961				
1st NCAA championship	54-53 (3 OT)	Kansas at Kansas City, Mo., March 23, 1957				
1st Final Four under Dean Smith	96-80	Boston College at College Park, Md., March 18, 1967				
1st NCAA championship	63-62	Georgetown at New Orleans, March 29, 1982				
under Dean Smith						
Last win in Carmichael Auditorium	90-79	NC State, Jan. 4, 1986				
1st win in Smith Center	95-92	Duke, Jan. 18, 1986				
2nd NCAA championship	77-71	Michigan at New Orleans, April 5, 1993				
under Dean Smith						
877th win under Dean Smith	73-56	Colorado at Winston-Salem, N.C., March 15, 1997				
1st win under Bill Guthridge	84-56	Middle Tennessee State, Nov. 14, 1997				
500th ACC win	61-60	Florida State, Feb. 8, 2003				
1st win under Roy Williams	90-64	Old Dominion, Nov. 22, 2003				
1st Final Four under Roy Williams	88-82	Wisconsin at Syracuse, N.Y., March 27, 2005				
1st NCAA championship	75-70	Illinois at St. Louis, Mo., April 4, 2005				
under Roy Williams						
17th ACC Tournament title	86-81	Clemson at Charlotte, N.C., March 16, 2008				
17th Final Four	83-73	Louisville at Charlotte, N.C., March 29, 2008				

**March 6-8, 1975:** Phil Ford becomes first freshman to win ACC Tournament MVP honors after leading Carolina to the title with 70-66 victory over defending NCAA champion NC State and David Thompson. Tar Heels beat Wake Forest, 101-100, in overtime in the quarterfinal after trailing by eight points with 50 seconds to play. **Brad Hoffman** sends the game into overtime with a 12-foot jumper with two seconds to play. Ford scores 29 and UNC needs overtime again to knock out Clemson in semifinals, then scores 24 in championship game win over Norm Sloan's Wolfpack.

**Feb. 14, 1976:** Mitch Kupchak has 35 points and 21 rebounds and Davis has 26 points, 11 boards and six steals as Carolina works four overtimes to beat Tulane, 113-106, in the Louisiana Superdome. It is the longest game in Carolina history.

**March 8, 1976:** Wally Walker scores 21 points to lead sixth-seeded Virginia to 67-62 win over regular-season champion UNC in ACC championship game.

**March 5, 1977:** Ford scores 26 and freshman **Mike O'Koren** adds 21 as Carolina returns the favor from a year before, beating Virginia, 75-69, in the ACC final. Tournament MVP **John Kuester** handles the ball after Ford fouls out with 5:45 to play and goes 6 for 6 from the line. Ford scores 19 of his 26 in the first half. **Bruce Buckley** gives UNC the lead for good, breaking a 67-all tie.

**March 17, 1977:** Ford hyper-extends his right elbow, but scores 29 points, including the winning free throw with two seconds left in 79-77 win over Notre Dame (on St. Patrick's Day) in the NCAA East Regional semifinal.

**March 19, 1977:** Davis, playing with a broken finger on his shooting hand, scores 21 points as fifth-ranked UNC beats No. 13 Kentucky, 79-72, to reach the Final Four.

**March 26, 1977:** O'Koren scores 31 as Tar Heels edge No. 4 UNLV, 84-83, in national semifinal. Carolina loses a second-half lead and the championship two days later to Al McGuire's Marquette Warriors, 67-59. **Jan. 7, 1978:** The Tar Heels set an NCAA field goal percentage record by making 16 of 17 shots from the floor in the second half. Carolina shoots 94.1 percent in second half of 76-61 victory over Virginia.

**Feb. 25, 1978:** Ford scores a career-high 34 points on 13 of 19 shooting from the floor in his final game at Carmichael Auditorium, an 87-83 win over Duke. Ford clinches third straight ACC regular-season title with two free throws with six seconds left.

**Dec. 16, 1978:** O'Koren's 18 points and six assists out-duels "Magic" Johnson's 18 points, six assists and eight turnovers in UNC's 70-69 win over No. 3 Michigan State. The Spartans went on to win the 1979 NCAA title.

**Jan. 17, 1979:** Dudley Bradley steals the ball from Clyde Austin and dunks home the game-winner with seconds to play in a 70-69 win over NC State in a game that stuns the Reynolds Coliseum crowd. Carolina led 40-19, but the Pack came back to take the lead before Bradley's heroics.

**Feb. 24, 1979:** Carolina holds the ball in the first half and fails to score as Duke leads, 7-0, at intermission. The Tar Heels wait 12:25 into the game before attempting a shot. Both teams score 40 in the second half and Duke wins, 47-40, in one of the most famous delay games ever played.

**March 3, 1979:** One week after the 47-40 game in Durham, No. 7 Carolina beats No. 5 Duke, 71-63, in ACC Tournament final. Bradley, the MVP, had 16 points, seven steals and four assists and O'Koren led with 18 points.

**March 11, 1979:** ACC champion Tar Heels, ranked No. 3 in the nation, are upset by Penn, 72-71, in Raleigh in the NCAA Tournament. Quaker forward Tony Price scores 25. Duke loses to St. John's the same day in what was dubbed "Black Sunday."

**Jan. 12, 1980:** Al Wood scores 20 and **Dave Colescott** adds 18 as 15th-ranked Tar Heels knock off No. 1 Duke at Cameron.

**Feb. 28, 1981:** Duke's Gene Banks hit a turnaround baseline jumper to beat Carolina, 66-65, in overtime. Banks scored 25 points. Freshman **Sam Perkins** led UNC with 24.

**March 7, 1981:** Carolina overcomes a 36-32 halftime deficit by shooting 63 percent in the second half and beats Maryland, 61-60, in the ACC championship game. **James Worthy** leads with 19. **Jimmy Black's** steal and lay-up

give Carolina the lead for good. Perkins scores 22 in quarterfinal vs. NC State and 18 in semifinal vs. Wake Forest and becomes the second freshman to earn ACC Tournament MVP honors.

**March 28, 1981:** Senior forward Wood, who was the West Regional MVP after a 21-point, 17-rebound effort in Final 8 win over Kansas State, torches Virginia for 39 points in the Final Four. Wood sets a national semifinal scoring record by making 14 of 19 from the floor and 11 of 13 from the line. Perkins holds National Player of the Year Ralph Sampson to three field goals and 11 points.

**March 30, 1981:** Isiah Thomas has 23 points, five assists and four steals to lead Indiana past UNC, 63-50, in the NCAA championship game in Philadelphia. Wood leads Carolina with 18 points. The game tips off less than eight hours after an assassination attempt on President Ronald Reagan. The game is almost postponed due to the events in Washington, D.C.

**Nov. 28, 1981:** Michael Jordan scores 12 points in his debut with the top-ranked Tar Heels, a 74-67 win over Kansas.

**Dec. 26, 1981:** Worthy (26), Perkins (21) and Jordan (19) combine for 66 points as No. 1 Carolina beats No. 2 Kentucky, 82-69, in the N.J. Meadowlands. It's the first and only time the two schools that rank 1-2 in all-time victories will play as the top two ranked teams in the AP poll.

**Jan. 9, 1982:** In another 1 vs. 2 match-up, top-rated Carolina edges Virginia, 65-60, despite Sampson's 30 points and 19 rebounds. Worthy and Jordan combine for 33 points.

**March 7, 1982:** Leading 44-43 with 7:34 to play, Carolina spreads the floor and beats the Cavaliers, 47-45, for the ACC championship. **Matt Doherty** makes three of four free throws in the final 28 seconds to secure the win and the ACC title. Virginia shoots 67 percent from the floor, but only gets 33 field goal attempts. Worthy leads UNC with 16 points.

**March 27, 1982:** Perkins scores 25 points and grabs 10 rebounds and Jordan drops in 18 as UNC beats Houston, 68-63, in the Final Four semifinal in New Orleans. The Tar Heels shoot 59 percent from the floor.

**March 29, 1982:** Final Four MVP Worthy scores a game-high 28 points and Michael Jordan hits the game-winning shot from the left wing with 17 seconds to play as Carolina beats Georgetown, 63-62, in one of the Final Four's greatest championship games ever played. Wor-

# TAR HEENCAA CHAMPIONSHIPSPlayer/CoachSchoolTitlesUCLA11Kentucky7Indiana5North Carolina4Kansas3

Duke

Cincinnati Connecticut

Louisville

NC State

lorida

Michigan Sta

<u>Oklahoma S</u> San Franciso

Allen Dean Steele/Daily Tar Hee

	7	Phil Ford
	5	Bill Guthr
lina	4	Mitch Kup
	3	Tommy L
	3	Dean Sm
	2	Al Wood
	2	Michael J
	2	Sam Perk
ate	2	J.R. Reid
	2	Henrik Ro
tate	2	Vince Ca
со	2	Larry Bro
	2	Larry Bro
		Roy Willia

TAR HEELS IN THE OLYMPIC	GAMES
Player/Coach	Team
Larry Brown	1964
Charles Scott	1968
Bobby Jones	1972
Walter Davis	1976
Phil Ford	1976
Bill Guthridge (Assistant Coach)	1976
Mitch Kupchak	1976
Tommy LaGarde	1976
Dean Smith (Head Coach)	1976
Al Wood	1980
Michael Jordan	1984, 1992
Sam Perkins	1984
J.R. Reid	1988
Henrik Rodl (Germany)	1992
Vince Carter	2000
Larry Brown (Assistant Coach)	2000
Larry Brown (Head Coach)	2004
Roy Williams (Assistant Coach)	2004
Note: With the exception of Rodl, all o	ther UNC
players and coaches have represented	the United
States.	



CAROLINABASKETBALLHISTORY

March 29, 1982: Freshman Michael Jordan hit the game-winning jump shot to lift the Tar Heels to a 63-62 win over Georgetown in the 1982 NCAA championship game in New Orleans.

thy makes 13 of 17 shots from the floor and has three steals, including one at the end of the game that seals the victory. Jordan scores 16, and Georgetown's freshman center Patrick Ewing has 23 points and 11 rebounds. The win gives Dean Smith his first of two NCAA championships. The Tar Heels trail, 32-31, at halftime, but shoot 61 percent in the second half (11 of 18).

**Nov. 30, 1982:** Defending NCAA champs drop their first two games against St. John's and Missouri but avoid an 0-3 start when Jordan comes up with a steal and a spinning, 24-foot jumper at the buzzer to send the Tulane game into overtime. Tar Heels prevail, 70-68 in triple OT.

**Jan. 15, 1983:** Perkins scores 36 in Charlottesville and Tar Heels knock off second-ranked Virginia, 101-95. **Feb. 10, 1983:** Top-ranked Carolina trails No. 3 Virginia by 16 points in the second half and by 10 with 4:12 to play, but pulls out an improbable 64-63 win, one of the most memorable ever in Carmichael Auditorium. Jordan's offensive rebound basket pulls the Tar Heels to within a point, then Jordan strips Rick Carlisle of the ball and slams home the go-ahead basket.

**Dec. 3, 1983:** Second-ranked Carolina wins at Stanford, 88-75, to give Dean Smith his 500th victory.

**Feb. 12, 1984:** Joe Klein scores 20 as Eddie Sutton's Arkansas Razorbacks upset No. 1 Carolina, 66-65, in Pine Bluff, Ark. Jordan scores 21 in defeat.

## HISTORY CAROLINA BASKETBALL

**March 3, 1984:** Playing his final home game, Doherty hits a runner in the lane that ties the game at the end of regulation and the Tar Heels beat Duke in two overtimes, 96-83, to preserve a perfect 14-0 mark in the ACC. Jordan and Perkins, also playing in their Carmichael finales, score 25 apiece and **Steve Hale** has 13 assists.

**March 22, 1984:** Freshman guard Steve Alford scores 27 points to lead unranked Indiana to a 72-68 win over No. 1 Carolina in the NCAA second round in Atlanta. Perkins scores 26 in his final game as a Tar Heel and finishes his career first at UNC in rebounding and second in scoring. Jordan battles foul trouble and an injured finger, scoring 13 points in just 26 minutes before fouling out. The Hoosiers shoot 69 percent (11 for 16) in the second half and 65 percent for the game.

**Dec. 27, 1985:** Ranzino Smith and Kevin Madden both score 17 points to lead nine players in double figures as Carolina scores a school-record 129 points in 129-45 win over Manahattan in Miami.

**Jan. 4, 1986:** Brad Daugherty scores 28 points in 90-79 win over NC State in the final regular-season game played in Carmichael Auditorium. The Tar Heels conclude play there with a 169-20 record.

**Jan. 18, 1986:** Hale scores 28 and Daugherty adds 23 and 11 rebounds as No. 1 Carolina beats No. 3 Duke, 95-92, in first game played in the Smith Center.

**Feb. 4, 1986:** Daugherty's 22 points and Joe Wolf's 14 points and 13 rebounds lead No. 1 UNC past No. 2 Georgia Tech, 78-77, in overtime in Atlanta.

**Feb. 20, 1986:** Len Bias scores 35 points to lead Maryland to a 77-72 overtime win, UNC's first defeat in the Smith Center.

**March 7, 1987:** Joe Wolf scores 27 and Jeff Lebo nets 22 in 84-82, double-overtime win over Virginia in the ACC semifinals. The next day, sixth-seeded NC State goes 14 for 14 from the line and beats the top-seeded Tar Heels, 67-66, for the ACC title.

**March 21, 1987:** No. 2 ranked Carolina is upset by No. 10 Syracuse, 79-75, in the NCAA East Regional final. Rony Seikaly leads the Orange with 26 points. **Kenny Smith** has 25 points and seven assists in his final game as a Tar Heel.



**Nov. 21, 1987:** In a rematch of the previous year's regional final, Carolina beats No. 1



Feb. 2, 1992: Derrick Phelps grabs a school-record nine steals vs. Georgia Tech.

ranked Syracuse, 96-93, in overtime in the Hall of Fame Classic. Playing without a suspended **J.R. Reid**, the Tar Heels rally from an 11-point halftime deficit. Ranzino Smith (21), Lebo (20) and freshmen **Rick Fox** (15) and **Pete Chilcutt** (14) lead UNC.

**March 19, 1988:** Carolina shoots a schoolrecord 79.0 percent from the floor (49 of 62) in 123-97 rout over Loyola Marymount in NCAA Tournament second round. Ranzino Smith makes 11 of 14 shots en route to 27 points. UNC has 36 assists on 49 baskets. Carolina has 26 turnovers, 20 more than Loyola, and wins by 26.

**Nov. 18, 1988:** Lebo sets school record with 17 assists in 111-84 win over Chattanooga in Preseason NIT.

**Jan. 18, 1989:** Playing without Lebo, who was injured in 106-83 loss at Virginia the previous game, UNC beats No. 1 and unbeaten Duke, 91-71, in Durham. **Scott Williams** scores 22 to lead the Tar Heels.

**March 12, 1989:** Steve Bucknall's threepoint play with 1:46 left breaks a 66-all tie and Tournament MVP Reid leads with 14 points as UNC beats Duke, 77-74, in Atlanta to win Carolina's first ACC championship in seven years. The game is one of the most intense in ACC history. Carolina commits 26 turnovers, but holds Duke to 39 percent shooting, including 3 of 23 from three-point range. **Nov. 24, 1989:** King Rice's bank shot at the buzzer beats James Madison, 80-79, in the first round of the Maui Invitational. Carolina rallies from a 79-70 deficit with less than a minute to play.

**Dec. 27, 1989:** Rice (22) and Fox (20) lead seven Tar Heels in double figures as UNC beats Kentucky, 121-110, in Louisville.

**March 17, 1990:** Fox banks in the gamewinner as time expires and eighth-seeded Carolina beats No. 1 ranked and top-seed Oklahoma, 79-77, in the NCAA second round.

**Jan. 9, 1991:** Hubert Davis scores 25 in a 105-73 win over Maryland, Dean Smith's 700th win. He is the first ACC coach to win 700 games.

**Feb. 7, 1991:** Carolina beats NC State, 92-70, in Chapel Hill. The night before, the same teams play in Raleigh, a 97-91 Wolfpack win. The Feb. 7 game, which is also Carolina's 1500th victory, is re-scheduled from Jan. 15, 1991, because of the outbreak of the Gulf War.

**March 10, 1991:** Tournament MVP Fox scores 25, Davis adds 17 and Rice has seven assists and no turnovers as Carolina routs Duke, 96-74, in ACC championship game. Duke had won both regular-season games.

**March 24, 1991:** NCAA East Regional MVP Fox and Davis each score 19 points as Carolina holds off Mark Macon and Temple, 75-72, to advance to the Final Four for the first time since 1982. Macon scores 31 and narrowly misses a long three-pointer at the buzzer that would have sent the game to overtime.


**March 30, 1991:** Davis leads all scorers with 25 points, but Carolina shoots 38 percent for the game (3 of 18 from three-point range) and falls to Kansas, 79-73, in Indianapolis in the Final Four. The Jayhawks are coached by former UNC assistant **Roy Williams**.

**Feb. 2, 1992:** Derrick Phelps sets UNC record for steals with nine in 86-76 win at Georgia Tech.

**Feb. 5, 1992:** In a game most remembered for blood streaming down the back of **Eric Montross'** head, UNC beats defending NCAA champion and No. 1 Duke, 75-73, causing the students to rush the floor for the first time ever at the Smith Center.

**Feb. 8, 1992:** Carolina trails Wake Forest by 22 points but rallies for an 80-78 win on **Brian Reese's** buzzer-beating jumper. The Deacons led by 11 with 6:17 to play, before a 10-0 run by





Jan. 27, 1993: George Lynch dunks to give UNC the lead in a 19-point, second-half comeback win over Florida State.

UNC. Davis led the Tar Heels with 30.

**Dec. 29, 1992:** Jalen Rose's offensive rebound basket at the buzzer gives No. 6 Michigan a 79-78 win over No. 5 Carolina in the semifinals of the Rainbow Classic in Honolulu. The teams would meet again later that season.

**Jan. 27, 1993:** Florida State leads by 17 at halftime and 73-54 with less than nine minutes to play. Carolina reels off 15 straight points, however, and takes the lead for good on a **George Lynch** steal and dunk with just under two minutes to play. **Donald Williams** seals the win at the free throw line as UNC outscores the Seminoles, 28-4, over the last nine minutes.

**March 28, 1993:** Cincinnati's Nick Van Exel scores 21 first-half points and the Bearcats lead Carolina by as many as 15 in the first half. Then **Derrick Phelps** clamps down on Van Exel and East Regional MVP Lynch scores 21 and grabs 14 rebounds in 75-68 overtime win to send Carolina to the Final Four. Lynch had 22 against Arkansas in the regional semifinal. Williams had 22 and 20 in the two regional games.

**April 5, 1993:** Final Four MVP Williams score 25 points for the second Final Four game in a row, Montross scores 16 and Lynch posts his fourth straight double-double as Carolina avenges earlier loss to Michigan with 77-71 victory. The win gives Dean Smith his second NCAA championship. Williams hits 5 of 7 three-pointers in both Final Four games, including a 78-68 win over Roy Williams-led Kansas in the semifinal.

**Feb. 3, 1994:** Carolina prevails, 89-78, in the first-ever meeting against Duke in which the schools are ranked 1-2 in the country. Second-ranked Tar Heels get 18 points, six assists and no turnovers from Phelps.

**March 12, 1994:** ACC Tournament classic as UNC erases five-point deficit late in regulation and beats Wake Forest, 86-84 in overtime. **Dante Calabria** send the game to overtime and **Jerry Stackhouse** wins it. It is Dean Smith's 800th win.

**March 20, 1994:** No. 1 Carolina is knocked out of the NCAA Tournament in the second round, 75-72, by Boston College.

**Feb. 2, 1995:** Stackhouse (25), **Rasheed Wallace** (25) and Williams (24) combined for 74 points as Carolina beats Duke, 102-100, in double overtime. Blue Devil guard Jeff Capel sends the game into second overtime with a half-court three-pointer, but a **Jeff McInnis** steal and basket provides the winning margin for UNC.

**March 11-12, 1995:** Wallace scores 33 in overtime win over Maryland in ACC semifinals, then sprains an ankle late in the championship game against Wake Forest. The Deacons, led by 37 points from Randolph Childress, beat Carolina, 82-80, in overtime.

**March 25, 1995:** No. 4 Carolina beats No. 2 Kentucky, 74-61, in Birmingham to advance to Final Four. Regional MVP Stackhouse has 18 points, 12 rebounds, six assists, two steals and two blocks. UNC falls to Arkansas in the Final Four, in part due to a leg injury Stackhouse suffers 12 seconds into the national semifinal.

**Jan. 8, 1997:** Carolina leads Maryland in Chapel Hill by 22, but the Terps outscore UNC, 41-9, to win 85-75. UNC would begin ACC play 0-3 and avoids an 0-4 start by outscoring NC State 12-0 in the final two minutes of a 59-56 win on Jan. 15.

**Feb. 12, 1997:** Ed Cota's baseline floater with 4.5 seconds to play gives Carolina a 45-44 win at NC State. It is the fewest points ever by Carolina in a Dean Smith victory.

**March 8-9, 1997:** ACC Tournament MVP Shammond Williams scores 24 in semifinals vs. Wake Forest and 23 in championship vs. NC State as Carolina wins ACC Tournament for 13th and final time under Dean Smith.

**March 15, 1997:** Carolina beats Colorado, 73-56, in NCAA Tournament second round in Winston-Salem. The news of the day is Dean Smith's 877th, breaking Adolph Rupp's all-time

record for coaches.

CAROLINABASKETBALLHISTORY

**March 23, 1997:** Shammond Williams scores 22 and **Vince Carter** adds 18 as Carolina beats Louisville, 97-74, to send Dean Smith to his 11th Final Four. Smith would coach his final game, a 66-58 loss to Arizona, in Indianapolis on March 29, 1997.


**Oct. 9, 1997:** Dean Smith retires after 36 years as head coach. **Bill Guthridge**, Smith's assistant for 30 years, is named head coach. Guthridge leads UNC to a 34-4 record, ACC title and Final Four berth, and is named National Coach of the Year.

**Feb. 5, 1998:** Antawn Jamison, the 1998 National Player of the Year, scores 35 points as No. 2 Carolina beats No. 1 Duke, 97-73.

**Feb. 8, 1998:** Shammond Williams scores 42 in 107-100 double overtime win at Georgia Tech.

Feb. 11, 1998: Carolina wins its 1700th game, a 60-45 victory at Virginia.

**March 8, 1998:** Jamison shakes off a leg injury and earns ACC Tournament MVP honors with 22 points and 18 rebounds. The Tar Heels score last 15 points in 83-68 win over top-ranked Duke in ACC Tournament championship. Carolina later advances to Final Four as the top-ranked team with a 75-64 win over Connecticut, but is upset by 7th-ranked Utah, 65-59.



Feb. 2, 1995: Jerry Stackhouse (above) and Rasheed Wallace both score 25 points in a 102-100, double overtime win at Duke.

## HISTORY CAROLINA BASKETBALL

Carolina Basketball Timeline 🗭

**March 19, 2000:** Joseph Forte scores 17 points and Cota has 10 assists to lead No. 8 seed Carolina to a 60-53 win over top seed Stanford in the NCAA second round.

**March 24-26, 2000:** Wins over Tennessee and Tulsa send Guthridge to his second Final Four in three years as head coach. Freshman Forte scores 28 in 59-55 regional final win over Tulsa. Guthridge retires in June 2000 with a three-year record of 80-28.

**Nov. 10-11, 2000:** Carolina beats Winthrop, 66-61, in **Matt Doherty's** first game as head coach. The next night, Forte drops 38 on Tulsa to set the Smith Center scoring record.

**Dec. 4/17, 2000:** Brendan Haywood and Jason Capel post triple-doubles in wins over Miami and Buffalo, respectively.

**Feb. 1, 2001:** Haywood hits two free throws with one second to play to give UNC an 85-83 win at Duke. Forte is sensational with 24 points, 16 rebounds, six assists and three steals.

**Jan. 9, 2002:** Juan Dixon scores 29 as Maryland beats UNC, 112-79, the most points ever allowed by Carolina in a regulation game. The Tar Heels would finish the year 8-20, missing the NCAA Tournament for the first time since 1974.

**Nov. 18, 2002:** Rashad McCants scores 28 points in his freshman debut and starts with **Raymond Felton** and **Sean May** – the first time in history the Tar Heels start three freshmen – in 85-55 win over Penn State.

**Nov. 27, 2002:** McCants scores 25 as Tar Heels upset Roy Williams and No. 2 Kansas, 67-56, in Preseason NIT semifinals. UNC knocks off Stanford two nights later to win the title.

**Feb. 8, 2003:** Jawad Williams scores 20 in 61-60 win over Florida State, making UNC the first school with 500 ACC victories.

**March 14, 2003:** Three weeks after losing by 40 points at Maryland, Carolina upsets the Terps, 84-72, in ACC quarterfinals behind 25 points from Jawad Williams and 20 points, 10 assists from Felton.

**Nov. 22, 2003:** Carolina beats Old Dominion, 90-64, in **Roy Williams'** first game as head coach. Williams took over the program on April 14, 2003, two weeks after Doherty resigned. Doherty went 53-43 in three seasons.



April 4, 2005: Sean May and Carolina top Illinois 75-70 for Roy Williams' first national championship.

**Dec. 7, 2003:** Felton sets a UNC record with 18 assists against George Mason.

**Dec. 20, 2003:** Wake Forest tops Carolina, 119-114 in triple overtime, in one of the ACC's most memorable regular-season games ever played.

**Jan. 17, 2004:** No. 9 Carolina beats No. 1 Connecticut, 86-83, as McCants scores 27, including UNC's final 10 points. His three-pointer with six seconds to play beats the Huskies, who later that year win the NCAA title.

**March 6, 2005:** Marvin Williams' threepoint play with 17 seconds left gives Carolina a 75-73 win over Duke as the Tar Heels clinch first in the ACC regular-season standings outright for the first time since 1993. May has a game-high 26 points and 24 rebounds, the most ever by a player in the Smith Center.

**March 27, 2005:** May earns Syracuse Regional MVP honors with 29 points and 12 rebounds in an 88-82 win over Wisconsin that sends Roy Williams to the Final Four for the first time as UNC's head coach. McCants hits a go-ahead three-pointer late and blocks a Badger three-point attempt to preserve the win. **April 2, 2005:** Senior captain Jawad Williams scores 20 points and the Tar Heels hold Michigan State to 29 percent shooting from the floor in the second half in an 87-71 UNC win in the national semifinals.

**April 4, 2005:** Marvin Williams tips in the game-winner with 1:17 to play, Final Four MVP Sean May has a game-high 26 points and Raymond Felton makes key plays down the stretch as No. 2 Carolina beats No. 1 Illinois, 75-70, to win UNC's fourth NCAA title and the first for Coach Roy Williams. Felton hits a three to break a 65-all tie, then adds a steal and three clutch free throws in the final minute. The Illini went 12 for 40 from three-point range.

**June 28, 2005:** Carolina becomes the first school to have four lottery selections in one NBA Draft as Marvin Williams (2), Felton (5), May (13) and McCants (14) go in the first 14 picks.

**Feb. 15, 2006:** Tyler Hansbrough scores an ACC-freshman-record 40 points in an 82-75 win over Georgia Tech in the Smith Center.

March 4, 2006: Carolina beats No. 1 Duke 83-76 on Senior Night in Durham. The Tar Heels' four freshmen (Bobby Frasor, Marcus Ginyard, Danny Green and Hansbrough) out-scored Duke's four seniors (including firstteam All-Americas J.J. Redick and Shelden Williams), 55-51.

**Dec. 9, 2006:** Hansbrough scores 24 and Carolina routs High Point, 94-69, to give Roy Williams his 500th win as a college head coach. Williams reached the mark in his 19th season, faster than any coach in history.

**March 11, 2007:** Brandan Wright becomes the fifth freshman to win ACC Tournament MVP honors after leading UNC to its first ACC title since 1998. Wright had 20 points in the semifinal and 16 in the championship against NC State.

**March 16, 2008:** Wayne Ellington scores 24 points as Carolina wins its 17th ACC Tournament with an 86-81 win over Clemson.

**March 23, 2008:** Tyler Hansbrough breaks Christian Laettner's ACC record for career free throws against Arkansas in the NCAA Tournament second round in Raleigh, N.C. Hansbrough set the UNC record on Feb. 3 at Florida State.

**March 29, 2008:** Tyler Hansbrough tallies 28 points and 13 rebounds and is named East Regional MVP as UNC beats Louisville to reach its 17th NCAA Final Four.



TarHeelRive com





### 36 Seasons 879-254 (77.6 pct.)

EDUCATION B.A., Communications Kansas '53

✓ Smith retired with more wins (879) than any other coach in NCAA Division I history. Bob Knight now owns that record.

✓ In 36 years, Smith coached Carolina to 11 Final Fours, two national titles and 13 ACC Tournament Championships.

✓ More than 96 percent of Smith's lettermen graduated

✓ From 1981 to 1989, Carolina was ranked in the final Top 10 of both the Associated Press and coaches' poll each year.

✓ Smith was named the second-best coach in college basketball history (behind John Wooden) by the NABC in 2000.

✓ Smith was inducted into the Naismith Memorial Basketball Hall of Fame in Springfield, Mass., in 1983. He was also inducted into the North Carolina Hall of Fame in 1981. In 2006, he was named to the inaugural class of the National Collegiate Basketball Hall of Fame (along with James Naismith, John Wooden, Oscar Robertson and Bill Russell). He was inducted into the FIBA Hall of Fame in 2007.

✓ Smith was voted ACC Coach of the Year eight times - in 1967, 1968, 1971, 1976, 1977, 1979, 1988 and 1993. When ESPN's award-winning SportsCentury program selected the greatest coaches of the 20th Century, it came to no surprise that Carolina basketball coach Dean Smith was among the top seven of all-time. Smith joined other legends Red Auerbach, Bear Bryant, George Halas, Vince Lombardi, John McGraw and John Wooden as the preeminent coaches in sports history.

Smith's tenure as Carolina's basketball coach from 1960-97 is a record of remarkable achievement and consistency. In 36 seasons at UNC, Smith's teams had a record of 879-254. His teams won more games than those of any other Division I men's basketball college coach in history, a record broken in 2007 by Bob Knight.

• Smith coached Carolina to the 1982 and 1993 NCAA championships and the 1971 NIT title.


• Under Smith, the Tar Heels won at least 20 games for 27 straight years and 30 of his final 31. No coach in history has ever produced that many consecutive 20-win seasons.

• Carolina was ranked in the final Top 10 of both the Associated Press and coaches' polls each year from 1981-89. That nine-year run is the second-longest streak of Top 10 finishes in history, exceeded only by UCLA's 13-year string from 1967 to 1979.

• The Tar Heels were ranked among the nation's final Top 15 teams in 28 of his last 31 seasons, missing only in 1970, 1990 and 1996, and were among the Top 10 on 23 occasions during that period. Smith's teams finished the season ranked No. 1 in at least one of the two major polls four times (1982, 1984, 1993 and 1994).

• Smith's teams were also the dominant force in the ACC. The Tar Heels under Smith had a record of 364-136 in ACC regular-season play, a winning percentage of .728.

• The Tar Heels finished at least third in the ACC regular-season standings for 33 successive seasons. In that span, Carolina finished first 17 times, second 11 times and third



Dean Smith was named the 1997 Sports Illustrated Sportsman of the Year.

five times.

• Smith's teams finished in the ACC upper division all but one time. That was in 1964, when Carolina was fifth and had its only losing record in ACC regular-season play under Smith at 6-8.

• Carolina won 13 ACC Tournaments under Smith. Mike Krzyzewski of Duke ranks second in ACC Tournament titles with 10.

• His teams played in 11 Final Fours, second in number only to Wooden, who had 12.

• Smith's teams made 23 consecutive appearances in the NCAA Tournament.

• In his last 31 years, Smith led the Tar Heels into the NCAA Tournament 27 times.

• Carolina reached the Sweet 16 of NCAA play each season from 1981-93. That 13-year streak is the second-longest in Tournament history to a 14-year stretch by UCLA from 1967 to 1980.

The awards and accolades continue to be given to Smith, even after he stepped down as Carolina's head coach on October 9, 1997. Smith was named Sportsman of the Year by Sports Illustrated, Honorary Coach of the Year by the United States Olympic Committee, received the Arthur Ashe Award for Courage at the annual ESPY Awards, and was honored with special awards for contributions to basketball by the Atlanta Tipoff Club and New York Athletic Club. He was inducted into the FIBA Hall of Fame in 2007.

In 2006, he was named to the inaugural class of the National Collegiate Basketball Hall of Fame (along with James Naismith, John Wooden, Oscar Robertson and Bill Russell).

Smith also became the first recipient of the Mentor Award for Lifetime Achievement, given by the University of North Carolina Committee on Teaching Awards for "a broader range of teaching beyond the classroom."

He's recognized throughout the sports world for his character, his innovations to the game and his ability to have established Carolina's program as one of the greatest in college basketball. Smith's players consistently produce on the floor, in the classroom and in life.

When Smith broke Rupp's record in 1997, his coaching peers had this to say.

John Wooden: "What's more impressive to me about Dean than the record is how good he is as a teacher of basketball. I've always said he's a better teacher of basketball than anyone else. I couldn't begin to teach players the things Dean has taught them. I've admired him because there's more to him than just wins."

**Bob Knight:** "Let me say some things that he won't say. He's going to say an awful lot about teams and that's the way it should be. But let me put it in perspective. His being able to do that and do it at a single institution, do it through all the years without ever having a problem with any kind of recruiting violation or probation, is a very singular accomplishment in college basketball. I think it's a great achievement, indicative of a guy who really knows how to coach and has decided from day one that things are going to be done the absolute right way. He's not going to tell you, but just take my word for it. That's a great, great accomplishment for a coach."

TarHeelBlue.com>

Mike Krzyzewski: "It's singularly such a tremendous ac-

## HISTORYCAROLINABASKETBALL

WINNINGEST NCAA DIVISION I MEN'S BASKETBALL BY VICTORIES ENTERING THE 2008-09 SEAS		CHES
Coach (Teams Coached)	Yrs	Wins
<ol> <li>Bob Knight (Army, Indiana, Texas Tech)</li> </ol>	42	902
2. Dean Smith (North Carolina)	36	879
3. Adolph Rupp (Kentucky)	41	876
4. Jim Phelan (Mt. St. Mary's)	49	830
5. Eddie Sutton (Creighton, Arkansas, Kentucky, Oklahoma St.)	37	804
<ol><li>Mike Krzyzewski* (Army, Duke)</li></ol>	33	803
7. "Lefty" Driesell (Davidson, Maryland, James Madison, Ga. St.)	41	786
<ol><li>Lute Olson* (Long Beach State, Iowa, Arizona)</li></ol>	34	780
9. Lou Henson (New Mexico State, Hardin-Simmons,		
Illinois, New Mexico State)	41	779
10. Jim Calhoun* (American Int'l, Northeastern, Connecticut)	36	774
*indicates active coach in 2008-09		
(minimum 10 seasons in Division I)		
(source: NCAA)		

complishment. Whatever is written about him in a positive sense he justly deserves. I know he'll give credit, as we all would, to the players who have played for us, but in this situation the praise for him should rise well above that for the players who played for him."

**Roy Williams:** "He has a basketball program, he doesn't have a team. And when you have a program, you're concerned about the kids' entire lives, their entire existence ... and what they're going to do after they leave you and what kind of effect you can have on them as they mature."

**Dave Odom:** "What boggles the mind about him, at least to me, are the numbers of nights he's gone into the arena and been ready to compete on every single possession. I've not done it anywhere close to half as often and there are nights when it seems the season will never end. And yet, he's there, ready to go, always figuring out a way to beat you. Whenever I think about it, I shake my head in wonder."

**Terry Holland:** "He has been a target for all of us who coached in the ACC to shoot for. It is not always the most pleasant position to be in. The Carolina program was the measuring stick to everybody who came into the league. He has been willing to be the measuring stick. He helped create national exposure not only for North Carolina, but also for the other ACC teams as well and made us all improve our programs."

Perhaps his greatest form of praise on a worldwide level came when a group of his peers, including Hall of Fame coaches Henry Iba, Pete New-

ell and Auerbach, chose Smith to coach the U.S. Olympic basketball team in the 1976 Montreal Games. The Americans finished a controversial second to the Soviet Union at Munich in 1972. Smith was given the challenge of trying to develop a team to regain the Gold Medal against a group of improving international teams.

He named his long-time assistant, Bill Guthridge, and Georgetown's John Thompson, to be his assistants on the Olympic Team staff. Smith's teaching skills were put to one of their toughest tests.

Smith molded a group of college all-stars into a cohesive unit during a few short weeks in that summer of 1976 and led them to the gold medal, sweeping through the Games undefeated and beating Yugoslavia in the championship game. Emphasizing a tough pressure defense and a fast-breaking, attacking style on offense, the Americans returned to the top of the international game.

Just as Smith used his talents to develop that 1976 all-star team into an Olympic champion, he has prepared a host of players for successful careers in the NBA. "UNC is a plus-four school," Orlando Magic Vice President of Basketball Operations-Player Personnel John Gabriel said about Smith's teams, "meaning that if I rate a player as the 10th-best player in the NBA Draft, being a Tar Heel automatically jumps him to number six. The plus-four rating is based upon the success of former Tar Heels in the NBA."

The Miami Heat's Pat Riley, who coached former Tar Heel standout James Worthy to three world titles with the Los Angeles Lakers, is another believer in Smith's program.

"We always look for players from North Carolina," said Riley. "If we could draft players every year from North Carolina, we'd do it. You know they know how to play. The players are so full of character like James and Michael Jordan. I have a lot of respect for Coach Smith. I'm the beneficiary of a man who has taught all these guys how to play the game. When they come to the pros, they're refined. They're ready to step right in."

During his last 31 seasons, since Smith's Tar Heels won their first ACC title in 1967, the Tar Heels had a record of 813-207, winning 79.7 percent of their games.

In 23 of those 31 seasons, Carolina won either the ACC regular-season, tournament or both. Most schools are happy just to win 20 games in a season. At Carolina, it became a habit. No school in the country won more total games in that 31-year period than Carolina. UCLA was second with 751. The Tar Heels also had the most wins over his last 20 seasons with 539, and over his last 10 years with 268.

For Smith and his players, the word "class" applied to the team's exemplary sportsmanship on the court, to its excellent academic performance and to Smith's belief that basketball involves many complexities that must be learned over the course of time — that coaching and playing the game is a classroom situation in its own right.

Smith's teams have won championships at every level. There were NCAA titles in 1982 and 1993 and the NIT in 1971. His gold medalwinning team at the 1976 Summer Olympic Games makes Smith one of only three men in history to coach teams to that troika of an NCAA title, NIT championship and Olympic victory. The others are Pete Newell and Bob Knight.

Smith's coaching skills and dedication to playing with class are the reasons he was inducted into the Naismith Memorial Basketball Hall of Fame in Springfield, Mass., in 1983. He was also inducted into the North Carolina Sports Hall of Fame in 1981.



Rich Clarksor

A key to Smith's success was his ability to change Carolina's style to fit his personnel. He favored an offense which used the fast break whenever possible and featured a quick passing attack. But, he was also comfortable in a more disciplined style of play. He liked to play multiple defenses to confuse opponents. However, his preference was a pressure, man-to-man to speed up the action.

The fast-breaking attack, great teamwork in a set offense and steals produced by the defense resulted in a number of easy baskets. Along with good shot selection, those things have helped Carolina annually rank among the best shooting teams in the nation. Carolina failed to hit at least 50 percent from the field just four time in his last 27 years. Even in those four seasons, Carolina topped the ACC in field goal shooting each year.

Among Smith's many innovations were the Four Corners offense, crediting the passer, the run-and-jump defense, the scramble defense out of man-to-man pressure, the point zone, team huddles at the foul line, double-teaming the screen-and-roll, the freelance passing game and



### multiple screens against zone defenses.

Born February 28, 1931, in Emporia, Kan., Dean Edwards Smith grew up as the son of public school teachers. He graduated from Topeka High School in 1949 and went to the University of Kansas on an academic scholarship. He played varsity basketball and baseball and freshman football for the Jayhawks. He was a member of Jayhawk basketball teams that won the NCAA title in 1952 and finished second in 1953.

Smith was an assistant coach at Kansas to Phog Allen and Dick Harp, then served in the U.S. Air Force as a lieutenant. While in the service, he played and coached basketball in Germany. Smith served for three years as an assistant basketball coach under Bob Spear, recognized by his peers as one of the outstanding coaches in the history of the game, and one year each as head baseball and head golf coach at the United States Air Force Academy. In 1958, the late Frank McGuire asked him to join his staff at Carolina as an assistant coach. Smith served as an assistant under McGuire for three years before McGuire resigned to become head coach of the NBA's Philadelphia Warriors in the summer of 1961. At that time, Carolina Chancellor William Aycock tapped the 30-year-old Smith to become UNC's head coach.

Smith shared his knowledge of the game with a talented group of assistants. Many of his assistants went on to head coaching jobs, including Larry Brown, Roy Williams, John Lotz, Kenny Rosemond, Eddie Fogler, Randy Wiel and Bill Guthridge.

Smith's talents do not lie solely in tutoring quality college coaches as is evidenced by the number of outstanding players who have gone on to professional careers after their days in Chapel Hill. In Smith's 36-year tenure, more than 50 of his players went on to play pro basketball in the NBA or ABA and

more played in other professional leagues both in the U.S. and overseas. Six of Smith's players won rookie of the year awards in either the NBA or ABA, including Charlie Scott, Robert McAdoo, Walter Davis, Phil Ford, Michael Jordan and Vince Carter.

ACC TOURNAMENT TITLES

ACC REGULAR-SEASON TITLES WON BY COACH

Name, School

Vic Bubas (Duke)

Name, School(s)

Vic Bubas (Duke)

Dean Smith (North Carolina

Dean Smith (North Carolina

Frank McGuire (N. Carolina & S.

Mike Krzyzewski (Duke)

Everett Case (NC State)

Mike Krzyzewski (Duke)

WON BY COACH

36

36

Titles

Titles

17

Years in ACC

Years in ACC

"Coach taught me the game, when to apply speed, how to use your quickness, when to use that first step, or how to apply certain skills in certain situations," says Jordan. "Dean Smith gave me the knowledge to score 37 points a game and that's something people don't understand."

Smith coached players who went on to become doctors, lawyers and businessmen. Better than 95 percent of his lettermen earned their degrees.

**NBA head coach George Karl:** "I don't think any of the lettermen can really express the family atmosphere that he's built, the tradition that he's built of loyalty and camaraderie. It's a fraternity that's very much admired by basketball people in the world."

*Michael Jordan:* "The camaraderie that he has with his players goes a long way. He's taught a lot of us similar traits and we've accepted that and we've moved on as players and people. That's something we treasure more so than maybe our basketball experience — the things that we learned away from the game.

"He's like a second father to me. When I first left school I was unsure, nervous, scared, going into a situation I wasn't really comfortable with and I didn't know if I was ready for it. He calmed me down with a fatherly attitude, taking me under his wing and teaching me a lot of things about being an adult."

*Phil Ford:* "My first impression of Coach Smith was honesty. He didn't promise me playing time. In fact, he told me I might have to play on the junior varsity my first year. That kind of set me back. But my mom

BALLHISTORY

Year         W-L         Pct.         W-L         Season Finish         Finish         Media Coaches         Finish           1961-62         8-9         47.1         7.7         Tied 4th         Quarterfinalist           1962-63         15-6         71.4         10-4         3rd         Semifinalist           1963-64         12-12         50.0         6-8         5th         Semifinalist           1965-66         16-11         59.3         8-6         Tied 2nd         Quarterfinalist           1965-66         16-11         59.3         8-6         Tied 2nd         Quarterfinalist           1966-67         26-6         81.3         12-2         1st         Champion         4th         4th         NCAA 4th Place           1967-68         28-4         87.5         12-2         1st         Champion         4th         4th         Ath Place           1970-71         26-6         81.3         11.3         1st         Finalist         13th		Overall		ACC	ACC Regular	ACC Tournament	Natio	nal Polls	Post-Season
1962-63         15-6         71.4         10-4         3rd         Semifinalist           1963-64         12-12         50.0         6-8         5th         Semifinalist           1964-65         15-9         62.5         10-4         Tied 2nd         Quarterfinalist           1965-66         16-11         59.3         8-6         Tied 3rd         Semifinalist           1966-67         26-6         81.3         12-2         1st         Champion         4th         NCAA 4th Place           1967-68         28-4         87.5         12-2         1st         Champion         4th         NCAA 4th Place           1967-68         28-4         87.5         12-2         1st         Champion         4th         NCAA 4th Place           1967-67         28-6         66.7         9-5         Tied 2nd         Quarterfinalist         13th         NIT         Final 16           1970-71         28-6         8.4         2nd         Quarterfinalist         13th         NIT         Final 16           1974-75         23-8         74.2         8-4         Tied 2nd         Champion         9th         10th         NCAA Final 32           1976-77         28-5         84.9 <th>Year</th> <th>W-L</th> <th>Pct.</th> <th>W-L</th> <th>Season Finish</th> <th>Finish</th> <th>Media</th> <th>a Coaches</th> <th>Finish</th>	Year	W-L	Pct.	W-L	Season Finish	Finish	Media	a Coaches	Finish
1963-64         12-12         50.0         6-8         5th         Semifinalist           1966-65         15-9         62.5         10-4         Tied 2nd         Quarterfinalist           1965-66         16-11         59.3         8-6         Tied 2nd         Semifinalist           1966-67         26-6         81.3         12-2         1st         Champion         4th         4th         NCAA 4th Place           1967-68         28-4         87.5         12-2         1st         Champion         4th         4th         NCAA 4th Place           1966-67         18-9         66.7         9-5         Tied 2nd         Quarterfinalist         NIT         NIT Final 16           1970-71         26-6         81.3         11-3         1st         Finalist         13th         NIT Champion           1972-73         25-8         75.8         8-4         2nd         Quarterfinalist         11th         NIT 3rd Place           1972-74         22-6         78.6         9-3         Tied 2nd         Champion         9th         NCAA Final 16           1975-76         25-4         86.2         11-1         1st         Finalist         8th         6th         NCAA Final 32									
1964-65         15-9         62.5         10-4         Tied 2nd         Quarterfinalist           1965-66         16-11         59.3         8-6         Tied 3rd         Semifinalist           1966-67         26-6         81.3         12-2         1st         Champion         4th         3rd         NCAA 4th Place           1967-68         28-4         87.5         12-2         1st         Champion         4th         2nd         NCAA 4th Place           1969-70         18-9         66.7         9-5         Tied 2nd         Quarterfinalist         13th         13th         NIT Final 16           1970-71         26-5         83.9         9-3         1st         Champion         2nd         NCAA 3rd Place           1971-72         26-5         83.9         9-3         1st         Champion         2nd         NCAA 3rd Place           1972-73         25-8         75.8         8-4         2nd         Quarterfinalist         12th         NIT         Tinal 32           1973-74         22-6         78.6         9-3         Tied 2nd         Champion         9th         NOCAA Final 32           1976-77         28-6         79.3         9-3         Tied 1st         Cham									
1965-66         16-11         59.3         8-6         Tied 3rd         Semifinalist           1966-67         26-6         81.3         12-2         1st         Champion         4th         3rd         NCAA 4th Place           1967-68         28-4         87.5         12-2         1st         Champion         4th         4th         NCAA 4th Place           1968-69         27-5         84.4         12-2         1st         Champion         4th         Ath         NCAA 4th Place           1968-69         27-5         84.4         12-2         1st         Champion         4th         Ath         NCAA 3th Place           1970-71         26-6         81.3         11.3         1st         Finalist         13th         13th         NIT Champion           1972-73         25-8         75.8         8-4         2nd         Quarterfinalist         11th         12th         NIT Stright           1974-75         23-8         74.2         8-4         Tied 2nd         Champion         9th         10th         NCAA Final 32           1976-77         28-5         84.8         9-3         1st         Champion         9th         3rd         NCAA Final 32           19									
1966-67         26-6         81.3         12-2         1st         Champion         4th         3rd         NCAA 4th Place           1967-68         28-4         87.5         12-2         1st         Champion         4th         4th         NCAA 4th Place           1968-69         27.5         84.4         12-2         1st         Champion         4th         2nd         NCAA 4th Place           1969-70         18-9         66.7         9-5         Tied 2nd         Quarterfinalist         NIT Final 16           1970-71         26-6         81.3         11-3         1st         Champion         2nd         NCAA 3rd Place           1972-73         25-8         75.8         8-4         2nd         Quarterfinalist         11th         12th         NIT Final 16           1974-75         23-8         74.2         8-4         Tied 2nd         Champion         9th         10th         NCAA Final 32           1975-76         25-4         86.2         11-1         1st         Finalist         8th         6th         NCAA Final 32           1976-77         28-5         84.8         9-3         1st         Champion         9th         NCAA Final 32           1978-79									
1967-68         28-4         87.5         12-2         1st         Champion         4th         4th         NCAA Finalist           1968-69         27.5         84.4         12-2         1st         Champion         4th         2nd         NIT Finalist           1969-70         18-9         66.7         9-5         Tied 2nd         Quarterfinalist         NIT Final 16           1970-71         26-6         81.3         11-3         1st         Finalist         13th         13th         NIT Champion           1971-72         26-5         83.9         9-3         1st         Champion         2nd         NCAA 3rd Place           1972-73         25-8         75.8         8-4         2nd         Quarterfinalist         11th         12th         NIT Final 16           1973-74         22-6         78.6         9-3         Tied 2nd         Champion         9th         10th         NCAA 3rd Place           1974-75         23-8         74.2         8-4         Tied 2nd         Champion         9th         10th         NCAA Final 32           1976-77         28-5         84.8         9-3         1st         Semifinalist         16th         10th         NCAA Final 32									
1968-69         27-5         84.4         12-2         1st         Champion         4th         2nd         NCAA 4th Place           1969-70         18-9         66.7         9-5         Tied 2nd         Quarterfinalist         NIT Final 16           1970-71         26-6         81.3         11-3         1st         Finalist         13th         13th         NIT Champion           1971-72         26-5         83.9         9-3         1st         Champion         2nd         NCAA 3rd Place           1972-73         25-8         75.8         8-4         2nd         Quarterfinalist         11th         12th         NIT Final 16           1974-75         23-8         74.2         8-4         Tied 2nd         Champion         9th         10th         NCAA Final 16           1975-76         25-4         86.2         11-1         1st         Finalist         8th         6th         NCAA Final 32           1976-77         28-5         84.8         9-3         1st         Champion         9th         3rd         NCAA Final 32           1978-79         23-6         79.3         9-3         Tied 2nd         Semifinalist         15th         15th         NCAA Final 32							4th		
1969-70         18-9         66.7         9-5         Tied 2nd         Quarterfinalist         NIT Final 16           1970-71         26-6         81.3         11-3         1st         Finalist         13th         13th         NIT Champion           1971-72         26-5         83.9         9-3         1st         Champion         2nd         NCAA 3rd Place           1972-73         25-8         75.8         8-4         2nd         Quarterfinalist         11th         12th         NIT Graptace           1972-73         25-8         75.8         8-4         2nd         Quarterfinalist         12th         NIT Final 16           1972-73         25-8         74.2         8-4         Tied 2nd         Champion         9th         10th         NCAA Final 32           1975-76         25-4         86.2         11-1         1st         Finalist         8th         8th         NCAA Final 32           1976-77         28-5         84.8         9-3         1st         Champion         9th         3rd         NCAA Final 32           1978-70         23-6         79.3         9-3         Tied 1st         Champion         9th         3rd         NCAA Final 32           1978-					1st				
1970-71         26-6         81.3         11-3         1st         Finalist         13th         13th         NIT Champion           1971-72         26-5         83.9         9-3         1st         Champion         2nd         2nd         NCAA 3rd Place           1972-73         25-8         75.8         8-4         2nd         Quarterfinalist         11th         12th         NIT 3rd Place           1973-74         22-6         78.6         9-3         Tied 2nd         Semifinalist         12th         NIT Triad Place           1974-75         23-8         74.2         8-4         Tied 2nd         Champion         9th         10th         NCAA Final 16           1976-77         28-5         84.8         9-3         1st         Champion         5th         3rd         NCAA Final 32           1976-77         23-6         79.3         9-3         1st         Semifinalist         16th         10th         NCAA Final 32           1978-79         23-6         79.3         9-3         1st         Champion         9th         3rd         NCAA Final 32           1981-82         32-2         94.1         12-2         Tied 1st         Champion         1st         NCAA Final 3							4th	2nd	
1971-72         26-5         83.9         9-3         1st         Champion         2nd         2nd         NCAA 3rd Place           1972-73         25-8         75.8         8-4         2nd         Quarterfinalist         11th         12th         NIT         3rd Place           1973-74         22-6         78.6         9-3         Tied 2nd         Semifinalist         12th         8th         NIT         Final 16           1974-75         23-8         74.2         8-4         Tied 2nd         Champion         9th         10th         NCAA Final 16           1975-76         25-4         86.2         11-1         1st         Finalist         8th         6th         NCAA Final 32           1976-77         28-5         84.8         9-3         1st         Champion         9th         3rd         NCAA Final 32           1978-79         23-6         79.3         9-3         Tied 1st         Champion         9th         3rd         NCAA Final 32           1978-80         21-8         72.4         9-5         Tied 2nd         Semifinalist         15th         15th         NCAA Final 32           1980-81         29-8         78.4         10-4         2nd         Cha					Tied 2nd				
1972-73         25-8         75.8         8-4         2nd         Quarterfinalist         11th         12th         NIT 3rd Place           1973-74         22-6         78.6         9-3         Tied 2nd         Semifinalist         12th         8th         NIT Final 16           1974-75         23-8         74.2         8-4         Tied 2nd         Champion         9th         10th         NICAA Final 16           1975-76         25-4         86.2         11-1         1st         Finalist         8th         6th         NCAA Final 32           1976-77         28-5         84.8         9-3         1st         Champion         9th         10th         NCAA Final 32           1977-78         23-6         79.3         9-3         Tied 1st         Champion         9th         3rd         NCAA Final 32           1978-79         23-6         78.4         10-4         2nd         Champion         9th         3rd         NCAA Final 32           1978-80         21-8         72.4         9-5         Tied 2nd         Semifinalist         1sth         NCAA Final 32           1980-81         29-8         78.4         10-4         2nd         Champion         1st         NCAA Champ					1st	Finalist			
1973-74       22-6       78.6       9-3       Tied 2nd       Semifinalist       12th       8th       NIT Final 16         1974-75       23-8       74.2       8-4       Tied 2nd       Champion       9th       10th       NCAA Final 16         1975-76       25-4       86.2       11-1       1st       Finalist       8th       6th       NCAA Final 32         1976-77       28-5       84.8       9-3       1st       Champion       5th       3rd       NCAA Final 32         1976-77       28-6       79.3       9-3       Tied 1st       Champion       9th       3rd       NCAA Final 32         1978-79       23-6       79.3       9-3       Tied 1st       Champion       9th       3rd       NCAA Final 32         1978-80       21-8       72.4       9-5       Tied 1st       Champion       15th       NCAA Final 32         1980-81       29-8       78.4       10-4       2nd       Champion       1st       1st       NCAA Final 32         1981-82       32-2       94.1       12-2       Tied 1st       Champion       1st       1st       NCAA Final 32         1982-83       28-8       77.0       9-5       Tied 1st									
1974-75         23-8         74.2         8-4         Tied 2nd         Champion         9th         10th         NCAA Final 16           1975-76         25-4         86.2         11-1         1st         Finalist         8th         6th         NCAA Final 32           1976-77         28-5         84.8         9-3         1st         Champion         5th         3rd         NCAA Final 32           1977-78         23-6         79.3         9-3         1st         Semifinalist         16th         10th         NCAA Final 32           1978-79         23-6         79.3         9-3         Tied 1st         Champion         9th         3rd         NCAA Final 32           1979-80         21-8         72.4         9-5         Tied 2nd         Semifinalist         15th         15th         NCAA Final 32           1980-81         29-8         78.4         10-4         2nd         Champion         1st         1st         NCAA Final 32           1982-82         28-8         77.8         12-2         Tied 1st         Semifinalist         1st         NCAA Final 8           1982-84         28-3         90.3         14-0         1st         Semifinalist         1st         NCAA Final	1972-73	25-8			2nd				NIT 3rd Place
1975-76         25-4         86.2         11-1         1st         Finalist         8th         6th         NCAA Final 32           1976-77         28-5         84.8         9-3         1st         Champion         5th         3rd         NCAA Final 32           1977-78         23-8         74.2         9-3         1st         Semifinalist         16th         10th         NCAA Final 32           1978-79         23-6         79.3         9-3         Tied 1st         Champion         9th         3rd         NCAA Final 32           1978-80         21-8         72.4         9-5         Tied 2nd         Semifinalist         15th         15th         NCAA Final 32           1980-81         29-8         78.4         10-4         2nd         Champion         6th         6th         NCAA Final 32           1981-82         32-2         94.1         12-2         Tied 1st         Champion         1st         Ist         NCAA Finalist           1981-82         32-3         90.3         14-0         1st         Semifinalist         1st         NCAA Final 16           1982-83         27-9         75.0         9-5         Tied 1st         Finalist         7th         NCAA Final 8 </th <td></td> <td></td> <td></td> <td></td> <td></td> <td></td> <td></td> <td></td> <td></td>									
1976-77         28-5         84.8         9-3         1st         Champion         5th         3rd         NCAA Finalist           1977-78         23-8         74.2         9-3         1st         Semifinalist         10th         10th         NCAA Final 32           1978-79         23-6         79.3         9-3         Tied 1st         Champion         9th         3rd         NCAA Final 32           1978-80         21-8         72.4         9-5         Tied 2nd         Semifinalist         15th         15th         NCAA Final 32           1980-81         29-8         78.4         10-4         2nd         Champion         6th         6th         NCAA Final 32           1980-81         29-8         78.4         10-2         Tied 1st         Champion         1st         st         NCAA Final 32           1982-82         32-2         94.1         12-2         Tied 1st         Champion         1st         st         NCAA Final 32           1982-82         28-8         77.7         81.4         0.4         Semifinalist         1st         NCAA Final 8           1985-86         28-6         82.4         10-4         3rd         Quarterfinalist         8th         NCAA Fina			74.2		Tied 2nd	Champion	9th		NCAA Final 16
1977-78         23-8         74.2         9-3         1st         Semifinalist         16th         10th         NCAA Final 32           1978-79         23-6         79.3         9-3         Tied 1st         Champion         9th         3rd         NCAA Final 32           1978-80         21-8         72.4         9-5         Tied 2nd         Semifinalist         15th         15th         NCAA Final 32           1980-81         29-8         78.4         10-4         2nd         Champion         6th         6th         NCAA Final 32           1980-81         29-8         78.4         10-4         2nd         Champion         6th         6th         NCAA Final 32           1981-82         32-2         94.1         12-2         Tied 1st         Champion         1st         1st         NCAA Final 31           1982-83         28-8         77.8         12-2         Tied 1st         Semifinalist         8th         8th         NCAA Final 8           1983-84         28-3         90.3         14-0         1st         Semifinalist         1st         NCAA Final 16           1986-87         32-4         80.9         14-0         1st         Finalist         7th         8th									
1978-79         23-6         79.3         9-3         Tied 1st         Champion         9th         3rd         NCAA Final 32           1979-80         21-8         72.4         9-5         Tied 2nd         Semifinalist         15th         15th         NCAA Final 32           1980-81         29-8         78.4         10-4         2nd         Champion         6th         6th         NCAA Final 32           1980-82         32-2         94.1         12-2         Tied 1st         Champion         1st         Ist         NCAA Champion           1982-83         28-8         77.8         12-2         Tied 1st         Semifinalist         8th         8th         NCAA Champion           1982-83         28-8         77.8         12-2         Tied 1st         Semifinalist         1st         NCAA Final 16           1982-84         28-3         90.3         14-0         1st         Semifinalist         1st         NCAA Final 16           1982-86         28-6         82.4         10-4         3rd         Quarterfinalist         7th         NCAA Final 8           1982-86         27-7         79.4         11-3         1st         Finalist         7th         NCAA Final 8	1976-77	28-5	84.8	9-3	1st		5th	3rd	NCAA Finalist
1979-80         21-8         72.4         9-5         Tied 2nd         Semifinalist         15th         15th         NCAA Final 32           1980-81         29-8         78.4         10-4         2nd         Champion         6th         6th         NCAA Final 32           1981-82         32-2         94.1         12-2         Tied 1st         Champion         1st         st         NCAA Champion           1982-83         28-8         77.8         12-2         Tied 1st         Semifinalist         8th         8th         NCAA Final 8           1983-84         28-3         90.3         14-0         1st         Semifinalist         1st         1st         NCAA Final 16           1984-85         27-9         75.0         9-5         Tied 1st         Finalist         7th         7th         NCAA Final 16           1985-86         28-6         82.4         10-4         3rd         Quarterfinalist         8th         8th         NCAA Final 8           1987-88         27-7         79.4         11-3         1st         Finalist         7th         8th         NCAA Final 8           1988-89         29.8         78.4         9-5         Tied 2nd         Champion         5th <td></td> <td></td> <td></td> <td></td> <td></td> <td>Semifinalist</td> <td></td> <td></td> <td></td>						Semifinalist			
1980-81         29-8         78.4         10-4         2nd         Champion         6th         6th         NCAA Finalist           1981-82         32-2         94.1         12-2         Tied 1st         Champion         1st         1st         NCAA Finalist           1982-83         28-8         77.8         12-2         Tied 1st         Semifinalist         8th         8th         NCAA Final 8           1983-84         28-3         0.3         14-0         1st         Semifinalist         1st         1st         NCAA Final 16           1983-84         28-3         0.3         14-0         1st         Semifinalist         1st         Ist         NCAA Final 16           1984-85         27-9         75.0         9-5         Tied 1st         Finalist         7th         7th         NCAA Final 16           1986-86         28-6         82.4         10-4         3rd         Quarterfinalist         2nd         NCAA Final 16           1986-87         32-4         88.9         14-0         1st         Finalist         2nd         NCAA Final 8           1987-88         27-7         79.4         11-3         1st         Finalist         7th         8th         NCAA Final 8 <td></td> <td></td> <td></td> <td></td> <td></td> <td></td> <td></td> <td></td> <td></td>									
1981-82         32-2         94.1         12-2         Tied 1st         Champion         1st         1st         NCAA Champion           1982-83         28-8         77.8         12-2         Tied 1st         Semifinalist         8th         8th         NCAA Champion           1982-84         28-3         90.3         14-0         1st         Semifinalist         1st         1st         NCAA Final 8           1983-84         28-3         90.3         14-0         1st         Semifinalist         1st         1st         NCAA Final 16           1984-85         27-9         75.0         9-5         Tied 1st         Finalist         7th         NCAA Final 16           1986-86         28-6         82.4         10-4         3rd         Quarterfinalist         8th         NCAA Final 8           1987-88         27-7         79.4         11-3         1st         Finalist         7th         8th         NCAA Final 8           1988-89         29-8         78.4         9-5         Tied 2nd         Champion         5th         4th         NCAA Final 8           1989-90         21-13         61.8         8-6         Tied 2nd         Champion         4th         NCAA Final 16	1979-80		72.4	9-5	Tied 2nd	Semifinalist	15th	15th	
1982-83         28-8         77.8         12-2         Tied 1st         Semifinalist         8th         8th         NCAA Final 8           1983-84         28-3         90.3         14-0         1st         Semifinalist         1st         1st         NCAA Final 8           1983-84         28-3         90.3         14-0         1st         Semifinalist         1st         1st         NCAA Final 16           1984-85         27-9         75.0         9-5         Tied 1st         Finalist         7th         7th         NCAA Final 8           1985-86         28-6         82.4         10-4         3rd         Quarterfinalist         8th         8th         NCAA Final 16           1986-87         32-4         88.9         14-0         1st         Finalist         2nd         3rd         NCAA Final 16           1986-87         32-4         88.9         14-0         1st         Finalist         7th         8th         NCAA Final 8           1987-88         27-7         79.4         11-3         1st         Finalist         NCAA Final 16           1988-89         29-8         78.4         9-5         Tied 2nd         Champion         4th         NCAA Final 16							6th		
1983-84         28-3         90.3         14-0         1st         Semifinalist         1st         1st         NCAA Final 16           1984-85         27-9         75.0         9-5         Tied 1st         Finalist         7th         7th         NCAA Final 16           1985-86         28-6         82.4         10-4         3rd         Quarterfinalist         8th         8th         NCAA Final 8           1985-86         28-6         82.4         10-4         3rd         Quarterfinalist         8th         8th         NCAA Final 16           1986-87         32-4         88.9         14-0         1st         Finalist         2nd         3rd         NCAA Final 8           1987-88         27-7         79.4         11-3         1st         Finalist         7th         8th         NCAA Final 8           1988-90         21-13         61.8         8-6         Tied 2nd         Champion         5th         4th         NCAA Final 16           1990-91         29-6         82.9         10-4         2nd         Champion         4th         NCAA Final 16           1992-93         34-4         89.5         14-2         1st         Finalist         18th         12th <t< th=""><td></td><td></td><td></td><td></td><td>Tied 1st</td><td></td><td>1st</td><td></td><td></td></t<>					Tied 1st		1st		
1984-85         27-9         75.0         9-5         Tied 1st         Finalist         7th         NCAA Final 8           1985-86         28-6         82.4         10-4         3rd         Quarterfinalist         8th         8th         NCAA Final 8           1986-87         32-4         88.9         14-0         1st         Finalist         2nd         3rd         NCAA Final 8           1987-88         27-7         79.4         11-3         1st         Finalist         2nd         3rd         NCAA Final 8           1987-88         27-7         79.4         11-3         1st         Finalist         7th         8th         NCAA Final 8           1988-89         29-8         78.4         9-5         Tied 2nd         Champion         5th         4th         NCAA Final 8           1989-90         21-13         61.8         8-6         Tied 2nd         Champion         5th         4th         NCAA Final 16           1990-91         29-6         82.9         10-4         2nd         Champion         4th         NCAA Final 16           1992-93         34-4         89.5         14-2         1st         Finalist         18th         12th         NCAA Final 32							8th		
1985-86         28-6         82.4         10-4         3rd         Quarterfinalist         8th         8th         NCAA Final 16           1986-87         32.4         88.9         14-0         1st         Finalist         2nd         3rd         NCAA Final 16           1987-88         27-7         79.4         11-3         1st         Finalist         7th         8th         NCAA Final 8           1987-89         29-8         78.4         9-5         Tied 2nd         Champion         5th         4th         NCAA Final 16           1988-90         21-13         61.8         8-6         Tied 3rd         Quarterfinalist         NCAA Final 16           1990-91         29-6         82.9         10-4         2nd         Champion         4th         NCAA Final 16           1990-92         23-10         69.7         9-7         3rd         Finalist         18th         12th         NCAA Final 16           1992-93         34-4         89.5         14-2         1st         Finalist         4th         1st         NCAA Champion           1993-94         28-7         80.0         11-5         2nd         Champion         1st         NCAA Final 32           1994-95									
1986-87         32-4         88.9         14-0         1st         Finalist         2nd         3rd         NCAA Final 8           1987-88         27-7         79.4         11-3         1st         Finalist         7th         8th         NCAA Final 8           1988-89         29-8         78.4         9-5         Tied 2nd         Champion         5th         4th         NCAA Final 8           1988-89         29-8         78.4         9-5         Tied 2nd         Champion         5th         4th         NCAA Final 16           1989-90         21-13         61.8         8-6         Tied 3rd         Quarterfinalist         NCAA Final 16           1990-91         29-6         82.9         10-4         2nd         Champion         4th         NCAA Final 16           1990-91         29-6         82.9         10-4         2nd         Champion         4th         NCAA Final 16           1991-92         23-10         69.7         9-7         3rd         Finalist         18th         12th         NCAA Final 4           1992-93         34-4         89.5         14-2         1st         Finalist         4th         1st         NCAA Final 32           1994-95						Finalist	7th		
1987-88         27-7         79.4         11-3         1st         Finalist         7th         8th         NCAA Final 8           1988-89         29-8         78.4         9-5         Tied 2nd         Champion         5th         4th         NCAA Final 16           1989-90         21-13         61.8         8-6         Tied 2nd         Quarterfinalist         NCAA Final 16           1990-91         29-6         82.9         10-4         2nd         Champion         4th         4th         NCAA Final 16           1991-92         23-10         69.7         9-7         3rd         Finalist         18th         12th         NCAA Final 4           1991-92         23-10         69.5         14-2         1st         Finalist         18th         12th         NCAA Final 4           1992-93         34-4         89.5         14-2         1st         Finalist         18th         12th         NCAA Final 4           1993-94         28-7         80.0         11-5         2nd         Champion         1st         9th         NCAA Final 32           1994-95         28-6         82.3         12-4         Tied 1st         Finalist         4th         3rd         NCAA Final 32						Quarterfinalist			
1988-89         29-8         78.4         9-5         Tied 2nd         Champion         5th         4th         NCAA Final 16           1989-90         21-13         61.8         8-6         Tied 3rd         Quarterfinalist         NCAA Final 16           1990-91         29-6         82.9         10-4         2nd         Champion         4th         4th         NCAA Final 16           1991-92         23-10         69.7         9-7         3rd         Finalist         18th         12th         NCAA Final 16           1992-93         34-4         89.5         14-2         1st         Finalist         18th         1st         NCAA Champion           1993-94         28-7         80.0         11-5         2nd         Champion         1st         9th         NCAA Final 32           1994-95         28-6         82.3         12-4         Tied 1st         Finalist         4th         3rd         NCAA Final 32           1995-96         21-11         65.6         10-6         3rd         Quarterfinalist         25th         24th         NCAA Final 32           1996-97         28-7         80.0         11-5         Tied 2nd         Champion         4th         4th         Ath <td></td> <td></td> <td></td> <td></td> <td></td> <td></td> <td></td> <td></td> <td></td>									
1989-90         21-13         61.8         8-6         Tied 3rd         Quarterfinalist         NCAA Final 16           1990-91         29-6         82.9         10-4         2nd         Champion         4th         4th         NCAA Final 16           1990-91         29-6         82.9         10-4         2nd         Champion         4th         4th         NCAA Final 16           1992-92         23-10         69.7         9-7         3rd         Finalist         18th         12th         NCAA Final 16           1992-93         34.4         89.5         14-2         1st         Finalist         4th         1st         NCAA Champion           1993-94         28-7         80.0         11-5         2nd         Champion         1st         9th         NCAA Final 32           1994-95         28-6         82.3         12-4         Tied 1st         Finalist         4th         3rd         NCAA Final 32           1995-96         21-11         65.6         10-6         3rd         Quarterfinalist         2th         2th         NCAA Final 32           1996-97         28-7         80.0         11-5         Tied 2nd         Champion         4th         NCAA Final 4 <t< th=""><td></td><td></td><td></td><td></td><td></td><td>Finalist</td><td></td><td></td><td></td></t<>						Finalist			
1990-91         29-6         82.9         10-4         2nd         Champion         4th         4th         NCAA Final 4           1991-92         23-10         69.7         9-7         3rd         Finalist         18th         12th         NCAA Final 4           1992-93         34-4         89.5         14-2         1st         Finalist         18th         12th         NCAA Final 16           1993-94         28-7         80.0         11-5         2nd         Champion         1st         Pth         NCAA Final 32           1994-95         28-6         82.3         12-4         Tied 1st         Finalist         4th         3rd         NCAA Final 32           1994-95         28-6         82.3         12-4         Tied 1st         Finalist         4th         3rd         NCAA Final 32           1996-96         21-11         65.6         10-6         3rd         Quarterfinalist         25th         24th         NCAA Final 4           1996-97         28-7         80.0         11-5         Tied 2nd         Champion         4th         4th         NCAA Final 4           36         Years         879-254         77.6         364-136         13 ACC titles         2							5th	4th	
1991-92         23-10         69.7         9-7         3rd         Finalist         18th         12th         NCAA Final 16           1992-93         34-4         89.5         14-2         1st         Finalist         4th         1st         NCAA Final 16           1993-94         28-7         80.0         11-5         2nd         Champion         1st         9th         NCAA Final 32           1994-95         28-6         82.3         12-4         Tied 1st         Finalist         4th         3rd         NCAA Final 32           1994-95         28-6         82.3         12-4         Tied 1st         Finalist         4th         3rd         NCAA Final 32           1995-96         21-11         65.6         10-6         3rd         Quarterfinalist         25th         24th         NCAA Final 4           1996-97         28-7         80.0         11-5         Tied 2nd         Champion         4th         4th         NCAA Final 4           36 Years         879-254         77.6         364-136         13 ACC titles         2         NCAA titles									
1992-93         34-4         89.5         14-2         1st         Finalist         4th         1st         NCAA Champion           1993-94         28-7         80.0         11-5         2nd         Champion         1st         9th         NCAA Final 32           1994-95         28-6         82.3         12-4         Tied 1st         Finalist         4th         3rd         NCAA Final 32           1995-96         21-11         65.6         10-6         3rd         Quarterfinalist         25th         24th         NCAA Final 32           1996-97         28-7         80.0         11-5         Tied 2nd         Champion         4th         4th         NCAA Final 4           36 Years         879-254         77.6         364-136         13 ACC titles         2 NCAA titles									
1993-94         28-7         80.0         11-5         2nd         Champion         1st         9th         NCAA Final 32           1994-95         28-6         82.3         12-4         Tied 1st         Finalist         4th         3rd         NCAA Final 4           1995-96         21-11         65.6         10-6         3rd         Quarterfinalist         25th         24th         NCAA Final 4           1996-97         28-7         80.0         11-5         Tied 2nd         Champion         4th         4th         ACAA Final 4           36 Years         879-254         77.6         364-136         13 ACC titles         2 NCAA titles							18th	12th	
1994-95         28-6         82.3         12-4         Tied 1st         Finalist         4th         3rd         NCAA Final 4           1995-96         21-11         65.6         10-6         3rd         Quarterfinalist         25th         24th         NCAA Final 32           1996-97         28-7         80.0         11-5         Tied 2nd         Champion         4th         4th         NCAA Final 4           36 Years         879-254         77.6         364-136         13 ACC titles         2 NCAA titles	1992-93	34-4	89.5	14-2	1st	Finalist	4th	1st	NCAA Champion
1995-96         21-11         65.6         10-6         3rd         Quarterfinalist         25th         24th         NCAA Final 32           1996-97         28-7         80.0         11-5         Tied 2nd         Champion         4th         4th         NCAA Final 4           36 Years         879-254         77.6         364-136         13 ACC titles         2 NCAA titles	1993-94	28-7	80.0	11-5	2nd	Champion	1st	9th	NCAA Final 32
1996-97         28-7         80.0         11-5         Tied 2nd         Champion         4th         4th         NCAA Final 4           36 Years         879-254         77.6         364-136         13 ACC titles         2 NCAA titles	1994-95	28-6	82.3	12-4	Tied 1st	Finalist	4th	3rd	NCAA Final 4
36 Years 879-254 77.6 364-136 13 ACC titles 2 NCAA titles	1995-96	21-11	65.6	10-6	3rd	Quarterfinalist	25th	24th	NCAA Final 32
	1996-97	28-7	80.0	11-5	Tied 2nd	Champion	4th	4th	NCAA Final 4
(72.8) 11 Final Fours	36 Years	879-254	77.6	364-1	36	13 ACC titles			2 NCAA titles
				(72.8	)				11 Final Fours

really liked that because she said, 'Phil, if he's not out here promising you that you will start, that means you go there and work hard and do the best that you can do, then he won't be out promising your job to another high school player.' And if you think about it, that made a lot of sense."

*Larry Brown:* "Nobody's done it better over a longer period of time than he has. He won in the '60s, '70s, '80s

and '90s and if you look at his teams, they've always been innovative, he hasn't been lost or left behind. He's always stayed ahead. He's kept young. He's learned to deal with all kinds of athletes and the changes we've all faced."

Smith was the winningest coach in the history of the NCAA Tournament with 65 victories (currently second). In 36 ACC Tournaments, he had a coaching record of 58-23, a winning percentage of .716.

Smith, who played for the legendary Phog

Allen at Kansas in the early 1950s, is one of only two men to both play on and coach an NCAA championship team. Smith was a member of the Jayhawk squad that won college basketball's top prize in 1952. He then coached the Tar Heels to national titles in 1982 and 1993. Knight is the other person to accomplish the feat. Bob Knight played on Ohio State's 1960 championship team and then coached Indiana to three titles.

After taking Carolina to the NCAA championship game in 1977, Smith was named National Coach of the Year by the NABC. He received similar honors from the U.S. Basketball Writers Association and Basketball Weekly in 1979 and from Medalist in 1982. He was named the Naismith National Coach of the Year in 1993 after leading the Tar Heels to the national crown.

In 1993, the Atlantic Coast Sportswriters Association named Smith the ACC Coach of the Year, an honor he received on seven other occasions as well–1967, 1968, 1971, 1976, 1977, 1979 and 1988.

## HISTORY CAROLINA BASKETBALL



UNC COACHING RECORD 164-58, nine seasons

EDUCATION ✓ St. John's ' 36

Frank McGuire & Bill Guthridge 🕰

COACHING HIGHLIGHTS ✓ Is the only coach in history to win ACC titles at two different schools. ✓ Is a member of the Naismith Hall of Fame ✓ Coached Carolina to the 1957 NCAA championship ✓ Was a three-time national coach of the year.

### **Frank McGuire**

Frank McGuire came to Chapel Hill prior to the 1952-53 season after five seasons at St. John's. His 1952 team had reached the NCAA championship game before losing to Kansas.

His nine-year record was 164-58. Carolina finished first or tied for first place in the Atlantic Coast Conference standings five times in this period.

> With his many contacts among New York high school coaches, he developed a pipeline of top talent for Carolina. This "underground railroad" brought players like Lennie Rosenbluth, Tommy Kearns, Pete Brennan, Joe Quigg and Bob Cunningham to Chapel Hill. They were the starters on McGuire's greatest team — the 1957 squad that went 32-0 and swept the NCAA title.

> McGuire also brought New York-area stars like York Larese, Doug Moe, Donnie

Walsh, Larry Brown and Billy Cunningham to Carolina.

The highlight of McGuire's Tar Heel career was the 1957 season. Rosenbluth was one of the national scoring leaders, averaging 28.0 points a game. Of Carolina's 32 victories, 13 were by 10 points or less.

The 1957 Final Four is regarded as one of the most exciting ever played. Carolina topped Michigan State, 74-40, in a triple-overtime semifinal game. The next game the Tar Heels had to go three overtimes again before outlasting Kansas, featuring Wilt Chamberlain, 54-53.

McGuire hired Dean Smith to be his top assistant prior to the 1958-59 season. Smith replaced McGuire when he moved to the NBA in 1961.

As coach of the Philadelphia Warriors, he led his team to a 49-31 record. The Warriors—with Hall of Famers Paul Arizin, Tom Gola and Chamberlain—lost to the Boston Celtics in the Eastern Conference finals.


McGuire returned to the college ranks for the 1964-65 season at South Carolina. He compiled a 283-142 record in 16 seasons with the Gamecocks. That gave him a career record of 549-236 in 30 years. He led South Carolina to its only ACC reg-

ular-season title in 1970 and only ACC Tournament championship in 1971.

McGuire, a member of the Naismith Hall of Fame, was the first coach in history to win 100 games at three schools and also to take two schools to the NCAA championship game. He remains the only man in history to win ACC titles at two schools.

He was named national coach of the year three times—in 1952 at St. John's, 1957 at Carolina and 1970 at South Carolina.

A banner honoring the 1957 perfect season was hung in the Smith Center in 2007.



McGuire led the Tar Heels to the 1957 NCAA title.

Seasons	Name	No. of Years	W-I	Pct.
			=	
1911-14	Nat Cartmell	4	25-24	51.0
1915-16	Charles Doak	2	18-16	52.9
1917-19	Howell Peacock	3	23-14	62.2
1920-21	Fred Boye	2	19-17	52.8
1922-23	No Coach	2	30-7	81.1
1924	Norman Shepard	1	26-0	100.0
1925	Monk McDonald	1	20-5	80.0
1926	Harlan Sanborn	1	20-5	80.0
1927-31	James Ashmore	5	80-37	68.4
1932-35	George Shepard	4	69-16	81.2
1936-39	Walter Skidmore	4	65-25	72.2
1940-44	Bill Lange	5	85-41	67.5
1945-46	Ben Carnevale	2	52-11	82.5
1947-52	Tom Scott	6	100-65	60.6
1953-61	Frank McGuire	9	164-58	73.9
1962-97	Dean Smith	36	879-254	77.6
1997-2000	Bill Guthridge	3	80-28	74.1
2000-03	Matt Doherty	3	53-43	55.2
2003-present	Roy Williams	5	142-33	81.1
Totals	÷	98	1,950-699	73.6

### **Bill Guthridge**

Bill Guthridge led the Tar Heels to two Final Fours in three years as head coach and was consensus National Coach of the Year in 1998. He won more games than any college head coach in history after two seasons and tied Everett Case for most coaching victories \_\_\_\_\_\_\_\_\_ after three years. He played or coached in 14

HEAD COACHING RECORD 80-28, three seasons

EDUCATION ✓ B.S., Mathematics Kansas State '60 ✓ M.A., Education Kansas State '63

COACHING HIGHLIGHTS ✓ Won more games (58) in his first two years than any coach in NCAA history and shares the NCAA record for most wins by a three-year coach (80). ✓ Was just the second coach in history to lead teams to two Final Fours in his first three seasons as a head coach. ✓ Was the consensus national

Was the consensus haubrain coach of the year in 1997-98.
 Was a part of 14 Final Fours, including one as a player, 11 as an assistant coach and two as a head coach.

Final Fours, more than any person in NCAA history. That includes two as a head coach at Carolina, 10 as a Tar Heel assistant coach, and one each as a player and assistant coach at his alma mater, Kansas State. Guthridge was Dean Smith's assistant for 30 years. He joined the UNC staff in 1967

30 years. He joined the UNC staff in 1967 after five years as assistant to Tex Winter at Kansas State. In his 33 seasons at Carolina, the Tar Heels won two NCAA championships (1982 and 1993), played in 12 Final Fours, won the ACC Tournament championship 13 times and played in the ACC Tournament championship game a total of 22 times.

He was a part of 867 wins in 33 seasons at Carolina and 960 college coaching victories overall, including 93 wins on the staff at Kansas State. He was on the sidelines for a record 73 NCAA Tournament victories, in-

cluding 71 at Carolina and two at Kansas State.

The Parsons, Kan., native posted an 80-28 record in three seasons as Carolina's head coach. Guthridge led the 1998 and 2000 UNC teams Tom Copeland/News & Record to the Final Four becoming just



to the Final Four, becoming just the second man in history to lead teams to two Final Fours in his first three seasons as a head coach. He was the consensus National Coach of the Year in 1997-98. That year, UNC went 34-4 and Guthridge set the NCAA record for wins by a first-year head coach with 34. He led UNC to the 1998 ACC Tournament championship and was the ACC Coach of the Year.

He coached 1997-98 National Player of the Year Antawn Jamison and 1998-99 NBA Rookie of the Year Vince Carter. In his tenure at UNC, he coached five National Players of the Year, six ACC Players of the Year, five ACC Rookies of the Year and 28 first-team All-ACC players. He also coached 66 players who were selected in the NBA and/or ABA Drafts.

Guthridge was an assistant coach under Dean Smith in 1976 when the United States won the Olympic gold medal in Montreal.

A banner honoring his many contributions to UNC basketball hangs in the rafters of the Smith Center. The Tar Heels' lockerroom was dedicated in his honor in 2007.

## **CAROLINABASKETBALLHISTORY**





#### NCAA Tournament Appearances (40) 1941, 1946, 1957, 1959, 1967, 1968, 1969, 1972, 1975, 1976, 1977, 1978, 1979, 1980, 1981, 1982, 1983, 1984, 1985, 1986, 1987, 1988, 1989, 1990, 1991, 1992, 1993, 1994, 1995, 1996, 1997, 1998, 1999, 2000, 2001, 2004, 2005, 2006, 2007, 2008

#### NCAA Championships (4) 1957, 1982, 1993, 2005

NCAA Championship Game Appearances (8) 1946, 1957, 1968, 1977, 1981, 1982, 1993, 2005

NCAA Final Four Appearances (17) 1946, 1957, 1967, 1968, 1969, 1972, 1977, 1981, 1982, 1991, 1993, 1995, 1997, 1998, 2000, 2005, 2008

### NCAA Elite Eight Appearances (23)

1941, 1946, 1957, 1967, 1968, 1969, 1972, 1977, 1981, 1982, 1983, 1985, 1987, 1988, 1991, 1993, 1995, 1997, 1998, 2000, 2005, 2007, 2008

### NCAA Sweet 16 Appearances (28)

1946, 1957, 1967, 1968, 1969, 1972, 1975, 1977, 1981, 1982, 1983, 1984, 1985, 1986, 1987, 1988, 1989, 1990, 1991, 1992, 1993, 1995, 1997, 1998, 2000, 2005, 2007, 2008







## , HISTORY CAROLINA BASKETBALL

### CAROLINA VS. OPPONENTS IN THE NCAA TOURNAMENT

Opponent	Record	Last Played
Air Force	1-0	2004
Alabama-Birmingham	1-0	1986
Alabama	2-1	1992
Arizona	0-2	1997
Arkansas	2-2	2008
Auburn	1-0	1985
Boston College	2-1	1994
California	1-0	1997
Canisius	1-0	1957
Cincinnati	1-0	1993
Colorado	1-0	1997
Connecticut	1-0	1998
Dartmouth	0-1	1941
Davidson	2-0	1969
Dayton	0-1	1967
Drake	0-1	1969
Dusquene	1-0	1969
East Carolina	1-0	1993
Eastern Kentucky	1-0	2007
Eastern Michigan	1-0	1991
Fairfield	1-0	1997
Florida	0-1	2000
Florida State	0-1	1972
George Mason	0-1	2006
Georgetown	2-1	2007
Georgia	0-1	1983
Houston	1-1	1992
Illinois	1-0	2005
Indiana	0-2	1984
Iowa State	2-0	2005
James Madison	2-0	1983
Kansas	2-2	2008
Kansas State	1-0	1981
Kentucky	2-0	1995
Liberty	1-0	1994
Louisville	3-1	2008
Loyola Marymount	1-0	1988
Marquette	0-1	1977
Miami (Ohio)	1-0	1992
Michigan	3-1	1993
Michigan State	4-0	2007
Middle Tennessee State	1-0	1985
Missouri	1-0	2000

Mount St. Mary's	1-0	2008
Murray State	2-0	2006
Navy	1-1	1998
New Mexico State	1-0	1975
New Orleans	1-0	1996
New York	1-0	1946
North Texas	1-0	1988
Northeastern	1-0	1991
Notre Dame	3-0	1987
Oakland	1-0	2005
Ohio State	3-1	1992
Oklahoma	1-0	1990
Oklahoma A&M	0-1	1946
Pennsylvania	2-1	1987
Penn State	0-1	2001
Pittsburgh	1-1	1981
Princeton	2-0	2001
Purdue	1-1	1977
Rhode Island	1-0	1993
San Francisco	0-1	1978
South Carolina	1-0	1972
Southern	1-0	1989
Southern California (USC)	1-0	2007
St. Bonaventure	1-0	1968
Southwest Missouri St.	1-0	1990
Stanford	1-0	2000
Syracuse	1-2	1987
Temple	2-0	1991
Tennessee	1-0	2000
Texas	0-1	2004
Texas A&M	0-1	1980
Texas Tech	0-1	1996
Tulsa	1-0	2000
UCLA	1-1	1989
UNC Charlotte	1-0	1998
UNLV	1-0	1977
Utah	2-1	1998
Villanova	3-1	2005
Virginia	1-0	1981
Washington State	1-0	2008
Weber State	0-1	1999
Wisconsin	1-0	2005
Yale	1-0	1957
Total	96-39	

- 1	П	I.	von	Ir



Tar Heels thank the crowd after winning the 2008 NCAA East Regional in Charlotte.



Carolina reached its fourth Final Four in six years in 1972.

HOW UNC PERFORMS (by seed)			
Seed	W-L	Year(s)	
1	41-9	1979, 1982, 1984, 1987, 1991,	
		1993, 1994, 1997, 1998, 2005,	
		2007, 2008	
2	19-7	1981, 1983, 1985, 1988, 1989,	
		1995, 2001	
3	3-4	1980, 1986, 1999, 2006	
4	2-1	1992	
6	2-2	1996, 2004	
8	6-2	1990, 2000	

UNC VS. SEEDS			
		RNAMENT PLAY	
Seed	W-L	Last Faced (opponent)	
1	7-3	2008 (Kansas)	
2 3 4 5 6 7 8 9	3-5	2007 (Georgetown)	
3	5-5	2008 (Louisville)	
4	5-4	2008 (Washington State)	
5	6-1	2007 (USC)	
6	5-1	2005 (Wisconsin)	
7	4-1	2001 (Penn State)	
8	4-1	1998 (UNC Charlotte)	
9	9-2	2008 (Arkansas)	
10	4-0	1991 (Temple)	
11	3-1	2006 (George Mason)	
12	1-0	1991 (Eastern Michigan)	
13	1-0	1992 (Miami of Ohio)	
14	2-1	2006 (Murray State)	
15	5-0	2001 (Princeton)	
16	9-0	2008 (Mount St. Mary's)	

### UNC'S WON-LOSS RECORD AT NCAA TOURNAMENT SITES

AT NCAA TOU	JRNAMENT	SITES
Site	Record	Last
Atlanta, Ga.	3-2	1989
Austin, Texas	4-0	2000
Birmingham, Ala.	5-1	2000
Charlotte, N.C.	9-0	2008
Cincinnati, Ohio	2-0	1992
College Park, Md.	6-0	1977
Dallas, Texas	0-1	1990
Dayton, Ohio	1-2	2006
Denton, Texas	0-1	1980
Denver, Colo.	1-1	2004
East Rutherford, N.J.	6-2	2007
El Paso, Texas	1-0	1981
Greensboro, N.C.	3-0	1998
Hartford, Conn.	2-0	1998
Houston, Texas	0-1	1986
Indianapolis, Ind.	0-3	2000
Kansas City, Mo.	2-0	1957
Landover, Md.	1-1	1994
Lexington, Ky.	0-2	1992
Los Angeles, Calif.	2-2	1972
Louisville, Ky.	0-4	1969
Madison, Wis.	0-2	1941
Morgantown, W.Va.	2-0	1972
New Orleans, La.	5-1	2001
New York, N.Y.	3-2	1959
Ogden, Utah	2-0	1986
Philadelphia, Pa.	3-1	1981
Providence, R.I.	1-1	1975
Raleigh, N.C.	7-1	2008
Richmond, Va.	1-1	1996
St. Louis, Mo.	2-0	2005
Salt Lake City, Utah	4-0	1988
San Antonio, Texas	0-2	2008
Seattle, Wash.	1-3	1999
South Bend, Ind.	2-0	1985
Syracuse, N.Y.	7-1	2005
Tallahassee, Fla.	2-0	1995
Tempe, Ariz.	0-1	1978
Winston Salem, N.C.	6-0	2007
Totals	96-39	



< IarHeelBlue.com>

### **North Carolina in the NCAA Tournament**

Year	Date	Round	Opponent (Seeds-UNC/Opp.)	W/L	Score	Site	Arena
1941	March 21	East Semifinal	Pittsburgh	L	20-26	Madison, Wis.	Wisconsin Field House
1941	March 22	East Consolation	Dartmouth	L	59-60	Madison, Wis.	Wisconsin Field House
10.10	Marsh 04			14/	F7 40	Navy Varia, NIV	Madia a Osuara Osudar
1946	March 21	East Semifinal	NYU Ohio Chata	W	57-49	New York, N.Y.	Madison Square Garden
1946	March 23	FF- East Final	Ohio State	W (ot)		New York, N.Y.	Madison Square Garden
1946	March 26	FF- National Championship	Oklahoma A&M	L	40-43	New York, N.Y.	Madison Square Garden
1957	March 12	East First	Yale	W	90-74	New York, N.Y.	Madison Square Garden
1957	March 12 March 15	East Semifinal	Canisius	W	90-74 87-75	Philadelphia, Pa.	Palestra
1957	March 16	East Final	Syracuse	Ŵ	67-58	Philadelphia, Pa.	Palestra
1957	March 22	FF- National Semifinal		W (3ot)		Kansas City, Mo.	Municipal Auditorium
1957	March 23	FF- National Championship		W (3ot)		Kansas City, Mo.	Municipal Auditorium
				(000)	0.00	nanouo ony, mor	
1959	March 10	East First Round	Navy	L	63-76	New York, N.Y.	Madison Square Garden
							·
1967	March 17	East Semifinal	Princeton	W (ot)	78-70	College Park, Md.	Cole Field House
1967	March 18	East Final	Boston College	W	96-80	College Park, Md.	Cole Field House
1967	March 24	FF- National Semifinal	Dayton	L	62-76	Louisville, Ky.	Freedom Hall
1967	March 25	FF- National Consolation	Houston	L	62-84	Louisville, Ky.	Freedom Hall
1968	March 15	East Semifinal	St. Bonaventure	W	91-72	Raleigh, N.C.	Reynolds Coliseum
1968	March 16	East Final	Davidson	W	70-66	Raleigh, N.C.	Reynolds Coliseum
1968	March 22	FF- National Semifinal	Ohio State	w	80-66	Los Angeles, Calif.	Sports Arena
1968	March 23	FF- National Championship	UCLA	L	55-78	Los Angeles, Calif.	Sports Arena
1969	March 13	East Semifinal	Duquesne	W	79-78	College Park, Md.	Cole Field House
1969	March 15	East Final	Davidson	W	87-85	College Park, Md.	Cole Field House
1969	March 20	FF- National Semifinal	Purdue	L	65-92	Louisville, Ky.	Freedom Hall
1969	March 22	FF- National Consolation	Drake	L	84-104	Louisville, Ky.	Freedom Hall
1000	Maron 22		Brake	-	04 104	Louisvine, rty.	
1972	March 16	East Semifinal	South Carolina	W	92-69	Morgantown, W. Va.	WVU Coliseum
1972	March 18	East Final	Penn	W	73-59	Morgantown, W. Va.	WVU Coliseum
1972	March 23	FF- National Semifinal	Florida State	L	75-79	Los Angeles, Calif.	Sports Arena
1972	March 25	FF- National Consolation	Louisville	W	105-91	Los Angeles, Calif.	Sports Arena
1975	March 15	East First	New Mexico State	W	93-69	Charlotte, N.C.	Charlotte Coliseum
1975	March 20	East Semifinal	Syracuse	L	76-78	Providence, R.I.	Providence Civic Center
1975	March 22	East Consolation	Boston College	W	110-90	Providence, R.I.	Providence Civic Center
4070	Marsh 10	NAide and First			04 70	Deuter Ohie	
1976	March 13	Mideast First	Alabama	L	64-79	Dayton, Ohio	University of Dayton Arena
1977	March 12	East First	Purdue	W	69-66	Raleigh, N.C.	Reynolds Coliseum
1977	March 17	East Semifinal	Notre Dame	Ŵ	79-77	College Park, Md.	Cole Field House
1977	March 19	East Final	Kentucky	Ŵ	79-72	College Park, Md.	Cole Field House
1977	March 26	FF- National Semifinal	UNLV	Ŵ	84-83	Atlanta, Ga.	Omni
1977	March 28	FF- National Championship	Marquette	L	59-67	Atlanta, Ga.	Omni
						,	
1978	March 11	West Second	San Francisco	L	64-68	Tempe, Ariz.	University Activities Center
							-
1979	March 11	East Second	Penn (1/9)	L	71-72	Raleigh, N.C.	Reynolds Coliseum
1980	March 9	Midwest Second	Texas A&M (3/6)	L (2ot)	61-78	Denton, Texas	NTSU Coliseum
1981	March 15	West Second	Pittsburgh (2/10)	W	74-57	El Paso, Texas	Special Events Center
1981	March 19	West Semifinal	Utah (2/3)	W	61-56	Salt Lake City, Utah	Special Events Center
1981	March 21	West Final	Kansas State (2/8)	W	82-68	Salt Lake City, Utah	Special Events Center
1981	March 28	FF- National Semifinal	Virginia (2/1)	W	78-65	Philadelphia, Pa.	Spectrum
1981	March 30	FF- National Championship	Indiana (2/3)	L	50-63	Philadelphia, Pa.	Spectrum
1982	March 13	East Second	James Madison (1/9)	W	52-50	Charlotte, N.C.	Charlotte Coliseum
1982	March 19	East Second East Semifinal	Alabama (1/4)	W	52-50 74-69	Raleigh, N.C.	Reynolds Coliseum
1982	March 21	East Final	Villanova (1/3)	W	74-09	Raleigh, N.C.	Reynolds Coliseum
1982	March 27	FF- National Semifinal	Houston (1/6)	Ŵ	68-63	New Orleans, La.	Superdome
1982	March 29	FF- National Championship	Georgetown (1/1)	Ŵ	63-62	New Orleans, La.	Superdome
			<b>J</b>	-		,	

CAROLIN



2008-09 💮 109


TarHeelBlue.com

# HISTORY CAROLINA BASKET BALL

<u>~</u>								
B	Year	Date	Round	Opponent (Seeds-UNC/Opp.)	W/L	Score	Site	Arena
J	1983	March 19	East Second	James Madison (2/10)	W	68-49	Greensboro, N.C.	Greensboro Coliseum
	1983	March 25	East Semifinal	Ohio State (2/3)	W	64-51	Syracuse, N.Y.	Carrier Dome
	1983	March 27	East Final	Georgia (2/4)	L	77-82	Syracuse, N.Y.	Carrier Dome
NCAA TOURNAMENT RESULTS	1984	March 17	East Second	Temple (1/8)	W	77-66	Charlotte, N.C.	Charlotte Coliseum
2	1984	March 22	East Semifinal	Indiana (1/4)	L	68-72	Atlanta, Ga.	Omni
N.								
Ξ	1985	March 14	Southeast First	Middle Tennessee State (2/15)	W	76-57	South Bend, Ind.	Joyce Athletic Center
Ą	1985	March 16	Southeast Second	Notre Dame (2/7)	W	60-58	South Bend, Ind.	Joyce Athletic Center
R	1985	March 22	Southeast Semifinal	Auburn (2/11)	W	62-56	Birmingham, Ala.	Jefferson Coliseum
ē	1985	March 24	Southeast Final	Villanova (2/8)	L	44-56	Birmingham, Ala.	Jefferson Coliseum
7	1986	March 13	West First	Utah (3/14)	W	84-72	Ogden, Utah	Dee Events Center
₹	1986	March 15	West Second	Alabama-Birmingham (3/6)	Ŵ	77-59	Ogden, Utah	Dee Events Center
Ľ	1986	March 20	West Semifinal	Louisville (3/2)	L	79-94	Houston, Texas	Summit
2				, , , , , , , , , , , , , , , , , , ,			,	
	1987	March 12	East First	Penn (1/16)	W	113-82	Charlotte, N.C.	Charlotte Coliseum
	1987	March 14	East Second	Michigan (1/9)	W	109-97	Charlotte, N.C.	Charlotte Coliseum
	1987	March 19	East Semifinal	Notre Dame (1/5)	W	74-68	East Rutherford, N.J.	Meadowlands
	1987	March 21	East Final	Syracuse (1/2)	L	75-79	East Rutherford, N.J.	Meadowlands
	1000	Marah 17	Moot First	North Texas State (2/15)	14/	02.65	Calt Laka City Litab	Huntomon Contor
	1988 1988	March 17 March 19	West First West Second	Loyola Marymount (2/10)	W W	83-65 123-97	Salt Lake City, Utah Salt Lake City, Utah	Huntsman Center Huntsman Center
	1988	March 25	West Semifinal	Michigan (2/3)	Ŵ	78-69	Seattle, Wash.	Kingdome
	1988	March 27	West Final	Arizona (2/1)	L	52-70	Seattle, Wash.	Kingdome
	1000				-	02 70		Tangaome
	1989	March 17	Southeast First	Southern (2/15)	W	93-79	Atlanta, Ga.	Omni
	1989	March 19	Southeast Second	UCLA (2/7)	W	88-81	Atlanta, Ga.	Omni
	1989	March 23	Southeast Semifinal	Michigan (2/3)	L	87-92	Lexington, Ky.	Rupp Arena
	1000					<u></u>	• ·· · ·	<b>F</b> : <b>O</b> :
	1990	March 15	Midwest First	SW Missouri State (8/9)	W	83-70	Austin, Texas	Erwin Center
	1990 1990	March 17 March 22	Midwest Second Midwest Semifinal	Oklahoma (8/1) Arkansas (8/4)	W L	79-77 73-96	Austin, Texas Dallas, Texas	Erwin Center Reunion Arena
	1990		Midwest Seminal	Alkalisas (0/4)	L	75-90	Dallas, Texas	Reunion Arena
	1991	March 15	East First	Northeastern (1/16)	W	101-66	Syracuse, N.Y.	Carrier Dome
	1991	March 17	East Second	Villanova (1/9)	Ŵ	84-69	Syracuse, N.Y.	Carrier Dome
	1991	March 22	East Semifinal	Eastern Michigan (1/12)	W	93-67	East Rutherford, N.J.	Meadowlands
	1991	March 24	East Final	Temple (1/10)	W	75-72	East Rutherford, N.J.	Meadowlands
	1991	March 30	FF- National Semifinal	Kansas (1/3)	L	73-79	Indianapolis, Ind.	Hoosier Dome
	1000	March 10	Courth a part First	Miami (Ohia) (4/42)	14/	<u> </u>	Cincinnati Ohio	Diverfrent Celie
	1992 1992	March 19 March 21	Southeast First Southeast Second	Miami (Ohio) (4/13) Alabama (4/5)	W W	68-63 64-55	Cincinnati, Ohio Cincinnati, Ohio	Riverfront Coliseum Riverfront Coliseum
	1992	March 27	Southeast Semifinal	Ohio State (4/1)	L	73-80	Lexington, Ky.	Rupp Arena
	1002				-	10 00	Lexington, rty.	
	1993	March 18	East First	East Carolina (1/16)	W	85-65	Winston-Salem, N.C.	Joel Coliseum
	1993	March 20	East Second	Rhode Island (1/8)	W	112-67	Winston-Salem, N.C.	Joel Coliseum
	1993	March 26	East Semifinal	Arkansas (1/4)	W	80-74	East Rutherford, N.J.	Meadowlands
	1993	March 28	East Final	Cincinnati (1/2)	W (ot)	75-68	East Rutherford, N.J.	Meadowlands
	1993	April 3	FF- National Semifinal	Kansas (1/2)	W	78-68	New Orleans, La.	Superdome
	1993	April 5	FF- National Championship	Michigan (1/1)	W	77-71	New Orleans, La.	Superdome
	1994	March 18	East First	Liberty (1/16)	W	71-51	Landover, Md.	US Air Arena
	1994	March 20	East Second	Boston College (1/9)	L	72-75	Landover, Md.	US Air Arena
	-	-				-	· -	
	1995	March 17	Southeast First	Murray State (2/15)	W	80-70	Tallahassee, Fla.	Leon County Civic Center
	1995	March 19	Southeast Second	Iowa State (2/7)	W	73-51	Tallahassee, Fla.	Leon County Civic Center
	1995	March 23	Southeast Semifinal	Georgetown (2/6)	W	74-64	Birmingham, Ala.	Jefferson Civic Center
	1995	March 25	Southeast Final	Kentucky (2/1)	W	74-61	Birmingham, Ala.	Jefferson Civic Center
$\wedge$	1995	April 1	FF- National Semifinal	Arkansas (2/2)	L	68-75	Seattle, Wash.	Kingdome
	1996	March 15	East First	New Orleans (6/11)	W	83-62	Richmond, Va.	Richmond Coliseum
ue.c	1996	March 17	East Second	Texas Tech (6/3)	L	73-92	Richmond, Va.	Richmond Coliseum
TarHeelBlue.com					-			
rHe	1997	March 13	East First	Fairfield (1/16)	W	82-74	Winston-Salem, N.C.	Joel Coliseum
PI	1997	March 15	East Second	Colorado (1/9)	W	73-56	Winston-Salem, N.C.	Joel Coliseum
	1997	March 21	East Semifinal	California (1/5)	W	63-57	Syracuse, N.Y.	Carrier Dome
	1997	March 23	East Final	Louisville (1/6)	W	97-74	Syracuse, N.Y.	Carrier Dome
	1997	March 29	FF- National Semifinal	Arizona (1/4)	L	58-66	Indianapolis, Ind.	RCA Dome

CARDLANABASKETBALL

1	200			CARULINA	D	ADIA	BIDAL	INDIAN
	Year	Date	Round	Opponent (Seeds-UNC/Opp.)	W/L	Score	Site	Arena
	1998	March 12	East First	Navy (1/16)	W	88-52	Hartford, Conn.	Hartford Civic Center
	1998	March 14	East Second	UNC Charlotte (1/8)	W (ot)	93-83	Hartford, Conn.	Hartford Civic Center
	1998	March 19	East Semifinal	Michigan State (1/4)	W	73-58	Greensboro, N.C.	Greensboro Coliseum
	1998	March 21	East Final	Connecticut (1/2)	W	75-64	Greensboro, N.C.	Greensboro Coliseum
	1998	March 28	FF- National Semifinal	Utah (1/2)	L	59-66	San Antonio, Texas	Alamodome
	1999	March 11	West First	Weber State (3/14)	L	74-76	Seattle, Wash.	Key Arena
	2000	March 17	South First	Missouri (8/9)	W	84-70	Birmingham, Ala.	Jefferson Civic Center
	2000	March 19	South Second	Stanford (8/1)	W	60-53	Birmingham, Ala.	Jefferson Civic Center
	2000	March 24	South Semifinal	Tennessee (8/4)	W	74-69	Austin, Texas	Erwin Center
	2000	March 26	South Final	Tulsa (8/7)	W	59-55	Austin, Texas	Erwin Center
	2000	April 3	FF- National Semifinal	Florida (8/5)	L	59-71	Indianapolis, Ind.	RCA Dome
	2001	March 16	South First	Princeton (2/15)	W	70-48	New Orleans, La.	Superdome
	2001	March 18	South Second	Penn State (2/7)	L	74-82	New Orleans, La.	Superdome
	2004	March 18	South First	Air Force (6/11)	W	63-52	Denver, Colo.	Pepsi Center
	2004	March 20	South Second	Texas (6/3)	L	75-78	Denver, Colo.	Pepsi Center
	2005	March 18	East First	Oakland (Mich.) (1/16)	W	96-68	Charlotte, N.C.	Charlotte Coliseum
	2005	March 20	East Second	Iowa State (1/8)	W	92-65	Charlotte, N.C.	Charlotte Coliseum
	2005	March 25	East Semifinal	Villanova (1/5)	W	67-66	Syracuse, N.Y.	Carrier Dome
	2005	March 27	East Final	Wisconsin (1/6)	W	88-82	Syracuse, N.Y.	Carrier Dome
	2005	April 2	FF- National Semifinal	Michigan State (1/5)	W	87-71	St. Louis, Mo.	Edward Jones Dome
	2005	April 4	FF- National Championship	Illinois (1/1)	W	75-70	St. Louis, Mo.	Edward Jones Dome
	2006	March 17	East First	Murray State (3/14)	W	69-65	Dayton, Ohio	University of Dayton Arena
	2006	March 19	East Second	George Mason (3/11)	L	60-65	Dayton, Ohio	University of Dayton Arena
	2007	March 15	East First	Eastern Kentucky (1/16)	W	86-65	Winston-Salem, N.C.	Joel Coliseum
	2007	March 17	East Second	Michigan State (1/9)	W	81-67	Winston-Salem, N.C.	Joel Coliseum
	2007	March 23	East Semifinal	Southern California (1/5)	W	74-64	East Rutherford, N.J.	Meadowlands
	2007	March 25	East Final	Georgetown (1/2)	L (ot)	84-96	East Rutherford, N.J.	Meadowlands
	2008	March 21	East First	Mount St. Mary's (1/16)	W	113-74	Raleigh, N.C.	RBC Center
	2008	March 23	East Second	Arkansas (1/9)	W	108-77	Raleigh, N.C.	RBC Center
	2008	March 27	East Semifinal	Washington State (1/4)	W	68-47	Charlotte, N.C.	Bobcats Arena
	2008	March 29	East Final	Louisville (1/3)	W	83-73	Charlotte, N.C.	Bobcats Arena
	2008	April 5	FF- National Semifinal	Kansas (1/1)	L	66-84	San Antonio, Texas	Alamodome



Marvin Williams slams home two points in the 2005 NCAA championship game.



Reyshawn Terry dunks in the 2006 win over Murray State.



Wes Miller and Wayne Ellington celebrate a win during the 2007 NCAA Tournament run.



NCAA TOURNAMENT RESULTS

The 2008 Tar Heels beat Louisville in the East Regional final to reach their 17th Final Four.



2008

# HISTORY

#### **TEAM PERFORMANCES**

#### Points

123 vs. Loyola Marymount, 1988 (West 2nd Round) 113 vs. Pennsylvania, 1987 (East 1st Round) 113 vs. Mount St. Mary's, 2008 (East 1st Round) 112 vs. Rhode Island, 1993 (East 2nd Round) 110 vs. Boston College, 1975 (East 3rd Place) Most Points by an Opponent 104 by Drake, 1969 (NCAA 3rd Place)

**Field Goals** 49 vs. Loyola Marymount, 1988 (West 2nd Round) 44 vs. Boston College, 1975 (East 3rd Place) 44 vs. Arkansas, 2008 (East 2nd Round) 43 vs. Mount St. Mary's, 2008 (East 1st Round) 42 vs. Rhode Island, 1993 (East 2nd Round) Most Field Goals by an Opponent 45 by Drake, 1969 (NCAA 3rd Place)

#### **Field Goals Attempted**

91 vs. Ohio State, 1946 (East Finals)
88 vs. Michigan State, 1957 (NCAA Semifinals)
85 vs. Houston, 1967 (NCAA 3rd Place)
77 vs. Boston College, 1975 (East 3rd Place)
77 vs. Southern California, 2007 (East Semifinals)
Most Field Goals Attempted by an Opponent
103 by Loyola Marymount, 1988 (West 2nd Round)


#### **Field Goal Percentage**

- 79.0 vs. Loyola Marymount (49-62), 1988
- (West 2nd Round)

ACAA TOURNAMENT RECORDS 🕰

- 67.7 vs. Arkansas (44-65), 2008 (East 2nd Round) 65.8 vs. James Madison (25-38), 1983
- (East 2nd Round)
- 65.4 vs. Notre Dame (34-52), 1987 (East Semifinals) 65.3 vs. Syracuse (32-49), 1975 (East Semifinals)
- Top Field Goal Percentage by an Opponent 66.7 by Notre Dame (30-45), 1977 (East Semifinals)

Bob Leverone



Deon Thompson and Carolina scored 113 points against Mount St. Mary's in the 2008 NCAA first round.

#### **Free Throws Made**

33 vs. Syracuse, 1957 (East Finals) 33 vs. Louisville, 1972 (NCAA 3rd Place) 33 vs. Kentucky, 1977 (East Finals) 33 vs. Pennsylvania, 1987 (East 1st Round) 32 vs. Princeton, 1967 (East Semifinals)

Most Free Throws by an Opponent 30 by Texas A&M, 1980 (Midwest 2nd Round)

#### **Free Throws Attempted**

Most Free Throws Attempted by an Opponent
40 vs. South Carolina, 1972 (East Semifinals)
40 vs. Yale, 1957 (East 1st Round)
43 vs. Princeton, 1967 (East Semifinals)
44 vs. Louisville, 1972 (NCAA 3rd Place)
45 vs. Pennsylvania, 1987 (East 1st Round)
45 vs. Syracuse, 1957 (East Finals)

48 by Texas A&M, 1980 (Midwest 2nd Round)

#### **Free Throw Percentage** (at least 10 attempts)

91.7 vs. Kentucky (33-36), 1977 (East Finals) 90.0 vs. Ohio State (18-20), 1992 (Southeast

Semifinals) 89.5 vs. Notre Dame (17-19), 1977 (East Semifinals) 88.2 vs. Georgia (15-17), 1983 (East Finals)

88.0 vs. Ohio State (22-25), 1983 (East Semifinals)

Top Free Throw Percentage by an Opponent 100.0 by Villanova (12-12), 1991 (East 2nd Round)

#### Rebounds

64 vs. Princeton, 1967 (East Semifinals)
57 vs. Navy, 1998 (East 1st Round)
56 vs. Loyola Marymount, 1988 (West 2nd Round)
55 vs. Missouri, 2000 (South 1st Round)
53 vs. St. Bonaventure, 1968 (East Semifinals)
53 vs. Ohio State, 1968 (NCAA Semifinals)
53 vs. Alabama-Birmingham, 1986 (West 2nd Round)
Most Rehounds by an Opponent

epounds by an Opponent 76 by Houston, 1967 (NCAA 3rd Place)

#### Personal Fouls

Most Personal Fouls by an Opponent	-
26 vs. Louisville, 1986 (West Semifinals)	
26 vs. Georgia, 1983 (East Finals)	
27 vs. Kansas, 1991 (NCAA Semifinals)	
27 vs. Indiana, 1984 (East Semifinals)	_
27 vs. Florida State, 1972 (NCAA Semifinals)	_
36 vs. Texas A&M, 1980 (Midwest 2nd Round)	_

31 by Louisville, 1972 (NCAA 3rd Place)

16 vs. Alabama, 1976 (Mideast 1st Round)					
15 vs. New Mexico State, 1975 (East 1st Round)					
14 vs. Iowa State, 2005 (East 2nd Round)					
13 vs. Villanova, 1991 (East 2nd Round)					
12 vs. San Francisco, 1978 (West 1st Round)					
12 vs. Louisville, 1997 (East Finals)					
Most Steals by an Opponent					
18 by Penn State, 2001 (South 2nd Round)					

#### Turnovers

36 vs. Drake, 1969 (NCAA 3rd Place)
30 vs. Louisville, 1972 (NCAA 3rd Place)
27 vs. UNLV, 1977 (NCAA Semifinals)
26 vs. Purdue, 1969 (NCAA Semifinals)
26 vs. Florida State, 1972 (NCAA Semifinals)
26 vs. Loyola Marymount, 1988 (West 2nd Round)
Mand Trans the an Oran anal

Most Turnovers by an Opponent 28 by New Mexico State, 1975 (East 1st Round)

#### **Fewest Turnovers**

2 vs. Fairfield, 1997 (East 2nd Round) 7 vs. San Francisco, 1978 (West 1st Round) 7 vs. UCLA, 1989 (Southeast 2nd Round) 7 vs. Temple, 1991 (East Finals)

#### 7 vs. Arkansas, 2008 (East 2nd Round)

	⊢еи	est Iu	urnovers	by an	Oppo	nent
5 by	Auburn,	1985	(Southeas	st Sem	ifinals)	

5 by Michigan State, 1998 (East Semifinals)

#### Winning Margin

45 vs. Rhode Island (112-67), 1993 (East 2nd Round) 39 vs. Mount St. Mary's (113-74), 2008 (East 1st Round)

- 36 vs. Navy (88-52), 1998 (East 1st Round)
- 35 vs. Northeastern (101-66), 1991 (East 1st Round)
- 31 vs. Pennsylvania (113-82), 1987 (East 1st Round)
- 31 vs. Arkansas (108-77), 2008 (East 2nd Round)
  - Highest Winning Margin by an Opponent

27 by Purdue (92-65), 1969 (NCAA Semifinals)

#### **Rebound Margin**

- 26 vs. Mount St. Mary's (48-22), 2008 (East 1st Round)
- 25 vs. Missouri (55-30), 2000 (South 1st Round)
- 24 vs. Navy (57-33), 1998 (East 1st Round)
- 22 vs. Eastern Kentucky (38-16), 2007
  - (East 1st Round)

21 vs. Boston College (52-31), 1975 (East 3rd Place)

- 21 vs. Colorado (52-31), 1997 (East 2nd Round)
- Highest Rebound Margin by an Opponent
- 24 by Houston (76-52), 1967 (NCAA 3rd Place)

#### **Blocked Shots**

11	VS.	Georgetown,	1995	(Southeast Semifinals)

- 10 vs. Temple, 1984 (East 2nd Round)
- 10 vs. Middle Tennessee St., 1985

(Southeast 1st Round)

- 10 vs. George Mason, 2006 (East. 2nd Round)
- 9 vs. Tennessee, 2000 (South Semifinals)
- Most Blocked Shots by an Opponent
- 11 by Georgetown, 2007 (East Finals)

#### **Three-Point Field Goals Made**

12 vs. Oakland, 2005 (Syracuse 1st Round) 10 on five occasions, most recently vs. George Mason, 2006 (East 2nd Round)

Most 3-Point Field Goals Made by an Opponent 14 by Weber State, 1999 (West 1st Round)

#### **Three-Point Field Goal Attempts**

30 vs. George Mason, 2006 (East 2nd Round) 28 vs. Arkansas, 1995 (NCAA Semifinals) 28 vs. Texas, 2004 (South 2nd Round) 26 vs. Texas Tech, 1996 (East 2nd Round) 25 vs. Iowa State, 2005 (Syracuse 2nd Round)

Most 3-Point Field Goal Attempts by an Opponent 40 by Illinois, 2005 (NCAA Final)

#### **Three-Point Field Goal Percentage** (at least 7 attempts)

- 71.4 vs. Kansas (5-7), 1993 (NCAA Semifinals)
- 70.0 vs. Oklahoma (7-10), 1990 (Midwest 2nd Round)
- 66.7 vs. Loyola Marymount (6-9), 1988
- (West 2nd Round)
- 66.7 vs. Eastern Michigan (6-9), 1991 (East Semifinals)
- 63.2 vs. Oakland (12-19), 2005 (Syracuse 1st Round)
- Highest 3-Point Field Goal Pct. by an Opponent
- 57.1 by Georgetown (8-14), 2007 (East Finals) min. 5 made
- 55.0 by Kansas (11-20), 1993 (NCAA Semifinals) min. 10 made

Steals

#### INDIVIDUAL PERFORMANCES

#### Points

- 39 by Lennie Rosenbluth vs. Canisius, 1957 (East Semifinals)
- 39 by Al Wood vs. Virginia, 1981 (NCAA Semifinals) 36 by Mitch Kupchak vs. Boston College, 1975 (East 3rd Place)
- 35 by Charles Scott vs. Drake, 1969 (NCAA 3rd Place) 33 by Tyler Hansbrough vs. Michigan State, 2007
- (East 2nd Round) 32 by Charles Scott vs. Davidson, 1969 (East Finals) 32 by Shammond Williams vs. UNC Charlotte, 1998
  - (East 2nd Round)

#### Most Points by an Opponent

36 by Rick Mount, Purdue, 1969 (NCAA Semifinals) 36 by Harold Arceneaux, Weber State, 1999 (West 1st Round)

- Rebounds 19 by Lennie Rosenbluth vs. Yale, 1957 (East 1st Round) 19 by Robert McAdoo vs. Louisville, 1972 (NCAA 3rd Place) 18 by Rusty Clark vs. Boston College, 1967 (East Semifinals)
- 18 by Mike O'Koren vs. Texas A&M, 1980 (Midwest 2nd Round)
- 17 on four occasions; latest: Sean May vs. lowa State, 2005 (East 2nd Round)

#### Most Rebounds by an Opponent

20 by Jared Homan, Iowa State, 2005 (East 2nd Round)

#### Field Goals Made

- 16 by Charles Scott vs. Drake, 1969 (NCAA 3rd Place) 15 by Lennie Rosenbluth vs. Canisius, 1957
- (East 1st Round)
- 15 by J.R. Reid vs. Notre Dame, 1987
- (East Semifinals) 14 on four occasions; latest: Al Wood vs. Virginia, 1981

#### (NCAA Semifinals) Most Field Goals Made by an Opponent

16 by Leon Douglas, Alabama, 1976 (Mideast 1st Round)

#### **Field Goal Attempts**

- 42 by Lennie Rosenbluth vs. Michigan State, 1957 (NCAA Semifinals)
- 30 by Lennie Rosenbluth vs. Canisius, 1957
- (East 1st Round)
- 26 by Charles Scott vs. Drake, 1969 (NCAA 3rd Place) 23 on four occasions; latest: Rashad McCants vs.
- Texas, 2004 (South 2nd Round) Most Field Goal Attempts by an Opponent
- 28 by Rick Mount, Purdue, 1969 (NCAA Semifinals)

#### **Free Throws Made**

- 14 by Tyler Hansbrough vs. Georgetown, 2007 (East Finals)
- 14 by Tommy Kearns vs. Syracuse, 1957 (East Finals) 13 by Tyler Hansbrough vs. Michigan State, 2007
- (East 2nd Round) 13 by John Kuester vs. Kentucky, 1977 (East Finals)
- 12 by Dick Grubar vs. Princeton, 1967
  - (East Semifinals)
- Most Free Throws by an Opponent 11 by Wilt Chamberlain, Kansas, 1957 (NCAA Finals)
- 11 by Sean Elliott, Arizona, 1988 (West Finals)

#### **Free Throw Attempts**

- 19 by Tommy Kearns vs. Syracuse, 1957 (East Finals)
- 17 by Tyler Hansbrough vs. Michigan State, 2007 (East 2nd Round)

- **IABASKETBALLHISTORY** 
  - 16 by Tyler Hansbrough vs. Georgetown, 2007 (East Finals)
  - 16 by Dick Grubar vs. Princeton, 1967 (East Semifinals) 16 by Dennis Wuycik vs. Louisville, 1972
  - (NCAA 3rd Place)
  - Most Free Throw Attempts by an Opponent 16 by Wilt Chamberlain, Kansas, 1957
  - (NCAA Finals)

#### **Three-Point Field Goals Made**

- 6 by Shammond Williams vs. UNC Charlotte, 1998 (East 2nd Round) 5 on nine occasions; latest: Rashad McCants, 2004
- (South 2nd Round)
- Most 3-Point Field Goals Made by an Opponent 8 by Greg Francis, Fairfield, 1997 (East 1st Round)

#### **Three-Point Field Goal Attempts**

- 12 by Donald Williams vs. Arkansas, 1995 (NCAA Semifinals)
- 12 by Ademola Okulaja vs. Weber State, 1999 (West 1st Round)
- 12 by Rashad McCants vs. Texas, 2004 , (South 2nd Round)
- 11 by Kenny Smith vs. Syracuse, 1987 (East Finals)
- 10 by Ranzino Smith vs. Arizona, 1988 (West Finals)
- 10 by Joseph Forte vs. Florida, 2000
  - (NCAA Semifinals)

#### Most 3-Point Field Goal Attempts

by an Opponent

- 17 by Drew Neitzel, Michigan State, 2007
  - (East 2nd Round)

#### Assists

- 12 by Kenny Smith vs. Notre Dame, 1987 (East Semifinals)
- 11 by Kenny Smith vs. Pennsylvania, 1987 (East 1st Round)
- 11 by Steve Bucknall vs. UCLA, 1989 (Southeast 2nd Round)
- 11 by Jeff McInnis vs. New Orleans, 1996 (East 1st Round)
- 10 on seven occasions; latest: Ed Cota vs. Stanford, 2000 (South 2nd Round)
  - Most Assists by an Opponent
- 11 by Willie McCarter, Drake, 1969 (NCAA 3rd Place)

#### Steals

- 6 by George Lynch vs. Cincinnati, 1993 (East Finals) 5 by Dave Hanners vs. Alabama, 1976
- (Mideast 1st Round)
- 4 on eight occasions; latest: Ty Lawson vs. Mount St. Mary's, 2008 (East 1st Round)
- Most Steals by an Opponent
- 6 by Vincent Rainey, Murray State, 1995 (Southeast 1st Round)

#### **Blocked Shots**


- 6 by Warren Martin vs. Middle Tennessee State, 1985 (Southeast 1st Round)
- 6 by Rasheed Wallace vs. Georgetown, 1995 (Southeast Semifinals)
- 5 by George Lynch vs. Oklahoma, 1990 (Midwest 1st Round)
- 4 on nine occasions, latest: David Noel, 2006 vs. George Mason (East 2nd Round)
- Most Blocked Shots by an Opponent 6 by Roy Hibbert, Georgetown, 2007 (East 2nd Round)



Tyler Hansbrough scored 33 points versus Michigan State in the 2007 NCAA second round in Winston-Salem.



Kenny Smith tallied 12 assists in the 1987 East Semifinal win over Notre Dame.



Ed Cota dished out 10 assists in four different NCAA Tournament games.

# HISTORYCAROLINABASKETBALL

North Carolina's march toward the NCAA championship in the 1957 Final Four provided legendary head coach Frank McGuire with the defining moment of his career and the Tar Heel faithful with more than a few tense moments.

Battle-torn and weary, the Tar Heels faced a seemingly insurmountable challenge as they headed into the third overtime period against Kansas in the national championship game.

Having already taken three overtime periods to defeat Michigan State in the semifinals, the Tar Heels found themselves without national player of the year Lennie Rosenbluth, who had fouled out in the waning moments of regulation. They were playing a Kansas team led by Hall of Famer Wilt Chamberlain in the not so friendly confines of Kansas City, Mo.

The Tar Heels fought on without Rosenbluth and found themselves

behind by one point in the final seconds of the third overtime. After a missed shot, the ball landed in the hands of junior center Joe Quigg near the top of the key. All that stood between him and the national title was Chamberlain.

Quigg drove the lane, drawing a foul from Chamberlain with six seconds remaining. After a Carolina time out, Quigg, a 72 percent free throw shooter, calmly stepped to the line and drained both shots, securing a 54-53 victory and Carolina's second national championship. Carolina finished the season a perfect 32-0 en route to the Tar Heels' first NCAA championship.

Rosenbluth had 20 points and five rebounds in the championship game and Quigg scored 10 points and garnered nine rebounds.

Carolina had its fair share of overtime experience entering the Final

Four, securing an overtime victory over South Carolina and a double overtime victory over Maryland in the regular season.

That experience may have been the difference as the Tar Heels continually came through with clutch plays throughout the Final Four. In the semifinal, neither team was able to open more than a six-point lead as Michigan State tested Carolina's mettle throughout the game.

Junior forward Pete Brennan kept Carolina's championship hopes alive when he nailed a baseline jumper

1957 NCAA CHAMPIONSHIP GAME NORTH CAROLINA 54, KANSAS 53 (30T)									
March 23, 1957 Municipal Auditorium, Kansas City, Mo., (7,778)									
Kansas King Elstun Chamberlain Parker Loneski Billings Johnson Totals	FG 3-12 4-12 6-13 2-4 0-5 0-0 0-1 15-47 .319	FT 5-6 3-6 11-16 0-0 2-3 0-0 2-2 23-33 .697	REB 4 14 0 3 0 0 28	PF 4 2 3 0 2 2 1 14	<b>TP</b> 11 11 23 4 2 0 2 <b>53</b>				
North Carolina Rosenbluth Cunningham Brennan Kearns Quigg Lotz Young Totals	FG 8-15 0-3 4-8 4-8 4-10 0-0 1-1 21-45 .467	FT 4-4 0-1 3-7 2-3 0-0 0-0 12-22 .545	REB 5 5 11 9 2 3 42	PF 5 4 3 4 4 0 1 21	<b>TP</b> 20 0 11 11 10 0 2 <b>54</b>				
Kansas North Carolina	22 29	24 17		) 5 ) 6	- 53 - 54				
Rebounds: Kansas 28, North Carolina 42 Officials: Conway, Anderson									



Tommy Kearns and Lennie Rosenbluth in Times Square.

with three seconds remaining in the first overtime to extend the game to another period. Both teams struggled in the second overtime, scoring only one bucket each. Carolina finally pulled away in the third overtime period



scoring the first six points and holding on to a 74-70 victory.

Rosenbluth was the star of the 1957 squad. His 27 points and 8.6 rebounds a game in regular season play led the Tar Heels to the ACC championship and the NCAA tournament berth. Four of the victories came over fellow Big Four and ACC team Wake Forest, with whom Carolina had developed an intense rivalry.

At the end of his senior season, Rosenbluth held on to every major Carolina basketball record except for free-throw percentage and total rebounds in a season.

The championship season was Carolina's only trip to the Final Four under the tutelage of Frank McGuire, who left in 1961 to coach in the NBA. He later went on to coach at South Carolina. In nine years, McGuire led the Tar Heels to three Top 10 finishes and six Top 20 finishes.

1956-57 STATISTICAL LEADERS					
Player	PPG	RPG			
Lennie Rosenbluth	28.0	8.8			
Pete Brennan	14.7	10.4			
Tommy Kearns	12.8	3.1			
Joe Quigg	10.3	8.6			
Bob Cunningham	7.2	6.7			
-					

Every Carolina Basketball fan remembers "The Shot." It is the most famous play in Tar Heel history and one of the most famous in college athletics. It won Dean Smith his first national championship and launched Michael Jordan as the greatest player in the sport's history.

Eric "Sleepy" Floyd had just hit a jumper in the lane to give Georgetown a 62-61 lead as 61,612 fans looked on at the New Orleans Superdome. Carolina called a timeout with 32 seconds remaining. Smith instructed point guard Jimmy Black to draw the Hoya zone defense to one side of the court and look to get the ball inside to James Worthy. But Black couldn't get the ball to Worthy. Smith had designed the play so that if that happened, Black could swing the ball to an open man on the far side of the court. Black found that open man, freshman Michael Jordan.

Jordan stood 16 feet to the left of the basket. Catch-jump-shoot. No hesitation. The ball found the bottom of the net. Carolina 63, Georgetown 62. Fifteen seconds remained on the clock.

Georgetown's Fred Brown got the ball near mid-court and looked for an open teammate. He passed the ball in Floyd's direction, but instead found Worthy, who raced downcourt with the ball to seal the victory.


It was appropriate that Worthy clinched the win, since he had already muscled and finessed his way through the Hoya defense en route to five dunks and 28 points.

Worthy was not intimidated by the tenacious defense of Hoya freshman center Patrick Ewing, who logged two blocked shots and three steals to go with his 23 points and 11 rebounds. Throughout the game, Worthy challenged the Hoyas frontline and hit 13 of his 17 field goal attempts.

Carolina advanced to the title game with a 68-63 semifinal

	82 NCA					_		
Su	perdom		29, 198 Orleans		61,61	2)		
Georgetown Smith, E. Hancock Ewing Brown Floyd Spriggs Jones Martin Smith, G. Totals	FG 6-8 0-2 10-15 1-2 9-17 0-2 1-3 0-2 0-0 <b>27-51</b> .529	FT 2-2 0-0 3-3 2-2 0-0 1-2 0-0 0-0 0-0 8-9 .889	REB 3 0 11 2 3 1 0 0 0 22	<b>A</b> 5 0 1 5 5 0 0 0 0 <b>16</b>	PF 5 1 4 2 2 0 1 1 <b>20</b>	BS 0 2 0 0 0 0 0 0 0 2 2	ST 0 3 2 4 2 0 0 0 11	<b>TP</b> 14 0 23 4 18 1 2 0 0 <b>62</b>
North Carolin Doherty Worthy Perkins Black Jordan Peterson Braddock Brust Totals	1-3 13-17 3-7 1-4 7-13 0-3 0-0 0-0 <b>25-47</b> .532	FT 2-3 2-7 4-6 2-2 2-2 0-0 0-0 1-2 13-22 .591	REB 3 4 7 3 9 1 0 1 30	<b>A</b> 1 0 1 7 2 1 1 1 <b>14</b>	PF 0 2 2 2 0 1 1 1	BS 0 1 0 0 0 0 1	0 3 0 1 2 1 0 0	<b>TP</b> 428 10 4 16 0 1 <b>63</b>
Georgetown North Carolin		30 32	- - Brown (	62 63	th Co	roling	12 /	20


Officials: Dabrow, Dibbler, Nichols



victory over Houston. Sam Perkins had 25 points and 10 rebounds.

UNC began and finished the year ranked No. 1 in the country in the Associated Press poll. In fact, Carolina held the No. 1 ranking for all but five weeks in 1981-82.

The Tar Heels posted a 32-2 record, losing only to Wake Forest at home when Perkins was sick and did not play and at Virginia. Carolina did beat the Cavaliers, 47-45, in the ACC Tournament championship game in Greensboro. Worthy had 16 points and Matt Doherty had 11 points and four assists. Carolina led 34-31 at the half, but the game is most remembered for the Tar Heels using a



1982 NCAA CHAMPIONS

delay game in the second half. Leading 44-43 with 7:34 to play, Carolina held the ball. Doherty hit three free throws in the last 28 seconds to win the game.

Top-ranked and top-seeded Carolina then survived a scare from James Madison in the first round of the NCAA Tournament, beating the Dukes, 52-50, in Charlotte. A 74-69 win over Alabama and a 70-60 triumph over Villanova in Raleigh's Reynolds Coliseum sent the Tar Heels to New Orleans for the Final Four.

Senior guard Jimmy Black was one of five starters in double figures in the regional final win over Villanova. Black had 11 points and 10 assists.

**Dean Smith on 1982** — "We had three starters back from the year before, plus Matt Doherty, who I counted as a co-starter in 1981. Two of our best games all year were in New Orleans against Houston and Georgetown. Jordan had his best game as a freshman in the final, but Worthy was the obvious MVP. His play gets overshadowed because of Michael's shot. And Perkins was a true hero for his play against Olajuwon in the semifinals. He was sensational.

"The play was No. 1 to post up Worthy, then have Perkins come in behind him. Or you could go crosscourt to the wing for Michael and he was wide open from 17-18 feet. It looked good, I was right in line with him. Then we we put on our scramble defense. Worthy was out of position, but Jordan stopped the pass that made Fred Brown throw it away."

1981-82 STATISTICAL LEADERS						
Player	PPG	RPG				
James Worthy	15.6	6.3				
Sam Perkins	14.3	7.8				
Michael Jordan	13.5	4.4				
Matt Doherty	9.3	3.0				
Jimmy Black	7.6	1.7				
Assist leader: Jimmy Black, 213						

# HISTORYCA

1993 NCAA CHAMPIONS

Dean Smith had been there before. The last time his Tar Heels walked on the Superdome floor, they walked off as NCAA champions.

Now, after a grueling ACC season that included five other Top 25 teams; after a tough road through the East Regional bracket that required an overtime victory to escape the final; after defeating a Roy Williamscoached Kansas squad that had beaten the Tar Heels just two years prior in the national semifinal- Carolina was back on the Superdome floor playing for the national championship.

The 1993 Tar Heels were ready. Center Eric Montross and senior forward George Lynch anchored the team and shooting guard Donald Williams provided the spark from the outside. Point guard Derrick Phelps ran the offense and a handful of role players brought everything together in typical Dean Smith fashion.

Michigan was ready too, though. The raucous Wolverines, led by vocal center Chris Webber and the rest of the "Fab Five," had lost the championship game in 1992 and were hungry to redeem themselves. They won a hard-fought overtime battle against Jamal Mashburn and the Kentucky Wildcats in the national semifinal, 81-78, and were confident they would return to Ann Arbor with a championship.

The styles of the two teams couldn't have been any farther apart. The Tar Heels were a traditional Dean Smith team - talented, disciplined and focused. The Wolverines had brought a brash, new feel to the game, famous for their black shoes, baggy shorts and playground style of play.

1993 NCAA CHAMPIONSHIP GAME

NORTH CAROLINA 77, MICHIGAN 71

Monday, April 5, 1993

Superdome, New Orleans, La. (64,151)

FT REB

0-0 6-9

4-4 1-2 2-2 0-0 0-0

1-1

0-0 0-0

Turnovers: North Carolina 10 (Phelps 5); Michigan 14 (Rose 6) Officials: Hightower, Harrington, Stupin

0-1 0-0

0-0

0-1 1-2

5-7 0-0

0-0

0-2 0-0

.455 .783

0-1 1-2 11

0-0 0-0 2-2

2-6 1-5 0-0 0-0 2-2 0-0 0-0

2-3 0-0 0-0

5-15 6-7

35

0-0 0-0 0-0 0-0 5-11 18-23

BS ST TP

BS ST ΤР

3 0 0

Ō

0

0 0 4

8

12 16

25

0

6

1 1 0

0 0

71

3 1 0

6 0 0 3 1 9

0 0 29

1

17 33

0

77 71

REB

1 2

1 0 **18** 

North Carolina

Reese

Lynch

Phelps

Williams

Sullivan

Rodl

Cherry

Totals

Salvadori

Calabria

Wenstrom

Michigan

Webbe

Jacksor

Howard

Riley Pelinka

Talley Voskuil

Totals

Michigar

North Carolina

Rose

King

Vontross

FG 3FG

2-7

5-11

8-12

4-6

0-0

0-0

0-1 0-0

27-55

.491

FG 3FG

2-3 3-8

0-0

42

36 35

30-62

11-18

The teams battled back and forth throughout the game. Michigan led by 10 in the first half, but Carolina rallied for a 42-36 lead at intermission. The Wolverines built a 67-63 lead with 4:30 left to play, but the Tar Heels scored nine unanswered points to take a 72-67 lead with 1:03 to play.

Trailing by four, Williams began the 9-0 run with a three-pointer, then Phelps hit a fastbreak layup to give UNC the lead with 3:07 to play. Baskets by Lynch and Montross upped the lead to five with a minute to go.

Michigan responded with a Ray Jackson jump shot and a Chris Webber put-back to bring the Wolverines back to within 72-71 with 36 seconds to play.

Carolina junior forward Pat Sullivan was fouled with 20 seconds left and went to the line for a one-and-one. Sullivan connected on the first, but missed the second and Webber got the rebound with the Wolverines trailing 73-71.

Webber stumbled and appeared to travel, but the officials made no call. He then dribbled past halfcourt and found himself surrounded by the Tar Heels and called a timeout. However, Michigan did not have

any timeouts remaining and the officials called a technical foul on the Michigan bench.

Williams hit two free throws and Carolina marched on to a 77-71 victory. It was only appropriate that Williams stood at the line at the end of the game, as he dominated the Final Four en route to Most Outstanding Player honors. Williams made five of seven three pointers and scored 25 points in both the national semifinal and championship games.

The Tar Heels finished the season 34-4, winning 18 consecutive games at one point. Carolina had even faced Michigan early on in the season at the Rainbow Classic and lost, 79-78, courtesy a last-second shot from Wolverine point guard Jalen Rose.

The 18-game win streak was snapped by a 77-75 loss to Georgia Tech

in the ACC Tournament championship game. The Tar Heels played that game without Phelps, who injured his back when he was fouled from behind on a layup attempt in the ACC semifinal against Virginia.

Despite the loss to the Yellow Jackets, Carolina was No. 1 in the East Regional. Wins over East Carolina, Rhode Island and Arkansas set up a regional championship against Cincinnati in the Meadowlands. The Bearcats had played in the Final Four in 1992.

Nick Van Exel hit six three-pointers in the first half and the Bearcats built a 29-14 lead with 7:08 left in the opening half, but the Tar Heels rallied to pull within one at halftime.

In the second half, Phelps clamped down on Van Exel, limiting him to just one field goal.


Carolina led late in regulation, but Tarrance Gibson's driving layup with 35 seconds to play tied the game. The Tar Heels had a a chance to win at the buzzer, but Brian Reese's dunk attempt after an out-of-bounds play with 0.8 seconds left ricocheted off the back iron.

Williams starred in overtime, hitting back-to-back three-pointers and the Tar Heels hung on for a 75-68 win.

Lynch was the heart and soul of the team and recorded double-doubles in each of the last four NCAA Tournament victories.

Dean Smith on 1993 — "We had a such great leader in George Lynch and our team had a lot of confidence. We were very poised. I

> know I had a lot of confidence in Derrick Phelps and Lynch. The last four games all were close games. Arkansas went down to the wire, Cincinnati we should have won in regulation, but won in overtime. Michigan was a great game with Donald Williams hitting key shots. So many of those games could have gone either way."



#### **1992-93 STATISTICAL LEADERS**

Player	PPG	RPG	
Eric Montross	15.8	7.6	
George Lynch	14.7	9.6	
Donald Williams	14.3	1.9	
Brian Reese	11.4	3.6	
Derrick Phelps	8.1	4.4	
Assist leader: Derrick Phelps, 196			

It began with an upset loss to Santa Clara and ended by beating No. 1 ranked Illinois in St. Louis. Along the way, the Tar Heels went 33-4, won the ACC regular-season title with a 14-2 record and defied the experts who said they were too selfish to win a national title.

Instead, led by seniors Jawad Williams, Jackie Manuel and Melvin Scott, and under the tutelage of second-year head coach Roy Williams, the Tar Heels became the best team in the nation. Carolina led the country in scoring and assists and held the opposition to 40 percent shooting.

Center Sean May arguably became the finest player in the country, racking up eight straight double-doubles and averaging 17.5 points and 10.7 rebounds.

Point guard Raymond Felton joined May on the All-ACC first team and won the Bob Cousy Award as the best point guard in the country. He led the ACC in assists and hit 44 percent from three-point range.

Carolina lost at Wake Forest and Duke, but clinched its first outright conference title since 1993 with a 75-73 win over the Blue Devils in the regular-season finale. May had 26 points and 24 rebounds and Marvin Williams capped a rally from nine points behind with a threepoint play with 17 seconds remaining.

UNC survived a first round scare in the ACC Tournament from Clemson in large part thanks to Felton's career-high 29 points. But Georgia Tech bounced the Tar Heels from in the semifinals behind Will Bynum's 35 points.

Carolina earned a No. 1 seed and opened NCAA play against Oakland in front of a raucous crowd in Charlotte. UNC took out any lingering frustrations from the ACC Tournament in the first half, shooting 73 percent from the floor en route to a 59-33 advantage. Marvin Williams and Sean May combined for 39 points and 16 rebounds and Carolina opened its title run with a 96-68 win.

Iowa State was next in round two. Leading 36-33, UNC closed the first half with nine unanswered points. Iowa State never came within single digits in the second half. May had 24 points and 17 rebounds and Marvin Williams added 20 points and 15 boards.

Fifth-seeded Villanova gave Carolina a stern test in Syracuse in the Sweet 16. The Wildcats went to a four-guard offense and built a 21-9 lead midway through the first half behind Randy Foye's hot shooting. May scored 12 of UNC's 29 points as the Tar Heels clawed to within four at the break. UNC took the lead for good on a McCants three with 7:20 to play and extended its lead to 10 points with 3:45 remaining.

But Felton fouled out with 2:13 to play and the Wildcats pulled to within 64-62 with 40 seconds left. Scott, who took over the point, canned two free throws for a four-point lead. Villanova made one free throw and

9	n	n	4-	n	9	Δ-	9	0	Λ		=	ΙΞ	2
	-			-	-	-	-		-	_	_		

Player	PPG	RPG	
Sean May	17.5	10.7	
Rashad McCants	16.0	3.0	
Jawad Williams	13.1	4.0	
Raymond Felton	12.9	4.3	
Marvin Williams	11.3	6.6	
Assist leader: Raymond Felton, 249			

NORTH CAROLINA 75, ILLINOIS 70										
	Monday, April 4, 2005 Edward Jones Dome, St. Louis,Mo. (47,262)									
UNC J. Williams* McCants* May* Felton* Manuel* Scott Terry Thomas M. Williams Noel	31 34 35 18 13 2 1	FG M-A 3-6 6-15 10-11 4-9 0-1 0-2 0-0 0-0 4-8 0-0 27-52 .519		0-0	<b>Reb.</b> <b>0-D-T</b> 1-4-5 1-1-2 2-8-10 0-3-3 0-3-3 0-2-2 0-0-0 0-1-1 3-2-5 1-2-3 <b>8-26-34</b>	<b>A</b> 0 1 2 7 2 0 0 0 0 0 0 0 1 2	<b>B</b> 1 0 1 0 0 0 0 0 0 0 0 2	<b>S</b> 1 1 0 2 0 0 0 0 0 0 <b>4</b>	Pts. 9 14 26 17 0 0 0 0 8 1 <b>75</b>	
UI Augustine* Powell* Head* Williams* Brown* McBride Carter Smith Ingram Team	MP 9 38 37 40 38 2 5 1 30	FG M-A 0-3 4-10 8-21 7-16 4-10 0-0 0-1 0-0 4-9 27-70 .386	<b>3FG</b> <b>M-A</b> 0-0 1-2 5-16 3-10 2-8 0-0 0-1 0-0 1-3 <b>12-40</b> .300	FT M-A 0-0 0-0 0-2 2-2 0-0 0-0 0-0 2-2 4-6 .667	Reb. O-D-T 1-1-2 8-6-14 1-4-5 0-4-4 0-0-0 1-0-1 0-0-0 5-2-7 1-1-2 17-22-39	A 0 1 3 7 7 0 0 0 0 0 18	<b>B</b> 0 1 0 0 0 0 0 0 0 0 1	<b>S</b> 0 1 2 1 3 0 1 0 0 <b>8</b>	Pts. 0 9 21 17 12 0 0 11 70	
Turnovers: UNC 10 (four with 2); UI 8 (Head 4) Attendance: 47,262 Officials: Ed Corbett, John Cahill, Verne Harris										
UNC UI	40 27	35 43	-	75 70						

2005 NCAA CHAMPIONSHIP GAME

had a chance to tie, but Allen Ray was whistled for a travel with nine seconds to play.

May dominated the regional final against Wisconsin with 29 points and

12 rebounds. The game was tied at 44 at halftime, but UNC went on a 14-0 run early in the second half. McCants had a key block and three-pointer in the final three minutes to secure the win.

Michigan State led UNC by five at halftime in the national semifinals, but UNC outscored the Spartans, 54-33, in the second half to post an 87-71 win. May scored 22 and Jawad Williams had 20. The Tar Heels held Michigan State to 34 percent shooting.

No. 2-ranked Carolina squared off against top-ranked Illinois in the championship. The Illini had been ranked No. 1 since Dec. 6th. But the Tar Heels built a 40-27 halftime lead behind 14 points from McCants and eight points and six assists from Felton.

The Illini made 5 of 19 threes in the first half, but got hot and tied the game at 65-65 with 5:34 to play. Felton knocked home a long three moments later, but the game was tied again at 70 with 2:40 to play.

The Tar Heels took the lead for good with 1:27 to play as Marvin Williams tipped in a missed shot. Illinois missed a pair of three-pointers; then Felton stole a pass. Felton hit three free throws in the final seconds to give Carolina a 75-70 win and Roy Williams his first NCAA title. May, the Final Four MVP, had 26 points and 10 rebounds.

**Roy Williams on 2005** — "I had watched *One Shining Moment* for so many years, and I had always wanted to watch it from the arena, from the floor, when it was about my team. It was a moment where I reached up to wipe a tear away because as a coach, that is the moment. That's what you dream about."

LHISTORY

FTBA

Jawad

Williams

TarHeelBlue.com>



"Bones" McKinney grabs a rebound in the 1946 NCAA title game. Carolina has been to at least one Final Four in each of the last seven decades.

#### 1946

Carolina finished first in Southern Conference play with a 13-1 record, but was beaten by Wake Forest in the SoCon Tournament semifinals. Duke won the postseason title, but the NCAA Committee selected Carolina to represent District 3 in the NCAA Tournament at New York's Madison Square Garden.

NYU was favored to beat UNC in the East Regional semifinal, but 27-year-old Bones McKinney scored 11 points to lead Carolina to a 57-49 win. McKinney originally played at NC State, but enrolled at Carolina in January 1946 after being discharged from the U.S. Army.

John "Hook" Dillon, a sophomore from Georgia and Carolina's leading scorer with 12.9 points per game, and Bob Paxton led Carolina past Ohio State in the East Regional final. The Buckeyes led by five with less than three minutes to play, but Paxton sent the game into overtime with a jump shot with under 20 seconds to play. Dillon scored the key shot in overtime as UNC held on for a 60-57 win.

Defending national champion Oklahoma A&M beat Carolina, 43-40, in the championship game, despite Dillon's 16 points. Sevenfoot center Bob Kurland had 23 points to lead the Aggies.

#### 1967

Junior forward Larry Miller, the ACC Player of the Year, and five heralded sophomores led the Tar Heels to a 22-6 record, an ACC title and first Final Four under head coach Dean Smith.

Carolina reached the Final Four with a 96-80 victory over Boston College in the Eastern Re-

#### **FINAL FOUR APPEARANCES**

Team	Appearances
North Carolina	17
UCLA	17
Duke	14
Kansas	13
Kentucky	13

gional final. Senior forward Bob Lewis earned regional MVP honors after scoring 31 points in the championship game. Miller added 22 points and center Rusty Clark posted a double-double with 18 points and 18 rebounds.


The Tar Heels lost to Dayton, 76-62, in the national semifinals in Louisville, Ky. Flyer forward Don May scored 34 points and grabbed 15 rebounds. Clark had 19 points and 11 rebounds and Miller scored 13 points and grabbed 13 rebounds.

"The big thing is we had to win the ACC Tournament before we could even go to the NCAA Tournament," says Coach Smith. "I was concerned about how we would do in the NCAAs in overcoming the excitement of winning the ACC Tournament. We did go to the Final Four with three sophomore starters that year. That was a thrilling time."

#### 1968

Carolina beat Ohio State, 80-66, to advance to the national championship game. Junior forward Bill Bunting had 17 points and 12 rebounds and Miller logged 20 points and six rebounds. Miller had earned All-America honors and was the MVP at the ACC Tournament for the second year in a row.


Carolina played defending champion UCLA for the championship in the Los Angeles Sports



Larry Brown coached Charles Scott and Eddie Fogler on the UNC freshman team in 1967. UNC made three straight Final Four appearances from 1967-69.

Arena. National Player of the Year Lew Alcindor scored 34 points and pulled down 16 rebounds to lead the Bruins to a 78-55 win, their fourth title in five years. Miller led the Tar Heels with 14 points and six rebounds.

"We were ready this time for the NCAAs, based on the year before," says Coach Smith. "We were great against undefeated St. Bonaventure with Bob Lanier in the opening round. The field was not seeded in those days. We faced Lew Alcindor and UCLA in the championship game. I do think that was the best college team I had ever seen to that date."



The Tar Heels won the first of three straight ACC and NCAA regional titles in 1967.

TarHeelRing.com>



Robert McAdoo was the 1972 ACC Tournament MVP and later had 24 points and 15 rebounds in the Final Four vs. Florida State.

#### 1969

First-team All-America Charles Scott led Carolina with 22.3 points and 7.1 rebounds per game. Carolina advanced to the NCAA Tournament with a stellar comeback victory over Duke in the ACC finals. Led by Scott, who scored 40 points and nabbed five rebounds, the Tar Heels rallied from a nine-point halftime deficit to defeat the Blue Devils, 85-74.

Scott had 22 points, nine rebounds and six assists against Duquesne and 32 points, six rebounds and four assists against Davidson in the regional final. He hit the game-winner as time expired to give the Tar Heels the 87-85 win over Lefty Driesell's Wildcats to send Carolina to the Final Four.

The Boilermakers' Rick Mount scored 36 and Bill Keller added 20 to lead Purdue to a 92-65 victory in the national semifinals.

#### 1972

The Tar Heels earned an NCAA bid with a 73-64 victory over Maryland in the ACC Championship, avenging an earlier 79-77 overtime loss to the Terps.


George Karl had 18 points and Dennis Wuycik added 16 to lead UNC to a 92-69 rout of South Carolina in the opening round of the NCAA Tournament. Wuycik (18), Robert McAdoo (17) and Karl (16) led UNC to a 73-59 win over Penn in the regional final.

Carolina lost to Florida State, 79-75, in the Final Four. McAdoo had 24 points and 15 rebounds, but his teammates made 19 of 51 shots from the floor, and the Tar Heels could not overcome a 13-point halftime deficit. Ron King led Florida State with 22 points.



Phil Ford, Dean Smith and the Tar Heels reached the 1977 NCAA championship game.

"This was one of our great teams," says Coach Smith. "We played extremely well to get to the Final Four, paying back South Carolina for beating us in the ACC Tournament the year before. We beat a very good Penn team. We were ranked No. 2 in the nation and UCLA was No.1. I think we looked past Florida State ahead to UCLA. McAdoo fouled out with 13 minutes to play."



Al Wood scored a Final Four-record 39 points in the 1981 win over Virginia.

1977

Injuries dominated the storylines in the incredible run to the championship game.

In the second round, Phil Ford scored 27 points to lead the Tar Heels, playing without an injured Walter Davis, to a 69-66 win over Purdue. On St. Patrick's Day, the Tar Heels trailed Notre Dame by 14 in the second half, but John Kuester had 14 points, eight assists and seven steals and Ford scored 29 points, including two free throws with two seconds remaining, to earn a 79-77 win.

Davis, despite a broken finger, scored 21 points as the Tar Heels beat Kentucky, 79-72, in the East Regional final.

The Tar Heels trailed UNLV, 49-43, at the half, in the national semifinals, but the Tar Heels prevailed, 84-83, behind freshman Mike O'Koren's 31 points and eight rebounds. Davis made all seven of his field goal attempts and finished with 19 points.

In the championship, Al McGuire's Warriors built a 39-27 lead, but Carolina surged ahead in the second half. However, Butch Lee (19), Bo Ellis and Jim Boylan (14 apiece) led Marquette to the title.

"Coach Guthridge called that our most amazing year," says Coach Smith. "We had more huggers that year – that means when the game is over we are all hugging in the dressing room. We lost our All-America center Tom LaGarde in February; then we had a great run. Walter couldn't shoot against Notre Dame, but Phil happened to make free throws even with his hyper-extended elbow. We held the ball against Kentucky in the second half to go to the Final Four. Then O'Koren came on and was great **17** Final Fours

# HISTORY CAROLINA BASKETBALL



Senior Rick Fox led the 1991 Tar Heels to the Final Four.

against UNLV. We lost to a really good Marquette team. Jimmy Boylan was terrific against us in the final – he once called wanting to transfer to Carolina, but I suggested he call Coach McGuire instead."

#### 1981

The Tar Heels swept through the West Regional with little trouble, beating Pittsburgh, Utah and Kansas State. Sam Perkins had 15 points, 11 rebounds and four blocks in the regional semifinals and 16 points and 11

boards in the regional final against Kansas State. Wood was outstanding against the Wildcats, scoring 21 points and pulling down 17 rebounds.

The national semifinal was a clash between the ACC regular season champion Virginia and ACC Tournament champion UNC.

This time, the Tar Heels kept Ralph Sampson in check. Sampson scored only 11 points and Virginia could not find an answer for Wood, who scored 39 points and added 10 rebounds. The game was tied at 27 at halftime, but Carolina outscored Virginia, 51-38, in the second half to earn a 78-65 victory.

Bob Knight's Indiana Hoosiers beat the Tar Heels 63-50 in the national championship game. The game was played only hours after an assassination attempt on President Ronald Reagan. Isiah Thomas led the Hoosiers with 23 points. Wood and Perkins combined for 29 points for UNC.

#### 1991

Toronto-born and Bahamas-raised Rick Fox was joined in the starting lineup by seniors Pete Chilcutt (center) and King Rice (point guard), junior guard Hubert Davis and sophomore forward George Lynch.

Carolina cruised to the East Regional final, beating Northeastern, Villanova and Eastern Michigan, all by double-digits, then beat Temple, 75-72, in the New Jersev Meadowlands to return to the Final Four for the first time since 1982. Davis and Fox each scored 19 points and Rice added 12 points and seven assists to get by the Owls. Temple guard Mark Macon scored 31 points, but missed a 30-footer at the buzzer that would have sent the game into overtime.

Kansas, coached by former UNC assistant Roy

Williams, beat the Tar Heels, 79-73, in the national semifinals in the Hoosier Dome in Indianapolis. Davis led all scorers with 25 points, but Carolina shot just 38.4 percent for the game. Adonis Jordan led the Jayhawks with 16 points and seven assists.

"We were glad to get back to the Final Four in 1991," says Coach Smith. "We had great leadership with King Rice, Rick Fox and Pete Chilcutt. We didn't play well in Indianapolis against Kansas. We hadn't been to the Final



Rasheed Wallace helped lead UNC to the 1995 Final Four.

Four in a while and I think we went back to being happy to be there."

#### 1995

UNC earned the No. 2 seed in the Southeast Region after losing in overtime to Randolph Childress, Tim Duncan and Wake Forest in the ACC championship game. Carolina trailed Murray State by a point at halftime in the first round, but won 80-70 behind Jerry Stackhouse's 25 points, 11 rebounds and five assists. Wins over Iowa State and Allen Iverson-led Georgetown set up a regional final between No. 2 UNC and No. 1 Kentucky in Birmingham, Ala., the heart of SEC country.

Stackhouse was brilliant with 18 points, 12 boards and six assists as Carolina won, 74-61. Donald Williams had 18 points, Rasheed Wallace added 12 and the Tar Heels held Kentucky to 28 percent shooting from the floor (7 of 36 from three-point range).

Defending NCAA champion Arkansas beat the Tar Heels, 75-68, in the national semifinals in Seattle. Stackhouse scored 18 points, but could only play 28 minutes due to a deep thigh bruise, an injury he suffered 12 seconds into the game.

"That was a special year," says Coach Smith. "We lost five seniors and were not deep, but Stackhouse and Wallace were a year older and very talented. Before the regional final, we told the team Kentucky had their celebration party scheduled, and Stackhouse held up his

hand and said, 'Yeah, I'm going to go to it and celebrate.' He was so fired up. What a great competitor. Kentucky was very good. It was tough winning in Birmingham. But I was really worried about stopping Allen Iverson and beating Georgetown. You never know what would have happened if Stackhouse had not gotten hurt against Arkansas."

#### 1997

Carolina began ACC play with three consecutive losses for the first time ever. The second of those losses was a Smith Center debacle in which Carolina led Maryland by 22 in the second half but lost by 10.

However, the Tar Heels ran off an improbable 16-game win streak, won the ACC Tournament and earned another trip to the Final Four.

After sneaking by Fairfield in the first round, the Tar Heels beat Colorado, 73-56, in Winston-Salem to give Smith his 877th win, breaking Adolph Rupp's all-time

#### record.

All-America forward Antawn Jamison scored 21 points and grabbed eight rebounds in the East Region semifinal against California. Shammond Williams scored 22 points and Vince Carter notched 18 points and seven rebounds against Louisville in the East Regional final.

Carolina shot poorly in Indianapolis in the Final Four, connecting on a season-low 31.1 percent from the floor, and was beaten by Arizona, 66-58. Carter had 21 points and Jamison had 18 points and 11 rebounds. Arizona guards Miles Simon and Mike Bibby scored 24 and 20, respectively.

"Fairfield was a remarkable game," says Smith. "That was probably our best offensive game since Loyola Marymount (1988), but they kept making threes. There was too much going on about the number of wins and the record. I thought it could affect us against Colorado. Then I was really impressed with our team against Louisville. We had a big lead and they cut it to six and I took a timeout. I said, 'We could let them have it, we've had a pretty good year,' and Ademola Okulaja spoke up and said 'What do you mean?' And we went on to beat them pretty badly."

#### 1998

Most of the players from the 1997 Final Four squad returned, including All-America candidates Jamison, Carter and Williams and ACC assist leader Ed Cota.

Although the players were the same, Bill Guthridge was in his rookie season as head coach. Dean Smith resigned in October and turned over the reins to Guthridge, who was an assistant under Smith for the previous 30 years.

Jamison averaged 22.9 points and 10.2 rebounds to win ACC and National Player of the Year honors. Carolina was No. 1 in the country for eight weeks and regained the top spot in the final poll after an 83-68 win over Duke in the ACC Tournament championship game.

Carolina beat UNC Charlotte in overtime in the second round behind Williams' 32 points, then toppled rising powers Michigan State and Connecticut in Greensboro by double-digit margins.

Utah built a 13-point halftime lead in the national semifinal and Carolina could never pull even, despite Carter's 21 points. The Tar Heels shot just 39.1 percent in the game, and Jamison was held to 14 points in his final collegiate contest.

#### 2000

The Tar Heels entered NCAA Tournament play as a No. 8 seed after a disappointing season that included a four-game losing streak and a first-round exit in the ACC Tournament. The No. 8 seed equaled the lowest in UNC history.

Center Brendan Haywood scored a career high 28 points and grabbed 15 rebounds to lead the Tar Heels to an 84-70 victory over Missouri in the first round.

Carolina, led by forward Jason Capel, stymied third-ranked and No. 1 seed Stanford in the second round, holding the Cardinal to 34 percent shooting. Freshman Joseph Forte led all scorers with 17 points.

Forte scored 22 points and Carolina overcame a seven-point deficit with Haywood on the bench to beat Tennessee, 74-69, in Austin, Texas, in the regional semifinal. Cota scored key late baskets and Carolina got stellar post play off the bench from Julius Peppers.

LHISTORY

Forte had 28 points and eight rebounds in the regional final to beat Tulsa.

Carolina lost to Florida in the national semifinals in Indianapolis despite Haywood's 20 points and 12 rebounds. The Tar Heels overcame a 15-point deficit to take the lead in the second half, but fell behind after Cota went to the bench with four fouls.

#### 2008

The Tar Heels were the No. 1 overall seed in the NCAA Tournament and East Regional in 2008. Carolina was a No. 1 seed for an NCAArecord 12th time and the third time in four years (2005-07-08).

Carolina opened the NCAA Tournament by reaching the 100-point mark in consecutive games. The Tar Heels trounced Mount St. Mary's 113-74 and Arkansas 108-77 at the RBC Center in Raleigh. Danny Green's 12 first-half points keyed a 68-47 win over Washington State in Charlotte in the Sweet 16. Tyler Hansbrough was sensational in the 83-73 win over Louisville in the East Regional final. Hansbrough, who earned regional MVP honors, had 28 points and 13 rebounds against the Cardinals. He scored 20 second-half points, including a pair of jump shots in the final minutes that sealed the victory.

Kansas jumped out to a 40-12 lead over the Tar Heels in the national semifinals in San Antonio. UNC staged a dramatic comeback to pull within 54-50 with 11:15 to play before the Jayhaks pulled away for an 84-66 win.



Makhtar Ndiaye played on Tar Heel Final Four teams in 1997 and '98.



Jason Capel and Kris Lang celebrate the improbable 2000 Final Four berth.



HeelBlue.com>

Tyler Hansbrough was named MVP of the 2008 East Regional in Charlotte.

# HISTORY

✓ North Carolina has won 17 Atlantic Coast Conference Tournament championships and played in the championship game a record 29 times.

✓ The Tar Heels have a 83-37 record and the most wins and titles in ACC Tournament history.

Carolina In The ACC Tournament 🕰

✓ Dean Smith won 13 Tournament titles, more than any other coach in history. Smith's teams were 58-23 and played in the championship game 21 times.

✓ The Tar Heels have been the No. 1 seed 21 times, including 2008 when Carolina won the Tournament in Charlotte, N.C.

✓ Carolina is one of only two schools that have won three consecutive ACC regular-season titles and ACC Tournament championships. UNC accomplished that feat in 1967-68-69.

✓ Roy Williams is one of eight coaches to win back-toback ACC Tournament titles (with Everett Case, Bones McKinney, Vic Bubas, Dean Smith, Norm Sloan, Dave Odom and Mike Krzyzewski).

✓ A Tar Heel has won the

Most Valuable Player award 18 times. The MVPs include: Lennie Rosenbluth (1957), Larry Miller (1967, 1968), Charles Scott (1969), Lee Dedmon (1971), Robert McAdoo (1972), Phil Ford (1975), John Kuester (1977), Dudley Bradley (1979), Sam Perkins (1981), James Worthy (1982), J.R. Reid (1989), Rick Fox (1991), Jerry Stackhouse (1994), Shammond Williams (1997), Antawn Jamison (1998), Brandan Wright (2007) and Tyler Hansbrough (2008).

#### 1957

Frank McGuire's eventual national champions ran the table in the regular season, winning all 14 games. That year marked the first time UNC reached the conference tournament final since the 1947 Southern Conference Tournament. The Tar Heels held off Wake Forest, 61-59, in the semifinal and defeated South Carolina by 20 to earn their first ACC championship. In the semifinal, Wake Forest took a one-point lead with less than a minute to play, but National Player of the Year Lennie Rosenbluth hit a hook shot from the circle and a free throw for a three-point play and the win.

Rosenbluth made 8 of 11 shots from the floor in the championship, scored 38 points and was named MVP.

#### **CAROLINA'S ACC** TOURNAMENT LEDGER

Record in:	
Quarterfinals:	37-12
Semifinals:	29-13
Championship:	17-12
Pecord as a:	

#1 seed:	42-11						
#2 seed:	24-8						
#3 seed:	11-7						
#4 seed:	4-5						
#5 seed:	1-4						
#7 seed:	1-2						
Record vs:							
#1 seeds:	2-7						

<i>n</i> i 000000.	<u> </u>
#2 seeds:	10-5
#3 seeds:	10-4
#4 seeds:	13-7
#5 seeds:	9-6
#6 seeds:	8-5
#7 seeds:	11-3
#8 seeds:	15-0
#9 seeds:	4-0
#10 seeds:	1-0

Record at: Atlanta: 8-3 Charlotte: 21-7 Greensboro 32-13 Landover: 6-2 Raleigh: 12-11 Tampa: 3-0 Washington, D.C 1-1 83-37 Overall Record:

Carolina won its 17th ACC Tournament championship in 2008, the Tar Heels' second consecutive conference title.

#### 1967

The Tournament moved to the Greensboro Coliseum for the first time and was the site of Dean Smith's first title. Fittingly, Carolina won the title by sweeping its in-state rivals, beating NC State by three points, Wake Forest by 10 and Duke by nine in the title match. Larry Miller was selected MVP

after scoring 25.7 points and grabbing 8.3 rebounds per game. Bob Lewis (18.0 points, 5.0 rebounds) joined Miller on the first-team alltournament squad.

#### 1968

The Tournament moved again in 1968 for the first year of a three-year stay in Charlotte. UNC's semifinal game against South Carolina was a fierce battle. The Gamecocks sent the game into overtime with an 18-4 run to tie the score at 74. The Tar Heels came from behind in overtime and won on baskets by Grubar and Gerald Tuttle.

In the championship, Carolina led NC State by only five at the half, but the final tally was a lopsided 87-50 victory. Miller (25.3 points, 8.7 rebounds) became the second player ever (Len Chappell of Wake Forest) to repeat as MVP. Grubar (13.3 points, 4.7 rebounds) was also a first-team selection.


The 37-point margin of victory is the largest in championship game history.

#### 1969

Carolina entered as the No. 1 seed for the third year in a row. Carolina's Charles Scott battled Wake's Charlie Davis in the semifinals. Davis won the first half, as the Deacons led 37-29 at intermission. Scott took over in the second stanza, enabling UNC to win, 80-72. Scott and Grubar led the Tar Heels with 23 points apiece.

Carolina and Duke squared off in the championship game. The Blue Devils led by nine at halftime and the Tar Heels lost Grubar to a firsthalf knee injury. The second half featured one of the most memorable performances in ACC history as Scott scored 25 of his game-high 40

	CAROLINA'S 17 ACC	TOURNAMENT CHAMPIONSHIPS
Year	Tournament Site	Championship Game Result
1957	Raleigh, N.C.	North Carolina 95, South Carolina 75
1967	Greensboro, N.C.	North Carolina 82, Duke 73
1968	Charlotte, N.C.	North Carolina 87, N.C. State 50
1969	Charlotte, N.C.	North Carolina 85, Duke 74
1972	Greensboro, N.C.	North Carolina 73, Maryland 64
1975	Greensboro, N.C.	North Carolina 70, N.C. State 66
1977	Greensboro, N.C.	North Carolina 75, Virginia 69
1979	Greensboro, N.C.	North Carolina 71, Duke 63
1981	Landover, Md.	North Carolina 61, Maryland 60
1982	Greensboro, N.C.	North Carolina 47, Virginia 45
1989	Atlanta, Ga.	North Carolina 77, Duke 74
1991	Charlotte, N.C.	North Carolina 96, Duke 74
1994	Charlotte, N.C.	North Carolina 73, Virginia 66
1997	Greensboro, N.C.	North Carolina 64, N.C. State 54
1998	Greensboro, N.C.	North Carolina 83, Duke 68
2007	Tampa, Fla.	North Carolina 89, NC State 80
2008	Charlotte, N.C.	North Carolina 86, Clemson 81



Larry Miller was named MVP when Dean Smith won his first ACC Tournament in 1967.

points on 12 of 13 shooting. Carolina won its third straight ACC title, 85-74, and Scott earned MVP honors.

#### 1972

South Carolina's departure from the ACC left only seven teams, and Carolina received a bye into the semifinal against Duke. Four Tar Heels scored in double figures, led by Bobby Jones, who carded a double-double (14 points, 11 rebounds) as the Tar Heels won, 63-48.

Carolina was in the championship game for the fifth time in six years. Maryland was in the finals for the first time since 1958. Robert McAdoo (15 points, 7.5 rebounds per game) became the fifth Tar Heel in six years to earn the MVP award as Carolina held on for a 73-64 win. Dennis Wuycik (17.5 points, 5 rebounds) and George Karl (13 points, 2.5 rebounds) joined McAdoo on the all-tournament first team.

#### 1975

The Tar Heels trailed Wake Forest in the quarterfinal by eight points with 50 seconds left. Freshman point guard Phil Ford (44 seconds to play), Mitch Kupchak (36 seconds), Walter Davis (30 seconds) and Brad Hoffman (two seconds) hit jump shots and the Deacs missed a pair of free throws to force overtime. In the extra session with the game tied at 96 Carolina took possession with 58 seconds to play. UNC went Four Corners and drew a technical against Wake Forest with 29 seconds to play for not forcing UNC to take action. Ford hit the free throw and another free throw six seconds later as Carolina triumphed, 101-100. Davis (31

### **CAROLINABASKETBALLHISTORY**

points, 12 rebounds), Kupchak (16 points, 14 rebounds) and Ford (25 points) led the Tar Heels.

Clemson came back from 11 down at the half to force overtime in the semifinals. A tip-in by Kupchak gave Carolina an overtime lead it would not relinquish. Ford led UNC with 29, making 15 of 18 from the free throw line.

Ford was outstanding in the championship game against defending NCAA champion

NC State. Carolina took the lead, 56-55, on a jumper by Davis with nine minutes left and then went into its delay offense. Ford hit two baskets in the next two and one-half minutes, and NC State did not score during a 5:18 stretch, leading to a 70-66 Tar Heel vic-

tory. Ford (26 points per game) was the MVP and was joined on the first-team by Kupchak (13.7 points, 13.7 rebounds). Davis netted 19 points and grabbed 7.7 rebounds over the three games.

#### 1977

No. 1 seed Carolina met No. 7 Virginia in the finals in a rematch of the 1976 final won by the Cavaliers. Ford scored 19 points in the first half, but the Cavaliers led by one at the break. Virginia led 64-56 with 7:08 remaining, but over the next 5:03 the Tar Heels outscored the Wahoos, 15-1. Freshman Mike O'Koren and John Kuester led the final charge after Ford fouled out with 5:45 to play and Virginia still holding a 64-61 advantage. A layup by Bruce Buckley with 3:37 to play broke a 67-all tie and gave UNC the lead for good. Kuester's take-charge attitude and perfect free throw shooting earned him MVP honors after the Tar Heel title.



The 1977 Tar Heels won the ACC Tournament and advanced to the NCAA championship game. Hugh Morton

ACC				
TOURNAM	ENT			
SERIES REC	ORDS			
Boston College	1-1			
Clemson	14-1			
Duke	8-11			
Florida State	4-0			
Georgia Tech	4-4			
Mandand	10.0			

Florida State	4-0
Georgia Tech	4-4
Maryland	12-3
NC State	11-4
South Carolina	4-2
Virginia	11-3
Virginia Tech	1-0
Wake Forest	13-8
Total	83-37

1979

Duke defeated UNC in the final game of the regular season to share the regular-season title, but the Tar Heels won the draw for the tournament's top seed and first-round bye. Carolina defeated Maryland, 102-79, in the semifinals, as five Tar Heels scored in double figures. Al Wood led with 19 points on 8 of 10 shooting.

Carolina beat Duke in the finals, 71-63. Dudley Bradley

scored 16 points with seven steals and four assists and earned MVP honors. O'Koren had 18 points and eight rebounds and was 10 for 11 from the free throw line. The Tar Heels turned the ball over just seven times and forced 14 Duke miscues. O'Koren and Dave Colescott, who averaged 15 and 12.5 points per game in the tournament, respectively, also were firstteam selections.

#### 1981

UNC beat Wake Forest, 58-57, in one semifinal as Mike Pepper nailed a 16-foot jumper with eight seconds to play. Sam Perkins scored 18 points and pulled down 15 rebounds and James Worthy added 12 points and 11 rebounds. The Deacons led 53-46 but Pepper and Perkins each hit two baskets. The second basket by Perkins gave UNC a 56-55 lead with 4:12 to play. Alvis Rogers hit an 11-foot jumper to give Wake the lead back with 1:30 to play, but Pepper hit the game-winner with eight seconds to go.

Carolina and Maryland met in the final in the Capital Centre in Landover, Md. The game was tied seven times in the second half, but the Tar Heels went ahead for good with 2:53 to play on a Jimmy Black steal and lay-up. Wood scored

twice in the final two minutes to secure a 61-60 triumph.

Perkins (17.7 points, 8.3 rebounds) became just the second freshman ever, and first since Ford, to be named MVP. Worthy (13 points, 7.7 rebounds) joined Perkins as a first-team all-tournament selection.

#### 1982

No. 1-ranked Carolina led No. 2 Virginia, 34-31, at halftime behind Worthy's 16 points. Michael Jordan scored four of the Tar Heels' first five field goals in the second half. His fourth straight field goal, with 8:44 to play, was Carolina's last of the game. Leading 44-43 with 7:34 remaining, Carolina spread the floor and held the ball. Virginia fouled six times over the next 7:06, finally putting Matt Doherty on the foul line for 1-and-1 with

# HISTORY

Date         Site         (UNC-Opp.)         Opponent         W/L         Score         Round           3/3/1955         RAL         5-4         NC State         L         61-52         Quarterfinals           3/3/1956         RAL         2-7         Virginia         W 81-77         Quarterfinals           3/3/1957         RAL         1-8         Clemson         W         81-61         Quarterfinals           3/3/1957         RAL         1-4         Wake Forest         W         61-59         Semifinals           3/9/1957         RAL         1-6         South Carolina         W         95-75         Championship           3/7/1958         RAL         3-2         NC State         W         64-58         Semifinals           3/7/1958         RAL         3-2         NC State         L         66-80         Championship           3/7/1958         RAL         2-3         Duke         W         74-71         Semifinals           3/7/1959         RAL         2-3         Duke         W         74-71         Semifinals           3/7/1960         RAL         1-8         NC State         L         56-80         Championship           3/1/1961 <th></th> <th></th> <th>Seeds</th> <th></th> <th></th> <th></th> <th></th>			Seeds				
3/4/1954         RAL         5-4         NC State         L         51-52         Quarterfinals           3/3/1955         RAL         2-7         Virginia         W         81-77         Quarterfinals           3/2/1956         RAL         2-3         Wake Forest         L         56-77         Semifinals           3/2/1956         RAL         1-4         Wake Forest         L         56-77         Semifinals           3/3/1957         RAL         1-4         Clemson         W         81-61         Quarterfinals           3/3/1958         RAL         3-4         Make Forest         W         64-58         Semifinals           3/7/1958         RAL         3-4         Maryland         L         74-74         Semifinals           3/7/1959         RAL         2-7         Clemson         W         93-69         Quarterfinals           3/7/1959         RAL         2-1         NC State         L         64-58         Semifinals           3/7/1960         RAL         1-4         Virgina         W         84-63         Quarterfinals           3/1/1960         RAL         1-4         South Carolina         W         93-76         Quarterfinals	Date	Site	(UNC-Opp.)	Opponent	W/L	Score	Round
3/3/1955         RAL         5-4         Wake Forest         L         82-95         Quarterfinals           3/1/1956         RAL         2-3         Wake Forest         L         56-77         Semifinals           3/7/1957         RAL         1-8         Clemson         W         81-51         Quarterfinals           3/9/1957         RAL         1-6         South Carolina         W         95-75         Championship           3/9/1957         RAL         1-6         South Carolina         W         95-75         Championship           3/9/1958         RAL         3-2         NC State         W         64-58         Semifinals           3/9/1959         RAL         2-3         Duke         W         74-71         Semifinals           3/9/1960         RAL         1-8         Virginia         W         94-63         Quarterfinals           3/1/1960         RAL         1-8         Virginia         W         94-63         Quarterfinals           3/1/1960         RAL         1-8         South Carolina         U         95-76         Quarterfinals           3/1/1960         RAL         1-5         South Carolina         W         97-76         Quarterfinals	3/4/1954	RAL			L	51-52	Quarterfinals
3/11/956         RAL         2.7         Virginia         W         81-77         Quarterfinals           3/21/956         RAL         2.3         Wake Forest         L         56-77         Semifinals           3/21/957         RAL         1.4         Wake Forest         W         81-61         Quarterfinals           3/8/1957         RAL         1.4         Wake Forest         W         61-59         Semifinals           3/9/1957         RAL         3-6         Clemson         W         95-75         Championship           3/6/1958         RAL         3-4         Marvland         L         74-86         Championship           3/6/1959         RAL         2-7         Clemson         W         34-61         Quarterfinals           3/1/1969         RAL         2-1         NC State         L         56-80         Championship           3/3/1900         RAL         1.4         Duke         L         69-71         Semifinals           3/1/1920         RAL         1.4         Duke         L         65-57         Quarterfinals           3/1/1920         RAL         4-5         South Carolina         W         80-63         Quarterfinals      <							
3/2/1965         RAL         2-3         Wate Forest         L         56-77         Semifinals           3/7/1957         RAL         1-8         Clemson         W         81-61         Quarterfinals           3/9/1957         RAL         1-6         South Carolina         W         95-75         Championship           3/9/1957         RAL         3-6         Clemson         W         63-51         Quarterfinals           3/9/1958         RAL         3-2         NC State         W         64-58         Semifinals           3/9/1958         RAL         2-7         Clemson         W         93-69         Quarterfinals           3/6/1959         RAL         2-3         Duke         W         74-71         Semifinals           3/7/1960         RAL         1-8         Virginia         W         94-63         Quarterfinals           3/1960         RAL         1-8         South Carolina         L         55-57         Quarterfinals           3/1968         RAL         3-6         South Carolina         W         80-63         Quarterfinals           3/1968         RAL         5-1         Duke         L         25-57         Quarterfinals			2-7		w	81-77	
37/1967         RAL         1-8         Clemson         W         81-61         Quarterfinals           3/8/1957         RAL         1-6         South Carolina         W         95-75         Championship           3/6/1958         RAL         3-6         Clemson         W         63-51         Quarterfinals           3/6/1958         RAL         3-2         NC State         W         64-58         Semifinals           3/6/1959         RAL         2-7         Clemson         W         93-69         Quarterfinals           3/7/1958         RAL         2-1         NC State         L         66-80         Championship           3/7/1969         RAL         1-4         Duke         L         65-57         Quarterfinals           3/1/1962         RAL         1-4         Duke         L         55-56         Semifinals           3/1/1963         RAL         5-4         South Carolina         W         80-63         Quarterfinals           3/1/1963         RAL         5-4         South Carolina         W         77-70         Quarterfinals           3/1/1964         RAL         5-4         South Carolina         W         77-70         Quarterfinals						• • • •	
3/8/1957         RAL         1-4         Wake Forest         W         61-59         Semifinals           3/9/1957         RAL         1-6         South Carolina         W         95-75         Champonship           3/7/1958         RAL         3-2         NC State         W         64-58         Semifinals           3/7/1958         RAL         2-7         Clemson         W         63-69         Quarterfinals           3/6/1959         RAL         2-7         Clemson         W         93-69         Quarterfinals           3/7/1959         RAL         2-1         NC State         L         56-80         Champonship           3/3/1960         RAL         1-8         Virginia         W         84-63         Quarterfinals           3/1/1962         RAL         4-5         South Carolina         W         90-63         Quarterfinals           3/1/1963         RAL         5-4         South Carolina         W         80-63         Quarterfinals           3/1/1963         RAL         5-4         South Carolina         W         80-63         Quarterfinals           3/1/1965         RAL         4-5         Maryland         W         77-70         Quarterfinal							
39/1957         RAL         1-6         South Carolina         W         95-75         Championship           3/6/1958         RAL         3-6         Clemson         W         63-51         Quarterfinals           3/6/1959         RAL         3-4         Maryland         L         74-86         Championship           3/6/1959         RAL         2-7         Clemson         W         93-69         Quarterfinals           3/6/1959         RAL         2-3         Duke         W         74-71         Semifinals           3/6/1959         RAL         2-3         Duke         W         74-61         Semifinals           3/1/1960         RAL         1-4         Duke         L         69-71         Semifinals           3/1/1963         RAL         3-6         South Carolina         W         93-76         Quarterfinals           3/6/1964         RAL         5-1         Duke         L         65-51         Semifinals           3/6/1964         RAL         5-1         Duke         L         49-65         Semifinals           3/6/1964         RAL         4-5         Maryland         W 77-70         Quarterfinals           3/10/1967							
3/6/1958         RAL         3-6         Clemson         W         63-51         Quarterfinals           3/7/1958         RAL         3-2         NC State         W         64-58         Semifinals           3/7/1959         RAL         2-7         Clemson         W         93-69         Quarterfinals           3/6/1959         RAL         2-7         Clemson         W         93-69         Quarterfinals           3/7/1959         RAL         2-1         NC State         L         56-80         Championship           3/7/1960         RAL         1-8         Virginia         W         84-63         Quarterfinals           3/1/1962         RAL         4-5         South Carolina         W         93-76         Quarterfinals           3/1/1963         RAL         3-4         South Carolina         W         93-76         Quarterfinals           3/1/1964         RAL         5-4         Duke         L         4-65         Semifinals           3/1/1965         RAL         4-5         Wake Forest         L         70-92         Quarterfinals           3/1/1966         RAL         4-1         Duke         W         82-73         Championship							
3/7/1958         RAL         3-2         NC State         W         64-58         Semifinals           3/8/1959         RAL         2-7         Clemson         W         93-69         Quarterfinals           3/6/1959         RAL         2-3         Duke         W         74-71         Semifinals           3/7/1959         RAL         2-3         Duke         W         74-71         Semifinals           3/7/1959         RAL         1-8         Virginia         W         84-63         Quarterfinals           3/1/1960         RAL         1-4         Duke         L         69-71         Semifinals           3/1/1963         RAL         3-6         South Carolina         W         93-76         Quarterfinals           3/6/1964         RAL         5-1         Duke         L         55-56         Semifinals           3/4/1965         RAL         4-5         Maryland         W         77-70         Quarterfinals           3/10/1967         GR         1-8         NC State         W         56-53         Quarterfinals           3/10/1966         RAL         4-1         Duke         S2-70         Cuarterfinals           3/10/1967 <t< td=""><td>-</td><td></td><td></td><td></td><td></td><td></td><td></td></t<>	-						
3/8/1958         RAL         3-4         Maryland         L         74-86         Championship           3/6/1959         RAL         2-7         Clemson         W         93-69         Quarterfinals           3/6/1959         RAL         2-1         NC State         L         56-80         Championship           3/3/1960         RAL         1-4         Duke         L         69-71         Semifinals           3/1/1962         RAL         4-5         South Carolina         L         55-57         Quarterfinals           3/1/1962         RAL         3-6         South Carolina         W         93-76         Quarterfinals           3/1/1963         RAL         3-2         Wake Forest         L         55-56         Semifinals           3/4/1965         RAL         4-5         Mayland         W         77-70         Quarterfinals           3/4/1966         RAL         4-1         Duke         L         20-21         Semifinals           3/10/1967         GR         1-8         NC State         W         83-70         Quarterfinals           3/11/1966         RAL         4-1         Duke         W         82-73         Championship							
3/5/1959         RAL         2-7         Clemson         W         93-69         Quarterfinals           3/6/1959         RAL         2-3         Duke         W         74-71         Semifinals           3/7/1959         RAL         2-1         NC State         L         56-80         Championship           3/3/1960         RAL         1-8         Virginia         W         84-63         Quarterfinals           3/4/1960         RAL         4-5         South Carolina         W         93-76         Quarterfinals           3/1/1963         RAL         3-6         South Carolina         W         80-63         Quarterfinals           3/5/1964         RAL         5-1         Duke         L         49-65         Semifinals           3/4/1966         RAL         4-5         Wake Forest         L         76-92         Quarterfinals           3/10/1967         GR         1-8         NC State         W         80-73         Championship           3/10/1967         GR         1-8         NC State         W         83-70         Quarterfinals           3/11/1967         GR         1-4         South Carolina         W         82-73         Championship     <							
3/6/1959         RAL         2-3         Duke         W         74-71         Semifinals           3/7/1959         RAL         2-1         NC State         L         56-80         Championship           3/3/1960         RAL         1-4         Virginia         W         84-63         Quarterfinals           3/4/1960         RAL         4-5         South Carolina         L         55-57         Quarterfinals           3/4/1962         RAL         3-6         South Carolina         W         93-76         Quarterfinals           3/5/1964         RAL         5-4         South Carolina         W         80-63         Quarterfinals           3/4/1965         RAL         4-5         Wake Forest         L         76-92         Quarterfinals           3/3/1966         RAL         4-1         Duke         L         20-21         Semifinals           3/10/1967         GR         1-8         NC State         W         83-79         Semifinals           3/11/1967         GR         1-2         Duke         W         82-73         Championship           3/11/1967         GR         1-2         Duke         W         83-70         Camarterfinals							
3/7/1959         RAL         2-1         NC State         L         56-80         Championship           3/3/1960         RAL         1-8         Virginia         W         84-63         Quarterfinals           3/1/1962         RAL         4-5         South Carolina         L         65-57         Quarterfinals           3/1/1963         RAL         3-6         South Carolina         W         93-76         Quarterfinals           3/1/1963         RAL         5-4         South Carolina         W         80-63         Quarterfinals           3/1/1964         RAL         5-4         South Carolina         W         80-63         Quarterfinals           3/4/1966         RAL         4-5         Make Forest         L         70-92         Quarterfinals           3/4/1966         RAL         4-5         Wake Forest         W         89-79         Semifinals           3/4/1967         GR         1-5         Wake Forest         W         82-73         Championship           3/10/1967         GR         1-4         South Carolina         W         82-79         Quarterfinals           3/10/1967         GR         1-5         Wake Forest         W         82-70							
3/3/1960       RAL       1-8       Virginia       W       84-63       Quarterfinals         3/4/1960       RAL       1-4       Duke       L       69-71       Semifinals         3/1/1962       RAL       3-6       South Carolina       W       93-76       Quarterfinals         3/1/1963       RAL       3-6       South Carolina       W       93-76       Quarterfinals         3/5/1964       RAL       5-4       South Carolina       W       80-63       Quarterfinals         3/6/1964       RAL       5-1       Duke       L       49-65       Semifinals         3/4/1965       RAL       4-5       Maryland       W       77-70       Quarterfinals         3/4/1966       RAL       4-1       Duke       L       20-21       Semifinals         3/10/1967       GR       1-2       Duke       W       83-70       Quarterfinals         3/11/1967       GR       1-4       South Carolina       W       82-79       Championship         3/11/1967       GR       1-2       Duke       W       83-70       Championship         3/11/1968       CH       1-3       NC State       W       80-72       Semifi							
3/4/1960         RAL         1-4         Duke         L         69-71         Semifinals           3/1/1962         RAL         4-5         South Carolina         W         55-57         Quarterfinals           3/1/1963         RAL         3-6         South Carolina         W         80-63         Quarterfinals           3/5/1964         RAL         5-4         South Carolina         W         80-63         Quarterfinals           3/4/1965         RAL         4-5         Wake Forest         L         76-92         Quarterfinals           3/4/1966         RAL         4-5         Maryland         W         77-70         Quarterfinals           3/4/1966         RAL         4-5         Maryland         W         77-70         Quarterfinals           3/10/1967         GR         1-8         NC State         W         89-79         Semifinals           3/11/1967         GR         1-8         Wake Forest         W         83-70         Quarterfinals           3/11/1967         GR         1-4         South Carolina         W         82-70         Championship           3/11/1967         GR         1-2         Duke         W         82-71         Championship							
3/1/1962         RAL         4-5         South Carolina         L         55-57         Quarterfinals           2/28/1963         RAL         3-6         South Carolina         W         93-76         Quarterfinals           3/1/1963         RAL         5-2         Wake Forest         L         55-56         Semifinals           3/1/1964         RAL         5-1         Duke         L         49-65         Semifinals           3/4/1965         RAL         4-5         Marke Forest         L         76-92         Quarterfinals           3/4/1966         RAL         4-1         Duke         L         20-21         Semifinals           3/10/1967         GR         1-8         NC State         W         89-79         Semifinals           3/11/1967         GR         1-8         NC State         W         83-70         Quarterfinals           3/11/1967         GR         1-8         Clemson         W         94-70         Quarterfinals           3/11/1969         CH         1-8         Clemson         W         93-95         Quarterfinals           3/11/1971         GR         1-8         Clemson         W         76-41         Quarterfinals				•			
2/28/1963         RAL         3-6         South Carolina         W         93-76         Quarterfinals           3/1/1963         RAL         3-2         Wake Forest         L         55-56         Semifinals           3/5/1964         RAL         5-1         Duke         L         49-65         Semifinals           3/4/1965         RAL         4-5         Wake Forest         L         76-92         Quarterfinals           3/3/1966         RAL         4-5         Maryland         W         77-70         Quarterfinals           3/4/1966         RAL         4-1         Duke         L         20-21         Semifinals           3/10/1967         GR         1-8         NC State         W         80-79         Semifinals           3/1/1967         GR         1-2         Duke         W         83-70         Quarterfinals           3/1/1967         GR         1-3         NC State         W         87-50         Championship           3/6/1968         CH         1-8         Clemson         W         94-70         Quarterfinals           3/1/1970         CH         1-5         Wake Forest         W         85-74         Championship	-						
3/1/1963         RAL         3-2         Wake Forest         L         55-56         Semifinals           3/5/1964         RAL         5-4         South Carolina         W         80-63         Quarterfinals           3/6/1964         RAL         4-5         Wake Forest         L         76-92         Quarterfinals           3/3/1966         RAL         4-5         Maryland         W         77-70         Quarterfinals           3/9/1967         GR         1-8         NC State         W         80-53         Quarterfinals           3/9/1967         GR         1-8         NC State         W         82-73         Championship           3/11/1967         GR         1-2         Duke         W         82-79         Campionship           3/9/1968         CH         1-4         South Carolina         W         82-79         Ouarterfinals           3/9/1968         CH         1-3         NC State         W         87-74         Championship           3/6/1969         CH         1-3         Duke         W         85-74         Championship           3/1/1969         CH         1-3         Duke         W         85-45         Championship <tr< td=""><td></td><td></td><td></td><td></td><td></td><td></td><td></td></tr<>							
3/5/1964         RAL         5-4         South Carolina         W         80-63         Quarterfinals           3/6/1964         RAL         5-1         Duke         L         49-65         Semifinals           3/4/1965         RAL         4-5         Wake Forest         L         76-92         Quarterfinals           3/4/1966         RAL         4-5         Maryland         W         77-70         Quarterfinals           3/4/1966         RAL         4-1         Duke         L         20-21         Semifinals           3/11/1967         GR         1-5         Wake Forest         W         89-79         Semifinals           3/11/1967         GR         1-2         Duke         W         82-79         Quarterfinals           3/11/1967         GR         1-4         South Carolina         W         82-70         Quarterfinals           3/9/1968         CH         1-8         Okke Forest         W         80-72         Semifinals           3/9/1969         CH         1-5         Wake Forest         W         80-72         Semifinals           3/11/1971         GR         1-5         Virginia         L         93-95         Quarterfinals							
3/6/1964         RAL         5-1         Duke         L         49-65         Semifinals           3/4/1965         RAL         4-5         Wake Forest         L         76-92         Quarterfinals           3/3/1966         RAL         4-5         Maryland         W         77-70         Quarterfinals           3/4/1966         RAL         4-1         Duke         L         20-21         Semifinals           3/10/1967         GR         1-5         Wake Forest         W         89-79         Semifinals           3/11/1967         GR         1-2         Duke         W         82-73         Championship           3/7/1968         CH         1-4         South Carolina         W         82-70         Quarterfinals           3/8/1968         CH         1-4         South Carolina         W         82-74         Championship           3/6/1969         CH         1-5         Wake Forest         W         80-72         Semifinals           3/11/1971         GR         1-8         Clemson         W         76-41         Quarterfinals           3/11/1971         GR         1-8         Clemson         W         76-68         Semifinals	-						
3/4/1965         RAL         4-5         Wake Forest         L         76-92         Quarterfinals           3/3/1966         RAL         4-5         Maryland         W         77-70         Quarterfinals           3/4/1966         RAL         4-1         Duke         L         20-21         Semifinals           3/4/1967         GR         1-8         NC State         W         65-53         Quarterfinals           3/10/1967         GR         1-8         NC State         W         82-73         Championship           3/11/1967         GR         1-2         Duke         W         82-79         Quarterfinals           3/11/1967         GR         1-4         South Carolina         W         82-79         Quarterfinals           3/8/1968         CH         1-3         NC State         W         87-70         Quarterfinals           3/8/1969         CH         1-5         Wake Forest         W         80-72         Semifinals           3/11/1971         GR         1-5         Virginia         W         78-41         Championship           3/12/1971         GR         1-5         Virginia         W         78-68         Semifinals							
33/1966       RAL       4-5       Maryland       W       77-70       Quarterfinals         3/4/1966       RAL       4-1       Duke       L       20-21       Semifinals         3/9/1967       GR       1-8       NC State       W       89-79       Semifinals         3/11/1967       GR       1-5       Wake Forest       W       89-79       Championship         3/7/1968       CH       1-8       Wake Forest       W       82-70       Quarterfinals         3/8/1968       CH       1-4       South Carolina       W       82-79       Championship         3/6/1969       CH       1-8       Clemson       W       94-70       Quarterfinals         3/8/1969       CH       1-5       Wake Forest       W       80-72       Semifinals         3/11/1970       GR       1-5       Virginia       L       93-95       Quarterfinals         3/12/1971       GR       1-8       Clemson       W       76-41       Quarterfinals         3/13/1971       GR       1-2       South Carolina       L       51-52       Championship         3/13/1971       GR       1-2       Maryland       W       63-48       Se							
3/4/1966         RAL         4-1         Duke         L         20-21         Semifinals           3/9/1967         GR         1-8         NC State         W         56-53         Quarterfinals           3/10/1967         GR         1-5         Wake Forest         W         89-79         Semifinals           3/11/1967         GR         1-2         Duke         W         82-73         Championship           3/7/1968         CH         1-4         South Carolina         W         82-79         OUT)         Semifinals           3/9/1968         CH         1-3         NC State         W         87-50         Championship           3/6/1969         CH         1-8         Clemson         W         94-70         Quarterfinals           3/1/1969         CH         1-5         Wake Forest         W         85-74         Championship           3/6/1970         CH         2.7         Virginia         W         76-41         Quarterfinals           3/11/1971         GR         1-8         Clemson         W         76-41         Quarterfinals           3/13/1971         GR         1-2         South Carolina         L         51-52         Championship <td>-</td> <td></td> <td></td> <td></td> <td></td> <td></td> <td></td>	-						
39/1967         GR         1-8         NC State         W         56-53         Quarterfinals           3/10/1967         GR         1-5         Wake Forest         W         89-79         Semifinals           3/11/1967         GR         1-2         Duke         W         82-73         Championship           3/11/1967         GR         1-2         Duke         W         83-70         Quarterfinals           3/11/1968         CH         1-8         Wake Forest         W         83-70         Quarterfinals           3/8/1968         CH         1-3         NC State         W         80-72         Semifinals           3/6/1969         CH         1-8         Clemson         W         94-70         Quarterfinals           3/7/1969         CH         1-5         Wake Forest         W         80-72         Semifinals           3/11/1971         GR         1-5         Virginia         W         76-41         Quarterfinals           3/12/1971         GR         1-2         South Carolina         L         51-52         Championship           3/10/1972         GR         1-4         Duke         W         63-48         Semifinals				•			
3/10/1967         GR         1-5         Wake Forest         W         89-79         Semifinals           3/11/1967         GR         1-2         Duke         W         82-73         Championship           3/7/1968         CH         1-8         Wake Forest         W         83-70         Quarterfinals           3/8/1968         CH         1-4         South Carolina         W         82-79         OT)         Semifinals           3/9/1968         CH         1-3         NC State         W         87-50         Championship           3/7/1969         CH         1-8         Clemson         W         94-70         Quarterfinals           3/8/1969         CH         1-3         Duke         W         85-74         Championship           3/11/1971         GR         1-8         Clemson         W         76-41         Quarterfinals           3/11/1971         GR         1-5         Virginia         W         78-68         Semifinals           3/11/1972         GR         1-4         Duke         W         63-48         Semifinals           3/11/1972         GR         2-7         Wake Forest         L         52-54 (OT)         Quarterfinals							
3/11/1967         GR         1-2         Duke         W         82-73         Championship           3/7/1968         CH         1-8         Wake Forest         W         83-70         Quarterfinals           3/8/1968         CH         1-4         South Carolina         W         82-79 (OT)         Semifinals           3/8/1968         CH         1-3         NC State         W         87-50         Championship           3/6/1969         CH         1-8         Clemson         W         94-70         Quarterfinals           3/8/1969         CH         1-5         Wake Forest         W         85-74         Championship           3/5/1970         CH         2-7         Virginia         L         93-95         Quarterfinals           3/11/1971         GR         1-8         Clemson         W         76-41         Quarterfinals           3/13/1971         GR         1-2         South Carolina         L         51-52         Championship           3/13/1971         GR         1-2         Maryland         W         73-64         Championship           3/10/1972         GR         2-7         Wake Forest         W         76-62         Quarterfinals							
3/7/1968         CH         1-8         Wake Forest         W         83-70         Quarterfinals           3/8/1968         CH         1-4         South Carolina         W         82-79 (OT)         Semifinals           3/9/1968         CH         1-3         NC State         W         87-50         Championship           3/6/1969         CH         1-8         Clemson         W         94-70         Quarterfinals           3/7/1969         CH         1-5         Wake Forest         W         80-72         Semifinals           3/8/1969         CH         1-3         Duke         W         85-74         Championship           3/1/1971         GR         1-5         Virginia         W         78-68         Semifinals           3/12/1971         GR         1-5         Virginia         W         78-68         Semifinals           3/13/1971         GR         1-2         Maryland         W         73-64         Championship           3/11/1972         GR         2-7         Wake Forest         W         76-62         Quarterfinals           3/11/1974         GR         3-6         Wake Forest         W         101-100 (OT)         Quarterfinals     <							
3/8/1968         CH         1-4         South Carolina         W         82-79 (OT)         Semifinals           3/9/1968         CH         1-3         NC State         W         87-50         Championship           3/6/1969         CH         1-8         Clemson         W         94-70         Quarterfinals           3/7/1969         CH         1-5         Wake Forest         W         85-74         Championship           3/6/1969         CH         1-3         Duke         W         85-74         Championship           3/5/1970         CH         2-7         Virginia         L         93-95         Quarterfinals           3/1/1971         GR         1-5         Virginia         W         78-68         Semifinals           3/13/1971         GR         1-2         South Carolina         L         51-52         Championship           3/10/1972         GR         1-4         Duke         W         63-48         Semifinals           3/11/1974         GR         3-2         Maryland         W         73-64         Championship           3/8/1974         GR         3-2         Maryland         L         85-105         Semifinals	-						
3/9/1968         CH         1-3         NC State         W         87-50         Championship           3/6/1969         CH         1-8         Clemson         W         94-70         Quarterfinals           3/7/1969         CH         1-5         Wake Forest         W         80-72         Semifinals           3/8/1969         CH         1-3         Duke         W         85-74         Championship           3/7/1970         CH         2-7         Virginia         L         93-95         Quarterfinals           3/11/1971         GR         1-5         Virginia         W         78-68         Semifinals           3/13/1971         GR         1-2         South Carolina         L         51-52         Championship           3/10/1972         GR         1-4         Duke         W         63-48         Semifinals           3/11/1974         GR         3-6         Wake Forest         L         52-54 (OT)         Quarterfinals           3/7/1974         GR         3-2         Maryland         L         85-105         Semifinals           3/8/1974         GR         2-7         Wake Forest         W         101-100 (OT)         Quarterfinals							
3/6/1969         CH         1-8         Clemson         W         94-70         Quarterfinals           3/7/1969         CH         1-5         Wake Forest         W         80-72         Semifinals           3/8/1969         CH         1-3         Duke         W         85-74         Championship           3/5/1970         CH         2-7         Virginia         L         93-95         Quarterfinals           3/11/1971         GR         1-8         Clemson         W         76-41         Quarterfinals           3/13/1971         GR         1-5         Virginia         W         78-68         Semifinals           3/13/1971         GR         1-4         Duke         W         63-48         Semifinals           3/11/1972         GR         1-4         Duke         W         63-48         Semifinals           3/11/1974         GR         3-6         Wake Forest         L         52-54 (OT)         Quarterfinals           3/8/1973         GR         2-7         Wake Forest         W         101-100 (OT)         Quarterfinals           3/8/1975         GR         2-7         Wake Forest         W         101-100 (OT)         Quarterfinals							
3/7/1969         CH         1-5         Wake Forest         W         80-72         Semifinals           3/8/1969         CH         1-3         Duke         W         85-74         Championship           3/5/1970         CH         2-7         Virginia         L         93-95         Quarterfinals           3/11/1971         GR         1-8         Clemson         W         76-41         Quarterfinals           3/12/1971         GR         1-2         South Carolina         L         51-52         Championship           3/10/1972         GR         1-4         Duke         W         63-48         Semifinals           3/11/1972         GR         1-4         Duke         W         63-48         Semifinals           3/11/1972         GR         1-2         Maryland         W         73-64         Championship           3/8/1973         GR         2-7         Wake Forest         W         76-62         Quarterfinals           3/7/1974         GR         3-2         Maryland         L         85-105         Semifinals           3/8/1975         GR         2-7         Wake Forest         W         101-100 (OT)         Quarterfinals							
3/8/1969         CH         1-3         Duke         W         85-74         Championship           3/5/1970         CH         2-7         Virginia         L         93-95         Quarterfinals           3/11/1971         GR         1-8         Clemson         W         76-41         Quarterfinals           3/12/1971         GR         1-5         Virginia         W         78-68         Semifinals           3/13/1971         GR         1-2         South Carolina         L         51-52         Championship           3/11/1972         GR         1-4         Duke         W         63-48         Semifinals           3/11/1972         GR         1-2         Maryland         W         73-64         Championship           3/8/1973         GR         2-7         Wake Forest         W         76-62         Quarterfinals           3/7/1974         GR         3-2         Maryland         L         85-105         Semifinals           3/8/1975         GR         2-7         Wake Forest         W         101-100 (OT)         Quarterfinals           3/6/1975         GR         2-3         Clemson         W         82-74         Semifinals							
3/5/1970         CH         2-7         Virginia         L         93-95         Quarterfinals           3/1/1/1971         GR         1-8         Clemson         W         76-41         Quarterfinals           3/12/1971         GR         1-5         Virginia         W         78-68         Semifinals           3/13/1971         GR         1-2         South Carolina         L         51-52         Championship           3/10/1972         GR         1-4         Duke         W         63-48         Semifinals           3/11/1972         GR         1-2         Maryland         W         73-64         Championship           3/8/1973         GR         2-7         Wake Forest         L         52-54 (OT)         Quarterfinals           3/7/1974         GR         3-6         Wake Forest         W         76-62         Quarterfinals           3/8/1975         GR         2-7         Wake Forest         W         101-100 (OT)         Quarterfinals           3/6/1975         GR         2-3         Clemson         W         76-62         Championship           3/5/1976         CC         1-4         Clemson         W         82-74         Semifinals     <				Wake Forest			
3/11/1971         GR         1-8         Clemson         W         76-41         Quarterfinals           3/12/1971         GR         1-5         Virginia         W         78-68         Semifinals           3/13/1971         GR         1-2         South Carolina         L         51-52         Championship           3/10/1972         GR         1-4         Duke         W         63-48         Semifinals           3/11/1972         GR         1-2         Maryland         W         73-64         Championship           3/8/1973         GR         2-7         Wake Forest         L         52-54 (OT)         Quarterfinals           3/7/1974         GR         3-6         Wake Forest         W         76-62         Quarterfinals           3/7/1975         GR         2-7         Wake Forest         W         101-100 (OT)         Quarterfinals           3/7/1975         GR         2-4         NC State         W         70-66         Championship           3/8/1975         GR         2-4         NC State         W         70-66         Semifinals           3/6/1976         CC         1-4         Clemson         W         82-74         Semifinals <td></td> <td></td> <td></td> <td></td> <td></td> <td></td> <td></td>							
3/12/1971         GR         1-5         Virginia         W         78-68         Semifinals           3/13/1971         GR         1-2         South Carolina         L         51-52         Championship           3/10/1972         GR         1-4         Duke         W         63-48         Semifinals           3/11/1972         GR         1-4         Duke         W         63-48         Semifinals           3/11/1972         GR         1-2         Maryland         W         73-64         Championship           3/11/1972         GR         2-7         Wake Forest         L         52-54 (OT)         Quarterfinals           3/7/1974         GR         3-6         Wake Forest         W         76-62         Quarterfinals           3/6/1975         GR         2-7         Wake Forest         W         101-100 (OT)         Quarterfinals           3/6/1975         GR         2-4         NC State         W         70-66         Championship           3/6/1976         CC         1-4         Clemson         W         82-74         Semifinals           3/6/1976         CC         1-6         Virginia         L         62-67         Championship				Virginia			
3/13/1971         GR         1-2         South Carolina         L         51-52         Championship           3/10/1972         GR         1-4         Duke         W         63-48         Semifinals           3/11/1972         GR         1-2         Maryland         W         73-64         Championship           3/8/1973         GR         2-7         Wake Forest         L         52-54 (OT)         Quarterfinals           3/8/1974         GR         3-6         Wake Forest         W         76-62         Quarterfinals           3/8/1975         GR         2-7         Wake Forest         W         101-100 (OT)         Quarterfinals           3/8/1975         GR         2-3         Clemson         W         76-71 (OT)         Semifinals           3/8/1976         CC         1-4         Clemson         W         82-74         Semifinals           3/6/1976         CC         1-6         Virginia         L         62-67         Championship           3/2/1976         GR         1-5         NC State         W         70-56         Semifinals           3/3/1977         GR         1-5         NC State         W         71-63         Championship </td <td>3/11/1971</td> <td></td> <td></td> <td>Clemson</td> <td></td> <td>76-41</td> <td>Quarterfinals</td>	3/11/1971			Clemson		76-41	Quarterfinals
3/10/1972         GR         1-4         Duke         W         63-48         Semifinals           3/11/1972         GR         1-2         Maryland         W         73-64         Championship           3/8/1973         GR         2-7         Wake Forest         L         52-54 (OT)         Quarterfinals           3/7/1974         GR         3-6         Wake Forest         W         76-62         Quarterfinals           3/8/1974         GR         3-2         Maryland         L         85-105         Semifinals           3/6/1975         GR         2-7         Wake Forest         W         101-100 (OT)         Quarterfinals           3/6/1975         GR         2-3         Clemson         W         82-74         Semifinals           3/6/1976         CC         1-4         Clemson         W         82-74         Semifinals           3/6/1976         CC         1-6         Virginia         L         62-67         Championship           3/4/1977         GR         1-5         NC State         W         70-56         Semifinals           3/5/1977         GR         1-5         Wake Forest         L         77-82         Semifinals	3/12/1971			•	W		
3/11/1972         GR         1-2         Maryland         W         73-64         Championship           3/8/1973         GR         2-7         Wake Forest         L         52-54 (OT)         Quarterfinals           3/8/1974         GR         3-6         Wake Forest         W         76-62         Quarterfinals           3/8/1974         GR         3-2         Maryland         L         85-105         Semifinals           3/8/1975         GR         2-7         Wake Forest         W         101-100 (OT)         Quarterfinals           3/8/1975         GR         2-3         Clemson         W         76-71 (OT)         Semifinals           3/8/1975         GR         2-4         NC State         W         70-66         Championship           3/6/1976         CC         1-4         Clemson         W         82-74         Semifinals           3/6/1976         CC         1-4         Clemson         W         82-76         Championship           3/4/1977         GR         1-5         NC State         W         70-56         Semifinals           3/2/1978         GR         1-5         Wake Forest         L         77-82         Semifinals	-			South Carolina			
3/8/1973         GR         2-7         Wake Forest         L         52-54 (OT)         Quarterfinals           3/7/1974         GR         3-6         Wake Forest         W         76-62         Quarterfinals           3/8/1974         GR         3-6         Wake Forest         W         76-62         Quarterfinals           3/8/1974         GR         3-2         Maryland         L         85-105         Semifinals           3/6/1975         GR         2-7         Wake Forest         W         101-100 (OT)         Quarterfinals           3/8/1975         GR         2-3         Clemson         W         76-71 (OT)         Semifinals           3/8/1976         CC         1-4         Clemson         W         82-74         Semifinals           3/6/1976         CC         1-4         Clemson         W         82-74         Semifinals           3/6/1976         CC         1-4         Clemson         W         82-74         Semifinals           3/5/1977         GR         1-7         Virginia         L         62-67         Championship           3/2/1978         GR         1-5         Wake Forest         L         77-82         Semifinals	3/10/1972			Duke		63-48	Semifinals
3/7/1974         GR         3-6         Wake Forest         W         76-62         Quarterfinals           3/8/1974         GR         3-2         Maryland         L         85-105         Semifinals           3/6/1975         GR         2-7         Wake Forest         W         101-100 (OT)         Quarterfinals           3/7/1975         GR         2-7         Wake Forest         W         101-100 (OT)         Quarterfinals           3/7/1975         GR         2-3         Clemson         W         76-71 (OT)         Semifinals           3/8/1975         GR         2-4         NC State         W         70-66         Championship           3/5/1976         CC         1-6         Virginia         L         62-67         Championship           3/4/1977         GR         1-5         NC State         W         70-56         Semifinals           3/5/1977         GR         1-5         Wake Forest         L         77-82         Semifinals           3/2/1978         GR         1-2         Duke         W         71-63         Championship           2/28/1980         GR         2-7         Wake Forest         W         75-62         Quarterfinals	<u>3/11/1972</u>	GR	1-2	Maryland	W	73-64	Championship
3/8/1974         GR         3-2         Maryland         L         85-105         Semifinals           3/6/1975         GR         2-7         Wake Forest         W         101-100 (OT)         Quarterfinals           3/6/1975         GR         2-3         Clemson         W         76-71 (OT)         Semifinals           3/8/1975         GR         2-4         NC State         W         70-66         Championship           3/5/1976         CC         1-4         Clemson         W         82-74         Semifinals           3/6/1976         CC         1-6         Virginia         L         62-67         Championship           3/4/1977         GR         1-5         NC State         W         70-56         Semifinals           3/5/1977         GR         1-7         Virginia         W         75-69         Championship           3/2/1978         GR         1-5         Wake Forest         L         77-82         Semifinals           3/2/1979         GR         1-4         Maryland         W         102-79         Semifinals           3/3/1979         GR         1-2         Duke         W         71-63         Championship	<u>3/8/1973</u>	GR	2-7	Wake Forest		52-54 (OT)	Quarterfinals
3/6/1975         GR         2-7         Wake Forest         W         101-100 (OT)         Quarterfinals           3/7/1975         GR         2-3         Clemson         W         76-71 (OT)         Semifinals           3/7/1975         GR         2-4         NC State         W         70-66         Championship           3/5/1976         CC         1-4         Clemson         W         82-74         Semifinals           3/6/1976         CC         1-6         Virginia         L         62-67         Championship           3/4/1977         GR         1-5         NC State         W         70-56         Semifinals           3/5/1977         GR         1-7         Virginia         W         70-56         Semifinals           3/2/1978         GR         1-5         Wake Forest         L         77-82         Semifinals           3/2/1979         GR         1-4         Maryland         W         102-79         Semifinals           2/28/1980         GR         2-7         Wake Forest         W         71-63         Championship           2/28/1980         GR         2-6         Duke         L         61-75         Semifinals	3/7/1974	GR	3-6	Wake Forest	W	76-62	Quarterfinals
3/7/1975         GR         2-3         Clemson         W         76-71 (OT)         Semifinals           3/8/1975         GR         2-4         NC State         W         70-66         Championship           3/8/1975         GR         2-4         NC State         W         70-66         Championship           3/8/1976         CC         1-4         Clemson         W         82-74         Semifinals           3/6/1976         CC         1-6         Virginia         L         62-67         Championship           3/4/1977         GR         1-5         NC State         W         70-56         Semifinals           3/5/1977         GR         1-7         Virginia         W         75-69         Championship           3/2/1978         GR         1-5         Wake Forest         L         77-82         Semifinals           3/3/1979         GR         1-4         Maryland         W         102-79         Semifinals           2/28/1980         GR         2-7         Wake Forest         W         75-62         Quarterfinals           2/29/1980         GR         2-6         Duke         L         61-75         Semifinals           3/	<u>3/8/1974</u>	GR	3-2	Maryland	L	85-105	Semifinals
3/8/1975         GR         2-4         NC State         W         70-66         Championship           3/5/1976         CC         1-4         Clemson         W         82-74         Semifinals           3/6/1976         CC         1-6         Virginia         L         62-67         Championship           3/4/1976         GR         1-5         NC State         W         70-56         Semifinals           3/5/1977         GR         1-5         NC State         W         70-569         Championship           3/2/1978         GR         1-5         Wake Forest         L         77-82         Semifinals           3/2/1979         GR         1-4         Maryland         W         102-79         Semifinals           3/3/1979         GR         1-4         Maryland         W         71-63         Championship           2/28/1980         GR         2-6         Duke         L         61-75         Semifinals           3/5/1981         CC         2-7         NC State         W         69-54         Quarterfinals           3/6/1981         CC         2-3         Wake Forest         W         58-57         Semifinals           3/7/19	3/6/1975	GR	2-7	Wake Forest	W	101-100 (OT)	Quarterfinals
3/5/1976         CC         1-4         Clemson         W         82-74         Semifinals           3/6/1976         CC         1-6         Virginia         L         62-67         Championship           3/4/1976         GR         1-5         NC State         W         70-56         Semifinals           3/5/1977         GR         1-5         NC State         W         75-69         Championship           3/2/1978         GR         1-5         Wake Forest         L         77-82         Semifinals           3/2/1979         GR         1-4         Maryland         W         102-79         Semifinals           3/2/1979         GR         1-2         Duke         W         71-63         Championship           2/28/1980         GR         2-7         Wake Forest         W         75-62         Quarterfinals           3/5/1981         CC         2-7         NC State         W         69-54         Quarterfinals           3/5/1981         CC         2-3         Wake Forest         W         58-57         Semifinals           3/5/1981         CC         2-4         Maryland         W         61-60         Championship           3	3/7/1975	GR	2-3	Clemson	W	76-71 (OT)	Semifinals
3/6/1976         CC         1-6         Virginia         L         62-67         Championship           3/4/1977         GR         1-5         NC State         W         70-56         Semifinals           3/5/1977         GR         1-7         Virginia         W         75-69         Championship           3/2/1978         GR         1-5         Wake Forest         L         77-82         Semifinals           3/2/1979         GR         1-4         Maryland         W         102-79         Semifinals           3/2/1979         GR         1-2         Duke         W         71-63         Championship           2/28/1980         GR         2-7         Wake Forest         W         75-62         Quarterfinals           3/5/1981         CC         2-7         NC State         W         69-54         Quarterfinals           3/6/1981         CC         2-7         NC State         W         58-57         Semifinals           3/7/1982         GR         1-8         Georgia Tech         W         55-39         Quarterfinals           3/6/1982         GR         1-4         NC State         W         58-46         Semifinals <t< td=""><td><u>3/8/1975</u></td><td>GR</td><td>2-4</td><td>NC State</td><td>W</td><td>70-66</td><td>Championship</td></t<>	<u>3/8/1975</u>	GR	2-4	NC State	W	70-66	Championship
3/4/1977         GR         1-5         NC State         W         70-56         Semifinals           3/5/1977         GR         1-7         Virginia         W         75-69         Championship           3/2/1978         GR         1-5         Wake Forest         L         77-82         Semifinals           3/2/1979         GR         1-4         Maryland         W         102-79         Semifinals           3/2/1979         GR         1-2         Duke         W         71-63         Championship           2/28/1980         GR         2-7         Wake Forest         W         75-62         Quarterfinals           2/29/1980         GR         2-6         Duke         L         61-75         Semifinals           3/5/1981         CC         2-7         NC State         W         68-57         Semifinals           3/6/1981         CC         2-3         Wake Forest         W         58-57         Semifinals           3/5/1982         GR         1-8         Georgia Tech         W         55-39         Quarterfinals           3/6/1982         GR         1-4         NC State         W         58-46         Semifinals           3/7	3/5/1976	CC	1-4	Clemson	W	82-74	Semifinals
3/5/1977         GR         1-7         Virginia         W         75-69         Championship           3/2/1978         GR         1-5         Wake Forest         L         77-82         Semifinals           3/2/1979         GR         1-4         Maryland         W         102-79         Semifinals           3/3/1979         GR         1-4         Maryland         W         71-63         Championship           2/28/1980         GR         2-7         Wake Forest         W         75-62         Quarterfinals           2/29/1980         GR         2-6         Duke         L         61-75         Semifinals           3/5/1981         CC         2-7         NC State         W         69-54         Quarterfinals           3/5/1981         CC         2-3         Wake Forest         W         58-67         Semifinals           3/5/1982         GR         1-8         Georgia Tech         W         55-39         Quarterfinals           3/5/1982         GR         1-4         NC State         W         58-46         Semifinals           3/5/1982         GR         1-4         NC State         W         58-46         Semifinals	<u>3/6/1976</u>	CC	1-6	Virginia	L	62-67	Championship
3/2/1978         GR         1-5         Wake Forest         L         77-82         Semifinals           3/2/1979         GR         1-4         Maryland         W         102-79         Semifinals           3/3/1979         GR         1-2         Duke         W         71-63         Championship           2/28/1980         GR         2-7         Wake Forest         W         75-62         Quarterfinals           3/5/1981         CC         2-7         NC State         W         69-54         Quarterfinals           3/5/1981         CC         2-3         Wake Forest         W         58-57         Semifinals           3/5/1981         CC         2-3         Wake Forest         W         58-539         Quarterfinals           3/5/1982         GR         1-4         NC State         W         58-39         Quarterfinals           3/5/1982         GR         1-4         NC State         W         58-46         Semifinals           3/5/1982         GR         1-2         Virginia         W         47-45         Championship           3/5/1982         GR         1-4         NC State         W         58-46         Semifinals	3/4/1977	GR	1-5	NC State	W	70-56	Semifinals
3/2/1979         GR         1-4         Maryland         W         102-79         Semifinals           3/3/1979         GR         1-2         Duke         W         71-63         Championship           2/28/1980         GR         2-7         Wake Forest         W         75-62         Quarterfinals           2/29/1980         GR         2-6         Duke         L         61-75         Semifinals           3/5/1981         CC         2-7         NC State         W         69-54         Quarterfinals           3/6/1981         CC         2-7         NC State         W         61-60         Championship           3/7/1981         CC         2-4         Maryland         W         61-60         Championship           3/5/1982         GR         1-8         Georgia Tech         W         58-46         Semifinals           3/7/1982         GR         1-4         NC State         W         58-46         Semifinals           3/7/1982         GR         1-2         Virginia         W         47-45         Championship           3/7/1982         GR         1-2         Virginia         W         47-45         Championship           3/1	3/5/1977	GR	1-7	Virginia	W	75-69	Championship
3/3/1979         GR         1-2         Duke         W         71-63         Championship           2/28/1980         GR         2-7         Wake Forest         W         75-62         Quarterfinals           2/29/1980         GR         2-6         Duke         L         61-75         Semifinals           3/5/1981         CC         2-7         NC State         W         69-54         Quarterfinals           3/6/1981         CC         2-3         Wake Forest         W         58-57         Semifinals           3/7/1981         CC         2-4         Maryland         W         61-60         Championship           3/5/1982         GR         1-8         Georgia Tech         W         55-39         Quarterfinals           3/6/1982         GR         1-4         NC State         W         58-46         Semifinals           3/7/1981         GR         1-2         Virginia         W         47-45         Championship           3/7/1982         GR         1-4         NC State         W         58-46         Semifinals           3/71/1983         OM         1-8         Clemson         W         105-79         Quarterfinals <t< td=""><td><u>3/2/1978</u></td><td>GR</td><td>1-5</td><td>Wake Forest</td><td>L</td><td>77-82</td><td>Semifinals</td></t<>	<u>3/2/1978</u>	GR	1-5	Wake Forest	L	77-82	Semifinals
2/28/1980         GR         2-7         Wake Forest         W         75-62         Quarterfinals           2/29/1980         GR         2-6         Duke         L         61-75         Semifinals           3/5/1981         CC         2-7         NC State         W         69-54         Quarterfinals           3/6/1981         CC         2-3         Wake Forest         W         58-57         Semifinals           3/7/1981         CC         2-4         Maryland         W         61-60         Championship           3/5/1982         GR         1-8         Georgia Tech         W         55-39         Quarterfinals           3/6/1982         GR         1-4         NC State         W         58-46         Semifinals           3/7/1982         GR         1-2         Virginia         W         47-45         Championship           3/7/1982         GR         1-2         Virginia         W         47-45         Championship           3/1/1/183         OM         1-8         Clemson         W         105-79         Quarterfinals           3/9/1984         GR         1-8         Clemson         W         78-66         Quarterfinals	3/2/1979	GR	1-4	Maryland	W	102-79	Semifinals
2/29/1980         GR         2-6         Duke         L         61-75         Semifinals           3/5/1981         CC         2-7         NC State         W         69-54         Quarterfinals           3/6/1981         CC         2-3         Wake Forest         W         58-57         Semifinals           3/7/1981         CC         2-4         Maryland         W         61-60         Championship           3/5/1982         GR         1-8         Georgia Tech         W         58-539         Quarterfinals           3/6/1982         GR         1-4         NC State         W         58-46         Semifinals           3/7/1982         GR         1-2         Virginia         W         47-45         Championship           3/11/1983         OM         1-8         Clemson         W         105-79         Quarterfinals           3/2/1983         OM         1-4         NC State         L         84-91 (OT)         Semifinals           3/9/1984         GR         1-8         Clemson         W         78-66         Quarterfinals	<u>3/3/1979</u>	GR	1-2	Duke	W	71-63	Championship
3/5/1981         CC         2-7         NC State         W         69-54         Quarterfinals           3/6/1981         CC         2-3         Wake Forest         W         58-57         Semifinals           3/7/1981         CC         2-4         Maryland         W         61-60         Championship           3/5/1982         GR         1-8         Georgia Tech         W         55-39         Quarterfinals           3/6/1982         GR         1-4         NC State         W         58-46         Semifinals           3/6/1982         GR         1-4         NC State         W         58-46         Semifinals           3/7/1982         GR         1-2         Virginia         W         47-45         Championship           3/1/1983         OM         1-8         Clemson         W         105-79         Quarterfinals           3/12/1983         OM         1-4         NC State         L         84-91 (OT)         Semifinals           3/9/1984         GR         1-8         Clemson         W         78-66         Quarterfinals	2/28/1980	GR	2-7	Wake Forest	W	75-62	Quarterfinals
3/6/1981         CC         2-3         Wake Forest         W         58-57         Semifinals           3/7/1981         CC         2-4         Maryland         W         61-60         Championship           3/5/1982         GR         1-8         Georgia Tech         W         55-39         Quarterfinals           3/6/1982         GR         1-4         NC State         W         58-46         Semifinals           3/7/1982         GR         1-2         Virginia         W         47-45         Championship           3/1/1983         OM         1-8         Clemson         W         105-79         Quarterfinals           3/12/1983         OM         1-4         NC State         L         84-91 (OT)         Semifinals           3/9/1984         GR         1-8         Clemson         W         78-66         Quarterfinals	2/29/1980	GR	2-6	Duke	L	61-75	Semifinals
3/7/1981         CC         2-4         Maryland         W         61-60         Championship           3/5/1982         GR         1-8         Georgia Tech         W         55-39         Quarterfinals           3/6/1982         GR         1-4         NC State         W         58-46         Semifinals           3/7/1982         GR         1-2         Virginia         W         47-45         Championship           3/11/1983         OM         1-8         Clemson         W         105-79         Quarterfinals           3/9/1984         GR         1-4         NC State         L         84-91 (OT)         Semifinals           3/9/1984         GR         1-8         Clemson         W         78-66         Quarterfinals	3/5/1981	CC	2-7	NC State	W	69-54	Quarterfinals
3/7/1981         CC         2-4         Maryland         W         61-60         Championship           3/5/1982         GR         1-8         Georgia Tech         W         55-39         Quarterfinals           3/6/1982         GR         1-4         NC State         W         58-46         Semifinals           3/7/1982         GR         1-2         Virginia         W         47-45         Championship           3/1/1983         OM         1-8         Clemson         W         105-79         Quarterfinals           3/12/1983         OM         1-4         NC State         L         84-91 (OT)         Semifinals           3/9/1984         GR         1-8         Clemson         W         78-66         Quarterfinals	3/6/1981	CC	2-3	Wake Forest	W	58-57	Semifinals
3/5/1982         GR         1-8         Georgia Tech         W         55-39         Quarterfinals           3/6/1982         GR         1-4         NC State         W         58-46         Semifinals           3/7/1982         GR         1-2         Virginia         W         47-45         Championship           3/11/1983         OM         1-8         Clemson         W         105-79         Quarterfinals           3/12/1983         OM         1-4         NC State         L         84-91 (OT)         Semifinals           3/9/1984         GR         1-8         Clemson         W         78-66         Quarterfinals					W		
3/6/1982         GR         1-4         NC State         W         58-46         Semifinals           3/7/1982         GR         1-2         Virginia         W         47-45         Championship           3/11/1983         OM         1-8         Clemson         W         105-79         Quarterfinals           3/2/1983         OM         1-4         NC State         L         84-91 (OT)         Semifinals           3/9/1984         GR         1-8         Clemson         W         78-66         Quarterfinals							
3/7/1982         GR         1-2         Virginia         W         47-45         Championship           3/11/1983         OM         1-8         Clemson         W         105-79         Quarterfinals           3/12/1983         OM         1-4         NC State         L         84-91 (OT)         Semifinals           3/9/1984         GR         1-8         Clemson         W         78-66         Quarterfinals							
3/11/1983         OM         1-8         Clemson         W         105-79         Quarterfinals           3/12/1983         OM         1-4         NC State         L         84-91 (OT)         Semifinals           3/9/1984         GR         1-8         Clemson         W         78-66         Quarterfinals							
3/12/1983         OM         1-4         NC State         L         84-91 (OT)         Semifinals           3/9/1984         GR         1-8         Clemson         W         78-66         Quarterfinals							
3/9/1984 GR 1-8 Clemson W 78-66 Quarterfinals							
			-			-	

3/8/1985	OM	2-7	Wake Forest	W	72-61 (OT)	Quarterfinals
3/9/1985	OM	2-3	NC State	W	57-51	Semifinals
3/10/1985	OM	2-1	Georgia Tech	L	54-57	Championship
3/7/1986	GR	3-6	Maryland	L	75-85	Quarterfinals
3/6/1987	CC	1-8	Maryland	W	82-63	Quarterfinals
3/7/1987	CC	1-4	Virginia	W	84-82 (2OT)	Semifinals
3/8/1987	CC	1-6	NC State	L	67-68	Championship
3/11/1988	GR	1-8	Wake Forest	W	83-62	Quarterfinals
3/12/1988	GR	1-5	Maryland	W	74-64	Semifinals
3/13/1988	GR	1-3	Duke	L	61-65	Championship
3/10/1989	OM	4-5	Georgia Tech	W	77-62	Quarterfinals
3/11/1989	OM	4-8	Maryland	W	88-58	Semifinals
3/12/1989	OM	4-2	Duke	W	77-74	Championship
3/9/1990	CH	4-5	Virginia	L	85-92 (OT)	Quarterfinals
3/8/1991	CH	2-7	Clemson	Ŵ	67-59	Quarterfinals
3/9/1991	CH	2-6	Virginia	Ŵ	76-71	Semifinals
3/10/1991	CH	2-1	Duke	W	96-74	Championship
3/13/1992	CH	3-6	Wake Forest	Ŵ	80-65	Quarterfinals
3/14/1992	CH	3-2	Florida State	Ŵ	80-76	Semifinals
3/15/1992	CH	3-1	Duke	L	74-94	Championship
3/12/1993	CH	1-8	Maryland	Ŵ	102-66	Quarterfinals
3/13/1993	CH	1-5	Virginia	Ŵ	74-56	Semifinals
3/14/1993	CH	1-5	Georgia Tech	L	74-30	Championship
<u>3/14/1993</u> 3/11/1994	CH CH	2-7	Florida State	W	83-69	Quarterfinals
3/11/1994	СН	2-7	Wake Forest	Ŵ	86-84 (OT)	Semifinals
		2-3 2-4		W		
3/13/1994	CH	2-4	Virginia	W	73-66	Championship
3/10/1995	GR		Clemson	W	78-62	Quarterfinals
3/11/1995	GR	2-3	Maryland		97-92 (OT)	Semifinals
3/12/1995	GR	2-1	Wake Forest		80-82 (OT)	Championship
3/8/1996	GR	3-6	Clemson	L	73-75	Quarterfinals
3/7/1997	GR	3-6	Virginia	W	78-68	Quarterfinals
3/8/1997	GR	3-2	Wake Forest	W	86-73	Semifinals
3/9/1997	GR	3-8	NC State	W	64-54	Championship
3/6/1998	GR	2-8	NC State	W	73-46	Quarterfinals
3/7/1998	GR	2-3	Maryland	W	83-73 (OT)	Semifinals
3/8/1998	GR	2-1	Duke	W	83-68	Championship
3/5/1999	CH	3-6	Georgia Tech	W	78-49	Quarterfinals
3/6/1999	CH	3-2	Maryland	W	86-79	Semifinals
<u>3/7/1999</u>	CH	3-1	Duke	L	73-96	Championship
3/10/2000	CH	4-5	Wake Forest	L	52-58	Quarterfinals
3/9/2001	ATL	1-9	Clemson	W	99-81	Quarterfinals
3/10/2001	ATL	1-5	Georgia Tech	W	70-63	Semifinals
3/11/2001	ATL	1-2	Duke	L	53-79	Championship
3/8/2002	CH	7-2	Duke	L	48-60	Quarterfinals
3/14/2003	GR	7-2	Maryland	W	84-72	Quarterfinals
3/15/2003	GR	7-3	Duke	L	63-75	Semifinals
3/12/2004	GR	5-4	Georgia Tech	L	82-83	Quarterfinals
3/11/2005	DC	1-9	Clemson	W	88-81	Quarterfinals
3/12/2005	DC	1-5	Georgia Tech	L	75-78	Semifinals
3/10/2006	GR	2-7	Virginia	W	79-67	Quarterfinals
3/11/2006	GR	2-3	Boston College	L	82-85	Semifinals
3/9/2007	TAM	1-9	Florida State	W	73-58	Quarterfinals
3/10/2007	TAM	1-4	Boston College	w	71-56	Semifinals
3/11/2007	TAM	1-10	NC State	W	89-80	Championship
3/14/2008	CHB	1-9	Florida State	W	82-70	Quarterfinals
3/15/2008	CHB	1-4	Virginia Tech	W	68-66	Semifinals
3/16/2008	CHB	1-3	Clemson	Ŵ	86-81	Championship

\*UNC did not compete in the ACC Tournament in 1961

\*UNC received Quarterfinals byes in 1972, '76, '77, '78, '79

Key to Sites: RAL=Reynolds Coliseum, Raleigh, N.C.; GR=Greensboro Coliseum, Greensboro, N.C.; CH=Charlotte Coliseum, Charlotte, N.C.; CC= Capital Centre, Landover, Md.; OM=The Omni, Atlanta; ATL=Georgia Dome, Atlanta; DC=MCI Center, Washington, D.C.; TAM=St. Pete Times Forum, Tampa, Fla.; CHB=Charlotte Bobcats Arena, Charlotte, N.C.

28 seconds left. Doherty hit the first for a twopoint edge. Virginia turned the ball over with three seconds to play. Doherty hit two free throws and Ralph Sampson had an uncontested dunk with one second left as Carolina prevailed, 47-45. The field goal by Sampson was the first by the Cavaliers since the 7:34 mark.

Worthy (13.3 points, 8 rebounds), Perkins (9.7 points, 7.3 rebounds) and Jordan (11.7 points, 3 rebounds) were named to the firstteam all-tournament team, and Worthy was named MVP.

#### 1989

Carolina breezed to the championship game, recording a 15-point win over Georgia Tech and a 30-point rout of eighth-seeded Maryland, which had knocked off No. 1 seed NC State.

The 1989 ACC championship game was one of the most memorable and intense meetings ever between Carolina and Duke. Both teams had won regular-season games on the other's home floor.

Stifling defense by both teams led to 44 turnovers, 26 of which the Tar Heels committed. J.R. Reid had 14 points and nine rebounds and Steve Bucknall had 10 points and five assists to lead UNC. The game was tied five times in the second half and Duke led just once, with 5:28 to play. Bucknall hit a driving basket and free throw with 1:46 remaining to break a 66-all tie. Bucknall and King Rice both went 4 for 4 from the line to clinch the win.

Reid (16.0 points, 8.0 rebounds per game) won MVP honors. Senior point guard Jeff Lebo (10.7 points, 3.0 assists) joined him on the firstteam.

124 2008-09

#### 1991

After hard-fought victories over Clemson and Virginia, the Tar Heels met a Duke team in the championship game that had swept the regular-season series from UNC. Carolina raced out to a 15-4 lead and thrashed Duke, 96-74. Fox made 10 of 16 field goal attempts for 25 points and Hubert Davis netted 17. Rice had 12 points and seven assists and did not commit a turnover. Fox averaged 17.3 points and 9 rebounds over the three games and was named MVP. Davis averaged 13.7 points and hit nearly 64 percent from three-point range in the Tournament.

The win was the largest in the finals since Carolina beat NC State, 87-50, in 1968.

#### 1994

Carolina faced Wake Forest in the semifinal in what proved to be one of the most exciting games in ACC Tournament history. Wake Forest led, 76-70, with 2:15 to play, but Derrick Phelps helped cut the deficit to three with 11 seconds left. Phelps then made the first of two free throws and rebounded his own miss on the second. He fed Dante Calabria who drove the lane and hit a twisting bank shot with three seconds remaining for a tie at 81.

Carolina led 84-81 in overtime, but a threepointer by Rusty LaRue tied the game with 39 seconds left. UNC freshman Jerry Stackhouse, the Tournament's MVP, hit the game-winner on a baseline drive with five seconds to play. Wake Forest guard Randolph Childress, who scored 31 points, just missed a long threepointer as the clock expired.

Stackhouse had 14 points and seven rebounds and Eric Montross added 12 points and nine rebounds to lead Carolina past Virginia, 73-66, in the title game.

#### 1997

The Tar Heels lost their first three ACC regular-season games, but rallied to go 8-0 in the second half to finish tied for second place. Carolina then swept past Virginia, Wake Forest and NC State to claim its 14th Tournament title. Junior guard Shammond Williams earned MVP honors, averaging 20.0 points and 5.0 assists.

Antawn Jamison scored 24 points and grabbed 10 rebounds and point guard Ed Cota had 11 points and 10 assists in the 78-68 quarterfinal win over Virginia. Williams made eight of 11 shots, including four of seven three-pointers, in an 86-73 triumph over the Tim Duncanled Demon Deacons in the semifinals.

In the championship game, Williams again led Carolina with 23 points, nine of which came on a trio of three-point baskets in a 2:02 span midway through the second half. Jamison added 17 points and a game-high 11 rebounds. Carolina shot 59.0 percent from the floor, the third-highest percentage ever by the winning

0		44	-40	40	44	45	40	47	40		#40	Tetel
Opp. Seed		#1	#2	#3	#4	#5	#6	#7	#8	#9	#10	Total
	#1	—	4-2	3-1	9-3	7-2	1-3	1-0	12-0	4-0	1-0	42-11
UNC's	#2	2-3	_	7-2	3-0	0-0	1-1	10-2	1-0	0-0	_	24-8
Seed	#3	0-2	4-2	—	0-1	0-0	6-1	0-1	1-0	0-0	_	11-7
	#4	0-1	1-0	0-0	—	2-4	0-0	0-0	1-0	0-0	—	4-5
	#5	0-1	0-0	0-0	1-3	_	0-0	0-0	0-0	0-0	_	1-4
	#7	_	1-1	0-1	_	_	_	_	_	_	_	1-2

AROLINABASKETBALLHISTORY

team in an ACC final.

#### 1998

Carolina repeated as Tournament champions for the first time since 1981-82 with victories over NC State, Maryland and Duke. Those wins avenged regular-season losses against the same three opponents. Jamison injured a muscle in the overtime win over the Terrapins in the semifinal, and was questionable for Sunday's championship game. However, Jamison was relentless against the Blue Devils, sparking UNC to a 15-point win over the nation's topranked team with a 22-point, 18-rebound effort that ranks as one of the finest in championship game history.

Jamison had 25 points in the opening round win over the Wolfpack. The Tar Heels trailed throughout much of the second half against Maryland, but rallied behind Shammond Williams to force overtime. Williams added 10 points in the extra stanza to lead Carolina to an 83-73 triumph.

Carolina's win over Duke in the championship game was UNC's sixth in title game matchups against the Blue Devils. The game was tied at 57 with less than 11 minutes to play, but the Tar Heels reeled off the next 13 points. Carolina finished the game shooting 54.4 percent from the floor, while Duke hit on just 32.8 percent of its field goal attempts. Williams and Vince Carter had 19 and 16 points, respectively.

#### 2007

Carolina won its 16th ACC Tournament in 2007 in Tampa, Fla., with wins over Florida State, Boston College and NC State. Prior to 2007, the last time UNC had won both a share of the ACC regular season title and the ACC Tournament in the same season was 1982.

As the Tournament's top seed, Carolina beat No. 9 seed Florida State in the quarterfinals. Wayne Ellington scored 18 points to lead four double-figure scorers in the win over the Seminoles. Brandan Wright scored 20 points to lead the top-seeded Tar Heels to a 71-56 win over No. 4 seed Boston College in the semifinals.

All five Tar Heel starters scored in double figures as Carolina beat NC State, 89-80, in the final. Reyshawn Terry scored eight consecutive points in a late-game stretch to capture the win.

Wright was named MVP, becoming the fifth freshman and fourth Tar Heel freshman to do



MVP Brandan Wright helped Roy Williams win his first ACC title in 2007.

so. Wright joined UNC's Phil Ford (1978), Sam Perkins (1981) and Jerry Stackhouse (1994) and Duke's Jason Williams (2000) as those to accomplish the feat. Wright, Ellington and Ty Lawson made the All-ACC Tournament team, the first time three freshmen from the same team ever earned that honor.

The 2007 championship was Roy Williams' first as the Tar Heel head coach.

#### 2008

Carolina beat Florida State, Virginia Tech and Clemson to win the 2008 ACC title, its second in a row and an ACC-record 17th overall. The Tar Heels have won back-to-back ACC Tournament titles five times — 1967-68, 1968-69, 1981-82, 1997-98 and 2007-08.

Tyler Hansbrough, Wayne Ellington and Marcus Ginyard were named to the ACC All-Tournament First Team.

Virginia Tech led most of the game in the semifinals. Ellington hit a pair of three-pointers late to tie the game before Hansbrough hit a baseline jump shot with 0.8 seconds left for a 68-66 win. Ellington made 10 of 13 shots from the floor and had 24 points in the championship game win over Clemson.

Hansbrough had 26 points and nine rebounds against the Hokies and 18 points and 11 rebounds in the finals to earn MVP honors.

# HISTORY AROLINA BASKETBALL

#### 1957 Season

The Tar Heels had to pull out numerous close games to preserve their perfect 32-0 record and NCAA title. Win No. 17 was a 65-61 triumph over Maryland in double overtime. Tommy Kearns' free throws provided the winning margin in the 18th consecutive win, 75-73, over Duke. The Tar Heels beat Wake Forest for the fourth time in that one year in the ACC Tournament semifinals. Carolina trailed with less than a minute left, but squeaked out a 61-59 win.

Those close games were nothing compared to the drama that unfolded in the Final Four in Kansas City. The Tar Heels won back-to-back triple overtime games against Michigan State and Kansas to capture UNC's first NCAA championship. Pete Brennan's jumper against Michigan State was a key play that extended the game into the second overtime. Joe Quigg's two free throws with six seconds remaining in the third overtime gave Carolina a 54-53 win over Kansas and Wilt Chamberlain in the final. In 1999, Sports Illustrated selected the 1957 NCAA title game as its second-favorite game of all-time.

#### © UNC 87, Davidson 85 March 15, 1969

Charles Scott almost single-handedly carried the Tar Heels to victory in the NCAA East Regional final in College Park, Md. Scott connected on 10 of 14 field goal attempts in the second half. Davidson had the ball with 1:05 remaining and the score tied, 85-85, but Gerald Tuttle drew a charge for the Tar Heels. Scott hit a 20-footer with three seconds left and Carolina advanced to its third consecutive Final Four.

#### UNC 73, Duke 71 January 19, 1974

The Tar Heels defeated the Blue Devils on a last-second shot at Cameron Indoor Stadium. The Tar Heels rallied to tie the score and Duke had the ball at half-court with four seconds left. Bobby Jones stole the inbounds pass and hit an off-balance lay-up with one second left to give Carolina a 73-71 win.

#### © <u>UNC 96, Duke 92 (OT)</u> March 2, 1974

In one of the most famous comebacks in college basketball, the Tar Heels rallied from eight points down with 17 seconds remaining against Duke to force overtime. Trailing 86-78, Bobby Jones made both ends of a one-and-one with just 17 seconds left. John Kuester cut the deficit to four with 13 seconds to play with a lay-up after Duke threw away the inbounds pass. The Blue Devils again lost the inbounds pass and Jones cut the deficit to two on a put-back off an Ed Stahl miss. Six seconds remained. The Tar Heels fouled Pete Kramer with four seconds left, and he missed the front end of the one-and-one.



The UNC bench, including assistant coach Bill Guthridge (center, dark suit), jumps for joy as Charles Scott hits the game-winner as time expires, giving the Tar Heels an 87-85 win over Davidson in the 1969 NCAA East Regional Final.


Stahl grabbed the rebound and called a timeout with three ticks left. Mitch Kupchak in-bounded the ball to Walter Davis, who launched a 25-foot shot as time expired. The shot banked off the glass to tie the score at 86-86. Carmichael Auditorium erupted and Carolina went on to win 96-92 in overtime.

#### UNC 101, Wake Forest 100 (OT) March 6, 1975

Carolina trailed Wake Forest, 90-82, with 50 seconds remaining in the ACC quarterfinals. Phil Ford hit a 20-footer with 43 ticks left and Mitch Kupchak followed a Deacon turnover with a driving layup with 34 seconds to play. Wake Forest's inbounds pass grazed the scoreboard, turning the ball back to Carolina. Walter Davis scored to make it 90-88 with 29 seconds left. The Deacons failed to convert two one-and-one opportunities before Brad Hoffman drove the baseline and nailed a 12-footer to tie the game with two seconds left. The Tar Heels pulled out the 101-100 win in overtime and went on to capture the ACC title two days later.

#### UNC 70, NC State 69 January 17, 1979

Carolina charged out to a 40-19 halftime lead and led by 17 with 10:30 to play, but the Wolfpack got hot. Kenny Matthews hit a jumper with 32 seconds left that gave State a 69-68 lead. Dudley Bradley missed a jumper for the Tar Heels and State grabbed the rebound with 16 seconds left. Reynolds Coliseum celebrated. But Bradley stole the ball from Clyde Austin



**Dudley Bradley's steal and dunk in the** final seconds gave the Tar Heels a 70-69 win at NC State on January 17, 1979.

CAROLINA BASKETBALL

at mid-court and drove in for the game-winning dunk and a 70-69 triumph.

#### 

Michael Jordan hit a jumper from the left wing with 17 seconds to play to give Dean Smith his first national championship. Final Four MVP James Worthy had 28 points, but it was the freshman Jordan who took a pass from Jimmy Black and made the game-winning shot. Worthy stole an errant pass from Hoya forward Fred Brown in the final seconds to clinch the title.

#### UNC 70, Tulane 68 (3 OT) November 30, 1982

John Williams made two free throws with eight seconds to play to give Tulane a 53-51 edge. Michael Jordan was whistled for an offensive foul with four seconds remaining, and it appeared the Tar Heels would start a season with three successive losses for the first time since 1928-29. However, Jordan stole the inbounds pass and hit

a 24-foot prayer at the buzzer to tie the game. Carolina prevailed, 70-68, in triple overtime.


#### UNC 64, Virginia 63 February 10, 1983

Carolina trailed second-ranked Virginia by 16 points in the second half and was down 63-53 with 4:12 remaining. Jimmy Braddock hit a three-pointer and Matt Doherty and Sam Perkins each converted one-and-ones to close the gap to 63-60 with 2:54 remaining. Virginia held the ball and Perkins was forced to foul Ralph Sampson with 1:20 left. The All-America center missed the front end of his one-and-one. Braddock missed a three-pointer, but Michael Jordan was there to put in the rebound. As Rick Carlisle dribbled up-court, Jordan stole the ball and slammed it home for a 64-63 Tar Heel lead. Carlisle missed a last-second shot and Jordan grabbed the rebound in front of a delirious Carmichael crowd.

### UNC 75, Maryland 74January 9, 1985

Lefty Driesell's Maryland Terrapins seemed poised to knock off Carolina at Carmichael Auditorium. The Terps led 72-69 with 23 seconds left and Keith Gatlin on the line for a one-and-one. The 83 percent foul shooter missed the front end and UNC's Kenny Smith sank a jump shot with 16 seconds left. Adrian Branch,

## **CAROLINABASKETBALLHISTORY**



Walter Davis (No. 24) capped a furious, eight-point comeback in the final 17 seconds of regulation with this 25-foot shot at the buzzer on March 2, 1974. Carolina went on to defeat Duke, 96-92, in overtime.

a 78 percent free-throw shooter, also missed. Dave Popson provided the winning points with a high-arcing jumper with nine seconds to play. Curtis Hunter's steal and free throws secured the win.

#### UNC 60, Notre Dame 58 March 16, 1985

In the second round of the NCAA Tournament, the higher-seeded Tar Heels had to play at Notre Dame. Tied at 58 with 1:38 left, the Irish held for the last shot. Irish point guard David Rivers lost control of the ball, enabling Curtis Hunter to scoop it up and make a lead pass to Kenny Smith. Smith slammed it home, then stole the inbounds pass to seal the win.

#### UNC 96, Syracuse 93 (OT) November 21, 1987

Undermanned Carolina faced top-ranked Syracuse in the Hall of Fame Tip-Off Classic and the Orange led by 14 with 15:39 to play. Carolina stormed back and sent the game into overtime when freshman Pete Chilcutt hit a turnaround jumper at the horn to tie the game at 85.

#### UNC 80, James Madison 79 November 24, 1989

The Tar Heels trailed Lefty Driesell's Dukes, 79-70, with less than a minute to play in the Maui Classic. An offensive rebound basket by Rick Fox and a steal and three-pointer by Hubert Davis cut the deficit to four with 48 seconds to play. Pete Chilcutt hit a three to pull within one with 10 ticks remaining. The Tar Heels had one last chance after a JMU player stepped out of bounds and King Rice tossed an off-balance runner from the top of the key that banked in at the buzzer.

FANTASTIC FINISHES

#### UNC 79, Oklahoma 77 March 17, 1990

The Tar Heels trailed No. 1 ranked Oklahoma, 74-73, with 55 seconds to play when Rick Fox nailed a three-pointer from 25 feet away. The Sooners answered with a conventional three-point play and led, 77-76, but King Rice was fouled with 10 seconds left. Rice hit the first shot, but missed the second. The rebound went out-of-bounds to Carolina with eight seconds to play. Fox hit a driving bank shot off the glass as time expired that gave the Tar Heels a 79-77 win and a 10th consecutive trip to the Sweet 16.



Just three days after knocking

off No. 1 Duke, Carolina rallied from 22 points behind to defeat Wake Forest, 80-78, on Brian Reese's jumper at the buzzer. The comeback was the largest in Tar Heel history. UNC trailed by 20 with 14:49 to play and by 11 with 6:17 to go before a 10-0 run cut the Deacs lead to 75-74. Pat Sullivan tied the game at 78 with a pair of free throws with 38 seconds left. Reese set up the final possession with a steal with 16 seconds to go. He drove the lane and missed, but grabbed his own rebound and launched a 12-footer at the buzzer for the win.

#### UNC 82, Florida State 77 January 27, 1993

The Seminoles jumped out to a 45-28 advantage at the half and later extended the lead to as many as 21 points. Carolina trailed 73-54 with less than nine minutes to play. The Tar Heels, keyed by a pair of three-pointers by Henrik Rodl, then ran off 15 straight points and Eric Montross hit a jump hook with 1:59 left to cut the FSU lead to 77-76. George Lynch stole a crosscourt pass by Charlie Ward and slammed the ball home to give Carolina a 78-77 lead. Clutch foul shooting by Donald Williams sealed the 82-77 victory. The Tar Heels outscored the Seminoles 28-4 over the last nine minutes.

TarHeelBlue.com>

# HISTORY AROLINA BASKETBALL

#### **1993 NCAA Tournament**

In the run to the national championship, the Tar Heels had to overcome double-digit deficits on three different occasions. Carolina trailed Arkansas, 25-14, more than 10 minutes into the first half of the East Regional semifinal. Sparked by George Lynch and Donald Williams, the Tar Heels went on a 14-3 run to tie the game at 28. Carolina fell behind 38-31 before knotting the score at 45 at halftime and eventually prevailing 80-74.

The Tar Heels trailed Cincinnati 29-14 in the regional final with less than seven minutes remaining in the first half. The Bearcats' Nick Van Exel hit his sixth three-pointer of the half with 4:50 remaining to chalk up his 21st point and a 33-20 lead. Led by Derrick Phelps' defense, Carolina cut the deficit to one by halftime, held Van Exel to only two points in the final 20 minutes and pulled out a 75-68 overtime win.


The Tar Heels fell behind Michigan, 23-13, in the national championship game. Carolina went on a 12-2 run to tie the game, capped off by a three-pointer by Donald Williams. Carolina took a 42-36 halftime lead and went on to win the title, 77-71. Williams finished with 25 points and hit four free throws in the final minutes to secure the win.

### UNC 86, Wake Forest 84 (OT) March 12, 1994

The Tar Heels erased a five-point deficit in the final 1:15 of regulation to down the Demon Deacons, 86-84, in overtime in the ACC semifinals. Leading 81-78, Wake Forest chose to foul Derrick Phelps with 11.8 seconds left. Phelps made the first free throw and missed the second, but grabbed the rebound. He found Dante Calabria, whose baseline drive and basket with 3.8 ticks left tied the score at 81. Freshman Jerry Stackhouse took a pass from Phelps and hit a driving shot to win the game, 86-84. Carolina went on to win its 13th ACC title the next day with a 73-66 victory over Virginia.

### UNC 62, Wake Forest 61 January 28, 1995

Winston-Salem was the stage for a battle between sophomore centers Rasheed Wallace and Tim Duncan. Duncan had 18 points, 17 rebounds and seven blocks, and Wallace countered with 17 points, 10 rebounds and three blocks. Carolina trailed Wake Forest 53-43 with 6:39 left. Strong inside play from Wallace and the three-point shooting of Jeff McInnis and Donald Williams brought UNC to within one at 61-60. Williams then hit a running one-hander from the right side of the lane with 5.5 seconds remaining for a 62-61 win.



Dante Calabria's tip-in gave the Tar Heels a 73-72 win over Duke on Jan. 31, 1996. Carolina trailed by 17 points in the first half.

#### UNC 102, Duke 100 (2 OT) February 2, 1995

The Tar Heels jumped out to a 26-9 lead on a spectacular reverse dunk by Jerry Stackhouse over two Blue Devils. Duke pulled within five at halftime and led by as many as 12 in the second half. UNC battled back from a nine-point deficit with 6:18 remaining to force overtime. The Tar Heels led by nine, but Duke made three three-pointers, including a 30-footer from Jeff Capel at the buzzer, to knot the score at 95 and force a second overtime. Donald Williams hit a pair of 12-footers in the second OT and Jeff McInnis had a steal and lay-up with under a minute to play to give Carolina a 102-100 win. Stackhouse and Rasheed Wallace each had 25 points and Williams added 24 in one of the greatest college basketball games ever played.

#### UNC 73, Duke 72 January 31, 1996

The Blue Devils' lead was three when Ademola Okulaja grabbed an offensive rebound and scored to make it 69-68 with 1:55 to go. Steve Wojciechowski hit a three-pointer for a 72-68 Duke lead with 1:13 to play, but Shammond Williams countered with a three of his own 15 seconds later. Duke turned the ball over and the Tar Heels nearly returned the favor, but Williams forced a jump ball after a scramble. Possession favored UNC and Jeff McInnis drove into the lane and fed Serge Zwikker, whose shot was blocked by Greg Newton. Dante Calabria tipped the loose ball in for a 73-72 lead. Duke had one final chance to win, but Ricky Price's baseline jumper at the buzzer hit the front of the rim.

#### UNC 59, NC State 56 January 15, 1997

The Tar Heels began ACC play with three straight losses for the first time in history. Carolina led 36-28 at halftime, but did not score a field goal in the second half until the 8:09 mark and had just two baskets in the first 18 minutes of the second stanza. The Wolfpack led 56-47 with 2:00 to play, but the Tar Heels went on a 12-0 run to finish the game. Antawn Jamison began the rally by forcing a steal and Shammond Williams hit a lay-up to pull within seven. Williams hit a three-pointer and Jamison added a lay-up to pull within two points with 50 seconds to play. Trailing by one with 28 seconds left, Carolina fouled and State missed the front end of a one-and-one. The Tar Heels went ahead for good with 12 seconds to play as Ademola Okulaja fed Jamison on the low block for a lay-up. Vince Carter stole the inbounds pass after the go-ahead score to secure the win.

#### UNC 45, NC State 44 February 12, 1997

This was the lowest scoring output in a win during Dean Smith's 36 years as head coach. The Tar Heels trailed 28-19 at the half, but pulled within 42-41 with 7:25 to play. Neither team scored until a Damon Thornton basket with 2:03 left gave State a 44-41 advantage. Serge Zwikker scored for UNC to make it 44-43. With 12.3 seconds to play, Antawn Jamison forced a turnover and freshman point guard Ed Cota drove to the left baseline and lofted a



Freshman Ed Cota's running jumper with 4.5 seconds left to play lifted Carolina to a 45-44 win at NC State on Feb. 12, 1997.

floater which found the net with 4.5 seconds remaining. Vince Carter blocked State's last shot at the buzzer to clinch the victory.

#### UNC 107, Ga. Tech 100 (2 OT) February 8, 1998

The Tar Heels let a seven-point lead slip away in the final minute of regulation, but Shammond Williams put on an awesome threepoint shooting display as Carolina prevailed, 107-100, in double-overtime in Atlanta. Williams forced a second overtime with a pair of free throws with six seconds left in the first extra period. In the second OT, Williams scored 12 of his career-high 42 points, including two three-pointers.

### UNC 74, Tennessee 69 March 24, 2000

Carolina was unranked for the first time in 10 years and entered the NCAA Tournament as the No. 8 seed. The Tar Heels trailed 10thranked Tennessee, 39-36, at halftime of the regional semifinal. The Vols led by two when UNC center Brendan Haywood fouled out with 8:03 left and led, 64-57, with 4:48 to play. But freshman Joseph Forte hit a three-pointer and Jason Capel had a steal and lay-up to make it 64-62 with 3:41 left. Ed Cota tied the game on a driving lay-up and followed with a jumper to give UNC the lead with 1:59 left. Forte, Julius Peppers and Cota each hit two free throws in the final 0:34 to cap a 15-3 Tar Heel run and a 74-69 win.

### UNC 70, Wake Forest 69 January 6, 2001

Brendan Haywood grabbed a loose ball in the lane and scored with 3.3 seconds to play to give the Tar Heels the win over No. 4-ranked and previously undefeated Wake Forest. Haywood finished with 24 points and 10 rebounds. His basket marked the fourth lead change in the final 1:22.

### UNC 85, Duke 83 February 1, 2001

Joseph Forte had 24 points, 16 rebounds (a UNC record for guards), six assists and three steals. The Tar Heels blistered the Cameron Indoor Stadium nets by shooting 51.5 percent from the floor. Carolina led by as many as 13 in the first half, but Duke took the lead midway through the second half. Ronald Curry scored six straight points in 48 seconds to give the Tar Heels a 63-59 lead. UNC later built a seven-point lead, but the Blue Devils tied the score with three seconds left. On the ensuing inbounds play, Shane Battier fouled Brendan Haywood and the UNC seven-footer hit both free throws with one second left for the win.

#### UNC 86, Connecticut 83 January 17, 2004

Rashad McCants scored 27 points against the Huskies for the second straight year and for the second year in a row the Tar Heels upset Connecticut in the Smith Center. McCants scored the last 10 points of the game for Carolina, including a three-pointer with just over six seconds to play. The Huskies would go on to win the national championship. It was Roy Williams' first win as UNC's head coach over a No. 1 ranked team.

#### UNC 75, Duke 73 March 6, 2005

Carolina trailed, 73-64, after Blue Devil forward Lee Melchionni hit a three with 3:03 to play. But the Tar Heels outscored Duke, 11-0, the rest of the way to clinch the regular-season ACC title. Trailing by two with less than 30 seconds to play, David Noel stripped Daniel Ewing of the ball and Raymond Felton grabbed the loose ball and called timeout. On the ensuing possession, Felton hit the first of two free throws, Marvin Williams rebounded his missed second free throw and scored the go-ahead basket with 17 seconds to play. Sean May led UNC with 26 points and 24 rebounds.

#### UNC 75, Illinois 70 April 4, 2005

Final Four MVP Sean May led UNC with 26 points and 10 rebounds, while Raymond Felton's and Marvin Williams' late heroics gave Roy Williams his first NCAA title. Marvin Williams broke a 70-all tie with a tip-in basket with 1:27 to play. Leading 72-70, Felton, who earlier hit a three-pointer to break a 65-65 tie, stole an Illini pass with 31 seconds to play and hit three of four free throws to cap the win.

#### UNC vs. Clemson 2007-08 Regular Season

BASKETBALLHISTORY

Carolina beat Clemson in a pair of close games during the 2007-08 regular season. In the first meeting on Jan. 6, 2008, in Clemson, Wayne Ellington hit a three-pointer with 0.4 seconds remaining in overtime to give UNC a 90-88 win. Ellington scored a career-high 36 points in the game, connecting on five threepointers. The final shot by Ellington marked UNC's first late game-winner since David Noel rattled in a three-pointer with 1.8 seconds left on Nov. 19, 2005, to beat Gardner-Webb in the Smith Center and marked Carolina's first overtime win under head coach Roy Williams.

In the return matchup in Chapel Hill on Feb. 10, Tyler Hansbrough scored 13 of his 39 points in the two overtime periods as Carolina rallied from 15 points down to beat the Tigers, 103-93, in double overtime. The Tar Heels trailed by 11 points with 3:12 left to play in regulation beforing scoring nine straight points to cut the lead to 79-77. Quentin Thomas hit a driving layup to force the first overtime and UNC eventually won in the second extra stanza.




Marvin Williams scored the game-winning three-point play in Carolina's 75-73 win over Duke on March 6, 2005.

# HISTORY CAROLINA BASKETBALL

#### Criteria

✓ Retired: National Player of the Year
 ✓ Honored: Olympic gold medalist, MVP
 of NCAA Tournament winning team, first- or
 second-team All-America on a generally recognized team

Smith Center Jerseys 🕰




**#35 Pete Brennan (1955-58)** Brooklyn, N.Y. **Honored:** First-team All-America

Scored 1,332 points (32nd in UNC history) and had 854 rebounds (11th) • Averaged 16.4 points, 10.5 rebounds and is one of seven Tar Heels to average a career double-double • Extended the 1957 national semifinal against Michigan State with a game-tying shot with four seconds left in the first overtime • First-team All-America and ACC Player of the Year in 1957-58 after leading UNC in scoring at 21.3 a game.


#### #11 Larry Brown (1960-63) Long Beach, N.Y. Honored: Olympic gold medalist

First Tar Heel basketball player to play in the Olympics (1964 gold medalist in Tokyo) • Was leading scorer (16.5 ppg) in Dean Smith's first season as head coach • Earned All-ACC honors in 1962-63 as top setup man for Billy Cunningham • Assistant coach under Smith at Carolina from 1965-67 • Won an NCAA title as head coach at Kansas in 1988 and an NBA title with the Detroit Pistons in 2004 • Enshrined in the Naismith Basketball Hall of Fame in 2003.




Cartwright Carmichael (1921-24) Durham, N.C. Honored: First-team All-America

The first Tar Heel to earn first-team All-America honors in any sport • Three-time All-Southern Conference selection and All-America in 1923 and 1924 • Led Carolina to a 56-7 record, two league titles and two league postseason championships • The 1924 team went 26-0 and was named national champions by the Helms Foundation.



#15 Vince Carter (1995-98) Daytona Beach, Fla. Honored: First-team All-America, Olympic Gold Medalist

First-team All-America selection in 1997-98 • Helped lead Carolina to ACC championships and Final Four appearances in 1997 and 1998 • One of the most spectacular dunkers in Tar Heel history • First-team All-ACC as a junior after averaging 15.6 points and 5.1 rebounds per game and shooting an ACC-leading 59.1 percent from the field • Entered the NBA Draft after his junior season and was the fifth pick in the first round by the Toronto Raptors • Won NBA Rookie of the Year honors in 1999 and a gold medal with the U.S. Olympic Team in Sydney in 2000.




#### #31 Bill Chamberlain (1969-72) New York, N.Y. Honored: Second-team All-America

Earned MVP honors in the 1971 NIT after scoring a career-high 34 points in the title game against Georgia Tech • Hit 13 of 18 shots from the field in the championship game and had 10 rebounds • Scored 24 points and held Massachusetts star Julius Erving to 13 in the NIT first round • Earned second-team All-America honors in 1972.

Jack Cobb (1923-26) Durham, N.C. Retired: National Player of the Year

UNC's first three-time All-America • Teamed with Cartwright Carmichael in 1924 to lead the Tar Heels to their first national championship

Named National Player of the Year in 1926
Averaged 15 points per game in an era when the team averaged only 35 points per contest
Three-time all-conference selection • Led Carolina to three straight Southern Conference tournament and regular-season championships • Member of the Helms Hall of Fame and North Carolina Sports Hall of Fame.



#### **#32 Billy Cunningham (1962-65)** Brooklyn, N.Y. **Honored:** First-team All-America

Kangaroo Kid led the ACC in rebounding three times • ACC Player of the Year in 1965 and a three-time All-ACC selection • USBWA All-America in 1964 and 1965 • Led the ACC in scoring in 1964 (26.0) and 1965 (25.4) • Averaged 24.8 points and 15.4 rebounds per game in his career • Holds UNC records with 60 career double-doubles, including 40 in a row • Academic All-America • NBA Rookie of the Year with Philadelphia • Played on a world championship team with the 76ers in 1967 and then coached Philadelphia to the NBA title in 1983 • Inducted into the Naismith Basketball Hall of Fame in 1985 and later was named one of the NBA's 50 greatest players of all time.

#### **#42 Brad Daugherty (1982-86)** Black Mountain, N.C. **Honored:** First-team All-America


Set record (since broken) as Carolina's alltime leader in career field goal percentage at .620 • Consensus second-team All-America in 1986 • Was a USBWA first-team All-America in '86 • Scored 1,912 points and had 1,003 rebounds • Is third at UNC in career field goal shooting, sixth



in rebounding and eighth in points and blocks • UNC went 111-26 overall during his career • Led the ACC in scoring and rebounding in 1986 • Two-time All-ACC selection and finalist for the Wooden Award in 1986 • Was the first pick overall in the 1986 NBA Draft • Averaged 19.0 points in eight NBA seasons, was a five-time allstar and had his number retired by the Cleveland Cavaliers.

#### #24 Walter Davis (1973-77) Pineville, N.C. Honored: Olympic Gold medalist


Olympic gold medalist in 1976 • Scored 1,863 points, grabbed 670 rebounds and had 409 assists as a Tar Heel • Still ninth in scoring and 12th in assists at UNC • Hit 35-footer at buzzer



to cap famous comeback against Duke in 1974 • Scored 31 points in 1975 ACC quarterfinal against Wake Forest, then held NC State star David Thompson to 7 of 21 shooting in championship game • NBA Rookie of the Year with Phoenix in 1978 • Five-time NBA All-Star • Had his jersey retired by the Suns.

#### #13 John "Hook" Dillon (1945-48) Savannah, Ga. Honored: First-team All-America

Earned All-America honors in 1946 and 1947 and was the leading scorer on the 1946 squad, Carolina's first Final Four team • Had great performances in the 1946 NCAA Tournament in Madison Square Garden, scoring 16 points against NYU, 15 versus Ohio State and 16 in the finals against Oklahoma A&M • Played for the Tar Heels from 1945 through 1948 after playing three years in the Savannah (Ga.) Ice Delivery city league and Benedictine Military Academy.



Jeffrey Camarat

#2 Raymond Felton (2002-05) Latta, S.C. Honored: MVP of NCAA champions


Won the 2005 Bob Cousy Award as the nation's top point guard • Voted by his teammates as co-MVP of 2005 Tar Heels • First-team All-ACC and All-Final Four in 2005 in leading the Tar Heels to an NCAA title • Scored 1,260 points and had 698 assists • Led the ACC in assists in 2004 and 2005 and led the league in three-point accuracy (44.0 percent) as a junior • Tied NIT record with 17 assists against Wyoming in 2003 • Last-minute steal and free throws helped beat

2008-09 (23 13

# HISTORY AROLINA BASKETBALL


Smith Center Jerseys 🗭

No. 1 ranked Illinois in 2005 NCAA final • Was MVP of the 2004 Maui Invitational • Started a UNC record 92 consecutive games • First Tar Heel to have 1,000 points, 600 assists, 300 rebounds, 100 steals and 100 three-pointers.




#### #12 Phil Ford (1974-78) Rocky Mount, N.C. Retired: National Player of the Year, Olympic Gold Medalist

Named one of the ACC's Top 10 Male Athletes in history • Carolina's all-time leading scorer with 2,290 points and third in assists with 753 • Ran the famed Four Corners • Averaged 18.6 points and 6.1 assists • First-team All-America in 1976, 1977 and 1978, ACC Male Athlete of the Year in 1977 and 1978 • ACC Player of the Year in 1978 • Directed Carolina to three straight first-place ACC regular-season finishes, ACC Tournament titles in 1975 and 1977 and NCAA championship game in 1977 • National Player of the Year in 1978 by the Wooden Award, USBWA, NABC and Sporting News • Olympic gold medalist in 1976 • ACC Tournament Most Valuable Player in 1975 when he led UNC to the title as a freshman • Scored career-high 34 points against Duke in his last game at Carmichael Auditorium • Led UNC to a 99-24 record • NBA Rookie of the Year in 1979 with the Kansas City Kings • Spent 12 years (1988-2000) as a Tar Heel assistant coach, leading UNC to six Final Fours • Now an assistant coach with Charlotte Bobcats.



#40 Joseph Forte (1999-2001) Greenbelt, Md. Honored: First-team All-America

Co-ACC Player of the Year and consensus first-team All-America in 2001 • MVP of the NCAA South Regional as a freshman • ACC Rookie of the Year in 2000 after setting UNC freshman scoring record (16.7 ppg) • Averaged 20.9 points as a sophomore as he led UNC to a share of the ACC regular-season title • Set Tar Heel rebounding record for guards with 16 at Duke in 2001 • Scored 28 points against Tulsa in 2000 regional final and a career-high 38 against Tulsa a year later in Chapel Hill.



#### #20 George Glamack (1938-41) Johnston, Pa. Retired: National Player of the Year


Because of poor eyesight, he shot the ball according to the lines painted on the court and was nicknamed "The Blind Bomber" • In 1940 and 1941, he was named All-Southern Conference, All-America and National Player of the Year • Accurate hook shot with either hand • Led Carolina to 1940 Southern Conference championship • Averaged 20.6 points and led the 1941 team to the SoCon regular-season title and first appearance in the NCAA Tournament • Played five professional seasons.



#### #00 Brendan Haywood (1997-2001) Greensboro, N.C. Honored: Second-team All-America

ACC's career field goal percentage leader at 63.7 percent • Is eighth in ACC history with 304 blocked shots, a UNC record • Second-team All-America by The Sporting News in 2001 • Set single-season UNC blocked shot record with 120 as a senior • Registered triple-double against Miami with 18 points, 14 rebounds and 10 blocks • Led the nation in field goal percentage (.697) in 2000 • Scored 28 points and had 15 rebounds in win over Missouri in 2000 NCAA first round • Had 20 points and 12 rebounds vs. Florida in 2000 Final Four • Currently in his eighth year in the NBA.






**#33 Antawn Jamison (1995-98)** Charlotte, N.C. **Retired:** National Player of the Year

Unanimous National Player of the Year in 1998 • Second Tar Heel and third player in ACC history to be named ACC Player of the Year. ACC Tournament MVP, NCAA Regional MVP and National Player of the Year in the same season • Scored 822 points, the second-highest figure in UNC history, and grabbed a single-season UNC-record 389 rebounds that year • Averaged 22.2 points and 10.5 rebounds, the first doubledouble by a Tar Heel since Mitch Kupchak in 1976 • ACC Male Athlete of the Year • Only player in ACC history to earn first-team All-ACC honors as a freshman, sophomore and junior • Led UNC to ACC Tournament titles and Final Fours in 1997 and 1998 • First freshman to ever lead the ACC in field goal percentage • Had 20 rebounds at Virginia as a freshman • Averaged 30.3 points and 12.0 rebounds in three home wins over Duke • Overcame a leg injury to tally 22 points and 18 rebounds in 1998 ACC final versus Duke • Fourth in career rebounding at UNC with 1,027 and seventh in scoring with 1,974 points • Played in the NBA All-Star Game in 2005 and 2008 • Played for Team USA in the FIBA World Championship in the summer of 2006.

### **CAROLINABASKETBALLHISTORY**




**#34 Bobby Jones (1971-74)** Charlotte, N.C. **Honored:** First-team All-America

Shot 66.8 percent from the floor in 1972, still the ACC single-season record, and one of three seasons in which he led the ACC • Averaged 15.0 points, 10.5 rebounds and 4.0 assists as a junior • In 1974 game at Duke, he stole an inbounds pass and dribbled the length of the floor for a lay-up at the buzzer to give Carolina a 73-71 victory • In the rematch, Jones scored four points in Tar Heel rally from eight points down with 17 seconds left in regulation • Scored 24 points as UNC won in overtime, 96-92 • Played in the controversial 1972 Olympics after his sophomore year • Earned first-team All-America honors from USBWA as a senior • One of best defensive players in NBA history • Earned All-Defensive First Team honors eight consecutive years • Won the NBA Sixth Man Award in 1983 and was a member of the world champion Philadelphia 76ers in 1983 • Past finalist for the Basketball Hall of Fame.

#### #8 Jim Jordan (1944-46) Chester, W. Va. Honored: Second-team All-America

The U.S. Navy transferred him from Mt. St. Mary's College to the ROTC unit at UNC • Helped UNC post a 22-6 record and was the only unanimous selection to the All-Southern Conference team in 1945 • Was standout for 1946 team that posted a 30-5 record and reached the NCAA finals before losing to Oklahoma A&M • Was a second-team All-America in 1945 and a firstteam selection in 1946.




#23 Michael Jordan (1981-84) Wilmington, N.C. Retired: National Player of the Year, Olympic Gold Medalist

Arguably the finest player to ever play basketball • ESPN's Greatest Athlete of the 20th Century • ACC's No. 1 Male Athlete in the league's first 50 years • Consensus All-America in 1983 and 1984 • Sporting News National Player of the Year as a sophomore and unanimous selection in 1984 • Hit game-winning jump shot to beat Georgetown for 1982 NCAA title • Averaged 17.7 points and 5.0 rebounds as a Tar Heel • Led the ACC in scoring in 1984 with 19.4 points per game • Won gold medals in the 1984 and 1992 Olympics • Leading U.S. scorer in 1983 Pan American Games and 1984 Olympics • ACC Rookie of the Year in 1982, Player and Male Athlete of the Year in 1984 • Steal and dunk against Virginia in 1983 is one of the most memorable plays in Carolina history · Capped a 16-point second-half comeback with the slam dunk • Third overall selection by the Chicago Bulls in 1984 Draft • Led Bulls to six NBA championships • Five-time MVP (1988,

SMITH CENTER JERSEYS

# HISTORY CAROLINA BASKETBALL

1991, 1992, 1996, 1998) • Ten-time All-NBA selection, nine-year all-defensive team, six-time NBA Finals MVP, three-time All-Star game MVP, led NBA in scoring a record 10 times.




**#40 Tommy Kearns (1955-58)** Bergenfield, N.J. **Honored:** Second-team All-America

Carolina's third-leading scorer (12.8 ppg) on undefeated 1957 NCAA champions • Scored 29 points in double overtime win at Maryland and hit winning free throws with 11 seconds to play in 75-73 win over Duke to preserve the perfect record • Jumped center (despite being 5-11) against 7-footer Wilt Chamberlain in 1957 NCAA final vs. Kansas • First-team All-ACC guard in 1957 and 1958 and a second-team Converse All-America in 1957.

#21 Mitch Kupchak (1972-76) Brentwood, N.Y. Honored: First-team All-America, Olympic Gold Medalist

First to play at Carolina after freshman eligibility rule went into effect • Averaged doubledoubles in points and rebounds in 1975 and 1976 • Fifth in UNC history in rebounds with 1,006 • Two-time All-ACC selection as a junior and senior • ACC Player of the Year and All-America in 1976 • Starting center on the gold medal winning 1976 U.S. Olympic Team • Played on three NBA championship teams with the Washington Bullets and Los Angeles Lakers • Currently general manager of the Lakers, who he has worked for since 1986-87 season and won five NBA titles as an executive.




#45 Tommy LaGarde (1973-77) Detroit, Mich. Honored: Olympic Gold Medalist, Second-team All-America

Member of 1976 Olympic gold medalists • Named second-team All-America in 1977, despite missing final third of season after injuring his knee at Maryland • Averaged 15.1 points and 7.4 rebounds that year • Led the ACC in 1976 in field goal percentage at 61.2 percent and was second in free throw percentage at 80.9 • Is 10th at UNC in field goal percentage at 58.3 percent • Two-time Academic All-America • Played six seasons in the NBA and was a member of the 1978-79 NBA champion Seattle SuperSonics.


#22 York Larese (1958-61) New York, N.Y. Honored: Second-team All-America

Three-time All-ACC selection from 1959-61 and a second-team All-America as a senior • Led the ACC in foul shooting in 1960 at 86.8 percent, including a 21 for 21 effort against Duke, which stands today as the ACC record • Held the single-season UNC free throw record for 25 years and is still fifth-best • Scored 1,287 points as a Tar Heel.




#22 Bob Lewis (1964-67) Washington, D.C. Honored: First-team All-America

Averaged 27.4 points as a junior in 1966, the second-highest single-season figure in UNC history • Is 10th at UNC with 1,836 points • Scored 49 points against Florida State on Dec. 16, 1965, most ever by a Tar Heel • MVP of the 1967 NCAA East Regional after scoring 31 points against Boston College in the championship game • An All-America and All-ACC selection in 1966 and 1967 • Senior co-captain of Dean Smith's first ACC champion and Final Four team in 1967.





Smith Center Jerseys 🕰




**#34 George Lynch (1989-93)** Roanoke, Va. **Honored:** MVP of NCAA champions

Voted by his teammates as the MVP of the 1993 NCAA champions • Was one of only two players in ACC history to compile 1,500 points, 1.000 rebounds, 200 steals and 200 assists • Still is second at Carolina in rebounds (1,097) and steals (241) • His dunk gave Carolina the lead for good after stealing a cross-court pass in a memorable comeback win over Florida State in 1993 home win • Had double-doubles in points and rebounds in each of Carolina's last four games during the 1993 title run, averaging 17.5 points and 11.0 rebounds in wins over Arkansas, Cincinnati, Kansas and Michigan • Most Outstanding Player of the 1993 NCAA East Regional and a member of the Final Four All-Tournament team • First-team All-ACC in 1993 • Played 12 seasons in the NBA.

#42 Sean May (2002-05) Bloomington, Ind. Honored: MVP of NCAA champions, First-team All-America


Averaged 22.3 points and 17.3 rebounds in 2005 NCAA Tournament and was named MVP of the Final Four • Had 26 points and 10 rebounds in NCAA final vs. No. 1 Illinois • Had 29 points and 12 rebounds in regional final vs. Wisconsin and was MVP of the Syracuse Regional • Sports Illustrated's National Player of the Year in 2005 • First-team All-ACC and All-America (ESPN) and consensus second-team All-America • Averaged 17.5 points and 10.7 rebounds as a junior and 15.8 points and 10.0 rebounds in his career • One of seven Tar Heels



to average a career double-double • Posted eight consecutive double-doubles as a junior • Had 26 points and 24 rebounds against Duke in last home game, a 75-73 win that clinched ACC title • Set a UNC single-season record in 2005 with 397 boards • Plays with the Charlotte Bobcats.

#### #35 Robert McAdoo (1971-72) Greensboro, N.C. Honored: First-team All-America


Naismith Hall of Fame inductee • Transfer from Vincennes Junior College who helped Carolina to a 26-5 record in 1971-72 • The Tar Heels won the ACC regular-season and tournament titles and advanced to the Final Four • Led UNC in scoring (19.5) and rebounding (10.1) • All-ACC, ACC Tournament MVP and all-tour-



nament selection in the NCAA East Regional and Final Four • First UNC player to enter the NBA Draft with college eligibility remaining • NBA Rookie of the Year for the Buffalo Braves in 1973 and the MVP in 1975 • Five-time NBA All-Star and NBA champion with the Lakers in 1982 and 1985 • Currently an assistant coach with the Miami Heat.

#### #32 Rashad McCants (2002-05) Asheville, N.C. Honored: Second-team All-America

Second-team All-America by Sports Illustrated and Basketball Times as a sophomore in 2004 when he led the ACC in scoring (20.0) • Earned first-team All-ACC honors in 2004 and third-team honors in 2005 • Averaged 16.0 points and led UNC with 71 three-pointers on the 2005 NCAA title team • Scored 14 firsthalf points in NCAA final vs. Illinois • Earned NCAA All-Syracuse Regional and Final Four honors • Scored 28 points in his freshman debut and broke UNC freshman scoring record with 17.0 points per game • MVP of 2002 Preseason NIT • Is second at UNC with 221 three-pointers and 14th in scoring with 1,721 points.



#44 Larry Miller (1965-68) Catasauqua, Pa. Honored: First-team All-America


First-team All-America, ACC Player of the Year and ACC Tournament MVP in 1967 and 1968 • Led Dean Smith to first two ACC titles and Final Four appearances • ACC Male Athlete of the Year in 1968 • Scored in double figures a school-record 64 consecutive games • Still sixth at UNC in scoring with 1,982 points and is fifth in scoring average at 21.8 per game • Averaged a double-double as a sophomore • Scored 30 or

TarHeelBlue.com>

# HISTORY CAROLINA BASKETBALL

Smith Center Jerseys 🥰

more points 11 times with a high of 38 at Virginia in 1967 • Is 13th at UNC in rebounding with 834 • Played one of the finest games in ACC Tournament history in the 1967 finals, hitting 13 of 14 field goals and scoring 32 points in an 82-73 victory over Duke • Played seven seasons in the ABA and set the ABA single-game scoring record with 67 points.




#35 Doug Moe (1958-61) Brooklyn, N.Y. Honored: First-team All-America

Two-time All-ACC selection and a firstteam USBWA All-America as a senior in 1961 • Averaged 20.4 points and 14.0 rebounds as a senior and 10.6 rebounds in his career • Billy Cunningham is the only Tar Heel to average more rebounds in a season or career • MVP of the 1960 Dixie Classic, with 22 points and 18 rebounds in the semifinal versus Villanova and a stifling defensive effort against Duke's Art Heyman in the final • Played professionally in Italy and twice was European Player of the Year • Three-time all-star in the ABA • Head coach for 15 seasons with the San Antonio Spurs, Denver Nuggets and Philadelphia 76ers • NBA Coach of the Year (Denver) in 1988.

#00 Eric Montross (1990-94) Indianapolis, Ind. Honored: First-team All-America

<


Two-time second-team All-America selection and member of the 1994 John Wooden All-America team • Averaged 15.8 points and 7.6 rebounds as starting center for the 1993 NCAA champions • First-team All-ACC selection that year • Named to all-tournament teams at the ACC Tournament, NCAA East Regional and



Final Four in 1993 • Scored 1,627 points, is seventh at UNC in rebounds with 941 and fifth in blocked shots with 169 • Played nine seasons in the NBA after being selected in the first round by the Boston Celtics.

#31 Mike O'Koren (1976-80) Jersey City, N.J. Honored: First-team All-America

First-team All-America in 1978, 1979 and 1980 • Led the ACC and was second nationally in field goal shooting as a sophomore • Earned first-team All-ACC honors in 1978 and 1980 • Scored 21 points in the 1977 ACC Tournament final against Virginia to lead the Tar Heels to a 75-69 victory • Scored a career-high 31 against



UNLV in the 1977 Final Four • Had 17 points, 20 rebounds, seven assists and four steals while holding Gene Banks scoreless in the second half of 74-68 victory over Duke on Jan. 13, 1979 • Co-captain of 1979 U.S. Pan American Games team which captured the gold medal • Averaged 15.1 points and 7.0 rebounds as a Tar Heel • Played eight seasons in the NBA with the New Jersey Nets and Washington Bullets and now is an assistant coach with the Washington Wizards.




#41 Sam Perkins (1980-84) Latham, N.Y. Honored: Olympic Gold medalist, First-team All-America

Carolina's all-time leading rebounder (1,167) and second-leading scorer (2,145) • Three-time first-team All-America and All-ACC selection from 1982-84 • ACC Rookie of the Year and ACC Tournament MVP in 1981 • Won three ACC regular-season championships, two ACC Tournament crowns and played in the Final Four in 1981 and 1982 • 1982 NCAA champions • All-Tournament at 1981 NCAA West Regional, 1982 NCAA East Regional and the 1982 Final Four • Averaged 15.9 points and 8.6 rebounds • Won gold medals at 1983 Pan American Games and 1984 Olympics • Outstanding 17-year NBA career.


#### #34 J.R. Reid (1986-89) Virginia Beach, Va. Honored: First-team All-America

Consensus All-America in 1988 after averaging 18.0 points, 8.9 rebounds and shooting 60.7 percent from the floor • ACC Rookie of the Year in 1987 with 528 points and 268 rebounds

Robert Crawford




2008-09



• Scored 31 points twice as a freshman, including an NCAA Tournament game versus Notre Dame in which he went 15 for 18 from the floor • MVP of the 1989 ACC Tournament • Earned All-NCAA Tournament honors three times • Is fifth in career field goal percentage (.601) and 23rd in scoring (1,552) at Carolina.

#### #10 Lennie Rosenbluth (1954-57) Bronx, N.Y. Retired: National Player of the Year


Carolina's single-season (28.0 ppg in 1956-57) and career (26.9) scoring average leader • National Player of the Year on unde-



feated 1957 squad, leading UNC to the national championship in a triple-overtime victory over Kansas and Wilt Chamberlain • Held UNC career points mark (2,045) for 21 years and is third today • Still holds UNC records for points in a season, field goals attempted in a season and free throws made and attempted in both a season and a career • Three-time All-ACC selection and ACC Player and Athlete of the Year in 1957 • Second-team All-America as a junior • Antawn Jamison, Duke's Christian Laettner and he are the only players to be named ACC Player of the Year, ACC Tournament MVP, NCAA Regional MVP and National Player of the Year in the same season.

#### #33 Charles Scott (1967-70) New York, N.Y. Honored: Olympic Gold medalist, First-team All-America

Key player on 1968 and 1969 ACC champions and Final Four teams • First-team All-America in 1969 and 1970 and a three-time All-ACC selection • First black scholarship athlete at Carolina • MVP of the NCAA East Regional in 1969 and co-ACC Athlete of the Year in 1970 • Fifth in scoring at Carolina with 2,007 points and fourth in scoring average at 22.1 ppg • Great rebounding guard, averaging 7.1 per game • Led ACC with 27.1 ppg as a senior, third-best ever at UNC • Scored in double figures in 52 straight games • Scored 40 points in 1969 ACC Tournament final against Duke, rallying Carolina from a ninepoint halftime deficit to an 11-point victory, and was named MVP • Jump shot at the buzzer gave



Carolina an 87-85 win over Davidson in NCAA East Regional final • Academic All-America • Won gold medal at 1968 Olympics in Mexico City • Played 10 seasons in ABA and NBA, winning NBA title with Boston in 1976.

> #12 Lee Shaffer (1957-60) Pittsburgh, Pa. Honored: First-team All-America


First-team All-America and ACC Player of the Year in 1960 after leading the league in scoring at 18.2 points and grabbing 11.2 rebounds per game • Had 20 rebounds versus Notre Dame • All-ACC Tournament as junior and senior, scoring 21, 23, 11, 29 and 21 points in five tournament games over two seasons • Two-time All-Dixie Classic selection.


#### **#30 Kenny Smith (1983-87)** Queens, N.Y. **Honored:** First-team All-America


Consensus first-team All-America and All-ACC choice in 1987 after leading UNC with 16.9 points and 209 assists • 1987 National Player of the Year by Basketball Times • Set record (since broken) with 86 assists in NCAA Tournament play • Averaged 12.9 points and 6.0 assists as a Tar Heel • Led UNC to 14-0 ACC records and No. 1 rankings in 1984 and 1987 • Scored career-high 41 points in 1987 season at Clemson • Broke Phil Ford's UNC assist record • Smith finished his career as Carolina's all-time assists (768) and steals leader (195) • Played 11 years in the NBA and won titles with Houston in 1994 and 1995 • Currently a popular NBA analyst for TNT.

2008-09 💮 13

# HISTORY CAROLINA BASKETBALL







#### #42 Jerry Stackhouse (1993-95) Kinston, N.C. Honored: First-team All-America

Consensus first-team All-America in 1995 and All-ACC selection that year • Sports Illustrated's National Player of the Year in 1995 • ACC Tournament MVP as a freshman in 1994 • Averaged 19.2 points and shot 41 percent from three-point range in 1995 • Scored 25 points, 11 rebounds and four assists in UNC's 102-100 win at Duke in 1995 • Had 18 points and 12 rebounds and led No. 2 seed Carolina past No. 1 Kentucky in the 1995 Southeast Regional final • Third player selected in the 1995 Draft • Currently in his 13th year in the NBA • Played in 2000 NBA All-Star Game.

#### **#30 Rasheed Wallace (1993-95)** Philadelphia, Pa. **Honored:** First-team All-America

First-team All-America and first-team All-ACC as a sophomore in 1995 • Helped Carolina beat top-seeded Kentucky in Birmingham, Ala., to advance to the 1995 Final Four • Led the ACC in field goal percentage at 65.4 percent, the third-best mark in ACC history • Is second at Carolina and in the ACC in career field goal accuracy at 63.5 percent • Scored 25 points in UNC's 102-100 win at Duke in 1995 • Fourth player selected in the 1995 NBA Draft • Currently in his 13th year in the NBA • Has played in four NBA All-Star Games.


#### **#30 Al Wood (1977-81)** Gray, Ga.

Honored: First-team All-America


Led Carolina in scoring three times with averages of 17.8, 19.0 and 18.1 from 1979-81 • First-team All-America in 1981 after he led UNC to the NCAA final • Was MVP at the 1981 West Regional, then scored 39 points, an NCAA semifinal record, and had 10 rebounds in beating Virginia • Fourth in scoring at UNC with 2,015 points • First-team All-ACC in 1979 and 1981 • Member of the 1980 U.S. Olympic Team • Played six years in the NBA.

#### #52 James Worthy (1979-82) Gastonia, N.C. Retired: National Player of the Year

Naismith Hall of Fame inductee in 2003 • Named one of the 50 greatest NBA players and 50 greatest ACC players • Scored 28 points to earn MVP honors at 1982 Final Four • Also MVP of the 1982 ACC Tournament and East Regional • First-team All-America in 1981 and 1982 • Helms Foundation's 1982 National Player of the Year • Averaged 14.5 points and 7.4 rebounds • ACC Athlete of the Year and first-team All-ACC as a junior • First player se-




TarHeelBlue.com



#### lected in 1982 NBA Draft • Seven-time NBA All-Star, won championships with the Lakers in 1985, 1987 and 1988 • MVP of the 1988 NBA Finals.

#### #44 Dennis Wuycik (1969-72) Ambridge, Pa. Honored: First-team All-America

Led the ACC in field goal percentage in 1971 at 60.7 percent • Led the ACC in free throw percentage in 1972 at .854 • Two-time All-ACC selection after scoring 18.4 and 18.0 points his last two years • Earned All-America honors in 1972 from the Helms Foundation and Basketball Weekly and was an Academic All-America • Scored 24 versus Maryland in 1972 ACC championship game • MVP of 1972 NCAA East Regional and scored 47 points in two games at the Final Four • Fourth at UNC in free throw shooting at 83.4 percent and seventh in field goal accuracy at 59.0 percent.



Carolina's Retired Jerseys
Jack Cobb (Class of '26)
#10 • Lennie Rosenbluth ('57)
#12 • Phil Ford ('78)
#20 • George Glamack ('41)
#23 • Michael Jordan ('85)
#33 • Antawn Jamison ('99)
#52 • James Worthy ('83)
Carolina's Honored Jerseys
Cartwright Carmichael ('24)
#00 • Eric Montross ('94)
#00 • Brendan Haywood ('01)
#2 • Raymond Felton ('06)
#8 • Jim Jordan ('46)
#11 • Larry Brown ('63)
#12 • Lee Shaffer ('60)
#13 • John Dillon ('48)
#15 • Vince Carter ('99)
#21 • Mitch Kupchak ('76)
#22 • York Larese ('61)
#22 • Bob Lewis ('67)
#24 • Walter Davis ('77)
#30 • Al Wood ('81)
#30 • Kenny Smith ('87)
#30 • Rasheed Wallace ('97)
#31 • Bill Chamberlain ('72)
#31 • Mike O'Koren ('80)
#32 • Billy Cunningham ('65)
#32 • Rashad McCants ('06)
#33 • Charles Scott ('70)
#34 • Bobby Jones ('74)
#34 • J.R. Reid ('90)
#34 • George Lynch ('93)
#35 • Pete Brennan ('58)
#35 • Doug Moe ('61)
#35 • Robert McAdoo ('73)
#40 • Tommy Kearns ('58)
#40 • Joseph Forte ('03)
#41 • Sam Perkins ('84)
#42 • Brad Daugherty ('86)
#42 • Jerry Stackhouse ('97)
#42 • Sean May ('06)
#44 • Larry Miller ('68)
#44 • Dennis Wuycik ('72)
#45 • Tommy LaGarde ('77)

ROLINABASKETBALLHISTORY


#### Hansbrough's #50 Jersey to be Retired

Tyler Hansbrough, who earned first-team All-America honors in 2005-06, 2006-07 and 2007-08 and was the consensus National Player of the Year in '08, has met UNC criteria (National Player of the Year) to have his No. 50 jersey retired upon the completion of his Carolina career.

2008-09 ( 3 139

TarHeelBlue.com>

# HISTORY CAROLINA BASKETBALL



The following former Tar Heels appeared in the NBA during the 2007-08 season:

#### Vince Carter (New Jersey)

• Ten-year NBA veteran with career averages of 23.8 ppg, 5.5 rpg and 4.2

apg

• Eight-time All-Star selection, receiving the most votes on three occasions

• Started 72 games for the New Jersey Nets in 2007-08, averaging 21.3 ppg, 6.0 rpg and 5.1 apg


• Led the Raptors to the Eastern Conference semifinals for the first time in franchise history in 2001

• Won a gold medal with the U.S. Olympic Team in Sydney, Australia in the summer of 2000

• Selected to the All-NBA second team in 2000-01 and the All-NBA third team in 1999-2000

- Unanimously selected for the 1998-99 All-Rookie first team
- Selected fifth overall in the first round of the 1998 NBA Draft by the Golden State Warriors
- Traded on the night of the draft to the Raptors for former UNC teammate Antawn Jamison

• Received his degree from Carolina on May 20, 2001



Raymond Felton (Charlotte)
 Started 79 games for the Charlotte
 Bobcats in 2007-08, all at point guard
his third NRA second

in his third NBA season

• Averaged 14.4 ppg, 3.0 rpg, 36.3 mpg and 7.4 apg in 79 games for the Bobcats in 2007-2008

• Set season highs of 29 points and career highs of 15 assists in his third season

• Ranked eighth in the NBA in total assists and seventh in the NBA in assists per game

• Set career highs of 31 points in his rookie season against Phoenix and 19 assists against Indiana

• Selected to the NBA All-Rookie second team in 2005-06 along with fellow former Tar Heel Marvin Williams

• Selected fifth overall in the 2005 NBA Draft first round

#### Brendan Haywood (Washington)


• Seven-year NBA veteran with career averages of 7.5 ppg, 5.9 rpg, and 1.4 bpg

• Re-signed with Wizards prior to 2007-08 season and averaged a career-best 10.6 ppg, 7.2 rpg, and 1.7 bpg on the season

• Started 80 games for Wizards in 2007-08, contributing to Washington's Eastern Conference playoff run

• In six playoff games, Haywood averaged career best 12.0 ppg, 6.7 rpg, and 1.5 bpg in first-round loss to Cleveland Cavaliers

• Scored a career high 25 points at Chicago 4/5/08 and a career high five assists against



Charlotte 2/23/08

• Selected by the Cleveland Cavaliers in the first round (20th overall) of the 2001 NBA Draft



• One of the best small forwards in the league, re-signed a four-year \$50 million contract with Wizards prior to 2008-09 season

• Ten-year NBA veteran with career averages of 19.6 ppg and 7.9 rpg

• Started 79 games for Washington in 2007-08, averaging 21.6 ppg and a career- best 10.2 rpg

• After averaging a double-double in 2007-2008, named to 2008 Eastern Conference All-Star Team, his second All-Star appearance

• In six playoff games, averaged 16.8 ppg and a career-playoff best 12.0 rpg in first round loss to Cleveland Cavaliers

• Averaged 32.0 ppg and 9.8 rpg in four Eastern Conference Playoff games for the Wizards in 2007

Received the NBA's Sixth Man Award in 2003-04 as a member of the Dallas Mavericks
Selected fourth overall in the first round of the

1998 NBA Draft by the Toronto RaptorsTraded on the night of the draft to the Warriors

for former UNC teammate Vince Carter • Graduated from UNC in December 1999

Played for Team USA in 2006 in the World Basketball Championship





140 🕢



Sean May (Charlotte)


• Missed entire 2007-08 season after undergoing microfacture surgery on his right knee

• Looks to return in 2008-09 under Bobcats new head coach Larry Brown

Played in 35 games for the Charlotte Bobcats in 2006-2007, averaging 11.9 ppg and 6.9 rpg
Set career highs of 32 points, 17 rebounds and six assists in 2006-2007 season

• Missed over half of his second season due to problems with his right knee

• Third of four Tar Heels selected in the 2005 NBA Draft Lottery, going 13th overall to the Bobcats



#### Rashad McCants (Minnesota)

• Started 24 games and played in 75 games for Minnesota in 2007-08, averaging career bests of 14.9 ppg, 2.7 rpg, and 2.2 apg

• After three seasons in the NBA, posts career averages of 10.1 ppg, 2.1 rpg, 1.4 apg

• Scored a career high 34 points against Denver 1/4/08 and a career best eight rebounds against Miami 1/8/08

• Sidelined for over half of his second season after undergoing microfracture knee surgery in June 2006

• Started 12 of the Timberwolves' final 15 games in his rookie season

• Fourth and final Tar Heel selected in the 2005 NBA Draft Lottery, going 14th overall

#### Jeff McInnis (Charlotte)

• Eleven-year NBA veteran with career averages of 9.9 ppg and 4.4 apg

• Waived by Charlotte in February of 2008, averaging 4.5 ppg and 4.1 apg in 54 games, including 26 starts

• Served as a back-up point guard to Tar Heel Raymond Felton

• Has played for seven NBA teams over his eleven-year career

• Led the NBA in assist-to-turnover ratio (3.96) in 2000-01

• Signed with the Los Angeles Clippers after winning the CBA Most Valuable Player award in 1999-2000

• Selected by the Denver Nuggets in the second round (37th pick overall) of the 1996 NBA Draft



#### Jerry Stackhouse (Dallas)

• 13-year NBA veteran with career

averages of 18.6 ppg, 3.4 rpg and 3.7 apgHas averaged better than 20 points per game in eight NBA seasons

• In fourth season with Dallas, Stackhouse averaged 10.7 ppg, 2.3 rpg, and 2.1 apg in 2007-08

• In five playoff games, averaged 6.2 ppg and 3.2 rpg in first round loss to New Orleans


• Two-time NBA All-Star helped the Dallas Mavericks to their franchise-best record of 67-15 in 2006-07

• Contributed to Mavericks' NBA Finals run in 2005-06, averaging 12.8 ppg, 3.4 rpg and 3.0 apg in his first NBA Finals appearance

• Had arguably his best season as a pro in 2001-02, leading the Detroit Pistons in scoring (21.4 ppg) and assists (5.3 apg) en route to a Central Division championship

• Ranked second in the NBA with 29.8 ppg





# HISTORYCAR

#### in 2000-01

· Graduated from Carolina in December 1999 after completing his degree via summer school and correspondence courses

• Named to the NBA All-Rookie first team in 1996

• Selected by the Philadelphia 76ers with the third overall pick in the 1995 NBA Draft

#### **Rasheed Wallace** (Detroit)

• 13-year NBA veteran with career averages of 15.2 ppg and 6.9 rpg

• One of the best power forwards in the league, named to fourth All-Star game in 2007-08

• Started 76 games in 2007-08, averaged 15.2 ppg, 6.9 rpg, and 1.3 bpg

• Helped the Pistons advance to their fifth straight Eastern Conference Champion-

ship, losing in six games to Boston Celtics • In 17 playoff games, averaged 13.2 ppg, 6.4

rpg, and 1.9 bpg in 2007-08

• Recorded his 5,000th career rebound on Dec. 3,2005

• Traded to the Detroit Pistons in 2004 and made an immediate impact, helping them win the NBA championship

• Led the Blazers to the Western Conference Finals in 2000

• Named to the NBA Western Conference All-Star Team in 2000 and 2001

• Named to the 1995-96 NBA All-Rookie second team

· Selected by the Washington Bullets in the first round (fourth pick overall) of the 1995 NBA Draft



#### **Marvin Williams** (Atlanta)

• In three NBA seasons, posts career averages of 12.1 ppg, 5.3 rpg and 1.4 apg

• Started 80 games in 2007-08 for the Hawks, averaging career bests 14.1 ppg, 5.7 rpg, and 1.7 apg

• Helped lead the Hawks to the playoffs for first time in 10 years with a record of 37-45


• In seven playoff games, posted 11.4 ppg and

- 4.0 rpg in first round loss to Boston Celtics
- Set career highs of 33 points at Seattle 1/25/08 and 14 rebounds at Golden State 2/22/08
- Scored 20 or more points in five of his last six games in 2006-07

• Suffered a broken hand at the beginning of the 2006-07 season and was sidelined for 17 games

• Named to the NBA All-Rookie second team in 2005-06 along with fellow former Tar Heel Raymond Felton

• First of four Tar Heels taken in the 2005 NBA Draft



• Selected by the Atlanta Hawks in the first round (second pick overall) of the 2005 NBA Draft



#### **Brandan Wright** (Golden State Warriors)

• Appeared in 38 games and started six in his rookie NBA season for Golden State

• In 38 games, Wright averaged 4.0 ppg, 2.6 rpg, and 9.9 mpg

• Posted season and career highs of 13 points




against Portland 3/2/08 and nine rebounds at

Boston 11/21/07

• Golden State finished 48-34 in 2007-08, missing the Western Conference playoffs

• Selected by the Charlotte Bobcats in the first round (eighth pick overall) of the 2008 NBA Draft

• Traded on draft night to Golden State for Jason Richardson and Jermareo Davidson



# NBA Award WINNERS

NBA Most Valuable Player						
1974-75	Bob McAdoo	Buffalo Braves				
1987-88	Michael Jordan	Chicago Bulls				
1990-91	Michael Jordan	Chicago Bulls				
1991-92	Michael Jordan	Chicago Bulls				
1995-96	Michael Jordan	Chicago Bulls				
1997-98	Michael Jordan	Chicago Bulls				

#### NBA Coach of the Year

1987-88	Doug Moe	Denver Nuggets				
2000-01	Larry Brown	Philadelphia 76ers				

#### NBA Rookie of the Year

1972-73	Bob McAdoo	Buffalo Braves
1977-78	Walter Davis	Phoenix Suns
1978-79	Phil Ford	Kansas City Kings
1984-85	Michael Jordan	Chicago Bulls
1998-99	Vince Carter	Toronto Raptors

#### **NBA Defensive Player of the Year**

Michael Jordan Chicago Bulls

1987-88

#### NBA Sixth-Man Award

<u>1982-83</u> Bc	obby Jones	Dhiledelahie 70em
	Juby Julies	Philadelphia 76ers
2003-04 Ar	ntawn Jamison	Dallas Mavericks


#### **NBA Finals Most Valuable Player**

1988	James Worthy	Los Angeles Lakers
1991	Michael Jordan	Chicago Bulls
1992	Michael Jordan	Chicago Bulls
1993	Michael Jordan	Chicago Bulls
1996	Michael Jordan	Chicago Bulls
1997	Michael Jordan	Chicago Bulls
1998	Michael Jordan	Chicago Bulls


#### **All-NBA Team Selections**

	AII-NDA I	eam Selections			
1968-69	Billy Cunningham	Philadelphia 76ers	First-team		
1969-70	Billy Cunningham	Philadelphia 76ers	First-team		
1970-71	Billy Cunningham	Philadelphia 76ers	First-team		
1971-72	Billy Cunningham	Philadelphia 76ers	Second-team		
1973-74	Bob McAdoo	Buffalo Braves	Second-team		
1974-75	Bob McAdoo	Buffalo Braves	First-team		
1977-78	Walter Davis	Phoenix Suns	Second-team		
1978-79	Walter Davis	Phoenix Suns	Second-team		
	Phil Ford	Kansas City Kings	Second-team		
1984-85	Michael Jordan	Chicago Bulls	Second-team		
1986-87	Michael Jordan	Chicago Bulls	First-team		
1987-88	Michael Jordan	Chicago Bulls	First-team		
1988-89	Michael Jordan	Chicago Bulls	First-team		
1989-90	Michael Jordan	Chicago Bulls	First-team		
	James Worthy	Los Angeles Lakers	Third-team		
1990-91	Michael Jordan	Chicago Bulls	First-team		
	James Worthy	Los Angeles Lakers	Third-team		
1991-92	Michael Jordan	Chicago Bulls	First-team		
	Brad Daugherty	<b>Cleveland Cavaliers</b>	Third-team		
1992-93	Michael Jordan	Chicago Bulls	First-team		
1995-96	Michael Jordan	Chicago Bulls	First-team		
1996-97	Michael Jordan	Chicago Bulls	First-team		
1997-98	Michael Jordan	Chicago Bulls	First-team		
1999-00	Vince Carter	Toronto Raptors	Third-team		
2000-01	Vince Carter	Toronto Raptors	Second-team		
Totals: 25 All NRA Team Selections (14 first team, seven second team					

**Totals:** 25 All-NBA Team Selections (14 first-team, seven second-team, four third-team)




Michael Jordan — Six-time NBA Finals MVP and five-time NBA MVP



2005 All-Stars Antawn Jamison and Vince Carter

# HISTORY CAROLINA BASKETBALL



Seven-time NBA All-Star & Hall of Famer James Worthy

#### **NBA All-Rookie Team Selections**

1972-73	Bob McAdoo	Buffalo Braves	First-team
1976-77	Mitch Kupchak	Washington Bullets	First-team
1977-78	Walter Davis	Phoenix Suns	First-team
1978-79	Phil Ford	Kansas City Kings	First-team
1982-83	James Worthy	Los Angeles Lakers	First-team
1984-85	Michael Jordan	Chicago Bulls	First-team
	Sam Perkins	Dallas Mavericks	First-team
1986-87	Brad Daugherty	<b>Cleveland Cavaliers</b>	First-team
1987-88	Kenny Smith	Sacramento Kings	First-team
1989-90	J.R. Reid	Charlotte Hornets	Second-team
1991-92	Rick Fox	Boston Celtics	Second-team
1994-95	Eric Montross	Boston Celtics	Second-team
1995-96	Jerry Stackhouse	Philadelphia 76ers	First-team
	Rasheed Wallace	Washington Bullets	Second-team
1998-99	Vince Carter	Toronto Raptors	First-team
	Antawn Jamison	Golden State Warriors	Second-team
2005-06	Raymond Felton	Charlotte Bobcatss	Second-team
	Marvin Williams	Atlanta Hawks	Second-team
Totals: 19 All Deckie Team Selections (11 1st team server and team)			

Totals: 18 All-Rookie Team Selections (11 1st-team, seven 2nd-team)

#### **NBA All-Defensive Team Selections**

<u>1976-77</u>	Bobby Jones	Denver Nuggets	First-team
1977-78	Bobby Jones	Denver Nuggets	First-team
1978-79	Bobby Jones	Philadelphia 76ers	First-team
1979-80	Bobby Jones	Philadelphia 76ers	First-team
1980-81	Bobby Jones	Philadelphia 76ers	First-team
	Dudley Bradley	Indiana Pacers	Second-team
1981-82	Bobby Jones	Philadelphia 76ers	First-team
1982-83	Bobby Jones	Philadelphia 76ers	First-team
1983-84	Bobby Jones	Philadelphia 76ers	First-team
1984-85	Bobby Jones	Philadelphia 76ers	Second-team
1987-88	Michael Jordan	Chicago Bulls	First-team
1988-89	Michael Jordan	Chicago Bulls	First-team
1989-90	Michael Jordan	Chicago Bulls	First-team

#### TAR HEEL ALL-STAR GAME APPEARANCES

NBA All-Star Game Selections			
Player	Number (Years)		
Vince Carter	<b>8</b> (2000, 2001, 2002, 2003, 2004, 2005, 2006, 2007)		
Billy Cunningham	<b>4</b> (1969, 1970, 1971, 1972)		
Brad Daugherty	<b>5</b> (1988, 1989, 1991, 1992, 1993)		
Walter Davis	<b>6</b> (1978, 1979, 1980, 1981, 1984, 1987)		
Antawn Jamison	<b>2</b> (2005, 2008)		
Bobby Jones	<b>4</b> (1977, 1978, 1981, 1982)		
Michael Jordan	<b>14</b> (1985, 1986, 1987, 1988*, 1989,		
	1990, 1991, 1992, 1993, 1996*, 1997, 1998*, 2002, 2003)		
Bob McAdoo	<b>5</b> (1974, 1975, 1976, 1977, 1978)		
Charles Scott	<b>3</b> (1973, 1974, 1975)		
Lee Shaffer	<b>1</b> (1963)		
Jerry Stackhouse	<b>2</b> (2000, 2001)		
Rasheed Wallace	<b>4</b> (2000, 2001, 2006, 2008)		
James Worthy	<b>7</b> (1986, 1987, 1988, 1989, 1990, 1991, 1992)		
*Indicates NBA All-	-Star Game MVP		

ABA All-Star Game Selections			
Player	Number (Years)		
Larry Brown	<b>3</b> (1968*, 1969, 1970)		
Billy Cunningham	<b>1</b> (1973)		
Bobby Jones	<b>1</b> (1976)		
Doug Moe	<b>3</b> (1968, 1969, 1970)		
Charles Scott	<b>2</b> (1971, 1972)		
*Indicates ABA All-Star Game MVP			
(source: NBA)			

<u>1990-91</u>	Michael Jordan	Chicago Bulls	First-team
1991-92	Michael Jordan	Chicago Bulls	First-team
1992-93	Michael Jordan	Chicago Bulls	First-team
1995-96	Michael Jordan	Chicago Bulls	First-team
1996-97	Michael Jordan	Chicago Bulls	First-team
1997-98	Michael Jordan	Chicago Bulls	First-team
T- 4-1- 10	All Defension Term	Ortestisus 117 Buch to a	

**Totals:** 19 All-Defensive Team Selections (17 first-team, two second-team)

#### **ABA Most Valuable Player**

1	972-73	Billy Cunningham	Carolina Cougars	

#### **ABA Rookie of the Year**

1970-71 Charles Scott Virginia Squires	
--	--

#### **ABA Coach of the Year**

1972-73	Larry Brown	Carolina Cougars	
1974-75	Larry Brown	Denver Nuggets	
1975-76	Larry Brown	Denver Nuggets	

#### **All-ABA Team Selections**

Larry Brown (2nd team)
Billy Cunningham (1st team)
Bobby Jones (2nd team)
Doug Moe (1st team, 2nd team)
Charles Scott (1st team, 2nd team)

#### TAR HEEL NBA RETIRED JERSEYS

Player	Team
Billy Cunningham (player and coach)	Philadelphia 76ers
Brad Daugherty	Cleveland Cavaliers
Walter Davis	Phoenix Suns
Bobby Jones	Philadelphia 76ers
Michael Jordan	Chicago Bulls
Doug Moe (coach)	Denver Nuggets
James Worthy	Los Angeles Lakers

<i>TarHeelBlue.com>




## CAROLINABASKETBALLHISTORY

Year	Player	NBA Team	Round	# Pick	# Overall
1948	Norman Kohler	Indianapolis Olympians	n/a	n/a	n/a
1948	Bob Paxton	Indianapolis Olympians	n/a	n/a	n/a
1957	Lennie Rosenbluth	Philadelphia Warriors	1st	6	6
1958	Pete Brennan	New York Knicks	1st	4	4
1958	Joe Quigg	New York Knicks	2nd	4	12
<u>1958</u>	Tommy Kearns	Syracuse Nationals	4th	6	29
1960	Lee Shaffer	Syracuse Nationals	1st 7th	5	5
<u>1960</u> 1961	Doug Moe York Larese	Detroit Pistons	7th 2nd	<u>4</u> 11	<u>52</u> 20
1961	Doug Moe	Chicago Packers Chicago Packers	2nd 2nd	13	20
1961	Dick Kepley	St. Louis Hawks	11th	7	98
1962	Jim Hudock	Philadelphia Warriors	6th	7	50
1962	Ken McComb	Philadelphia Warriors	10th	6	84
1962	Donnie Walsh	Philadelphia Warriors	11th	5	89
1963	Larry Brown	Baltimore Bullets	7th	2	55
1965	Billy Cunningham	Philadelphia 76ers	1st	4	4
1966	Bob Bennett	New York Knicks	13th	1	101
1967	Bob Lewis	San Francisco Warriors	4th	8	39
1967	Mark Mirken	New York Knicks	11th	4	117
1968	Larry Miller	Philadelphia 76ers	5th	12	62
1969	Bill Bunting	New York Knicks	2nd	11	26
1969	Dick Grubar	Los Angeles Lakers	6th	12	83
1969	Rusty Clark	Detroit Pistons	11th	4	145
1970	Charles Scott	Boston Celtics	7th	4	106
<u>1971</u>	Lee Dedmon	Los Angeles Lakers	5th	13	81
1972	Robert McAdoo	Buffalo Braves	1st	2	2
1972	Dennis Wuycik	Boston Celtics	2nd	14	27
1972	Bill Chamberlain	Golden State Warriors	3rd	13	43
<u>1972</u> 1973	Steve Previs	Boston Celtics New York Knicks	7th 4th	14 14	<u>111</u> 66
1973	George Karl Donn Johnston	Buffalo Braves	401 18th	14	207
<u>1973</u> 1974	Bobby Jones	Houston Rockets	1st	5	5
1974	Darrell Elston	Atlanta Hawks	3rd	7	43
1974	John O'Donnell	New York Knicks	10th	, 14	174
1975	Donald Washington	New York Knicks	5th	8	80
1975	Ed Stahl	Kansas City-Omaha Kings	5th	13	85
1976	Mitch Kupchak	Washington Bullets	1st	13	13
1977	Walter Davis	Phoenix Suns	1st	5	5
1977	Tommy LaGarde	Denver Nuggets	1st	9	9
1977	John Kuester	Kansas City Kings	3rd	9	53
1977	Bruce Buckley	San Antonio Spurs	6th	15	125
1978	Phil Ford	Kansas City Kings	1st	2	2
1978	Geff Crompton	Kansas City Kings	4th	4	70
<u>1978</u>	Tom Zaliagiris	Milwaukee Bucks	8th	12	164
<u>1979</u>	Dudley Bradley	Indiana Pacers	1st	13	13
1980	Mike O'Koren	New Jersey Nets	1st	6	6
1980	John Virgil	Golden State Warriors	3rd	3	49
1980	Rich Yonakor	San Antonio Spurs	3rd	15	61 Z
1980	Jeff Wolf	Milwaukee Bucks	4th 7th	17 2	86 140
<u>1980</u> 1981	Dave Colescott Al Wood	Utah Jazz Atlanta Hawks	7th 1st	2 4	4
1981	Pete Budko	Dallas Mavericks	5th	4	93
1981	Mike Pepper	San Diego Clippers	6th	8	123
1982	James Worthy	Los Angeles Lakers	1st	1	1
1982	Jimmy Black	New Jersey Nets	3rd	13	59
1982	Chris Brust	Denver Nuggets	6th	16	131
1982	Jeb Barlow	Denver Nuggets	7th	15	153
1983	Jimmy Braddock	Denver Nuggets	5th	14	107
1984	Michael Jordan	Chicago Bulls	1st	3	3
1984	Sam Perkins	Dallas Mavericks	1st	4	4
1984	Matt Doherty	Cleveland Cavaliers	6th	8	119
1984	Cecil Exum	Denver Nuggets	9th	10	194
1985	Buzz Peterson	Cleveland Cavaliers	7th	8	147
1986	Brad Daugherty	Cleveland Cavaliers	1st	1	1
1986	Warren Martin	Cleveland Cavaliers	4th	3	73

CAROLINA BASKETBA

É.

59)



 $(\cdot)$ 

2008-09


TarHeelBlue.com>

# HISTORY

Year	Player	NBA Team	Round	# Pick	# Overall
1986	Steve Hale New Jersey Nets		4th	11	81
1987	Kenny Smith	Sacramento Kings	1st	6	6
1987	Joe Wolf	Los Angeles Clippers	1st	13	13
1987	Dave Popson	Detroit Pistons	4th	19	88
1987	Curtis Hunter	Denver Nuggets	7th	18	156
1989	J.R. Reid	Charlotte Hornets	1st	5	5
1991	Rick Fox	Boston Celtics	1st	24	24
1991	Pete Chilcutt	Sacramento Kings	1st	27	27
1992	Hubert Davis	New York Knicks	1st	20	20
1993	George Lynch	Los Angeles Lakers	1st	12	12
1994	Eric Montross	Boston Celtics	1st	9	9
1995	Jerry Stackhouse	Philadelphia 76ers	1st	3	3
1995	Rasheed Wallace	Washington Bullets	1st	4	4
1996	Jeff McInnis	Denver Nuggets	2nd	8	37
1997	Serge Zwikker	Houston Rockets	2nd	1	29
1998	Antawn Jamison	Toronto Raptors	1st	4	4
1998	Vince Carter	Golden State Warriors	1st	5	5
1998	Shammond Williams	Chicago Bulls	2nd	5	34
2001	Brendan Haywood	Cleveland Cavaliers	1st	20	20
2001	Joseph Forte	Boston Celtics	1st	21	21
2005	Marvin Williams	Atlanta Hawks	1st	2	2
2005	Raymond Felton	Charlotte Bobcats	1st	5	5
2005	Sean May	Charlotte Bobcats	1st	13	13
2005	Rashad McCants	Minnesota Timberwolves	1st	14	14
2006	David Noel	Milwaukee Bucks	2nd	9	39
2007	Brandan Wright	Charlotte Bobcats	1st	8	8
2007	Reyshawn Terry	Orlando Magic	2nd	14	44
	-	-			

## MOST NBA FIRST-ROUND DRAFT PICKS

	SINCE	1980		
	School	First-Round Picks		
1.	North Carolina	25		
2.	Duke	21		
3.	Kentucky	16		
4.	Arizona	15		
5.	Michigan	14		
	Connecticut	14		
(Source: NBA)				
-	-			




92 Carolina players drafted by NBA teams


36 first-round picks

Hall of Famer Bob McAdoo was the No. 2 overall pick in the 1972 NBA Draft.

**16 FIRST-ROUND NBA DRAFT PICKS IN THE LAST 18 YEARS** 



Rick Fox, 1991



Pete Chilcutt, 1991




Hubert Davis, 1992





Eric Montross, 1994



Jerry Stackhouse, 1995



Rasheed Wallace, 1995 Antawn Jamison, 1998




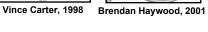
TAR HEELS IN THE NBA DRAFT 🗭




Raymond Felton, 2005


Sean May, 2005









Rashad McCants, 2005






Joseph Forte, 2001



Marvin Williams, 2005







## CAROLINABASKETBALLHISTORY

The following is a list of coaches, administrators or players who played at least one regular-season game or appeared on a regular-season roster in either the NBA (1947-present), the ABA (1968-76) the Basketball Association of America (1947-49) or the National Basketball League (1938-49). (\*Indicates active player/coach/administrator as of start of 2008-09 training camp)

Bradley, Dudley — Indiana, 1979-81; Phoenix, 1981-82; Chicago, 1982-83; Washington, 1984-86; Milwaukee, 1986-88; New Jersey, 1987-88; Atlanta, 1988-89

Brennan, Pete — New York, 1958-59

\*Brown, Larry — *Player*: New Orleans (ABA), 1967-68; Oakland (ABA), 1968-69; Washington Capitols (ABA), 1969-70; Virginia Squires (ABA), 1970-71; Virginia (ABA), 1970-71; Denver (ABA), 1970-72; *Head Coach*: Denver (ABA), 1974-76; Denver (NBA), 1976-79; New Jersey, 1981-83; San Antonio, 1988-1992; Los Angeles Clippers, 1992-93; Indiana, 1993-97; Philadelphia, 1997-2003; Detroit, 2003-2005; New York, 2005-06; Charlotte, 2008-present

Bucknall, Steve — Los Angeles Lakers, 1989-90

Bunting, Bill — Carolina (ABA), 1969-70; New Jersey (ABA), 1969-70; Virginia (ABA), 1969-71

\*Carter, Vince — Toronto, 1998-2005; New Jersey, 2005-present Chamberlain, Bill — Kentucky (ABA), 1972-73; Memphis (ABA),

1972-73; Phoenix, 1973-74

**Chilcutt, Pete** — Sacramento, 1991-94; Detroit, 1993-94; Houston, 1994-96; Vancouver, 1996-99; Utah, 1999-2000; Cleveland, 1999-2000; Los Angeles Clippers, 2000; Atlanta Hawks, 2000-01

Crompton, Geff — Denver, 1978-79; Portland, 1980-81; Milwaukee, 1981-82; San Antonio, 1982-83; Cleveland, 1983-84

**Cunningham, Billy** — *Player*: Philadelphia, 1965-72; Carolina (ABA), 1972-74; Philadelphia, 1974-76; *Head Coach:* Philadelphia, 1977-1985; Owner: Miami, 1988-95

Daugherty, Brad - Cleveland, 1986-96

Davis, Hubert — New York, 1992-96; Toronto, 1996-97; Dallas, 1997-2001; Washington, 2001-02; Detroit, 2002-03; New Jersey, 2003-04

**Davis, Walter** — Phoenix, 1977-1988; Denver, 1988-1991; Portland, 1990-91; Denver, 1991-92; *Advance Scout:* Washington, 2000-2005

Dedmon, Lee — Utah (ABA), 1971-72

Dillon, John — Washington, 1949-50

Elston, Darrell — Virginia (ABA), 1974-75; Indiana, 1976-77

\*Felton, Raymond - Charlotte, 2005-present

\*Ford, Phil — Kansas City, 1978-1982; New Jersey, 1982-83; Milwaukee, 1982-83; Houston, 1983-85; *Assistant Coach:* Detroit, 2004-05; New York, 2005-07; Charlotte, 2007-present

Forte, Joseph — Boston, 2001-02; Seattle, 2002-2003

Fox, Rick — Boston, 1991-97; Los Angeles Lakers, 1997-2004 Glamack, George — Akron, 1941-42 (NBL); Rochester, 1945-47

(NBL); Indianapolis Kautskys, 1947-48 (NBL); Hammond 1948-49 (NBL); Indianapolis Jets, 1948-49 (NBL)

Grubar, Dick — Indiana (ABA), 1969-70

\*Hanners, Dave — Assistant Coach: Philadelphia, 2000-2003; Detroit, 2003-2005; New York, 2005-08; Charlotte, 2008-present

\*Haywood Brendan — Washington, 2001-present

\*Jamison, Antawn — Golden State, 1998-2003; Dallas, 2003-04; Washington, 2004-present

Jones, Bobby — Denver (ABA), 1974-76; Denver (NBA), 1976-78; Philadelphia, 1978-86

\*Jordan, Michael — Chicago, 1984-93; 1994-98; Washington, 2001-2003; Part-Owner and President, Washington, 2000-03; Managing Member of Basketball Operations, Charlotte, 2006-present

\*Karl, George — Player: San Antonio (ABA), 1973-76; San Antonio (NBA), 1976-78; Assistant Coach: San Antonio, 1978-80; Director of Player Acquisition: Cleveland, 1983-84; Head Coach: Cleveland, 1984-86; Golden State, 1986-88; Seattle, 1991-98; Milwaukee, 1998-2003; Denver, 2005-present


Kearns, Tommy — Syracuse, 1958-59

Kepley, Dick — St. Louis, 1961-62

\*Kuester, John — Player: Kansas City, 1977-78; Denver, 1978-79; Indiana, 1979-80; Assistant Coach: Boston, 1996-97; Philadelphia, 1997-2003; Detroit, 2003-04; New Jersey, 2004-05; Philadelphia, 2005-06; Orlando, 2006-07; Cleveland, 2007-present


Name	Affiliation	Season	Team
Billy Cunningham	Player	1966-67	Philadelphia 76ers
Charles Scott	Player	1975-76	Boston Celtics
Mitch Kupchak	Player	1977-78	Washington Bullets
Tommy LaGarde	Player	1978-79	Seattle SuperSonics
Mitch Kupchak	Player	1981-82	Los Angeles Lakers
Bob McAdoo	Player	1981-82	Los Angeles Lakers
Billy Cunningham	Head Coach	1982-83	Philadelphia 76ers
Bobby Jones	Player	1982-83	Philadelphia 76ers
Mitch Kupchak	Player	1984-85	Los Angeles Lakers
Bob McAdoo	Player	1984-85	Los Angeles Lakers
James Worthy	Player	1984-85	Los Angeles Lakers
Mitch Kupchak	Asst. GM	1986-87	Los Angeles Lakers
James Worthy	Player	1986-87	Los Angeles Lakers
Mitch Kupchak	Asst. GM	1987-88	Los Angeles Lakers
James Worthy	Player	1987-88	Los Angeles Lakers
Michael Jordan	Player	1990-91	Chicago Bulls
Scott Williams	Player	1990-91	Chicago Bulls
Michael Jordan	Player	1991-92	Chicago Bulls
Scott Williams	Player	1991-92	Chicago Bulls
Michael Jordan	Player	1992-93	Chicago Bulls
Scott Williams	Player	1992-93	Chicago Bulls
Kenny Smith	Player	1993-94	Houston Rockets
Pete Chilcutt	Player	1994-95	Houston Rockets
Kenny Smith	Player	1994-95	Houston Rockets
Michael Jordan	Player	1995-96	Chicago Bulls
Michael Jordan	Player	1996-97	Chicago Bulls
Michael Jordan	Player	1997-98	Chicago Bulls
Rick Fox	Player	1999-00	Los Angeles Lakers
Mitch Kupchak	General Manager	1999-00	Los Angeles Lakers
Rick Fox	Player	2000-01	Los Angeles Lakers
Mitch Kupchak	General Manager	2000-01	Los Angeles Lakers
Rick Fox	Player	2001-02	Los Angeles Lakers
Mitch Kupchak	General Manager	2001-02	Los Angeles Lakers
Larry Brown	Head Coach	2003-04	Detroit Pistons
Dave Hanners	Assistant Coach	2003-04	Detroit Pistons
John Kuester	Assistant Coach	2003-04	Detroit Pistons
Pat Sullivan	Video Coordinator		Detroit Pistons
Rasheed Wallace	Player	2003-04	Detroit Pistons
Bob McAdoo	Assistant Coach	2005-06	Miami Heat
38 members of the I	ast 33 NBA champ	ions have b	een Carolina alumni.

TAR HEELS WITH NBA CHAMPIONSHIP RINGS



FORMER TAR HEELS LEAD NUGGETS: Denver head coach George Karl (left) and assistant Doug Moe

# HISTORY CAROLINA BASKETBALL



2004 NBA champion Rasheed Wallace

\*Kupchak, Mitch — Player: Washington, 1976-1981; Los Angeles Lakers, 1981-86; Assistant General Manager: Los Angeles Lakers, 1986-92; General Manager: Los Angeles Lakers, 1992-present

LaGarde, Tommy — Denver, 1977-78; Seattle, 1978-80; Dallas, 1980-82; New Jersey, 1984-85

Larese, York — Player: Chicago Packers, 1961-62; Philadelphia Warriors, 1961-62; Head Coach: New York Nets (ABA), 1969-70

Lebo, Jeff — San Antonio, 1989-90

Lewis, Bob — San Francisco, 1967-70; Cleveland, 1970-71

Lynch, George — Los Angeles Lakers, 1993-96; Vancouver, 1996-98; Philadelphia 1998-2001; Charlotte/New Orleans, 2001-05

\*May, Sean - Charlotte, 2005-present

\*McAdoo, Robert — *Player:* Buffalo, 1972-1977; New York, 1977-78; Boston, 1978-79; Detroit, 1979-81; New Jersey, 1980-81; Los Angeles Lakers, 1981-1985; Philadelphia, 1985-86; *Assistant Coach:* Miami, 1995-present

\*McCants, Rashad — Minnesota, 2005-present

McGuire, Frank — Head Coach: Philadelphia Warriors, 1961-62

McInnis, Jeff — Denver, 1996-97; Washington, 1998-99; Los Angeles Clippers, 2000-2002; Portland, 2002-2004; Cleveland, 2004-2005; New Jersey, 2005-07; Charlotte, 2007-08

McKinney, Horace (Bones) — *Player:* Washington, 1946-51; *Head Coach:* Washington, 1950-51; Boston, 1950-52

Miller, Larry — Los Angeles Stars (ABA), 1968-70; Carolina (ABA), 1969-72; San Diego (ABA), 1972-74; Virginia (ABA), 1973-74; Utah (ABA), 1974-75

\*Moe, Doug — Player: New Orleans (ABA), 1967-68; Oakland (ABA), 1968-69; Carolina (ABA), 1969-70; Virginia (ABA), 1970-72; Assistant Coach: Carolina (ABA), 1972-74; Denver (ABA), 1974-76, 1979-80; Head Coach: San Antonio, 1976-80; Denver, 1980-90; Philadelphia, 1992-93; Assistant Coach: Denver, 2005-present

Montross, Eric — Boston, 1994-96; Dallas, 1996-97; New Jersey, 1996-97; Philadelphia, 1997-98; Detroit, 1998-2001; Toronto, 2001-2003 Ndiaye, Makhtar — Vancouver, 1998-99

Noel, David — Milwaukee, 2006-08

\*O'Koren, Mike — New Jersey, 1980-86, Washington, 1986-87; New Jersey, 1987-88; Assistant Coach: New Jersey, 1999-2003; Washington, 2003-present

\***Perkins, Sam** — Dallas, 1984-90; Los Angeles Lakers, 1990-93; Seattle, 1993-98; Indiana, 1998-2001; *Vice President of Player Relations*: Indiana, 2008-present

### TAR HEELS IN NBA ADMINISTRATION

\*Larry Brown: *Head Coach:* Denver (ABA), 1974-76; Denver (NBA), 1976-79; New Jersey, 1981-83; San Antonio, 1988-1992; Los Angeles Clippers, 1992-93; Indiana, 1993-97; Philadelphia, 1997-2003; Detroit, 2003-2005; New York, 2005-06; Charlotte, 2008-present

Billy Cunningham: Head Coach: Philadelphia, 1977-1985; Part-Owner: Miami, 1988-95

Walter Davis: Advance Scout: Washington, 2000-04

\*Phil Ford: Assistant Coach: Detroit, 2004-2005; New York, 2005-07; Charlotte, 2007-present

\*Dave Hanners: Advance Scout/Assistant Coach: Philadelphia, 2000-03; Assistant Coach: Detroit, 2003-2005; New York, 2005-08; Charlotte, 2008-present

\*Michael Jordan: Part Owner & President: Washington Wizards, 2000-03; Managing Member of Basketball Operations: Charlotte Bobcats, 2006-present

\*George Karl: Assistant Coach: San Antonio, 1978-80; Director of Player Acquisition: Cleveland, 1983-84; Head Coach: Cleveland, 1984-86; Golden State, 1986-88; Seattle, 1991-98; Milwaukee, 1998-2003; Denver, 2005-present

\*John Kuester: Assistant Coach: Boston, 1996-97; Philadelphia, 1997-2003; Detroit, 2003-04; New Jersey, 2004-06; Orlando, 2006-07; Cleveland, 2007-present

\*Mitch Kupchak: Assistant General Manager: Los Angeles Lakers, 1986-92; General Manager: Los Angeles Lakers, 1992-present

York Larese: Head Coach: New York Nets (ABA), 1969-70 \*Bob McAdoo: Assistant Coach: Miami, 1995-present

Frank McGuire: Head Coach: Philadelphia Warriors, 1961-62

Horace (Bones) McKinney: Head Coach: Washington, 1950-51; Boston, 1950-52

\*Doug Moe: Assistant Coach: Carolina (ABA), 1972-74; Denver (ABA), 1974-76, 1979-80; *Head Coach:* San Antonio, 1976-80; Denver, 1980-90; Philadelphia, 1992-93; Assistant Coach: Denver, 2005-present


\*Mike O'Koren: Assistant Coach: New Jersey, 1999-2003; Washington, 2003-present

\*Sam Perkins: Vice President of Player Relations: Indiana, 2008-present

\*Buzz Peterson: Director of Player Personnel, Charlotte, 2007-present

\*Pat Sullivan: Video Coordinator. Detroit, 2003-2004; Assistant Coach: Detroit, 2004-2005; New Jersey, 2005-08; Detroit, 2008-present

\*Donnie Walsh: Assistant Coach: Denver, 1978-81; Indiana, 1984-86; General Manager: Indiana, 1985-88; *President:* Indiana, 1988-2003; CEO, 2003-08; *President:* New York, 2008-present



TAR HEELS IN CHARLOTTE: Bobcats' executive Michael Jordan hired Larry Brown as head coach in 2008.

148 ( 25 2008-09

## CAROLINABASKETBALLHISTORY

\*Peterson, Buzz — Director of Player Personnel, Charlotte, 2007-present Phelps, Derrick — Sacramento, 1994-95 Popson, Dave — Los Angeles Clippers, 1988-89; Miami, 1988-89; Boston, 1990-91; Milwaukee, 1991-92 Previs, Steve — Carolina (ABA), 1972-73 Quigg, Joe — New York, 1958-59 Reid, J.R. — Charlotte, 1989-93; San Antonio, 1992-96; New York, 1995-96; Charlotte, 1997-99; Los Angeles Lakers, 1999; Milwaukee, 1999-2000; Cleveland, 2000-01 Rosenbluth, Lennie — Philadelphia Warriors, 1957-59 Rozier, Clifford — Golden State, 1994-96; Orlando, 1996-97; Toronto, 1996-97; Minnesota, 1997-98 Salvadori, Kevin — Sacramento, 1996-98 Scott, Charles — Virginia (ABA), 1970-72; Phoenix, 1971-75; Boston, 1975-78; Los Angeles Lakers, 1977-78; Denver, 1978-80 Shaffer, Lee — Syracuse, 1961-63; Philadelphia, 1963-64 Smith, Kenny — Sacramanto, 1987-90; Atlanta, 1989-90; Houston, 1990-96; Denver, 1996-97; Detroit, 1996-97 \*Stackhouse, Jerry — Philadelphia, 1995-98; Detroit, 1998-2002; Washington, 2002-04; Dallas, 2004-present \*Sullivan, Pat — Video Coordinator: Detroit, 2003-2004; Assistant Coach: Detroit, 2004-2005; New Jersey, 2005-08; Detroit, 2008-present \*Wallace, Rasheed — Washington, 1995-96; Portland, 1996-present; Atlanta, 2004; Detroit, 2004-present \*Walsh, Donnie — Assistant Coach: Denver, 1978-81; Indiana,

Walsh, Donnie — Assistant Coach: Derver, 1978-81; Indiana, 1984-86; General Manager: Indiana, 1985-88; President: Indiana, 1988-2003; CEO: 2003-08; President: New York, 2008-present
 Washington, Donald — Denver (ABA), 1974-75; Utah (ABA), 1975-76

Wenstrom, Matt — Boston, 1993-94

\*Williams, Marvin — Atlanta, 2005-present

Williams, Scott — Chicago, 1990-94; Philadelphia, 1994-99; Milwaukee, 1999-2001; Denver, 2001-02; Phoenix, 2002-04; Dallas, 2004; Phoenix, 2004; Cleveland, 2004-present

Williams, Shammond — Atlanta, 1998-99; Seattle, 1999-2002; Boston, 2002-2003; Denver, 2003; New Orleans, 2004, Los Angles Lakers, 2006-07

Wolf, Joe — Los Angeles Clippers, 1987-90; Denver, 1990-92; Boston, 1992-93; Portland, 1992-93; Charlotte, 1994-96; Orlando, 1995-96; Milwaukee, 1996-97; Denver, 1997-98; Charlotte, 1998-99

Wood, Al — Atlanta, 1981-82; San Diego, 1981-83; Seattle, 1983-86; Dallas, 1986-87

Worthy, James - Los Angeles Lakers, 1982-94

\*Wright, Brandan — Golden State Warriors, 2007-present

Wuycik, Dennis — Carolina (ABA), 1972-74; St. Louis (ABA), 1974-75 Yonakor, Rich — San Antonio, 1981-82

Turikker Serre Heusten 1007.09

Zwikker, Serge — Houston, 1997-98



# Robert Crawford

Tar Heel NBA All-Stars (I-r): James Worthy, Michael Jordan and Walter Davis

## **CAROLINA IN THE NBA DRAFT (By round)**

First Round

Lennie Rosenbluth 1957 Pete Brennan, 1958 Lee Shaffer, 1960 Billy Cunningham, 1965 Robert McAdoo, 1972 Bobby Jones, 1974 Mitch Kupchak, 1976 Walter Davis, 1977 Tommy LaGarde, 1977 Phil Ford, 1978 Dudley Bradley, 1979 Mike O'Koren, 1980 Al Wood, 1981 James Worthy, 1982 Michael Jordan, 1984 Sam Perkins, 1984 Brad Daugherty, 1986 Kenny Smith, 1987 Joe Wolf, 1987 J.R. Reid, 1989 Rick Fox, 1991 Pete Chilcutt, 1991 Hubert Davis, 1992 George Lynch, 1993 Eric Montross, 1994 Jerry Stackhouse, 1995 Rasheed Wallace, 1995 Antawn Jamison, 1998 Vince Carter, 1998 Brendan Haywood, 2001 Joseph Forte, 2001 Marvin Williams, 2005 Raymond Felton, 2005 Sean May, 2005 Rashad McCants, 2005 Brandan Wright, 2007

#### Second Round

Joe Quigg, 1958 York Laresse, 1961 Doug Moe, 1961 (ABA) Bill Bunting, 1969 Dennis Wuycik, 1972 Jeff McInnis, 1996 Serge Zwikker, 1997 Shammond Williams, 1998 David Noel, 2006 Reyshawn Terry, 2007

#### Third Round

Bill Chamberlain, 1972 Darrell Elston, 1974 John Kuester, 1977 John Virgil, 1980 Rich Yonaker, 1980 Jimmy Black, 1982 Fourth Round Tommy Kearns, 1958 Bob Lewis, 1967 George Karl, 1973 Geff Crompton, 1978 Jeff Wolf, 1980 Warren Martin, 1986 Steve Hale, 1986 Dave Popson, 1987

#### Fifth Round

Larry Miller, 1968 Lee Dedmon, 1971 Donald Washington, 1975 Ed Stahl, 1975 Pete Budko, 1981 Jimmy Braddock, 1983

### Sixth Round

Jim Hudock, 1962 Bruce Buckley, 1977 Dick Grubar, 1969 Mike Pepper, 1981 Chris Brust, 1982 Matt Doherty, 1984

#### Seventh Round

Doug Moe, 1960 (NBA) Larry Brown, 1963 Charlie Scott, 1970 Steve Previs, 1972 Dave Colescott, 1980 Jeb Barlow, 1982 Buzz Peterson, 1985 Curtis Hunter, 1987

Eighth Round Tom Zaliagiris, 1978

Ninth Round Cecil Exum, 1984

Tenth Round Ken McComb, 1962 John O'Donnell, 1974

#### Eleventh Round

Dick Kepley, 1961 Donnie Walsh, 1962 Mark Mirken, 1967 Rusty Clark, 1969

Thirteenth Round Bob Bennett, 1966

Eighteenth Round Donn Johnston, 1973


School	Number of Players With NBA Rings	Total Number of NBA Rings
North Carolina	13	29
Virginia	3	4
NC State	3	3
Maryland	3	3
Clemson	2	5
Florida State	2	5
Wake Forest	2	6
Duke	2	2
Georgia Tech	1	4
Miami	1	1
Virginia Tech	1	1
Boston College	1	1

ALL-TIME NBA ROSTER

## , **HISTORY** ARO BASKETBAL

NORTH 52 AROLIN

"Big Game" JAMES WORTHY — 1982 Final Four MVP, seven-time NBA All-Star and 1988 **NBA Finals MVP** 









**BEN CARNEVALE led Carolina** to the 1946 Final Four.

"The Kangaroo Kid" BILLY CUNNINGHAM was voted one of the NBA's top 50 players of all-time.

## TAR HEELS IN THE NAISMITH HALL OF FAME

Larry Brown (coach) Ben Carnevale (coach) Billy Cunningham (player/coach) Robert McAdoo (player) Frank McGuire (coach) Dean Smith (coach) Roy Williams (coach) James Worthy (player)



LARRY BROWN — the only head coach to win NCAA and NBA championships.



ACC history at UNC in 1957.

J.D. Lyon Jr.

**ROY WILLIAMS (left)** was inducted into the Naismith Basketball Hall of Fame on Sept. 7, 2007, with fellow Hall of Fam-ers Dean Smith and Larry Brown by his side.

CAROLINA

150 (I) **2008-09** 

## CAROLINABASKETBALLRECORDS

### SEASON RECORDS

#### MOST POINTS SCORED

3,454 in 2007-08	
3,331 in 1988-89	
3,285 in 1986-87	
3,272 in 1992-93	
3,258 in 2006-07	

#### HIGHEST SCORING AVERAGE PER GAME

91.3 in 1986-87 (3,285 points in 36 games)	
90.0 in 1988-89 (3,331 points in 37 games)	
89.1 in 1971-72 (2,762 points in 31 games)	
88.9 in 1968-69 (2,844 points in 32 games)	
88.9 in 1969-70 (2,399 points in 27 games)	

#### HIGHEST AVERAGE SCORING MARGIN

17.8	points	in 19	992-93	(86.	1-68.3)			
17.7	points	in 19	971-72	(89.	1-71.4)			
17.7	points	in 20	004-05	(88.	0-70.3)			
17.6	points	in 19	985-86	(86.	6-69.0)			
17.5	points	in 19	944-45	(53.	0-35.5)	1		

#### **MOST POINTS ALLOWED**

2,949 in 1988-89
2,828 in 2007-08
2,695 in 1986-87
2,650 in 1989-90
2,608 in 2006-07

#### HIGHEST SCORING AVERAGE PER GAME ALLOWED

79.7 in 1988-89 (2,949 points in 37 games)	
78.9 in 2001-02 (2,208 points in 28 games)	
78.8 in 1969-70 (2,128 points in 27 games)	
78.0 in 1974-75 (2,417 points in 31 games)	
77.9 in 1989-90 (2,650 points in 34 games)	

#### **MOST FIELD GOALS MADE**

1,250 in 2007-08
1,238 in 1986-87
1,228 in 1988-89
1,219 in 1992-93
1,197 in 1985-86

#### MOST FIELD GOALS ATTEMPTED

2,564 in 2007-08
2,407 in 1992-93
2,379 in 2006-07
2,328 in 1988-89
2,304 in 1986-87

#### HIGHEST FIELD GOAL PERCENTAGE

.559 in 1985-86 (1,197 of 2,140) (ACC Record) .543 in 1983-84 (966 of 1,779) .540 in 1984-85 (1,039 of 1,925)



David Noel and the 2004-05 team are among nine 30-win teams in UNC history.

#### .537 in 1976-77 (1,054 of 1,961) .537 in 1986-87 (1,238 of 2,304)

#### MOST FREE THROWS MADE

817 in 1956-57	
738 in 2007-08	
724 in 2004-05	
700 in 1971-72	
689 in 1988-89	

#### **MOST FREE THROWS ATTEMPTED**

1,167 in 1956-57	(ACC Record)
1,108 in 1993-94	
998 in 2004-05	
975 in 2007-08	
950 in 1988-89	

#### HIGHEST FREE THROW PERCENTAGE

.783 in 1983-84 (551 of 704)	
.761 in 1984-85 (569 of 748)	
.758 in 1959-60 (542 of 715)	
.757 in 2007-08 (738 of 975)	
.751 in 1975-76 (537 of 715)	

#### MOST THREE-POINT FIELD GOALS MADE

290 in 2002-03	
277 in 2004-05	
266 in 1994-95	
235 in 1995-96	
216 in 2007-08	

#### MOST THREE-POINT FIELD GOALS ATTEMPTED

822 in 2002-03	
687 in 2004-05	
648 in 1994-95	
606 in 2001-02	
600 in 2006-07	

## HIGHEST THREE-POINT

FIELD GOAL PERCENTAGE	
.437 in 1982-83 (132 of 302)	
.436 in 1986-87 (213 of 488)	
.430 in 1987-88 (169 of 393)	
.410 in 1994-95 (266 of 648)	
.403 in 2004-05 (277 of 687)	

#### MOST REBOUNDS

1,695 in 2007-08	
1,561 in 1992-93	
1,551 in 2006-07	
1,531 in 1993-94	
1,512 in 1997-98	

#### HIGHEST REBOUNDING AVERAGE PER GAME

49.9 in 1960-61 (1,148 rebounds in 23 games)
48.8 in 1963-64 (1,171 rebounds in 24 games)
48.1 in 1955-56 (1,106 rebounds in 23 games)
47.2 in 1967-68 (1,511 rebounds in 32 games)
47.0 in 1966-67 (1,505 rebounds in 32 games)

#### **MOST ASSISTS**

855 in 1972-73	(ACC Record)
800 in 1985-86	
788 in 1988-89	
782 in 1986-87	
706 in 2004-05	

#### HIGHEST ASSIST AVERAGE PER GAME

25.9 in 1972-73 (855 assists in 33 games) (ACC Record)

## MOST BLOCKED SHOTS

219 11 1993-94
188 in 1997-98
184 in 2000-01
178 in 1999-2000
177 in 1994-95



Joe Wolf and the 1986-87 squad scored a UNC-record 91.3 points per game.

#### MOST STEALS

362 in 2004-05	
357 in 1992-93	
356 in 1976-77	
319 in 1986-87	
318 in 2007-08	

#### MOST PERSONAL FOULS

699 in 1974-75	
684 in 1976-77	

#### MOST GAMES PLAYED

39 in 2007-08 (36-3)	
38 in 1992-93 (34-4)	
38 in 1997-98 (34-4)	
38 in 2006-07 (31-8)	
37 in 1980-81 (29-8)	
37 in 1988-89 (29-8)	
37 in 2004-05 (33-4)	

#### MOST WINS (30 or more)

36 in 2007-08 (36-3)
34 in 1992-93 (34-4)
34 in 1997-98 (34-4)
33 in 2004-05 (33-4)
32 in 1956-57 (32-0)
32 in 1981-82 (32-2)
32 in 1986-87 (32-4)
31 in 2006-07 (31-7)
30 in 1945-46 (30-5)

#### MOST WINS WITHOUT A LOSS (1 Season) 32 in 1956-57

(Ties NCAA Record with Indiana, 1975-76)

#### MOST CONSECUTIVE WINS (20 or more)

37 (All 32 games in 1956-57 and first five games in 1957-58) (ACC Record)

1957-56) (ACC Recold)	
34 (1923-25)	
21 (1983-84)	
21 (1985-86)	
20 (1967-68)	

MOST LOSSES	ari
20 in 2001-02 (8-20)	166
16 in 2002-03 (19-16)	1 Bi
15 in 1950-51 (12-15)	18.
15 in 1951-52 (12-15)	19
14 in 1999-00 (22-14)	7

TEAM RECORDS

# RECORDSCAR



Eric Montross and Carolina grabbed a school-record 32 offensive rebounds against Pittsburgh on Dec. 20, 1993.

## SINGLE-GAME RECORDS

#### **MOST POINTS SCORED**

129 vs. VMI, Dec. 17, 1994 (129-89) 129 vs. Manhattan, Dec. 27, 1985 (129-45) 128 vs. Dartmouth, Dec. 5, 1972 (128-86) 127 vs. Richmond, Dec. 8, 1965 (127-76) 127 vs. Rice, Dec. 2, 1971 (127-69)

MOST POINTS SCORED IN A HALF

77 vs. VMI, Dec. 17, 1994 (1st half: 77-42)

### LARGEST HALFTIME LEAD

47 vs. Florida Atlantic, Dec. 19, 2006 (65-18)

#### LARGEST MARGIN OF VICTORY

- 84 vs. Manhattan, Dec. 27, 1985 (129-45) (ACC Record)
- 69 vs. Davidson, Feb. 7, 1945 (89-20)
- 68 vs. The Citadel, Feb. 18, 1991 (118-50)
- 65 vs. Florida Southern, Dec. 1, 1969 (112-47)
- 63 vs. Greensboro YMCA, Jan. 10, 1930 (88-25)

#### **MOST POINTS SCORED IN A LOSS**

#### LARGEST MARGIN OF DEFEAT

43 vs. Lynchburg Elks, Feb. 20, 1915 (20-63) 42 vs. Kentucky, Jan. 9, 1950 (44-86) 40 vs. NC State, Feb. 19, 1949 (39-79) 40 vs. Maryland, Feb. 22, 2003 (56-96) 39 vs. NC State, Feb. 3, 1948 (42-81)

#### MOST POINTS SCORED BY AN OPPONENT

119 by Wake Forest, Dec. 20, 2003 (119-114 3OT) 112 by Maryland, Jan. 9, 2002 (79-112) 110 by Kentucky, Dec. 27, 1989 (121-110) 110 by Florida State, Feb. 27, 1992 (96-110) 107 by Indiana, Dec. 12, 1964 (81-107) 107 by Wake Forest, Jan. 6, 1965 (85-107)

#### **FEWEST POINTS SCORED**

8 vs. NC State, Feb. 18, 1926 (8-17) 13 vs. Roanoke, Feb. 9, 1916 (13-45) 14 vs. Virginia Tech, Feb. 19, 1919 (14-37) 14 vs. Duke, Feb. 1, 1930 (14-36) 15 on several occasions

#### FEWEST POINTS SCORED **BY AN OPPONENT**

- 5 by Elon, Jan. 9, 1912 (36-5) 5 by Durham YMCA, Dec. 1, 1927 (40-5)
- 5 by Hampden-Sydney, Jan. 15, 1927 (64-5)
- 6 by Florida, Feb. 13, 1926
- (42-6) 7 by Davidson, Feb. 22, 1929
- (45-7)

#### **MOST POINTS, BOTH TEAMS**

- 233 vs. Wake Forest, Dec. 20, 2003 (114-119, 3OT)
- 231 vs. Kentucky, Dec. 27,
- 1989 (121-110) 220 vs. Loyola Marymount, Mar.
- 19, 1988 (123-97) 219 vs. Tulane, Feb. 14, 1976
- (113-106) 214 vs. Dartmouth, Dec. 5, 1972
- (128-96) 211 vs. Tulane, Dec. 23, 1977 (108-103)
- 211 vs. Iowa State, Dec. 1, 1990 (118-93)

#### **FEWEST POINTS, BOTH TEAMS**

24 vs. Elon, Jan. 11, 1915 (15-9) 25 vs. NC State, Feb. 18, 1926 (8-17) 29 vs. Davidson, Feb. 24, 1930 (19-10) 32 vs. Durham YMCA, Dec. 15, 1915 (18-14) 32 vs. NC State, Feb. 12, 1927 (19-13)

MOST FIELD GOALS MADE 57 vs. Manhattan, Dec. 27, 1985 (57 of 78)

#### **MOST FIELD GOAL ATTEMPTS** 100 vs. Virginia, Feb. 6, 1968

HIGHEST FIELD GOAL PERCENTAGE .790 vs. Loyola Marymount, March 19, 1988 (49 of 62 attempts)

#### HIGHEST FIELD GOAL PERCENTAGE IN A HALF

.941 vs. Virginia, Jan. 7, 1978 (16 of 17, 2nd half) (NCAA Record)

#### **MOST FREE THROWS MADE** 43 vs. NC State, Jan. 15, 1957

**MOST FREE THROW ATTEMPTS** 

59 vs. Clemson, Jan. 14, 1959 59 vs. Clemson, Jan. 28, 1998

HIGHEST FREE THROW PERCENTAGE 1.000 (last time: 12 of 12 at Georgia Tech, Jan. 29,

## 2000)

**MOST THREE-POINT FIELD GOALS MADE** 17 vs. Florida State, Jan. 25, 1995 (17 of 25) 16 vs. N.C. A & T, Dec. 27, 2001 (16 of 33) 14 vs. Clemson, March 11, 1983 (14 of 24) 14 vs. NC State, Feb. 6, 1991 (14 of 25) 14 vs. VMI, Dec. 17, 1994 (14 of 28) 14 vs. Florida State, Feb. 24, 1996 (14 of 31) 14 vs. Georgia Tech, Feb. 2, 2002 (14 of 31) 14 vs. Virginia, Jan. 29, 2005 (14 of 23)

#### **MOST THREE-POINT FIELD GOAL ATTEMPTS**

35 vs. Davidson, Jan. 8, 2003 (13 of 35) 34 vs. Hampton, Nov. 16, 2001 (6 of 34) 34 vs. Wake Forest, Feb. 2, 2003 (10 of 34) 34 vs. Clemson, Feb. 15, 2003 (12 of 34) 33 vs. N.C. A & T, Dec. 27, 2001 (16 of 33)

#### HIGHEST THREE-POINT FIELD GOAL PERCENTAGE

.889 vs. Stetson, Dec. 3, 1986 (8 of 9) .875 vs. Texas, Dec. 5, 1992 (7 of 8) .857 vs. Virginia, Jan. 14, 1987 (6 of 7) .833 vs. NC State, Jan. 5, 1994 (5 of 6) .750 vs. Georgia Tech, Mar. 10, 1989 (6 of 8) .750 vs. Florida State, Jan. 24, 1996 (6 of 8)

#### MOST REBOUNDS

73 vs. Tulane, Dec. 10, 1964

#### **MOST OFFENSIVE REBOUNDS**

32 vs. Pittsburgh, Dec. 20, 1993

**MOST DEFENSIVE REBOUNDS** 

47 vs. Loyola Marymount, Mar. 19, 1988

#### **MOST ASSISTS**

41 vs. Manhattan, Dec. 27, 1985 (Tied NCAA Record)

#### MOST BLOCKED SHOTS

18 vs. Stanford, Dec. 20, 1985 (ACC Record)
15 at Duke, March 8, 2008
14 vs. NC State, Jan. 4, 1994

14 vs. Virginia, Feb. 19, 1994 13 vs. Maryland, Jan. 9, 1991

#### **MOST TURNOVERS**

34 vs. NC State, Feb. 15, 1966


**FEWEST TURNOVERS** 2 vs. Fairfield, March 13, 1997

MOST TURNOVERS BY AN OPPONENT 40 by Tulane, Feb. 14, 1976

**MOST PERSONAL FOULS** 38 vs. NC State, Jan. 19, 1954

#### MOST OVERTIMES

4 vs. Tulane, Feb. 14, 1976 (113-106)
3 vs. Michigan State, Mar. 22, 1957 (74-70)
3 vs. Kansas, Mar. 23, 1957 (54-53)
3 vs. Duke, Mar. 2, 1968 (86-87)
3 vs. Tulane, Nov. 30, 1982 (70-68)
3 vs. Wake Forest, Dec. 20, 2003 (114-119)



**Rashad McCants makes one of UNC's** 14 three-pointers vs. Virginia on Jan. 29, 2005.



## RECORDS

#### SINGLE-GAME **MOST POINTS SCORED (40 or more)** 49 Bob Lewis vs. Florida State, Dec. 16, 1965 Billy Cunningham vs. Tulane, Dec. 10, 1964 48 47 Lennie Rosenbluth vs. Furman, Dec. 3, 1956 45 George Glamack vs. Clemson, Feb. 10, 1941 <u>45</u> Lennie Rosenbluth at Clemson, Jan. 14, 1956 <u>45</u> Lennie Rosenbluth vs. William & Mary, Feb. 7, 1956 <u>45</u> Lennie Rosenbluth vs. Clemson, March 7, 1957, in Raleigh 43 Bob Lewis vs. Richmond, Dec. 8, 1965 43 Charles Scott vs. Wake Forest, Jan. 17, 1970 42 Shammond Williams at Georgia Tech, Feb. 8, 1998 41 Charles Scott vs. Virginia, March 5, 1970, in Charlotte 41 Kenny Smith at Clemson, Jan. 28, 1987 Lennie Rosenbluth at Duke, March 1, 1957 40 40 Billy Cunningham vs. Maryland, Jan. 13, 1964 40 Charles Scott vs. Duke, March 8, 1969, in Charlotte 40 Tyler Hansbrough vs. Georgia Tech, Feb. 15, 2006 **MOST POINTS SCORED — ACC REGULAR-SEASON** Lennie Rosenbluth at Clemson, Jan. 14, 1956 45 **MOST POINTS SCORED — ACC TOURNAMENT** Lennie Rosenbluth vs. Clemson, quarterfinal, March 7, 1957, in Raleigh 45 (ACC Record) **MOST POINTS SCORED — ACC CHAMPIONSHIP GAME** 40 Charles Scott vs. Duke, March 8, 1969, in Charlotte (ACC Record) **MOST POINTS SCORED - NCAA TOURNAMENT** Lennie Rosenbluth vs. Canisius, March 15, 1957, East Regional 39 semifinal in Philadelphia <u>39</u> Al Wood vs. Virginia, March 28, 1981, NCAA semifinal in Philadelphia **MOST POINTS SCORED — NCAA CHAMPIONSHIP GAME** James Worthy vs. Georgetown, March 29, 1982, in New Orleans 28 **MOST POINTS SCORED — SMITH CENTER GAME** Tyler Hansbrough vs. Georgia Tech, Feb. 15, 2006 40 **MOST POINTS SCORED - BY A FRESHMAN** Tyler Hansbrough vs. Georgia Tech, Feb. 15, 2006 40 <u>31</u> Walter Davis vs. Duke, March 2, 1974 31 Mike O'Koren vs. UNLV, March 26, 1977, NCAA Final Four in Atlanta <u>31</u> J.R. Reid vs. NC State, Jan. 18, 1987 31 J.R. Reid vs. Notre Dame, NCAA East Regional semifinal in East Rutherford, N.J 31 Antawn Jamison at Maryland, Jan. 6, 1996

SEASON

	MOST POINTS SCORED (600 or more)		
895	Lennie Rosenbluth, 1956-57		
882	Tyler Hansbrough, 2007-08		
822	Antawn Jamison, 1997-98		
740	Bob Lewis, 1965-66		
731	Charles Scott, 1969-70		
721	Michael Jordan, 1982-83		
717	Larry Miller, 1967-68		
714	Charles Scott, 1968-69		
707	Hubert Davis, 1991-92		
700	Larry Miller, 1966-67		
699	Tyler Hansbrough, 2006-07		
690	Joseph Forte, 2000-01		
687	Brad Daugherty, 1985-86		
669	Al Wood, 1980-81		
668	Antawn Jamison, 1996-97		
<u>652</u>	Jerry Stackhouse, 1994-95		
647	Sean May, 2004-05		
647	Wayne Ellington, 2007-08		
<u>637</u>	Shammond Williams, 1997-98		
625	Phil Ford, 1977-78		
623	Brad Daugherty, 1984-85		
623	Billy Cunningham, 1963-64		
617	Phil Ford, 1976-77		
614	Lennie Rosenbluth, 1955-56		
609	Billy Cunningham, 1964-65		
607	Michael Jordan, 1983-84		
604	Robert McAdoo, 1971-72		
600	Joseph Forte, 1999-00		
600	Eric Montross, 1992-93		

#### **HIGHEST SCORING AVERAGE (20.0 points or more per game)**

28.0	Lennie Rosenbluth, 1956-57
27.4	Bob Lewis, 1965-66
27.1	Charles Scott, 1969-70
26.7	Lennie Rosenbluth, 1955-56
26.0	Billy Cunningham, 1963-64
25.5	Lennie Rosenbluth, 1954-55
25.4	Billy Cunningham, 1964-65
23.1	York Larese, 1960-61
22.7	Billy Cunningham, 1962-63
22.6	Tyler Hansbrough, 2007-08
22.4	Larry Miller, 1967-68
22.3	Charles Scott, 1968-69
22.2	Antawn Jamison, 1997-98
21.9	Larry Miller, 1966-67
21.4	Hubert Davis, 1991-92
21.3	Pete Brennan, 1957-58
21.0	Bob Lewis, 1964-65
20.9	Joseph Forte, 2000-01
20.9	Larry Miller, 1965-66
20.8	Phil Ford, 1977-78
20.4	Doug Moe, 1960-61
20.2	Brad Daugherty, 1985-86
20.0	Michael Jordan, 1982-83
20.0	Rashad McCants, 2003-04



Larry Miller, 1965-68 Billy Cunningham, 1962-65

#### OST POINTS IN A SEASON (by class)

Senior	895 by Lennie Rosenbluth, 1956-57
Junior	882 by Tyler Hansbrough, 2007-08
Sophomore	721 by Michael Jordan, 1982-83
Freshman	600 by Joseph Forte, 1999-00

#### HIGHEST SCORING AVERAGE IN A SEASON (by class)

Senior	28.0 by Lennie Rosenbluth, 1956-57
Junior	27.4 by Bob Lewis, 1965-66
Sophomore	25.5 by Lennie Rosenbluth, 1954-55
Freshman	18.9 by Tyler Hansbrough, 2005-06

#### MOST POINTS BY TWO PLAYERS (same season)

1,529	Tyler Hansbrough (882) and Wayne Ellington (647), 2007-08
1,459	Antawn Jamison (822) and Shammond Williams (637), 1997-98
1,414	Antawn Jamison (822) and Vince Carter (592), 1997-98
1,366	Lennie Rosenbluth (895) and Pete Brennan (471), 1956-57
1,314	Michael Jordan (721) and Sam Perkins (593), 1982-83

#### MOST POINTS BY THREE PLAYERS (same season)

2,051	Antawn Jamison (822), Shammond Williams (637) and Vince Carter (592), 1997-98
1,976	Tyler Hansbrough (882), Wayne Ellington (647) and Danny Green (447), 2007-08
1,777	Lennie Rosenbluth (895), Pete Brennan (471) and Tommy Kearns (411 1956-57
1,768	Larry Miller (717), Charles Scott (562) and Rusty Clark (489), 1967-68
1 744	Jerry Stackhouse (652) Rasheed Wallace (566) and Donald Williams

(526), 1994-95

## **HIGHEST SCORING AVERAGE BY TWO PLAYERS (same season)**

48.3	Bob Lewis (27.4) and Larry Miller (20.9), 1965-66	
46.4	Billy Cunningham (25.4) and Bob Lewis (21.0), 1964-65	
43.5	York Larese (23.1) and Doug Moe (20.4), 1960-61	
42.7	Lennie Rosenbluth (28.0) and Pete Brennan (14.7), 1956-57	

Charles Scott (27.1) and Dennis Wuycik (14.0), 1969-70 41 1

#### HIGHEST SCODING AVEDAGE BY THREE DI AVERS (20

111011	LOT SCORING AVERAGE DT TITREE FEATERS (Same Season)
58.1	Bob Lewis (27.4), Larry Miller (20.9) and Tom Gauntlett (9.8), 1965-66
55.8	Larry Miller (22.4), Charles Scott (17.6) and Rusty Clark (15.8), 1967-68
55.5	Lennie Rosenbluth (28.0), Pete Brennan (14.7) and Tommy Kearns
	(12.8), 1956-57
55.1	Billy Cunningham (25.4), Bob Lewis (21.0) and Ray Respess (8.7),
	1064 65

55.1 York Larese (23.1), Doug Moe (20.4) and Jim Hudock (11.6), 1960-61

## SIX PLAYERS IN DOUBLE FIGURES (same season)

1988-89 J.R. Reid (15.9), Kevin Madden (14.6), Steve Bucknall (13.1), Jeff Lebo (12.2), Rick Fox (11.5) and Scott Williams (11.4)

## FIVE PLAYERS IN DOUBLE FIGURES (same season) 2004-05 Sean May (17.5), Rashad McCants (16.0), Jawad Williams (13.1), Raymond Felton (12.9) and Marvin Williams (11.3) 1994-95 Jerry Stackhouse (19.2), Rasheed Wallace (16.6), Donald Williams (15.5), Jeff McInnis (12.4) and Dante Calabria (10.5)

1986-87 Kenny Smith (16.9), Joe Wolf (15.2), J.R. Reid (14.7), Jeff Lebo (13.5) and Dave Popson (10.0) 1971-72 Robert McAdoo (19.5), Dennis Wuycik (18.0), George Karl (11.0), Bill



TarHeelBI

## **RECORDS**CAROLINABASKETBALL

Chamberlain (10.9) and Bobby Jones (10.2) 1958-59 York Larese (15.1), Lee Shaffer (13.2), Doug Moe (12.6), Harvey Salz (11.9) and Dick Kepley (10.6)

### CAREER

<b>D</b> 1.	MOST POINTS SCORED (1,000 points	
Rk. ₁	Name (Years Played)	Total Points
<u>1.</u> 2.	Phil Ford (1974-78) Tyler Hansbrough (2005-active)	<u>2,290</u> <b>2,168</b>
<u>z.</u> 3.	Sam Perkins (1980-84)	2,145
<u>3.</u> 4.	Lennie Rosenbluth (1954-57)	2,045
<del>1.</del> 5.	Al Wood (1977-81)	2,040
6.	Charles Scott (1967-70)	2,007
7.	Larry Miller (1965-68)	1,982
8.	Antawn Jamison (1995-98)	1,974
9.	Brad Daugherty (1982-86)	1,912
10.	Walter Davis (1973-77)	1,863
<u>11.</u>	Bobby Lewis (1964-67)	1,836
<u>12.</u>	Michael Jordan (1981-84)	1,788
<u>13.</u>	Mike O'Koren (1976-80)	1,765
14.	George Lynch (1989-93)	1,747
<u>15.</u>	Rashad McCants (2002-05)	1,721
16.	Billy Cunningham (1962-65)	1,709
<u>17.</u> 18.	Rick Fox (1987-91)	<u> </u>
<u>10.</u> 19.	Kenny Smith (1983-87) Eric Montross (1990-94)	1,627
20.	Jawad Williams (2001-05)	1,626
<u>20.</u> 21.	Hubert Davis (1988-92)	1,615
22.	Mitch Kupchak (1972-76)	1,611
23.	Jeff Lebo (1985-89)	1,567
24.	J.R. Reid (1986-89)	1,552
25.	Scott Williams (1986-90)	1,508
26.	Donald Williams (1991-95)	1,492
27.	Dennis Wuycik (1969-72)	1,469
<u>28.</u>	Jason Capel (1998-2002)	1,447
<u>29.</u>	Shammond Williams (1994-98)	1,445
<u>30.</u>	Brendan Haywood (1998-2001)	1,411
<u>31.</u>	Kris Lang (1998-2002)	1,392
32.	Rusty Clark (1966-69)	1,339
33.	Pete Brennan (1955-58)	1,332
34.	Al Lifson (1952-55)	1,322
<u>35.</u> 36.	Kevin Madden (1985-90) George Karl (1970-73)	<u> </u>
<u>30.</u> 37.	Joseph Forte (1999-01)	1,293
<u>38</u> .	York Larese (1958-61)	1,287
<u>39</u> .	Vince Carter (1995-98)	1,267
<u>40.</u>	Bobby Jones (1971-74)	1,264
41.	Ed Cota (1996-2000)	1,261
42.	Raymond Felton (2002-05)	1,260
43.	Ademola Okulaja (1995-99)	1,254
44.	Joe Wolf (1983-87)	1,231
45.	James Worthy (1979-82)	1,219
46.	Sean May (2002-05)	1,213
47.	Jerry Vayda (1952-56)	1,187
48.	Matt Doherty (1980-84)	1,165
<u>49.</u>	Pete Chilcutt (1987-91)	1,150
<u>50.</u>	Jeff McInnis (1993-96)	1,128
<u>51.</u>	Brian Reese (1990-94)	1,113
<u>52.</u> 53.	Dante Calabria (1992-96)	1,098
<u>53.</u> 54.	Wayne Ellington (2006-active)	<u>1,092</u>
<u>54.</u> 55.	Jerry Stackhouse (1993-95) Bill Bunting (1966-69)	<u> </u>
<u>55.</u> 56.	Lee Shaffer (1957-60)	1,053
<u>50.</u> 57.	Lee Dedmon (1968-71)	1,033
<u>57.</u> 58.	John "Hook" Dillon (1944-48)	1,013
<u>59</u> .	Vince Grimaldi (1950-53)	1,018
60.	Tommy LaGarde (1973-77)	1,007

#### HIGHEST SCORING AVERAGE (20.0 points per game or more)

20.9	Lennie Rosenbluur, 1954-57
24.8	Billy Cunningham, 1962-65
22.1	Bobby Lewis, 1964-67
22.1	Charles Scott, 1967-70
21.8	Larry Miller, 1965-68

#### MOST GAMES SCORING IN DOUBLE FIGURES (in a season)

Tyler Hansbr	ough, 2007-08
Eric Montross	, 1992-93
Antawn Jamis	on, 1997-98

#### **MISCELLANEOUS**

 MOST GAMES SCORING IN DOUBLE FIGURES (in a career)

 118
 Sam Perkins, 1980-84

#### MOST CONSECUTIVE GAMES SCORING IN DOUBLE FIGURES

64	Larry Miller (all 32 games in both 1966-67 and 1967-68)	
52	Charles Scott (last 10 games in 1967-68, all 32 games in 1968-69 and	
	first 10 games in 1969-70)	
	MOST POINTS IN A SEASON BY A FRESHMAN	
600	Joseph Forte, 1999-2000	
594	Rashad McCants, 2002-03	
587	Tyler Hansbrough, 2005-06	
550	Sam Perkins, 1980-81	
545	Brandan Wright, 2006-07	

#### HIGHEST SCORING AVERAGE AS A FRESHMAN

	HIGHEST SCORING AVERAGE AS A FRESHMAN
18.9	Tyler Hansbrough, 2005-06
17.0	Rashad McCants, 2002-03
16.7	Joseph Forte, 1999-2000
16.4	Phil Ford, 1974-75
15.1	Antawn Jamison, 1995-96

#### **MOST POINTS IN FIRST GAME AS A FRESHMAN**

28 Rashad McCants vs. Penn State in Preseason NIT, Nov. 18, 2002, in Chapel Hill

MOST DOUBLE-FIGURE GAMES TO START A FRESHMAN SEASON 20 Rashad McCants, 2002-03

#### **DOUBLE-DOUBLES**

#### MOST TIMES SCORING AND REBOUNDING

IN DOUBLE FIGURES (same game)		
Season	22	Billy Cunningham, 1963–64
Career	60	Billy Cunningham, 1962–65
Consecutive	40	Billy Cunningham, 1963-65

#### AVERAGED A DOUBLE-DOUBLE (in the same season)

AVERAGED A DOUBLE-DOUBLE (In the same season)		
22.6 points & 10.2 rebounds, 2007-08		
17.5 points & 10.7 rebounds, 2004-05		
22.2 points & 10.5 rebounds, 1997-98		
17.6 points & 11.3 rebounds, 1975-76		
18.5 points & 10.8 rebounds, 1974-75		
15.0 points & 10.5 rebounds, 1972-73		
19.5 points & 10.1 rebounds, 1971-72		
15.8 points & 11.0 rebounds, 1967-68		
13.9 points & 10.3 rebounds, 1966-67		
20.9 points & 10.3 rebounds, 1965-66		
25.4 points & 14.3 rebounds, 1964-65		
26.0 points & 15.8 rebounds, 1963-64		
22.7 points & 16.1 rebounds, 1962-63		
14.9 points & 10.1 rebounds, 1961-62		
20.4 points & 14.0 rebounds, 1960-61		
18.2 points & 11.2 rebounds, 1959-60		
16.8 points & 11.3 rebounds, 1959-60		
21.3 points & 11.7 rebounds, 1957-58		
14.7 points & 10.4 rebounds, 1956-57		
26.7 points & 11.5 rebounds, 1955-56		
25.5 points & 11.7 rebounds, 1954-55		

#### AVERAGED A DOUBLE-DOUBLE (in a career)

Sean May	15.8 points & 10.0 rebounds, 2002-05
Robert McAdoo	19.5 points & 10.1 rebounds, 1971-72
Rusty Clark	14.7 points & 10.2 rebounds, 1966-69
Billy Cunningham	24.8 points & 15.4 rebounds, 1962-65
Doug Moe	16.5 points & 10.6 rebounds, 1958-61
Pete Brennan	16.4 points & 10.5 rebounds, 1955-58
Lennie Rosenbluth	26.9 points & 10.4 rebounds, 1954-57

TarHeelBlue.com>

26

<u>39</u> 36 36



## FIELD GOALS MADE

#### MOST FIELD GOALS MADE — GAME

21Billy Cunningham vs. Tulane, Dec. 10, 196420Lennie Rosenbluth vs. Furman, Dec. 4, 1956

#### MOST FIELD GOALS MADE — ACC TOURNAMENT

19 Lennie Rosenbluth vs. Clemson, quarterfinal, March 7, 1957, in Raleigh (ACC Record)

#### MOST FIELD GOALS MADE — NCAA TOURNAMENT

16 Charles Scott vs. Drake, NCAA 3rd place, March 22, 1969, in Louisville, Ky.

## MOST FIELD GOALS MADESMITH CENTER GAME16Antawn Jamison vs. Maryland, Feb. 14, 1998

#### MOST FIELD GOALS MADE — SEASON

316	Antawn Jamison, 1997-98
305	Lennie Rosenbluth, 1956-57
290	Charles Scott, 1968-69
289	Tyler Hansbrough, 2007-08
284	Brad Daugherty, 1985-86
282	Michael Jordan, 1982-83
281	Charles Scott, 1969-70
278	Larry Miller, 1966-67
274	Al Wood, 1980-81
270	Antawn Jamison, 1996-97

#### MOST FIELD GOALS MADE — CAREER

865	Phil Ford, 1974-78
825	Al Wood, 1977-81
805	Charles Scott, 1967-70
787	Antawn Jamison, 1995-98
786	Sam Perkins, 1980-84
765	Larry Miller, 1965-68
760	Brad Daugherty, 1982-86
754	Walter Davis, 1973-77
721	Lennie Rosenbluth, 1954-57
720	Michael Jordan, 1981-84
716	Tyler Hansbrough, 2005-present

#### MOST CONSECUTIVE FIELD GOALS MADE

16 Brad Daugherty (first 16 attempts in 1985–86 vs. UCLA and Iona)

#### **MOST CONSECUTIVE FIELD GOALS MADE - GAME**

- 13 Brad Daugherty vs. UCLA, Nov. 24, 1985
- 12 Scott Williams vs. Virginia, Jan. 13, 1990

#### FIELD GOALS ATTEMPTED

#### **MOST FIELD GOALS ATTEMPTED — SEASON**

631	Lennie Rosenbluth, 1956-57
611	Charles Scott, 1969-70
577	Charles Scott, 1968-69
558	Joseph Forte, 2000-01
553	Larry Miller, 1966-67
546	Antawn Jamison, 1997-98
545	Larry Miller, 1967-68
535	Tyler Hansbrough, 2007-08
527	Michael Jordan, 1982-83
526	Billy Cunningham, 1963-64

#### **MOST FIELD GOALS ATTEMPTED — CAREER**

1,678	Charles Scott, 1967-70
1,640	Phil Ford, 1974-78
1,571	Lennie Rosenbluth, 1954-57
1,498	Larry Miller, 1965-68
1,474	Al Wood, 1977-81
1,420	Walter Davis, 1973-77
1,387	Billy Cunningham, 1962-65
1,369	George Lynch, 1989-93
1,364	Antawn Jamison, 1995-98
1,364	Sam Perkins, 1980-84



Two-time ACC Player of the Year Larry Miller made the sixth-most field goals in Carolina history.

#### FIELD GOAL PERCENTAGE

#### HIGHEST FIELD GOAL PERCENTAGE — GAME (min. 10 made)

\*1.000 Brad Daugherty vs. UCLA, Nov. 24, 1985 (13 of 13) 1.000 Scott Williams vs. Virginia, Jan. 13, 1990 (12 of 12) 1.000 Jeff McInnis vs. Cincinnati, Dec. 3, 1994, in Charlotte (10 of 10) (\*ACC Record, Most FGs Made in a Perfect Game)

HIGHEST	FIELD	GOAL	PERCENTAGE —	SEASON

69.7	Brendan Haywood, 1999-2000 (191 of 274)
66.8	Bobby Jones, 1971-72 (127 of 190)
65.4	Rasheed Wallace, 1994-95 (238 of 364)
64.8	Brad Daugherty, 1985-86 (284 of 438)
64.8	Brendan Haywood, 1998-99 (160 of 247)
64.6	Brandan Wright, 2006-07 (228 of 353)
64.3	Mike O'Koren, 1977-78 (173 of 269)
62.6	Sam Perkins, 1980-81 (199 of 318)
62.5	Brad Daugherty, 1984-85 (238 of 381)
62.4	Antawn Jamison, 1995-96 (201 of 322)
61.5	Eric Montross, 1992-93 (222 of 361)

#### HIGHEST FIELD GOAL PERCENTAGE — CAREER (min. 100 made and two seasons played)

(initial roo induce and two seasons played)					
Rk.	Name (Years Played)	Made	Att.	Pct.	
1.	Brendan Haywood (1997-01)	541	849	63.7	
2.	Rasheed Wallace (1993-95)	377	594	63.5	(ACC record)
3.	Brad Daugherty (1982-86)	760	1,226	62.0	
4.	Bobby Jones (1971-74)	522	859	60.8	
5.	J.R. Reid (1986-89)	584	972	60.1	
6.	Warren Martin (1981-86)	256	431	59.4	
7.	Dennis Wuycik (1969-72)	519	880	59.0	
8.	Mitch Kupchak (1972-76)	651	1,110	58.9	
9.	Eric Montross (1990-94)	626	1,070	58.5	
10.	Tommy LaGarde (1973-77)	367	630	58.3	
11.	Kevin Madden (1985-90)	519	893	58.1	
12.	Antawn Jamison (1995-98)	787	1,364	57.7	
13.	Sam Perkins (1980-84)	786	1,364	57.6	
14.	Mike O'Koren (1976-80)	643	1,124	57.2	
15.	Dave Chadwick (1968-71)	179	315	56.8	
16.	Curtis Hunter (1982-87)	201	357	56.3	
17.	Al Wood (1977-81)	825	1,474	56.0	
18.	John Virgil (1976-80)	233	419	55.6	
19.	Scott Williams (1986-90)	595	1,080	55.1	
20.	Joe Wolf (1983-87)	511	928	55.1	
21.	Vince Carter (1995-98)	481	880	54.7	
22.	Charlie Shaffer (1961-64)	221	406	54.4	
23.	Tyler Hansbrough (2005-)	716	1,318	54.3	
24.	James Worthy (1979-82)	485	896	54.1	
25.	Bill Chamberlain (1969-72)	389	720	54.0	

Constant TartleelBlue.com>

# RECORDS

## THREE-POINT FIELD GOALS MADE

### MOST THREE-POINTERS - GAME

Hubert Davis at Florida State, Feb. 27, 1992
Dante Calabria vs. Florida State, Jan. 25, 1995
Jeff McInnis at Clemson, Feb. 14, 1996
Shammond Williams at Georgia Tech, Feb. 8, 1998
Raymond Felton at NC State, Jan. 26, 2003
Rashad McCants vs. Clemson, March 2, 2004
Jeff Lebo at Richmond, Nov. 28, 1987
Hubert Davis vs. Florida State, Dec. 15, 1991

#### MOST THREE-POINTERS — ACC REGULAR SEASON GAME

H	Hubert Davis at Florida State, Feb. 27, 1992
C	Dante Calabria vs. Florida State, Jan. 25, 1995
J	leff McInnis at Clemson, Feb. 14, 1996
S	Shammond Williams at Georgia Tech, Feb. 8, 1998
F	Raymond Felton at NC State, Jan. 26, 2003
F	Rashad McCants vs. Clemson, March 2, 2004

#### MOST THREE-POINTERS — ACC TOURNAMENT GAME

#### Jason Capel vs. Clemson, quarterfinal, March 9, 2001, in Atlanta

#### MOST THREE-POINTERS - NCAA TOURNAMENT GAME

6 Shammond Williams vs. UNC Charlotte, East Regional 2nd round, March 14, 1998, in Hartford, Conn.

#### MOST THREE-POINTERS — NCAA CHAMPIONSHIP GAME

Donald Williams vs. Michigan, April 5, 1993, in New Orleans

#### **MOST THREE-POINTERS** — SMITH CENTER GAME

8	Dante Calabria vs. Florida State, Jan. 25, 1995
8	Rashad McCants vs. Clemson, March 2, 2004

Rashad McCants vs. Clemson, March 2, 2004

#### **MOST CONSECUTIVE GAMES WITH A THREE-POINTER MADE**

34	Rashad McCants (last 19 games in 2003-04 and first 15 in 2004-05)
34	Shammond Williams (last 27 games in 1996-97 and first seven in
	1997-98)
34	Hubert Davis (last 21 games in 1990-91 and first 13 in 1991-92)
28	Kenny Smith (first 28 games in 1986-87)

#### **MOST CONSECUTIVE THREE-POINTERS MADE** (ACC Record)

12	Raymond Felton, 2004-05	

#### MOST THREE-POINTERS - SEASON

95	Shammond Williams, 1996-97
87	Kenny Smith, 1986-87
87	Donald Williams, 1994-95
86 85	Shammond Williams, 1997-98
	Hubert Davis 1991-92
83	Donald Williams, 1992-93
78	Jeff Lebo, 1987-88
78	Rashad McCants, 2003-04
78	Wayne Ellington, 2007-08
77	Dante Calabria, 1995-96

#### **MOST THREE-POINTERS** — CAREER

233	Shammond Williams, 1994-98
221	Donald Williams, 1991-95
221	Rashad McCants, 2002-05
211	Jeff Lebo, 1985-89
197	Hubert Davis, 1988-92
193	Dante Calabria, 1992-96
183	Melvin Scott, 2001-05
174	Raymond Felton, 2002-05
164	Jason Capel, 1998-02
153	Rick Fox, 1987-91

#### **THREE-POINT FIELD GOALS ATTEMPTED**

#### **MOST THREE-POINT ATTEMPTS - GAME**

14	Shammond Williams vs. Maryland, Jan. 8, 1997
14	Kenny Smith vs. SMU, Dec. 30, 1986
14	Jeff Lebo vs. Temple, Feb. 21, 1988
14	Jeff Lebo vs. Iowa, Jan. 7, 1989
14	Rick Fox vs. NC State, Feb. 6, 1991
14	Rashad McCants at Florida State, Jan. 22, 2004



Shammond Williams holds UNC records for most three-pointers made in a game, a season and a career.

#### **MOST THREE-POINT ATTEMPTS** — SEASON

227	Shammond Williams, 1996-97
218	Donald Williams, 1994-95
215	Shammond Williams, 1997-98
213	Kenny Smith, 1986-87
199	Donald Williams, 1992-93
198	Hubert Davis, 1991-92
196	Rick Fox, 1990-91
195	Dante Calabria, 1995-96
195	Wayne Ellington, 2007-08
193	Raymond Felton, 2002-03

#### MOST THREE-POINT ATTEMPTS - CAREER

578	Shammond Williams, 1994-98
572	Donald Wiilliams, 1991-95
533	Rashad McCants, 2002-05
498	Melvin Scott, 2001-05
493	Jeff Lebo, 1985-89
469	Dante Calabria, 1992-96
464	Raymond Felton, 2002-05
453	Hubert Davis, 1988-92
437	Jason Capel, 1998-02
394	Rick Fox, 1987-91

## **THREE-POINT FIELD GOAL PERCENTAGE**

#### HIGHEST THREE-POINT FG PCT. - GAME (min. 5 made) 1.000 Hubert Davis at Alabama, Nov. 30, 1989 (5 of 5) Hubert Davis vs. Eastern Michigan, March 22, 1991, in East Rutherford, 1.000 N.J. (5 of 5) 85.7 Jim Braddock vs. Rutgers, Jan. 5, 1983 (6 of 7), in Greensboro 85.7 Michael Jordan vs. Georgia Tech, Jan. 29, 1983 (6 of 7), in Greensboro 85.7 Dante Calabria vs. VMI, Dec. 17, 1994 (6 of 7) HIGHEST THREE-POINT FG PCT. — SEASON (min. 50 made) 49.6 Dante Calabria, 1994-95 (66 of 133) Hubert Davis, 1990-91 (64 of 131) 48.9

46.4	Jeff Lebo, 1987-88 (78 of 168)
46.2	Jim Braddock, 1982-83 (43 of 93)
45.0	Jeff Lebo, 1986-87 (67 of 149)
44.7	Michael Jordan, 1982-83 (34 of 76)
44.1	Wes Miller, 2005-06 (64 of 145)
44.0	Raymond Felton, 2004-05 (70 of 159)
43.8	Rick Fox, 1989-90 (70 of 160)
43.1	Ademola Okulaja, 1998-99 (59 of 137)

## HIGHEST THREE-POINT FG PCT. — CAREER (min. 100 made)

43.5	Hubert Davis, 1988-92 (197 of 453)
42.8	Jeff Lebo, 1985-89 (211 of 493)
41.9	Reyshawn Terry, 2003-07 (103 of 246)
41.5	Rashad McCants, 2002-05 (221 of 533)
41.2	Dante Calabria, 1992-96 (193 of 469)
40.3	Shammond Williams, 1994-98 (233 of 578)
39.7	Jeff McInnis, 1993-96 (138 of 348)
38.8	Rick Fox, 1987-91 (153 of 394)
38.6	Donald Williams, 1991-95 (221 of 572)
38.6	Wayne Ellington, 2006-active (144 of 373)

8

6

5

TarHeelBlue.com>

## RECORDS

## FREE THROWS MADE

#### **MOST FREE THROWS MADE - GAME**

York Larese vs. Duke, Dec. 29, 1959, in Raleigh 21 (Ties ACC Record)

#### MOST FREE THROWS MADE — ACC TOURNAMENT GAME

Charles Scott vs. Virginia, quarterfinal, March 5, 1970, (ACC Record) 17 in Charlotte

#### MOST FREE THROWS MADE - NCAA TOURNAMENT GAME

Tommy Kearns vs. Syracuse, East final, March 16, 1957, in Philadelphia 14

#### MOST FREE THROWS MADE - SMITH CENTER GAME

Tyler Hansbrough vs. Clemson, Feb. 10, 2008 17 14 Tyler Hansbrough vs. NC State, Jan. 7, 2006 14 Tyler Hansbrough vs. Georgia Tech, Feb. 15, 2006 14 Tyler Hansbrough vs. Georgia Tech, Jan. 20, 2007 14 Tyler Hansbrough vs. Virginia Tech, Feb. 13, 2007

#### MOST CONSECUTIVE FREE THROWS MADE

Jeff Lebo (from Jan. 3 to March 12, 1989) 41

#### MOST FREE THROWS MADE - SEASON

304	Tyler Hansbrough, 2007-08	(ACC record)
285	Lennie Rosenbluth, 1956-57	
242	Tyler Hansbrough, 2006-07	
222	Bobby Lewis, 1965-66	
214	Pete Brennan, 1957-58	
191	Sean May, 2004-05	
189	Lennie Rosenbluth, 1954-55	
187	Tyler Hansbrough, 2005-06	
185	Pete Brennan, 1956-57	
185	Jerry Stackhouse, 1994-95	

#### **MOST FREE THROWS MADE - CAREER**

733	Tyler Hansbrough, 2005-active	(ACC record)
603	Lennie Rosenbluth, 1954-57	
561	Sam Perkins, 1980-84	
560	Phil Ford, 1974-78	
512	Bobby Lewis, 1964-67	
506	Pete Brennan, 1955-58	
479	Mike O'Koren, 1976-80	
452	Larry Miller, 1965-68	
431	Dennis Wuycik, 1969-72	
397	Charles Scott, 1967-70	
397	Billy Cunningham, 1962-65	

#### FREE THROWS ATTEMPTED

#### MOST FREE THROWS ATTEMPTED — GAME

Lennie Rosenbluth at Clemson, Jan. 14, 1956

Billy Cunningham vs. Maryland, Jan. 13, 1964

#### MOST FREE THROWS ATTEMPTED — ACC TOURNAMENT GAME

21 Charles Scott vs. Virginia (made 17), quarterfinal, March 5, 1970, in Charlotte

#### MOST FREE THROWS ATTEMPTED — NCAA TOURNAMENT GAME

- 19 Tommy Kearns vs. Syracuse, East Regional final, March 16, 1957, in Philadelphia

24

#### **MOST FREE THROWS ATTEMPTED — SEASON**

377	Tyler Hansbrough, 2007-08
376	Lennie Rosenbluth, 1956-57
315	Tyler Hansbrough, 2006-07
291	Pete Brennan, 1957-58
276	Antawn Jamison, 1997-98
274	Bobby Lewis, 1965-66
262	Pete Brennan, 1956-57
260	Jerry Stackhouse, 1994-95
256	Larry Miller, 1967-68
253	Tyler Hansbrough, 2005-06

## MOST FREE THROWS ATTEMPTED — CAREER

	MUSI FREE INKUWS ATT	EIVIPTED - CAREER	
945	Tyler Hansbrough, 2005-active	(ACC record)	
815	Lennie Rosenbluth, 1954-57		
715	Pete Brennan, 1955-58		
705	Sam Perkins, 1980-84		
693	Phil Ford, 1974-78		
661	Larry Miller, 1965-68		



FREE THROW RECORDS

#### Tyler Hansbrough has made more free throws than any ACC player in history.

660	Mike O'Koren, 1976-80
660	Bobby Lewis, 1964-67
635	Antawn Jamison, 1995-98
633	Billy Cunningham, 1962-65

### FREE THROW PERCENTAGE

#### HIGHEST FT PERCENTAGE — GAME (min. 15 made)

	Dhill Fand at NO Otata, Fab. 04, 4070 (40 at 40)
1.000	York Larese vs. Duke, Dec. 29, 1959 (21 of 21), in Raleigh

1.000	Phil Ford at NC State, Feb. 24, 1976 (16 of 16)
	HIGHEST FT PERCENTAGE — SEASON (min. 75 made)
91.1	Shammond Williams, 1997-98 (133 of 146)
87.8	Jeff Lebo, 1987-88 (86 of 98)
87.6	Steve Hale, 1984-85 (85 of 97)
87.1	Darrell Elston, 1973-74 (81 of 93)
86.8	York Larese, 1959-60 (131 of 151)
86.0	Kenny Smith, 1984-85 (98 of 114)
85.8	Dennis Wuycik, 1970-71 (169 of 197)
85.6	Sam Perkins, 1983-84 (155 of 181)
85.4	Jason Capel, 1998-99 (76 of 89)
85.3	Joseph Forte, 2000-01 (133 of 156)
85.3	Phil Ford, 1976-77 (157 of 184)

## HIGHEST FT PERCENTAGE - CAREER (min. 100 made)

Rk.	Name (Years Played)	Made	Att.	Pct.
1.	Shammond Williams (1994-98)	292	344	84.9
2.	Marvin Williams (2004-05)	138	163	84.7
3.	Danny Green (2005-)	150	178	84.3
4.	Jeff Lebo (1985-89)	308	367	83.9
<u>5.</u> 6.	Jim Braddock (1979-83)	106	127	83.5
6.	Dennis Wuycik (1969-72)	431	517	83.4
7.	Darrell Elston (1971-74)	125	150	83.3
8.	Ed Stahl (1972-75)	124	149	83.2
9.	Wayne Ellington (2006-)	146	176	83.0
10.	Ranzino Smith (1984-88)	136	165	82.4
11.	Jason Capel (1998-02)	377	458	82.3
	Kenny Smith (1983-87)	293	356	82.3
13.	Hubert Davis (1989-92)	304	371	81.9
14.	Steve Hale (1982-86)	230	283	81.3
15.		221	273	81.0
16.	Phil Ford (1974-78)	560	693	80.8
17.	York Larese (1958-61)	351	441	79.6
18.	Sam Perkins (1980-84)	561	705	79.6
19.	Larry Brown (1960-63)	221	282	78.4
20.	Tony Radovich (1952-56)	216	276	78.3
21.	Ray Respess (1962-65)	110	141	78.0
22.	George Karl (1970-73)	305	391	78.0
23.	Bobby Lewis (1964-67)	512	660	77.6
24.	Tyler Hansbrough (2005-)	733	945	77.6
25.	Pat Sullivan (1990-95)	120	155	77.4



TarHeelBlue.com

## , RECORDS CAROLINABASKETBALL

	SINGLE-GAME
	MOST REBOUNDS — GAME
30	Rusty Clark vs. Maryland, Feb. 21, 1968
28	Billy Cunningham vs. Maryland, Jan. 13, 1964
27 25	Billy Cunningham vs. Clemson, Feb. 16, 1963
25	Lennie Rosenbluth vs. South Carolina, Dec. 9, 1954
25 25	Lennie Rosenbluth vs. Virginia, Jan. 11, 1955
25	Billy Cunningham vs. Tulane, Dec. 10, 1964
30	MOST REBOUNDS — ACC REGULAR SEASON GAME Rusty Clark vs. Maryland, Feb. 21, 1968
21	MOST REBOUNDS — ACC TOURNAMENT GAME Lee Shaffer vs. Clemson, quarterfinal, March 5, 1959, in Raleigh
19	MOST REBOUNDS — ACC CHAMPIONSHIP GAME Pete Brennan vs. South Carolina, March 9, 1957, in Raleigh
19	MOST REBOUNDS — NCAA TOURNAMENT GAME Lennie Rosenbluth vs. Yale, East 1st round, March 12, 1957, in New York, N.Y.
19	Robert McAdoo vs. Louisville, NCAA 3rd place, March 25, 1972, in Los Angeles
16	MOST REBOUNDS — GAME (by a guard) Joseph Forte at Duke, Feb. 1, 2001
	MOST REBOUNDS — SMITH CENTER GAME
24	Sean May vs. Duke, March 6, 2005
21	Sean May vs. Akron, Dec. 14, 2003
21	Sean May vs. Duke, Feb. 5, 2004
19	Sean May vs. Kentucky, Dec. 4, 2004

 19
 Sean May vs. Kentucky, Dec. 4, 2004

 18
 Tyler Hansbrough vs. Duke, Feb. 6, 2008

#### MOST REBOUNDS — GAME (by a freshman)

Antawn Jamison at Virginia, Jan. 17, 1996

#### SEASON

#### MOST REBOUNDS — SEASON (300 or more)

399	Tyler Hansbrough, 2007-08
397	Sean May, 2004-05
389	Antawn Jamison, 1997-98
379	Billy Cunningham, 1963-64
365	George Lynch, 1992-93
349	Brad Daugherty, 1984-85
348	Bobby Jones, 1972-73
344	Billy Cunningham, 1964-65
341	Rusty Clark, 1967-68
339	Billy Cunningham, 1962-63
334	Mitch Kupchak, 1974-75
332	Pete Brennan, 1956-57
330	Sam Perkins, 1982-83
330	Rusty Clark, 1966-67
329	Antawn Jamison, 1996-97
321	Doug Moe, 1960-61
316	Mitch Kupchak, 1975-76
312	Robert McAdoo, 1971-72
309	Antawn Jamison, 1995-96
306	Brad Daugherty, 1985-86
303	Pete Brennan, 1957-58
301	James Worthy, 1980-81
301	Tyler Hansbrough, 2006-07

#### HIGHEST REBOUNDING AVERAGE PER GAME - SEASON

16.1	Billy Cunningham, 1962-63 (339 reb. in 21 games)
15.8	Billy Cunningham, 1963-64
14.3	Billy Cunningham, 1964-65
14.0	Doug Moe, 1960-61
11.7	Lennie Rosenbluth, 1954-55
11.7	Pete Brennan, 1957-58
11.6	Bud Maddie, 1952-53
11.5	Lennie Rosenbluth, 1955-56
11.3	Mitch Kupchak, 1975-76
11.3	Doug Moe, 1959-60



Sam Perkins is first in Carolina history in career rebounds.

	CAREER
	MOST REBOUNDS — CAREER (700 or more)
1,167	Sam Perkins, 1980-84
1,097	George Lynch, 1989-93
1,062	Billy Cunningham, 1962-65
1,027	Antawn Jamison, 1995-98
1,006	Mitch Kupchak, 1972-76
1,003	Brad Daugherty, 1982-86
943	Tyler Hansbrough, 2005-active
941	Eric Montross, 1990-94
929	Rusty Clark, 1966-69
890	Ademola Okulaja, 1995-99
861	Scott Williams, 1986-90
854	Pete Brennan, 1955-58
839	Brendan Haywood, 1997-01
834	Larry Miller, 1965-68
817	Bobby Jones, 1971-74
815	Mike O'Koren, 1976-80
807	Jason Capel, 1998-02
790	Lennie Rosenbluth, 1954-57
771	Sean May, 2002-05
766	Pete Chilcutt, 1987-91
731	J.R. Reid, 1986-89
729	Lee Dedmon, 1968-71

#### HIGHEST REBOUNDING AVERAGE PER GAME - CAREER

15.4	Billy Cunningham, 1962-65 (1,062 reb. in 69 games)
10.6	Doug Moe, 1958-61
10.5	Pete Brennan, 1955-58
10.4	Lennie Rosenbluth, 1954-57
10.2	Rusty Clark, 1966-69
10.0	Bud Maddie, 1953-54
10.0	Sean May, 2002-05
9.9	Antawn Jamison, 1995-98
9.2	Larry Miller, 1965-68
8.9	Bobby Jones, 1971-74

## **DOUBLE-DIGIT REBOUNDING GAMES**

MOST GAMES REBOUNDING IN DOUBLE-FIGURES — SEASON Billy Cunningham, 1963–64

MOST GAMES REBOUNDING IN DOUBLE-FIGURES — CAREER 61 Billy Cunningham, 1962–65

40 Billy Cunningham (last 20 games in 1962–63 and first 20 games in 1963–64)

20

158 ( <u>2008-09</u>

a TarHeelBlue.com>



### SINGLE-GAME

#### MOST ASSISTS — SINGLE GAME

18	Raymond Felton vs. George Mason, Dec. 7, 2003
17	Jeff Lebo vs. UT Chattanooga, Nov. 18, 1988
17	Ed Cota vs. UNLV, Dec. 4, 1999, in Charlotte
14	Phil Ford vs. Howard, Jan. 11, 1975
14	Phil Ford vs. Brigham Young, Dec. 20, 1976
14	Phil Ford at NC State, Feb. 23, 1977
14	Ed Cota vs. Appalachian State, Jan. 17, 1998
14	Ed Cota vs. Florida State, Jan. 24, 1998
14	Raymond Felton vs. Wyoming, March 24, 2003, NIT

#### MOST ASSISTS — ACC REGULAR-SEASON GAME

Phil Ford at NC State, Feb. 23, 1977

14

Ed Cota vs. Florida State, Jan. 24, 1998 14

#### **MOST ASSISTS — ACC TOURNAMENT GAME**

13 Larry Brown vs. South Carolina, quarterfinal, Feb. 28, 1963, in Raleigh

#### MOST ASSISTS - NCAA TOURNAMENT GAME

12 Kenny Smith vs. Notre Dame, 1987 East Regional semifinal, March 19, 1987, in East Rutherford, N.J.

#### **MOST ASSISTS — SMITH CENTER GAME**

- Raymond Felton vs. George Mason, Dec. 7, 2003 18 Jeff Lebo vs. UT Chattanooga, Preseason NIT 1st round, Nov. 18, 1988 17

#### **MOST ASSISTS BY A FRESHMAN - GAME**

Raymond Felton vs. Wyoming, March 24, 2003, NIT

#### MOST ASSISTS IN FIRST GAME AS A FRESHMAN

Raymond Felton vs. Penn State, Nov. 18, 2002, Preseason NIT 10

#### SEASON

#### MOST ASSISTS - SINGLE SEASON

284	Ed Cota, 1999-2000
274	Ed Cota, 1997-98
249	Raymond Felton, 2004-05
238	Ed Cota, 1998-99
236	Raymond Felton, 2002-03
235	Kenny Smith, 1984-85
234	Ed Cota, 1996-97
217	King Rice, 1989-90
217	Phil Ford, 1975-76
213	Jimmy Black, 1981-82
213	Raymond Felton, 2003-04
213	Ty Lawson, 2006-07
	LIGHEST ASSIST AVEDAGE DED GAME SINGLE SEASON


#### - SINGLE SEASON HIGHEST ASSIST AVERAGE PER GAME

Ed Cota, 1999-2000 (284 assists in 35 games) Ed Cota, 1998-99 7.44 Ed Cota, 1997-98 7.41 Raymond Felton, 2003-04 Phil Ford, 1975-76 7.0

#### CAREER

#### MOST ASSISTS — CAREER (300 or more)

1,030	Ed Cota, 1996-2000
768	Kenny Smith, 1983-87
753	Phil Ford, 1974-78
698	Raymond Felton, 2002-05
637	Derrick Phelps, 1990-94
629	King Rice, 1987-91
580	Jeff Lebo, 1985-89
525	Jimmy Black, 1978-82
503	Steve Hale, 1982-86
446	Matt Doherty, 1980-84
435	Jeff McInnis, 1993-96
409	Walter Davis, 1973-77
399	Shammond Williams, 1994-98
394	George Karl, 1970-73
382	Steve Bucknall, 1985-89
378	Ty Lawson, 2006-08
370	John Kuester, 1973-77
348	Mike O'Koren, 1976-80



Ed Cota holds numerous Carolina assist records. He started on Final Four squads in 1997, 1998 and 2000.

336	Dante Calabria, 1992-96
329	Jason Capel, 1998-02
327	Ademola Okulaja, 1995-99
323	Rick Fox, 1987-91

#### HIGHEST ASSIST AVERAGE PER GAME - CAREER

7.5	Ed Cota, 1996-2000 (1,030 assists in 138 games)
6.9	Raymond Felton, 2002-05
3.1	Phil Ford, 1974-78
5.1	Kenny Smith, 1983-87
5.4	Ty Lawson, 2006-08
5.2	Larry Brown, 1960-63
4.8	Derrick Phelps, 1990-94
4.5	King Rice, 1987-91
1.4	Jeff McInnis, 1993-96
4.4	Jeff Lebo, 1985-89

### MISCELLANEOUS

#### **MOST GAMES WITH 10 OR MORE ASSISTS - SEASON**

Ed Cota, 1997-98 12 9

3

0.010.010.0

Phil Ford, 1975-76

#### **MOST GAMES WITH 10 OR MORE ASSISTS - CAREER**

32	Ed Cota, 1996-00
17	Raymond Felton, 2002-05
16	Phil Ford, 1974-78
13	Kenny Smith, 1983-87
10	Jeff McInnis, 1993-96

#### MOST ASSISTS IN THREE CONSECUTIVE GAMES

Ed Cota vs. Appalachian State (14), at NC State (13) and vs. Florida State 41 (14), 1997-98

#### MOST ASSISTS - BY A FRESMAN

236	Raymond Felton, 2002-03
234	Ed Cota, 1996-97

#### HIGHEST ASSIST AVERAGE - BY A FRESHMAN

- Ed Cota, 1996-97 6.9
- Raymond Felton, 2002-03 6.7

#### HIGHEST ASSIST-TURNOVER RATIO - SEASON (min. 200 assists)

- King Rice, 1990-91 (207 assists, 76 turnovers) 2.72
- 2.57 Ty Lawson, 2006-07 (213 assissts, 83 turnovers)
- 2.47 Ed Cota, 1999-2000 (284 assists, 115 turnovers)
- 2.45 Jimmy Black, 1981-82 (213 assists, 87 turnovers)
- 2.42 Ed Cota, 1997-98 (274 assists, 113 turnovers)





# RECORDS AROLINABASKETBALL

## SINGLE-GAME

	MOST STEALS — SINGLE GAME				
9	Derrick Phelps at Georgia Tech, Feb. 2, 1992				
8	Derrick Phelps vs. Central Florida, Dec. 7, 1991				
8	Dudley Bradley vs. Oregon State, Nov. 30, 1977				
8	Tyler Hansbrough vs. UNC Asheville, Dec. 28, 2005				
7	Dudley Bradley vs. Wake Forest, Dec. 1, 1978, in Greensboro				
7	Dudley Bradley vs. Duke, March 3, 1979, in Greensboro				
7	Jimmy Black vs. Tulsa, Dec. 3, 1981				
7	Derrick Phelps vs. Houston, Dec. 13, 1992				
7	Derrick Phelps vs. Cornell, Jan. 4, 1993				
7	George Lynch vs. Florida State, Jan. 27, 1993				
7	Derrick Phelps vs. Maryland, Feb. 10, 1994				

#### MOST STEALS — ACC REGULAR SEASON GAME

Derrick Phelps at Georgia Tech, Feb. 2, 1992

#### MOST STEALS — ACC TOURNAMENT GAME

Dudley Bradley vs. Duke, championship, March 3, 1979, in Greensboro

#### MOST STEALS — NCAA TOURNAMENT GAME

 George Lynch vs. Cincinnati, East Regional final, March 28, 1993, in East Rutherford, N.J.

#### MOST STEALS — SMITH CENTER GAME

- Derrick Phelps vs. Central Florida, Dec. 7, 1991
- 8 Tyler Hansbrough vs. UNC Asheville, Dec. 28, 2005


## SEASON

#### MOST STEALS - SINGLE SEASON

89         George Lynch, 1992-93           82         Derrick Phelps, 1992-93           78         Derrick Phelps, 1991-92           78         Michael Jordan, 1982-83           78         Walter Davis, 1976-77           72         Raymond Felton, 2004-05           71         Walter Davis, 1975-76           70         Rick Fox, 1990-91           67         Joseph Forte, 2000-01	97	Dudley Bradley, 1978-79
70 Rick Fox, 1990-91	89	George Lynch, 1992-93
70 Rick Fox, 1990-91	82	Derrick Phelps, 1992-93
70 Rick Fox, 1990-91	78	Derrick Phelps, 1991-92
70 Rick Fox, 1990-91	78	Michael Jordan, 1982-83
70 Rick Fox, 1990-91	78	Walter Davis, 1976-77
70 Rick Fox, 1990-91	72	Raymond Felton, 2004-05
		Walter Davis, 1975-76
67 Joseph Forte, 2000-01	70	Rick Fox, 1990-91
	67	Joseph Forte, 2000-01


## CAREER

MOST STEALS — CAREER				
247	Derrick Phelps, 1990-94			
241	George Lynch, 1989-93			
197	Rick Fox, 1987-91			
195	Kenny Smith, 1983-87			
192	Ed Cota, 1997-00			
192	Raymond Felton, 2002-05			
190	Dudley Bradley, 1975-79			
183	Mike O'Koren, 1976-80			
175	Ademola Okulaja, 1995-99			
175	Jimmy Black, 1978-82			



Derrick Phelps stifled Cincinnati's Nick Van Exel during the 1993 NCAA Tournament regional final. Phelps holds Carolina records for steals in a game and a career.

Jim Morton




George Lynch ranks second in Carolina history in steals.

9

7

< TarHeelBlue.com>





Danny Green blocked seven shots at Duke in 2008 and enters the 2008-09 season 10th in school history in the category.

Tom Copeland/Greensboro News & Record



Brendan Haywood blocked 304 shots in his Tar Heel career, the ninth-highest total in ACC history. He holds UNC records for blocks in a game, a season and a career.

## CAROLINABASKETBALLRECORDS

### SINGLE-GAME

- MOST BLOCKED SHOTS
   SINGLE GAME

   10
   Brendan Haywood vs. Miami (Fla.), Dec. 4, 2000

   9
   Warren Martin vs. Stanford, Dec. 20, 1985
- MOST BLOCKED SHOTS ACC REGULAR-SEASON GAME 8 Warren Martin vs. NC State, Jan. 16, 1985
- 6 Eric Montross vs. Florida State, quarterfinal, March 11, 1994, in Charlotte
- MOST BLOCKED SHOTS
   NCAA TOURNAMENT GAME

   6
   Warren Martin vs. Middle Tennessee State, Southeast Regional 1st round,
- March 14, 1985, South Bend, Ind. 6 Rasheed Wallace vs. Georgetown, Southeast Regional semifinal, March
- 23, 1995, in Birmingham, Ala.

#### MOST BLOCKED SHOTS — SMITH CENTER GAME

10 Brendan Haywood vs. Miami (Fla.), Dec. 4, 2000

## SEASON

#### MOST BLOCKED SHOTS - SINGLE SEASON

120	Brendan Haywood, 2000-01
93	Rasheed Wallace, 1994–95
93 91 81 67 65 65 63 63	Brendan Haywood, 1999-00
81	Warren Martin, 1985-86
81	Warren Martin, 1984-85
67	Sam Perkins, 1980-81
65	Sam Perkins, 1982-83
65	Brandan Wright, 2006-07
63	Rasheed Wallace, 1993-94
63	Kevin Salvadori, 1991-92

## CAREER

#### MOST BLOCKED SHOTS - CAREER

304	Brendan Haywood, 1997-2001
245	Sam Perkins, 1980–84
190	Warren Martin, 1981-86
174	Kevin Salvadori, 1990-94
169	Eric Montross, 1990-94
161	Scott Williams, 1986-90
156	Rasheed Wallace, 1993-95
146	Brad Daugherty, 1982-86
132	Serge Zwikker, 1993-97
104	Danny Green, 2005-active



Warren Martin (right) and Brad Daugherty (left) both rank in the top 10 in school history in blocks.

TarHeelBlue.com

## GAMES PLAYED

#### MOST GAMES PLAYED — SINGLE SEASON

39 Tyler Hallsbrough, Wayne Ellington, Danny Green, Deon Tho				
	Marcus Ginyard in 2007-08			
38	George Lynch, Eric Montross, Henrik Rodl, Kevin Salvadori, Pat Sullivan ir			
	1992–93			
38	Vince Carter, Brendan Haywood, Makhtar Ndiaye, Ademola Okulaja and			
	Shammond Williams in 1997-98			
38	Wayne Ellington, Tyler Hansbrough, Ty Lawson, Wes Miller, Alex			
	Stepheson, Reyshawn Terry and Deon Thompson in 2006-07			

#### MOST GAMES PLAYED - CAREER

141	Brendan Haywood, 1997-2001
140	Pete Chilcutt, 1987–91
140	Rick Fox, 1987–91
140	King Rice, 1987–91
140	George Lynch, 1989–93
140	Henrik Rodl, 1989–93

#### MOST CAROLINA WINS PLAYED — SINGLE SEASON

36	Tyler Hansbrough, Wayne Ellington, Danny Green, Deon Thompson,
	Marcus Ginyard in 2007-08

- 34 George Lynch, Eric Montross, Henrik Rodl, Kevin Salvadori and Pat Sullivan in 1992–93
- 34 Vince Carter, Brendan Haywood, Makhtar Ndiaye, Ademola Okulaja and Shammond Williams in 1997–98

#### MOST CAROLINA WINS PLAYED — CAREER

115 Sam Perkins, 1980-84

(29 in 1980-81, 31 in 1981-82, 27 in 1982-83, 28 in 1983-84)

#### MOST ACC WINS PLAYED - CAREER

(includes ACC Tournament games)

57 Quentin Thomas, 2004-08

56 Sam Perkins, 1980-84

#### 54 Eric Montross, 1990-94

## TRIPLE-DOUBLES

#### **TRIPLE-DOUBLE**

(10 or More Points, Rebounds and Blocked Shots in Same Game) Brendan Haywood vs. Miami (Fla.), Dec. 4, 2000

(18 points, 14 rebounds, 10 blocks)

#### TRIPLE-DOUBLE

(10 or More Points, Rebounds and Assists in Same Game) Jason Capel vs. Buffalo, Dec. 17, 2000 (16 points, 11 rebounds, 10 assists)

(\*Note: According to the *Charlotte Observer*, Billy Cunningham had 33 points, 16 rebounds and 11 assists vs. Virginia on Jan. 16, 1965. However, assists were not an official statistic at that point.)


#### MISCELLANEOUS

#### ONLY PLAYER IN NCAA HISTORY WITH 1,000 POINTS, 1,000 ASSISTS AND 500 REBOUNDS Ed Cota (1,261 points, 1,030 assists and 517 rebounds)


#### MOST WINS BY A CLASS (Four-year span)

123	2007-08
117	1983-84
116	1988-89
115	1984-85, 1986-87
114	1987-88, 1993-94
113 111	1994-95
111	1985-86, 1995-96, 1997-98

MOST GAMES PLAYED WITHOUT FOULING OUT Ed Cota (1996-2000)



The lone four-year member of the Class of 2008, Quentin Thomas played on teams that won 123 games, more than any player in Carolina history.



Pete Chilcutt, King Rice and Rick Fox hoist the 1991 ACC championship trophy. The trio played in 140 games from 1988-91.

TarHeelBlue.com>

138

## CAROLINABASKETBALLRECORDS

ТЕАМ				
FIELD GOAL PERCENTAGE				
Opponent	Date	Pct.	FGMxFGA	Site
Duke	Feb. 24, 1979	73.9	17x23	Durham, N.C.
NC State	Feb. 20, 1980	73.5	25x34	Raleigh, N.C.
Duke	Feb. 29, 1980	71.7	33x46	Greensboro, N.C.
Maryland	Jan. 20, 1980	67.3	35x52	Chapel Hill
Notre Dame	Mar. 17, 1977	66.7	30x45	College Park, Md.
Virginia	Mar. 7, 1982	66.7	22x33	Greensboro, N.C.

	FREE THROW	PERCENT	AGE (min. 2	0 attempts)
Opponent	Date	Pct.	FTMxFTA	Site
Wake Forest	Jan. 15, 2005	1.000	32x32	Winston-Salem, N.C.
NC State	Feb. 25, 2003	1.000	22x22	Chapel Hill
Virginia	Jan. 15, 1983	95.5	21x22	Charlottesville, Va.
Duke	Feb. 9, 2005	95.5	21x22	Durham, N.C.
NC State	Feb. 21, 1998	93.8	30x32	Chapel Hill

THREE	E-POINT FIELD	GOAL PE	<b>RCENTAGE</b> (min	10 attempts)
Opponent	Date	Pct.	3FGMx3FGA	Site
Clemson	Jan. 31, 2004	84.6	11x13	Clemson, S.C.
Richmond	Nov. 28, 1987	66.7	8x12	Richmond, Va.
Florida State	Feb. 24, 1996	64.7	11x17	Chapel Hill
Maryland	Feb. 27, 2005	64.7	11x17	College Park, Md.
Florida State	Feb. 22, 2001	64.3	9x14	Chapel Hill

## INDIVIDUAL

MOST POINTS				
Pts.	Player	Team	Date	Site
48	Dick Groat	Duke	Feb. 29, 1952	Durham, N.C.
47	Rich Yunkus	Georgia Tech	Feb. 14, 1970	Charlotte, N.C.
46	Anthony Roberts	Oral Roberts	Dec. 27, 1976	Portland, Ore.
46 46	Tyrese Rice	Boston College	Mar. 1, 2008	Chestnut Hill, Mass.
44	Luther Burden	Utah	Dec. 28, 1974	Greensboro, N.C.

MOST REBOUNDS				
Reb.	Player	Team	Date	Site
24	Ronnie Shavlik	NC State	Dec. 31, 1955	Raleigh, N.C.
24 23 23 22*	Art Heyman	Duke	Feb. 23, 1963	Durham, N.C.
23	Ronnie Shavlik	NC State	Feb. 21, 1953	Chapel Hill
23	Ronnie Shavlik	NC State	Feb. 21, 1956	Raleigh, N.C.
	Robert Martell	Virginia	Mar. 3, 1960	Raleigh, N.C.
* ^	Tournamont			

\* ACC Tournament

MOST ASSISTS					
Ast.	Player	Team	Date	Site	
17	Kenny Anderson	Georgia Tech	Feb. 1, 1990	Atlanta, Ga.	
17 15	Muggsy Bogues	Wake Forest	Feb. 8, 1986	Chapel Hill	
15	Muggsy Bogues	Wake Forest	Jan. 22, 1987	Greensboro, N.C.	
14	Steve Blake	Maryland	Jan. 9, 2002	College Park, Md.	
14*	Tate Armstrong	Duke	Mar. 2, 1974	Greensboro, N.C.	
* ACC	* ACC Tournament				

MOST STEALS				
St.	Player	Team	Date	Site
<u>9</u> 8	Johnny Rhodes	Maryland	Feb. 6, 1996	Chapel Hill
	Juan Dixon	Maryland	Jan. 9, 2002	College Park, Md.
8	Kurk Lee	Towson State	Dec. 12, 1988	Hershey, Pa.
7	Ishua Benjamin	NC State	Feb. 21, 1998	Chapel Hill
7	Kenny Brooks	James Madison	Nov. 24, 1989	Maui, Hawaii

#### MOST BLOCKED SHOTS

Blk.	Player	Team	Date	Site
10	Dikembe Mutumbo	Georgetown	Dec. 7, 1989	East Rutherford, N.J.
8	Kerry Trotter	Marquette	Jan. 19, 1986	Milwaukee, Wis.
8	Tree Rollins	Clemson	Jan. 29, 1977	Clemson, S.C.
7	Tim Duncan	Wake Forest	Jan. 28, 1995	Winston-Salem, N.C.
7	Sharone Wright	Clemson	Feb. 17, 1993	Chapel Hill
7	James Jones	Miami (Fla.)	Jan. 4, 2003	Coral Gables, Fla.

#### THREE-POINT FIELD GOAL PERCENTAGE (min. 5 attempts)

Pct.	Player	Team	Date	Site
1.000 (5x5)	Geoff Brower	Florida State	Feb. 24, 1996	Chapel Hill
88.9 (8x9)	C.C. Harrison	NC State	Feb. 21, 1998	Chapel Hill
85.7 (6x7)	Will Solomon	Clemson	Feb. 6, 2000	Clemson, S.C.
85.7 (6x7)	Steve Wojociechowski	Duke	Mar. 2, 1997	Chapel Hill
85.7 (6x7)	Jeff Horner	lowa	Nov. 24, 2004	Maui, Hawaii

MOST THREE-POINT GOALS					
No.	Player	Team	Date	Site	
9 (of 17)	Drew Barry	Georgia Tech	Feb. 10, 1996	Chapel Hill	
9 (of 17)*	Randolph Childress	Wake Forest	Mar. 12, 1995	Greensboro, N.C.	
9 (of 18)	Dennis Scott	Georgia Tech	Jan. 28, 1989	Chapel Hill	
8	by 13 players; most	recent:			
8 (of 12)	Tyrese Rice	Boston Coll.	March 1, 2008	Chestnut Hill, Mass.	
* ACC Tour	nament				

## MISCELLANEOUS

TEAMS WITH W	INNING RECORD	VS. UNC (multiple	games played)
Opponent	UNC Record vs.	UNC Winning Pct.	Last time played
Georgetown	4-5	.444	2006-07
Indiana	5-7	.417	2004-05
NYU	7-10	.412	1966-67
George Washington	4-6	.400	1993-94
lowa	1-2	.333	2004-05
Rhode Island	1-2	.333	1992-93
Navy	6-14	.300	1997-98
Army	0-3	.000	1934-35
West Virginia	0-5	.000	1965-66

	MOST WINS BY UNC VS. OPPONENT
Wins	Opponent
151	vs. Wake Forest
138	vs. NC State
128	vs. Duke
122	vs. Virginia
121	vs. Clemson
113	vs. Maryland
61	vs. Davidson
58	vs. Georgia Tech
61 58 56	vs. South Carolina
37	vs. Florida State

#### MOST WINS BY OPPONENT VS. UNC

Wins	Opponent	
97	by Duke	
	by NC State	
63	by Wake Forest	
75 63 55 48	by Maryland	
48	by Virginia	

#### MOST CONSECUTIVE WINS BY UNC VS. AN OPPONENT

Consecutive Wins	Opponent
33	vs. VMI (1922-1996)
25	vs. Clemson (1952-1963)
23	vs. Guilford (1914-1948)
20	vs. Georgia Tech (1971-1984)
33 25 23 20 19 19	vs. The Citadel (1940-1991)
19	vs. Wake Forest (1927-1936)

## MOST CONSECUTIVE WINS BY OPPONENT VS. UNC

Consecutive Wins	Opponent
15	by NC State (1947-1952)
9	by NC State (1972-1975)
8	by Virginia (1911-1915)
8	by Duke (1951-1954)
7	by Duke (1962-1964)

# MOST GAMES PLAYED VS. OPPONENT Games Opponent 225 vs. Duke 214 vs. Wake Forest 213 vs. NC State 170 vs. Virginia

vs. Maryland

168

OPPONENT RECORDS

# RECORDS AROLINA BASKETBALL

\*Denotes ACC leader #Denotes NCAA leader

YEARLY LEADERS 🗭

## FIELD GOAL PERCENTAGE (min. 85 field goals made)

Year         Player         FGM         FGA         PcL           1951-52         Al Lifson         163         401         40.6           1952-53         Jerry Vayda         111         266         41.7           1953-54         Jerry Vayda         123         298         41.3           1955-55         Lennie Rosenbluth         227         496         45.6           1956-57         Lennie Rosenbluth         305         631         48.3           1957-58         Pete Brennan         170         388         43.6           1960-61         Jim Hudock         94         188         50.0           1961-62         Donnie Walsh*         85         152         55.9           1962-63         Billy Cunningham         237         481         49.1           1963-64         Charlie Shaffer         117         221         52.5           1964-65         Billy Cunningham         237         481         49.1           1965-66         Larry Miller         219         400         54.8           1966-77         Lest Scott         234         470         49.8           1968-60         Bill Bunting*         217         363		(min. 85 field goal			
1952-53         Jerry Vayda         111         266         41.7           1953-54         Jerry Vayda         123         298         41.3           1954-55         Tony Radovich         85         194         43.8           1955-56         Lennie Rosenbluth         227         496         45.6           1956-57         Lennie Rosenbluth         305         631         48.3           1957-58         Pete Brennan         170         388         43.8           1950-60         Lee Shaffer         128         27.3         46.8           1960-61         Jim Hudock         94         188         50.0           1961-62         Donnie Walsh*         85         152         55.9           1962-63         Billy Cunningham         237         481         49.1           1965-66         Larry Miller         219         400         54.8           1966-67         Rusty Clark*         181         328         55.2           1967-68         Charles Scott         234         470         49.8           1970-71         Dennis Wuycik*         182         300         60.7           1971-72         Bobby Jones*         189         326					
1953-54         Jerry Vayda         123         298         41.3           1954-55         Tony Radovich         85         194         43.8           1955-56         Lennie Rosenbluth         227         496         45.6           1956-58         Pete Brennan         170         388         43.8           1957-58         Pete Brennan         170         388         43.8           1958-59         Lee Shaffer         128         273         46.8           1959-60         Lee Shaffer         128         273         46.8           1959-60         Lee Shaffer         128         273         46.8           1961-61         Jim Hudock         94         188         50.0           1961-62         Donnie Walsh*         85         152         51.5           1964-65         Billy Cunningham         237         481         49.1           1965-66         Larry Miller         219         400         54.8           1966-77         Dennis Wuycik         148         270         54.8           1970-71         Dennis Wuycik*         182         300         60.7           1971-72         Bobby Jones*         127         190	<u>1951-52</u>	Al Lifson	163	401	40.6
1954-55         Tony Radovich         85         194         43.8           1955-56         Lennie Rosenbluth         227         496         45.6           1956-57         Lennie Rosenbluth         305         631         48.3           1957-58         Pete Brennan         170         388         43.8           1958-59         Lee Shaffer         128         273         46.8           1959-60         Lee Shaffer         169         388         43.6           1960-61         Jim Hudock         94         188         50.0           1961-62         Donnie Walsh*         85         152         55.9           1963-64         Charlie Shaffer         117         221         52.5           1964-65         Billy Cunningham         237         481         49.1           1965-66         Larry Miller         219         400         54.8           1966-70         Dennis Wuycik*         182         300         60.7           1971-72         Bobby Jones*         127         190         66.8           1972-73         Mitch Kupchak         239         397         60.2           1975-76         Tommy LaGarde         108 <td< td=""><td>1952-53</td><td>Jerry Vayda</td><td></td><td>266</td><td>41.7</td></td<>	1952-53	Jerry Vayda		266	41.7
1955-56         Lennie Rosenbluth         227         496         45.6           1956-57         Lennie Rosenbluth         305         631         48.3           1957-58         Pete Brennan         170         388         43.8           1958-60         Lee Shaffer         128         273         46.8           1959-60         Lee Shaffer         169         388         43.6           1960-61         Jim Hudock         94         188         50.0           1961-62         Donnie Walsh*         85         152         55.9           1962-63         Billy Cunningham         237         481         49.1           1965-66         Larry Miller         219         400         54.8           1966-67         Rusty Clark*         181         328         55.2           1967-68         Charles Scott         234         470         49.8           1968-70         Dennis Wuycik*         182         300         60.7           1971-72         Bobby Jones*         127         190         66.8           1972-73<	1953-54		123	298	41.3
1956-57         Lennie Rosenbluth         305         631         48.3           1957-58         Pete Brennan         170         388         43.8           1958-59         Lee Shaffer         128         273         46.8           1959-60         Lee Shaffer         169         388         43.6           1960-61         Jim Hudock         94         188         50.0           1961-62         Donnie Walsh*         85         152         55.9           1962-63         Billy Cunningham         186         380         48.7           1963-64         Charlie Shaffer         117         221         52.5           1964-65         Billy Cunningham         237         481         49.1           1965-66         Larry Miller         219         400         54.8           1966-67         Rusty Clark*         181         328         55.2           1967-68         Charles Scott         234         470         49.8           1969-70         Dennis Wuycik         182         300         60.7           1971-72         Bobby Jones*         189         326         58.0           1972-73         Mitch Kupchak         239         3	1954-55	Tony Radovich	85	194	43.8
1956-57         Lennie Rosenbluth         305         631         48.3           1957-58         Pete Brennan         170         388         43.8           1958-59         Lee Shaffer         128         273         46.8           1959-60         Lee Shaffer         169         388         43.6           1960-61         Jim Hudock         94         188         50.0           1961-62         Donnie Walsh*         85         152         55.9           1962-63         Billy Cunningham         186         380         48.7           1963-64         Charlie Shaffer         117         221         52.5           1964-65         Billy Cunningham         237         481         49.1           1965-66         Larry Miller         219         400         54.8           1966-67         Rusty Clark*         181         328         55.2           1967-68         Charles Scott         234         470         49.8           1969-70         Dennis Wuycik         182         300         60.7           1971-72         Bobby Jones*         189         326         58.0           1972-73         Mitch Kupchak         239         3	1955-56	Lennie Rosenbluth	227	496	45.6
1957-58         Pete Brennan         170         388         43.8           1958-59         Lee Shaffer         128         273         46.8           1959-60         Lee Shaffer         169         388         43.6           1960-61         Jim Hudock         94         188         50.0           1961-62         Donnie Walsh*         85         152         55.9           1962-63         Billy Cunningham         186         380         48.7           1963-64         Charlie Shaffer         117         221         52.5           1964-65         Billy Cunningham         237         481         49.1           1965-66         Larry Miller         219         400         54.8           1966-67         Rusty Clark*         181         328         55.2           1967-68         Charles Scott         234         470         49.8           1969-70         Dennis Wuycik         148         270         54.8           1970-71         Dennis Wuycik*         182         300         60.7           1971-72         Bobby Jones*         127         190         66.8           1972-73         Mitch Kupchak         239         397<	1956-57		305	631	48.3
1958-59         Lee Shaffer         128         273         46.8           1959-60         Lee Shaffer         169         388         43.6           1960-61         Jim Hudock         94         188         50.0           1961-62         Donnie Walsh*         85         152         55.9           1962-63         Billy Cunningham         186         380         48.7           1963-64         Charlie Shaffer         117         221         52.5           1964-65         Billy Cunningham         237         481         49.1           1965-66         Larry Miller         219         400         54.8           1966-77         Rusty Clark*         181         328         55.2           1967-70         Dennis Wuycik         182         300         60.7           1971-72         Bobby Jones*         127         190         66.8           1972-73         Mitch Kupchak         239         397         60.2           1975-76         Tommy LaGarde*         156         255         61.2           1975-76         Tommy LaGarde*         173         269         64.3           1977-78         Mike O'Koren*         173         26		Pete Brennan	170		
1959-60         Lee Shaffer         169         388         43.6           1960-61         Jim Hudock         94         188         50.0           1961-62         Donnie Walsh*         85         152         55.9           1962-63         Billy Cunningham         186         380         48.7           1963-64         Charlie Shaffer         117         221         52.5           1964-65         Billy Cunningham         237         481         49.1           1965-66         Larry Miller         219         400         54.8           1966-67         Rusty Clark*         181         328         55.2           1967-68         Charles Scott         234         470         49.8           1969-70         Dennis Wuycik         148         270         54.8           1970-71         Dennis Wuycik*         182         300         60.7           1971-72         Bobby Jones*         189         326         58.0           1972-73         Mitch Kupchak         239         397         60.2           1975-76         Tommy LaGarde*         108         125         61.2           1976-77         Tommy LaGarde*         108 <td< td=""><td></td><td></td><td></td><td></td><td>46.8</td></td<>					46.8
1960-61         Jim Hudock         94         188         50.0           1961-62         Donnie Walsh*         85         152         55.9           1962-63         Billy Cunningham         186         380         48.7           1963-64         Charlie Shaffer         117         221         52.5           1964-65         Billy Cunningham         237         481         49.1           1965-66         Larry Miller         219         400         54.8           1966-67         Rusty Clark*         181         328         55.2           1967-68         Charles Scott         234         470         49.8           1969-70         Dennis Wuycik         148         270         54.8           1970-71         Dennis Wuycik*         182         300         60.7           1971-72         Bobby Jones*         189         326         58.0           1972-73         Mitch Kupchak         239         397         60.2           1975-76         Tommy LaGarde*         156         255         61.2           1976-77         Tommy LaGarde*         173         269         64.3           1978-79         Al Wood*         210         36			169		
1961-62         Donnie Walsh*         85         152         55.9           1962-63         Billy Cunningham         186         380         48.7           1963-64         Charlie Shaffer         117         221         52.5           1964-65         Billy Cunningham         237         481         49.1           1965-66         Larry Miller         219         400         54.8           1966-67         Rusty Clark*         181         328         55.2           1967-68         Charles Scott         234         470         49.8           1969-70         Dennis Wuycik         148         270         54.8           1970-71         Dennis Wuycik*         182         300         60.7           1971-72         Bobby Jones*         127         190         66.8           1972-73         Mitch Kupchak         239         397         60.2           1975-76         Tommy LaGarde*         156         255         61.2           1975-77         Tommy LaGarde         108         182         59.3           1977-78         Mike O'Koren*         173         269         64.3           1978-79         Al Wood         216					
1962-63         Billy Cunningham         186         380         48.7           1963-64         Charlie Shaffer         117         221         52.5           1964-65         Billy Cunningham         237         481         49.1           1966-65         Billy Cunningham         237         481         49.1           1966-66         Larry Miller         219         400         54.8           1966-67         Rusty Clark*         181         328         55.2           1967-68         Charles Scott         234         470         49.8           1968-69         Bill Bunting*         217         363         59.8           1969-70         Dennis Wuycik         182         300         60.7           1971-72         Bobby Jones*         127         190         66.8           1972-73         Mitch Kupchak         239         397         60.2           1975-76         Tommy LaGarde*         156         255         61.2           1976-77         Tommy LaGarde         108         182         59.3           1977-78         Mike O'Koren*         173         269         64.3           1978-79         Al Wood         216         <					
1963-64         Charlie Shaffer         117         221         52.5           1964-65         Billy Cunningham         237         481         49.1           1965-66         Larry Miller         219         400         54.8           1966-67         Rusty Clark*         181         328         55.2           1967-68         Charles Scott         234         470         49.8           1968-69         Bill Bunting*         217         363         59.8           1969-70         Dennis Wuycik         182         300         60.7           1970-71         Dennis Wuycik*         182         300         60.7           1971-72         Bobby Jones*         127         190         66.8           1972-73         Mitch Kupchak         239         307         60.2           1975-76         Tommy LaGarde*         156         255         61.2           1976-77         Tommy LaGarde         108         182         59.3           1977-78         Mike O'Koren*         173         269         64.3           1978-79         Al Wood         216         378         57.1           1980-81         Sam Perkins         199         318<					
1964-65         Billy Cunningham         237         481         49.1           1965-66         Larry Miller         219         400         54.8           1966-67         Rusty Clark*         181         328         55.2           1967-68         Charles Scott         234         470         49.8           1968-69         Bill Bunting*         217         363         59.8           1969-70         Dennis Wuycik         182         300         60.7           1971-72         Bobby Jones*         127         190         66.8           1972-73         Mitch Kupchak         99         164         60.4           1973-74         Bobby Jones*         189         326         58.0           1975-76         Tommy LaGarde*         156         255         61.2           1976-77         Tommy LaGarde         108         182         59.3           1977-78         Mike O'Koren*         173         269         64.3           1978-79         Al Wood         216         378         57.1           1980-81         Sam Perkins         199         318         62.6           1981-82         Sam Daugherty         120         61.0	-				
1965-66         Larry Miller         219         400         54.8           1966-67         Rusty Clark*         181         328         55.2           1967-68         Charles Scott         234         470         49.8           1968-69         Bill Bunting*         217         363         59.8           1969-70         Dennis Wuycik         148         270         54.8           1970-71         Dennis Wuycik*         182         300         60.7           1971-72         Bobby Jones*         127         190         66.8           1972-73         Mitch Kupchak         99         164         60.4           1973-74         Bobby Jones*         189         326         58.0           1974-75         Mitch Kupchak         239         397         60.2           1975-76         Tommy LaGarde         108         182         59.3           1977-78         Mike O'Koren*         173         269         64.3           1978-79         Al Wood         216         378         57.1           1980-81         Sam Perkins         199         318         62.6           1981-82         Sam Perkins         174         301					
1966-67         Rusty Clark*         181         328         55.2           1967-68         Charles Scott         234         470         49.8           1968-69         Bill Bunting*         217         363         59.8           1969-70         Dennis Wuycik         148         270         54.8           1970-71         Dennis Wuycik*         182         300         60.7           1971-72         Bobby Jones*         127         190         66.8           1972-73         Mitch Kupchak         99         164         60.4           1973-74         Bobby Jones*         189         326         58.0           1974-75         Mitch Kupchak         239         397         60.2           1975-76         Tommy LaGarde         108         182         59.3           1976-77         Tommy LaGarde         108         182         59.3           1978-79         Al Wood         216         378         57.1           1980-81         Sam Perkins         199         318         62.6           1981-82         Sam Perkins         174         301         57.8           1982-83         Brad Daugherty         128         210					
1967-68         Charles Scott         234         470         49.8           1968-69         Bill Bunting*         217         363         59.8           1969-70         Dennis Wuycik         148         270         54.8           1970-71         Dennis Wuycik*         182         300         60.7           1971-72         Bobby Jones*         127         190         66.8           1972-73         Mitch Kupchak         99         164         60.4           1973-74         Bobby Jones*         189         326         58.0           1974-75         Mitch Kupchak         239         397         60.2           1975-76         Tommy LaGarde*         156         255         61.2           1976-77         Tommy LaGarde         108         182         59.3           1977-78         Mike O'Koren*         173         269         64.3           1978-79         Al Wood*         210         367         57.2           1979-80         Al Wood*         210         367         57.8           1982-83         Brad Daugherty         110         197         55.8           1982-83         Brad Daugherty         128         210					
1968-69         Bill Bunting*         217         363         59.8           1969-70         Dennis Wuycik         148         270         54.8           1970-71         Dennis Wuycik*         182         300         60.7           1971-72         Bobby Jones*         127         190         66.8           1972-73         Mitch Kupchak         299         326         58.0           1974-75         Mitch Kupchak         239         397         60.2           1975-76         Tommy LaGarde*         156         255         61.2           1976-77         Tommy LaGarde*         173         269         64.3           1978-79         Al Wood*         210         367         57.2           1979-80         Al Wood*         210         367         57.2           1979-80         Al Wood*         210         378         57.1           1980-81         Sam Perkins         174         301         57.8           1982-83         Brad Daugherty         128         210         61.0           1984-85         Brad Daugherty         238         381         62.5           1985-86         Brad Daugherty*#         284         438					
1969-70         Dennis Wuycik         148         270         54.8           1970-71         Dennis Wuycik*         182         300         60.7           1971-72         Bobby Jones*         127         190         66.8           1972-73         Mitch Kupchak         99         164         60.4           1973-74         Bobby Jones*         189         326         58.0           1974-75         Mitch Kupchak         239         397         60.2           1975-76         Tommy LaGarde*         156         255         61.2           1976-77         Tommy LaGarde*         173         269         64.3           1978-79         Al Wood*         210         367         57.2           1979-80         Al Wood*         216         378         57.1           1980-81         Sam Perkins         174         301         57.8           1981-82         Sam Perkins         174         301         57.8           1982-83         Brad Daugherty         128         210         61.0           1984-85         Brad Daugherty         238         381         62.5           1985-86         Brad Daugherty         238         381					
1970-71         Dennis Wuycik*         182         300         60.7           1971-72         Bobby Jones*         127         190         66.8           1972-73         Mitch Kupchak         99         164         60.4           1973-74         Bobby Jones*         189         326         58.0           1974-75         Mitch Kupchak         239         397         60.2           1975-76         Tommy LaGarde*         156         255         61.2           1976-77         Tommy LaGarde*         173         269         64.3           1978-79         Al Wood*         210         367         57.2           1979-80         Al Wood*         216         378         57.1           1980-81         Sam Perkins         194         301         57.8           1982-83         Brad Daugherty         110         197         55.8           1982-83         Brad Daugherty         238         381         62.5           1983-84         Brad Daugherty         238         381         62.5           1985-86         Brad Daugherty         238         381         62.5           1985-86         Brad Daugherty         238         339 <td>-</td> <td></td> <td></td> <td></td> <td></td>	-				
1971-72         Bobby Jones*         127         190         66.8           1972-73         Mitch Kupchak         99         164         60.4           1973-74         Bobby Jones*         189         326         58.0           1974-75         Mitch Kupchak         239         397         60.2           1975-76         Tommy LaGarde*         156         255         61.2           1976-77         Tommy LaGarde*         108         182         59.3           1977-78         Mike O'Koren*         173         269         64.3           1978-79         Al Wood*         210         367         57.2           1979-80         Al Wood*         216         378         57.1           1980-81         Sam Perkins         199         318         62.6           1981-82         Sam Perkins         174         301         57.8           1982-83         Brad Daugherty         128         210         61.0           1984-85         Brad Daugherty         238         381         62.5           1985-86         Brad Daugherty         238         384         62.5           1985-86         Brad Daugherty         238         384					
1972-73         Mitch Kupchak         99         164         60.4           1973-74         Bobby Jones*         189         326         58.0           1974-75         Mitch Kupchak         239         397         60.2           1975-76         Tommy LaGarde*         156         255         61.2           1976-77         Tommy LaGarde*         156         255         61.2           1976-77         Mike O'Koren*         173         269         64.3           1978-79         Al Wood*         210         367         57.2           1979-80         Al Wood         216         378         57.1           1980-81         Sam Perkins         199         318         62.6           1981-82         Sam Perkins         174         301         57.8           1982-83         Brad Daugherty         128         210         61.0           1984-85         Brad Daugherty         128         210         61.0           1985-86         Brad Daugherty         284         438         64.8           1986-87         J.R. Reid         198         329         58.4           1987-88         J.R. Reid         120         211 <td< td=""><td></td><td></td><td></td><td></td><td></td></td<>					
1973-74         Bobby Jones*         189         326         58.0           1974-75         Mitch Kupchak         239         397         60.2           1975-76         Tommy LaGarde*         156         255         61.2           1976-77         Tommy LaGarde*         108         182         59.3           1977-78         Mike O'Koren*         173         269         64.3           1978-79         Al Wood*         210         367         57.2           1979-80         Al Wood         216         378         57.1           1980-81         Sam Perkins         199         318         62.6           1981-82         Sam Perkins         199         318         62.6           1981-83         Brad Daugherty         128         210         61.0           1984-85         Brad Daugherty         128         210         61.0           1984-85         Brad Daugherty         284         438         64.8           1986-87         J.R. Reid         198         399         58.4           1987-88         J.R. Reid         120         211         56.9           1990-91         Pete Chilcutt         175         325 <t< td=""><td></td><td></td><td></td><td></td><td></td></t<>					
1974-75         Mitch Kupchak         239         397         60.2           1975-76         Tommy LaGarde*         156         255         61.2           1975-76         Tommy LaGarde*         156         255         61.2           1976-77         Tommy LaGarde         108         182         59.3           1977-78         Mike O'Koren*         173         269         64.3           1978-79         Al Wood*         210         367         57.2           1979-80         Al Wood         216         378         57.1           1980-81         Sam Perkins         199         318         62.6           1981-82         Sam Perkins         174         301         57.8           1982-83         Brad Daugherty         128         210         61.0           1984-85         Brad Daugherty         128         210         61.0           1984-85         Brad Daugherty         238         381         62.5           1985-86         Brad Daugherty*         284         438         64.8           1986-87         J.R. Reid         120         211         56.9           1987-88         J.R. Reid         120         211					
1975-76         Tommy LaGarde*         156         255         61.2           1976-77         Tommy LaGarde         108         182         59.3           1977-78         Mike O'Koren*         173         269         64.3           1978-79         Al Wood*         210         367         57.2           1979-80         Al Wood         216         378         57.1           1980-81         Sam Perkins         199         318         62.6           1981-82         Sam Perkins         174         301         57.8           1982-83         Brad Daugherty         110         197         55.8           1983-84         Brad Daugherty         128         210         61.0           1984-85         Brad Daugherty         238         381         62.5           1985-86         Brad Daugherty*#         284         438         64.8           1986-87         J.R. Reid         164         267         61.4           1987-88         J.R. Reid         164         267         61.4           1989-90         Kevin Madden         120         211         56.9           1990-91         Pete Chilcutt         175         325					
1976-77         Tommy LaGarde         108         182         59.3           1977-78         Mike O'Koren*         173         269         64.3           1978-79         Al Wood*         210         367         57.2           1979-80         Al Wood         216         378         57.1           1980-81         Sam Perkins         199         318         62.6           1981-82         Sam Perkins         174         301         57.8           1982-83         Brad Daugherty         128         210         61.0           1984-85         Brad Daugherty         238         381         62.5           1985-86         Brad Daugherty*#         284         438         64.8           1986-87         J.R. Reid         198         339         58.4           1987-88         J.R. Reid         164         267         61.4           1989-90         Kevin Madden         120         211	-				
1977-78         Mike O'Koren*         173         269         64.3           1978-79         Al Wood*         210         367         57.2           1979-80         Al Wood*         216         378         57.1           1980-81         Sam Perkins         199         318         62.6           1981-82         Sam Perkins         174         301         57.8           1982-83         Brad Daugherty         110         197         55.8           1983-84         Brad Daugherty         128         210         61.0           1984-85         Brad Daugherty         238         381         62.5           1985-86         Brad Daugherty         238         381         62.5           1985-87         J.R. Reid         164         267         61.4           1986-90         Kevin Madden         120         211	<u>1975-76</u>				
1978-79         Al Wood*         210         367         57.2           1979-80         Al Wood         216         378         57.1           1980-81         Sam Perkins         199         318         62.6           1981-82         Sam Perkins         174         301         57.8           1982-83         Brad Daugherty         110         197         55.8           1983-84         Brad Daugherty         128         210         61.0           1984-85         Brad Daugherty         238         381         62.5           1985-86         Brad Daugherty         238         381         62.5           1986-87         J.R. Reid         198         339         58.4           1987-98         J.R. Reid         164         267         61.4           1989-90         Kevin Madden         120         211					
1979-80         Al Wood         216         378         57.1           1980-81         Sam Perkins         199         318         62.6           1981-82         Sam Perkins         174         301         57.8           1982-83         Brad Daugherty         110         197         55.8           1983-84         Brad Daugherty         128         210         61.0           1984-85         Brad Daugherty         238         381         62.5           1985-86         Brad Daugherty*#         284         438         64.8           1986-87         J.R. Reid         198         339         58.4           1987-88         J.R. Reid         128         211         56.9           1987-89         J.R. Reid         164         267         61.4           1989-90         Kevin Madden         120         211         56.9           1991-92         Eric Montross         140         244         57.4           1992-93         Eric Montross         120         244         57.4           1992-93         Rasheed Wallace         139         230         60.4           1994-95         Rasheed Wallace*         238         364		Mike O'Koren*		269	
1980-81         Sam Perkins         199         318         62.6           1981-82         Sam Perkins         174         301         57.8           1982-83         Brad Daugherty         110         197         55.8           1983-84         Brad Daugherty         128         210         61.0           1984-85         Brad Daugherty         238         381         62.5           1985-86         Brad Daugherty*         284         438         64.8           1986-87         J.R. Reid         198         339         58.4           1987-88         J.R. Reid         122         366         60.7           1988-89         J.R. Reid         120         211         56.9           1990-91         Pete Chilcutt         175         325         53.8           1991-92         Eric Montross         140         244         57.4           1992-93         Rasheed Wallace         139         230         60.4           1994-95         Rasheed Wallace         139         230         60.4           1995-96         Antawn Jamison*         201         322         62.4           1995-97         Antawn Jamison         270         496<	<u>1978-79</u>	Al Wood*			
1981-82         Sam Perkins         174         301         57.8           1982-83         Brad Daugherty         110         197         55.8           1983-84         Brad Daugherty         128         210         61.0           1984-85         Brad Daugherty         128         210         61.0           1984-85         Brad Daugherty         238         381         62.5           1985-86         Brad Daugherty*#         284         438         64.8           1986-87         J.R. Reid         198         339         58.4           1987-88         J.R. Reid         122         366         60.7           1988-89         J.R. Reid         120         211         56.9           1990-91         Pete Chilcutt         175         325         53.8           1991-92         Eric Montross         140         244         57.4           1992-93         Rasheed Wallace         139         230         60.4           1994-95         Rasheed Wallace*         238         364         65.4           1995-96         Antawn Jamison         270         496         54.4           1997-98         Vince Carter*         224         3					
1982-83         Brad Daugherty         110         197         55.8           1983-84         Brad Daugherty         128         210         61.0           1984-85         Brad Daugherty         128         210         61.0           1984-85         Brad Daugherty         238         381         62.5           1985-86         Brad Daugherty*         284         438         64.8           1986-87         J.R. Reid         198         339         58.4           1987-88         J.R. Reid         122         366         60.7           1988-89         J.R. Reid         164         267         61.4           1989-90         Kevin Madden         120         211         56.9           1990-91         Pete Chilcutt         175         325         53.8           1991-92         Eric Montross         140         244         57.4           1992-93         Eric Montross         222         361         61.5           1993-94         Rasheed Wallace         139         230         60.4           1994-95         Rasheed Wallace*         238         364         65.4           1995-96         Antawn Jamison         270         4	1980-81	Sam Perkins		318	62.6
1983-84         Brad Daugherty         128         210         61.0           1984-85         Brad Daugherty         238         381         62.5           1985-86         Brad Daugherty         238         381         62.5           1985-86         Brad Daugherty*#         284         438         64.8           1986-87         J.R. Reid         198         339         58.4           1987-88         J.R. Reid         198         339         58.4           1987-88         J.R. Reid         120         211         56.9           1988-89         J.R. Reid         164         267         61.4           1989-90         Kevin Madden         120         211         56.9           1990-91         Pete Chilcutt         175         325         53.8           1991-92         Eric Montross         120         244         57.4           1992-93         Eric Montross         222         361         61.5           1993-94         Rasheed Wallace         139         230         60.4           1995-96         Antawn Jamison         270         496         54.4           1995-97         Antawn Jamison         270         496 <td><u>1981-82</u></td> <td>Sam Perkins</td> <td>174</td> <td>301</td> <td>57.8</td>	<u>1981-82</u>	Sam Perkins	174	301	57.8
1984-85         Brad Daugherty         238         381         62.5           1985-86         Brad Daugherty*#         284         438         64.8           1986-87         J.R. Reid         198         339         58.4           1986-87         J.R. Reid         198         339         58.4           1987-88         J.R. Reid         222         366         60.7           1988-89         J.R. Reid         164         267         61.4           1989-90         Kevin Madden         120         211         56.9           1990-91         Pete Chilcutt         175         325         53.8           1991-92         Eric Montross         140         244         57.4           1992-93         Eric Montross         222         361         61.5           1993-94         Rasheed Wallace         139         230         60.4           1994-95         Rasheed Wallace*         238         364         65.4           1995-96         Antawn Jamison*         201         322         62.4           1996-97         Antawn Jamison         270         496         54.4           1997-98         Vince Carter*         224         379 </td <td>1982-83</td> <td>Brad Daugherty</td> <td>110</td> <td>197</td> <td>55.8</td>	1982-83	Brad Daugherty	110	197	55.8
1985-86         Brad Daugherty*#         284         438         64.8           1986-87         J.R. Reid         198         339         58.4           1986-87         J.R. Reid         198         339         58.4           1987-88         J.R. Reid         222         366         60.7           1988-89         J.R. Reid         164         267         61.4           1989-90         Kevin Madden         120         211         56.9           1990-91         Pete Chilcutt         175         325         53.8           1991-92         Eric Montross         140         244         57.4           1992-93         Eric Montross         222         361         61.5           1993-94         Rasheed Wallace         139         230         60.4           1994-95         Rasheed Wallace*         238         364         65.4           1995-96         Antawn Jamison*         201         322         62.4           1996-97         Antawn Jamison         270         496         54.4           1997-98         Vince Carter*         224         379         59.1           1998-99         Brendan Haywood         160         247<	1983-84	Brad Daugherty	128	210	
1986-87         J.R. Reid         198         339         58.4           1987-88         J.R. Reid         222         366         60.7           1988-89         J.R. Reid         164         267         61.4           1989-90         Kevin Madden         120         211         56.9           1990-91         Pete Chilcutt         175         325         53.8           1991-92         Eric Montross         140         244         57.4           1992-93         Eric Montross         222         361         61.5           1993-94         Rasheed Wallace         139         230         60.4           1994-95         Rasheed Wallace*         238         364         65.4           1995-96         Antawn Jamison*         201         322         62.4           1996-97         Antawn Jamison         270         496         54.4           1997-98         Vince Carter*         224         379         59.1           1998-99         Brendan Haywood         160         247         64.8           1999-00         Brendan Haywood         155         262         59.2           2001-02         Jawad Williams         104	1984-85	Brad Daugherty	238	381	62.5
1987-88         J.R. Reid         222         366         60.7           1988-89         J.R. Reid         164         267         61.4           1989-90         Kevin Madden         120         211         56.9           1990-91         Pete Chilcutt         175         325         53.8           1991-92         Eric Montross         140         244         57.4           1992-93         Eric Montross         222         361         61.5           1993-94         Rasheed Wallace         139         230         60.4           1994-95         Rasheed Wallace*         238         364         65.4           1995-96         Antawn Jamison*         201         322         62.4           1996-97         Antawn Jamison         270         496         54.4           1997-98         Vince Carter*         224         379         59.1           1998-99         Brendan Haywood         160         247         64.8           1999-00         Brendan Haywood         155         262         59.2           2001-02         Jawad Williams         104         202         51.5           2002-03         Rashad McCants         216	1985-86	Brad Daugherty*#	284	438	64.8
1988-89         J.R. Reid         164         267         61.4           1989-90         Kevin Madden         120         211         56.9           1990-91         Pete Chilcutt         175         325         53.8           1991-92         Eric Montross         140         244         57.4           1992-93         Eric Montross         222         361         61.5           1993-94         Rasheed Wallace         139         230         60.4           1994-95         Rasheed Wallace*         238         364         65.4           1995-96         Antawn Jamison*         201         322         62.4           1996-97         Antawn Jamison         270         496         54.4           1997-98         Vince Carter*         224         379         59.1           1998-99         Brendan Haywood         160         247         64.8           1999-00         Brendan Haywood         155         262         59.2           2001-02         Jawad Williams         104         202         51.5           2002-03         Rashad McCants         215         438         49.1           2004-05         Sean May         228	1986-87	J.R. Reid	198	339	58.4
1989-90         Kevin Madden         120         211         56.9           1990-91         Pete Chilcutt         175         325         53.8           1991-92         Eric Montross         140         244         57.4           1992-93         Eric Montross         222         361         61.5           1993-94         Rasheed Wallace         139         230         60.4           1994-95         Rasheed Wallace*         238         364         65.4           1995-96         Antawn Jamison*         201         322         62.4           1996-97         Antawn Jamison         270         496         54.4           1997-98         Vince Carter*         224         379         59.1           1998-99         Brendan Haywood         160         247         64.8           1999-00         Brendan Haywood         155         262         59.2           2001-02         Jawad Williams         104         202         51.5           2002-03         Rashad McCants         216         451         47.9           2004-05         Sean May         228         402         56.7           2004-05         Sean May         228         <	1987-88	J.R. Reid	222	366	60.7
1990-91         Pete Chilcutt         175         325         53.8           1991-92         Eric Montross         140         244         57.4           1992-93         Eric Montross         222         361         61.5           1993-94         Rasheed Wallace         139         230         60.4           1994-95         Rasheed Wallace         139         230         60.4           1994-95         Rasheed Wallace         238         364         65.4           1995-96         Antawn Jamison         270         496         54.4           1997-98         Vince Carter*         224         379         59.1           1998-99         Brendan Haywood         160         247         64.8           1999-00         Brendan Haywood         155         262         59.2           2001-02         Jawad Williams         104         202         51.5           2002-03         Rashad McCants         216         451         47.9           2004-05         Sean May         228         402         56.7           2005-06         Tyler Hansbrough         199         349         57.0           2006-07         Brandan Wright*         228	1988-89		164	267	61.4
1991-92         Eric Montross         140         244         57.4           1992-93         Eric Montross         222         361         61.5           1993-94         Rasheed Wallace         139         230         60.4           1993-94         Rasheed Wallace         139         230         60.4           1993-94         Rasheed Wallace         238         364         65.4           1995-96         Antawn Jamison         201         322         62.4           1996-97         Antawn Jamison         270         496         54.4           1997-98         Vince Carter*         224         379         59.1           1998-99         Brendan Haywood         160         247         64.8           1999-00         Brendan Haywood         155         262         59.2           2001-01         Brendan Haywood         155         262         59.2           2001-02         Jawad Williams         104         202         51.5           2002-03         Rashad McCants         216         451         47.9           2004-05         Sean May         228         402         56.7           2005-06         Tyler Hansbrough         199 <td>1989-90</td> <td>Kevin Madden</td> <td>120</td> <td>211</td> <td>56.9</td>	1989-90	Kevin Madden	120	211	56.9
1991-92         Eric Montross         140         244         57.4           1992-93         Eric Montross         222         361         61.5           1993-94         Rasheed Wallace         139         230         60.4           1993-94         Rasheed Wallace         139         230         60.4           1993-94         Rasheed Wallace         238         364         65.4           1995-96         Antawn Jamison         201         322         62.4           1996-97         Antawn Jamison         270         496         54.4           1997-98         Vince Carter*         224         379         59.1           1998-99         Brendan Haywood         160         247         64.8           1999-00         Brendan Haywood         155         262         59.2           2001-01         Brendan Haywood         155         262         59.2           2001-02         Jawad Williams         104         202         51.5           2002-03         Rashad McCants         216         451         47.9           2004-05         Sean May         228         402         56.7           2005-06         Tyler Hansbrough         199 <td></td> <td></td> <td></td> <td></td> <td></td>					
1992-93         Eric Montross         222         361         61.5           1993-94         Rasheed Wallace         139         230         60.4           1994-95         Rasheed Wallace*         238         364         65.4           1995-96         Antawn Jamison*         201         322         62.4           1996-97         Antawn Jamison         270         496         54.4           1997-98         Vince Carter*         224         379         59.1           1998-99         Brendan Haywood         160         247         64.8           1999-00         Brendan Haywood         155         262         59.2           2001-01         Brendan Haywood         155         262         59.2           2001-02         Jawad Williams         104         202         51.5           2002-03         Rashad McCants         216         451         47.9           2004-05         Sean May         228         402         56.7           2005-06         Tyler Hansbrough         199         349         57.0           2006-07         Brandan Wright*         228         353         64.6					
1993-94         Rasheed Wallace         139         230         60.4           1994-95         Rasheed Wallace*         238         364         65.4           1995-96         Antawn Jamison*         201         322         62.4           1996-97         Antawn Jamison         270         496         54.4           1997-98         Vince Carter*         224         379         59.1           1998-99         Brendan Haywood         160         247         64.8           1999-00         Brendan Haywood*#         191         274         69.7           2000-01         Brendan Haywood         155         262         59.2           2001-02         Jawad Williams         104         202         51.5           2002-03         Rashad McCants         215         438         49.1           2003-04         Rashad McCants         216         451         47.9           2004-05         Sean May         228         402         56.7           2005-06         Tyler Hansbrough         199         349         57.0           2006-07         Brandan Wright*         228         353         64.6					
1994-95         Rasheed Wallace*         238         364         65.4           1995-96         Antawn Jamison*         201         322         62.4           1996-97         Antawn Jamison         270         496         54.4           1997-98         Vince Carter*         224         379         59.1           1998-99         Brendan Haywood         160         247         64.8           1999-00         Brendan Haywood*#         191         274         69.7           2000-01         Brendan Haywood         155         262         59.2           2001-02         Jawad Williams         104         202         51.5           2002-03         Rashad McCants         215         438         49.1           2003-04         Rashad McCants         216         451         47.9           2004-05         Sean May         228         402         56.7           2005-06         Tyler Hansbrough         199         349         57.0           2006-07         Brandan Wright*         228         353         64.6					
1995-96         Antawn Jamison*         201         322         62.4           1996-97         Antawn Jamison         270         496         54.4           1997-98         Vince Carter*         224         379         59.1           1998-99         Brendan Haywood         160         247         64.8           1999-00         Brendan Haywood*#         191         274         69.7           2000-01         Brendan Haywood         155         262         59.2           2001-02         Jawad Williams         104         202         51.5           2002-03         Rashad McCants         215         438         49.1           2003-04         Rashad McCants         216         451         47.9           2004-05         Sean May         228         402         56.7           2005-06         Tyler Hansbrough         199         349         57.0           2006-07         Brandan Wright*         228         353         64.6					
1996-97         Antawn Jamison         270         496         54.4           1997-98         Vince Carter*         224         379         59.1           1998-99         Brendan Haywood         160         247         64.8           1999-00         Brendan Haywood*#         191         274         69.7           2000-01         Brendan Haywood         155         262         59.2           2001-02         Jawad Williams         104         202         51.5           2002-03         Rashad McCants         216         451         47.9           2004-05         Sean May         228         402         56.7           2005-06         Tyler Hansbrough         199         349         57.0           2006-07         Brandan Wright*         228         353         64.6					
1997-98         Vince Carter*         224         379         59.1           1998-99         Brendan Haywood         160         247         64.8           1999-00         Brendan Haywood*#         191         274         69.7           2000-01         Brendan Haywood         155         262         59.2           2001-02         Jawad Williams         104         202         51.5           2002-03         Rashad McCants         215         438         49.1           2003-04         Rashad McCants         216         451         47.9           2004-05         Sean May         228         402         56.7           2005-06         Tyler Hansbrough         199         349         57.0           2006-07         Brandan Wright*         228         353         64.6					
1998-99         Brendan Haywood         160         247         64.8           1999-00         Brendan Haywood*#         191         274         69.7           2000-01         Brendan Haywood         155         262         59.2           2001-02         Jawad Williams         104         202         51.5           2002-03         Rashad McCants         216         438         49.1           2003-04         Rashad McCants         216         451         47.9           2004-05         Sean May         228         402         56.7           2005-06         Tyler Hansbrough         199         349         57.0           2006-07         Brandan Wright*         228         353         64.6					
1999-00         Brendan Haywood*#         191         274         69.7           2000-01         Brendan Haywood         155         262         59.2           2001-02         Jawad Williams         104         202         51.5           2002-03         Rashad McCants         215         438         49.1           2003-04         Rashad McCants         216         451         47.9           2004-05         Sean May         228         402         56.7           2005-06         Tyler Hansbrough         199         349         57.0           2006-07         Brandan Wright*         228         353         64.6					
2000-01         Brendan Haywood         155         262         59.2           2001-02         Jawad Williams         104         202         51.5           2002-03         Rashad McCants         215         438         49.1           2003-04         Rashad McCants         216         451         47.9           2004-05         Sean May         228         402         56.7           2005-06         Tyler Hansbrough         199         349         57.0           2006-07         Brandan Wright*         228         353         64.6					
2001-02         Jawad Williams         104         202         51.5           2002-03         Rashad McCants         215         438         49.1           2003-04         Rashad McCants         216         451         47.9           2004-05         Sean May         228         402         56.7           2005-06         Tyler Hansbrough         199         349         57.0           2006-07         Brandan Wright*         228         353         64.6					
2002-03         Rashad McCants         215         438         49.1           2003-04         Rashad McCants         216         451         47.9           2004-05         Sean May         228         402         56.7           2005-06         Tyler Hansbrough         199         349         57.0           2006-07         Brandan Wright*         228         353         64.6					
2003-04         Rashad McCants         216         451         47.9           2004-05         Sean May         228         402         56.7           2005-06         Tyler Hansbrough         199         349         57.0           2006-07         Brandan Wright*         228         353         64.6					
2004-05         Sean May         228         402         56.7           2005-06         Tyler Hansbrough         199         349         57.0           2006-07         Brandan Wright*         228         353         64.6					
2005-06         Tyler Hansbrough         199         349         57.0           2006-07         Brandan Wright*         228         353         64.6	-				
2006-07 Brandan Wright* 228 353 64.6					
2007-08 Tyler Hansbrough 289 535 54.0					
	2007-08	Tyler Hansbrough	289	535	54.0

#### FREE THROW PERCENTAGE (min. 50 free throws made)

			,	
Year	Player	FTM	FTA	Pct.
1951-52	AI Lifson	99	140	70.7
1952-53	Al Lifson	100	142	70.4
1953-54	Al Lifson	74	97	76.3
1954-55	Tony Radovich	60	80	75.0
1955-56	Tony Radovich	63	76	82.9
1956-57	Lennie Rosenbluth	285	376	75.8
1957-58	Harvey Salz	64	84	76.1
1958-59	Lee Shaffer	74	96	77.0



Tyler Hansbrough has led UNC in scoring and rebounding three seasons in a row.

York Larese* York Larese arry Brown arry Brown Ray Respess Bob Lewis Bob Lewis Bob Lewis Dick Grubar Bill Bunting Charles Scott Dennis Wuycik Cim Huband Ed Stahl Darrell Elston Phil Ford Commy LaGarde Phil Ford*	131         124         101         95         52         123         222         167         64         143         169         53         73         81         126	151 158 127 122 66 175 274 211 90 173 215 197 57 88 93 161	86.8 78.5 79.5 77.9 78.8 70.3 81.0 79.1 71.1 82.7 78.6 85.8 93.0 83.0 83.0
arry Brown arry Brown Ray Respess Bob Lewis Bob Lewis Bob Lewis Dick Grubar Bill Bunting Charles Scott Dennis Wuycik Cim Huband Ed Stahl Darrell Elston Phil Ford Tommy LaGarde	101           95           52           123           222           167           64           143           169           53           73           81           126	127 122 66 175 274 211 90 173 215 197 57 88 93	79.5         77.9         78.8         70.3         81.0         79.1         71.1         82.7         78.6         85.8         93.0         83.0
arry Brown Ray Respess Bob Lewis Bob Lewis Dick Grubar Bill Bunting Charles Scott Dennis Wuycik Cim Huband Ed Stahl Darrell Elston Phil Ford Tommy LaGarde	95 52 123 222 167 64 143 169 169 53 73 81 126	122 66 175 274 211 90 173 215 197 57 88 93	77.9 78.8 70.3 81.0 79.1 71.1 82.7 78.6 85.8 93.0 83.0
Ray Respess Bob Lewis Bob Lewis Dob Lewis Dick Grubar Bill Bunting Charles Scott Dennis Wuycik Cim Huband Cid Stahl Darrell Elston Phil Ford Tommy LaGarde	52 123 222 167 64 143 169 169 53 73 81 126	66 175 274 211 90 173 215 197 57 88 93	78.8 70.3 81.0 79.1 71.1 82.7 78.6 85.8 93.0 83.0
Bob Lewis Bob Lewis Bob Lewis Dick Grubar Dick Grubar Dick Grubar Charles Scott Dennis Wuycik Charles Scott Dennis Wuycik Cim Huband Ci Stahl Darrell Elston Phil Ford Tommy LaGarde	123 222 167 64 143 169 169 53 73 81 126	175 274 211 90 173 215 197 57 88 93	70.3 81.0 79.1 71.1 82.7 78.6 85.8 93.0 83.0
Bob Lewis Bob Lewis Dick Grubar Dick Grubar Dicharles Scott Dennis Wuycik Charles Scott Dennis Wuycik Cim Huband Cim Huband Cim Huband Darrell Elston Phil Ford Commy LaGarde	222 167 64 143 169 169 53 73 81 126	274 211 90 173 215 197 57 88 93	81.0 79.1 71.1 82.7 78.6 85.8 93.0 83.0
Bob Lewis Dick Grubar Bill Bunting Charles Scott Dennis Wuycik (im Huband Cim Huband Cim Huband Cim Huband Cim Huband Darrell Elston Phil Ford Commy LaGarde	167 64 143 169 169 53 73 81 126	211 90 173 215 197 57 88 93	79.1 71.1 82.7 78.6 85.8 93.0 83.0
Dick Grubar Bill Bunting Charles Scott Jennis Wuycik Kim Huband Ed Stahl Jarrell Elston Phil Ford Tommy LaGarde	64 143 169 169 53 73 81 126	90 173 215 197 57 88 93	71.1 82.7 78.6 85.8 93.0 83.0
Bill Bunting Charles Scott Dennis Wuycik Kim Huband Ed Stahl Darrell Elston Phil Ford Tommy LaGarde	143 169 169 53 73 81 126	173 215 197 57 88 93	82.7 78.6 85.8 93.0 83.0
Charles Scott Dennis Wuycik Kim Huband Ed Stahl Darrell Elston Phil Ford Tommy LaGarde	169 169 53 73 81 126	215 197 57 88 93	78.6 85.8 93.0 83.0
Dennis Wuycik Kim Huband Ed Stahl Darrell Elston Phil Ford Tommy LaGarde	169 53 73 81 126	197 57 88 93	85.8 93.0 83.0
Kim Huband Ed Stahl Darrell Elston Phil Ford Tommy LaGarde	53 73 81 126	57 88 93	93.0 83.0
d Stahl Darrell Elston Phil Ford Tommy LaGarde	73 81 126	88 93	83.0
Darrell Elston Phil Ford Tommy LaGarde	81 126	93	
Phil Ford Tommy LaGarde	126		074
ommy LaGarde	-	161	87.1
	400	101	78.3
Phil Ford*	106	131	80.9
	157	184	85.3
Phil Ford	149	184	81.0
/like O'Koren	144	188	76.6
N Wood	118	154	76.6
immy Black	93	118	78.8
Aatt Doherty	71	92	77.2
im Braddock	67	81	82.7
Sam Perkins*	155	181	85.6
Steve Hale*	85	97	87.6
Steve Hale	85	103	82.5
eff Lebo*	79	93	84.9
Ranzino Smith	52	58	89.7
eff Lebo	89	103	86.4
lubert Davis	59	74	79.7
lubert Davis	81	97	83.5
lubert Davis*	140	169	82.8
Oonald Williams*	97	117	82.9
Oonald Williams	77	100	77.0
erry Stackhouse	185	260	71.2
eff McInnis	88	110	80.0
Shammond Williams	88	108	81.5
Shammond Williams*	133	146	91.1
ason Capel	76	89	85.4
ason Capel	116	140	82.9
oseph Forte	133	156	85.3
ason Capel	112	136	82.4
	hil Ford dike O'Koren J Wood immy Black Matt Doherty im Braddock iam Perkins* iteve Hale* iteve Hale* iteve Hale eff Lebo* tanzino Smith eff Lebo lubert Davis lubert Davis lubert Davis bonald Williams* bonald Williams erry Stackhouse eff McInnis ihammond Williams ihammond Williams ason Capel ason Capel oseph Forte	Thil Ford         149           Name         144           I Wood         118           Immy Black         93           Matt Doherty         71           Im Braddock         67           iam Perkins*         155           iteve Hale*         85           eff Lebo*         79           tanzino Smith         52           eff Lebo*         89           lubert Davis         81           and Williams*         97           bonald Williams         77           erry Stackhouse         185           eff McInnis         88           shammond Williams*         133           ason Capel         76           ason Capel         76           ason Capel         116           oseph Forte         133	Thil Ford         149         184           Nike O'Koren         144         188           J Wood         118         154           Immy Black         93         118           Matt Doherty         71         92           im Braddock         67         81           iam Perkins*         155         181           iteve Hale*         85         97           iteve Hale         85         103           eff Lebo*         79         93           tanzino Smith         52         58           lubert Davis         59         74           lubert Davis         81         97           lubert Davis         81         100           erry Stackhouse         185         260           eff McInnis         88         108           ihammond Williams*         133         146           ason Capel         76         89           ason Capel         76         89

2002-03	Jawad Williams	97	129	75.2
2003-04	Raymond Felton	85	105	81.0
2004-05	Marvin Williams	138	163	84.7
2005-06	Reyshawn Terry	108	135	80.0
2006-07	Wayne Ellington	51	61	83.6
2007-08	Danny Green	69	79	87.3

#### THREE-POINT FIELD GOAL PERCENTAGE (min. 25 field goals made)

(min. 25 neiu goai	s mau	ie)	
Player	FGM	FGA	Pct.
Jim Braddock	43	93	46.2
Jeff Lebo	67	149	45.0
Jeff Lebo	78	168	46.4
Steve Bucknall	62	148	41.9
Rick Fox	70	160	43.8
Hubert Davis*	64	131	48.9
Hubert Davis	85	198	42.9
Donald Williams	83	199	41.7
Jeff McInnis	27	65	41.5
Dante Calabria*	66	133	49.6
Shammond Williams	46	116	39.7
Shammond Williams	95	227	41.9
Vince Carter	44	107	41.1
Ademola Okulaja	59	137	43.1
Jason Capel	46	121	38.0
Jason Capel	56	134	41.8
Adam Boone	34	79	43.0
Rashad McCants	72	174	41.4
Rashad McCants	78	191	40.8
Raymond Felton*	70	159	44.0
Wes Miller	64	145	44.1
Reyshawn Terry	45	103	43.7
Wayne Ellington	78	195	40.0
	Player Jim Braddock Jeff Lebo Steve Bucknall Rick Fox Hubert Davis* Hubert Davis* Donald Williams Jeff McInnis Dante Calabria* Shammond Williams Shammond Williams Vince Carter Ademola Okulaja Jason Capel Jason Capel Jason Capel Adam Boone Rashad McCants Rashad McCants Rashad McCants Rashad McCants Raymond Felton*	PlayerFGMJim Braddock43Jeff Lebo67Jeff Lebo78Steve Bucknall62Rick Fox70Hubert Davis*64Hubert Davis85Donald Williams83Jeff McInnis27Dante Calabria*66Shammond Williams95Vince Carter44Ademola Okulaja59Jason Capel56Adam Boone34Rashad McCants72Rashad McCants78Raymond Felton*70Wes Miller64Reyshawn Terry45	Jim Braddock         43         93           Jeff Lebo         67         149           Jeff Lebo         78         168           Steve Bucknall         62         148           Rick Fox         70         160           Hubert Davis*         64         131           Hubert Davis         85         198           Donald Williams         83         199           Jeff McInnis         27         65           Dante Calabria*         66         133           Shammond Williams         46         116           Shammond Williams         95         227           Vince Carter         44         107           Ademola Okulaja         59         133           Jason Capel         46         121           Jason Capel         56         134           Adam Boone         34         79           Rashad McCants         72         174           Rashad McCants         78         191           Raymond Felton*         70         159           Wes Miller         64         145           Reyshawn Terry         45         103

#### SCORING AVERAGE Year Player PPG 1951-52 15.8 Al Lifson 1952-53 Al Lifson 14.7 1953-54 Jerry Vayda 17.0 1954-55 Lennie Rosenbluth 25.5 1955-56 Lennie Rosenbluth\* 26.7 1956-57 Lennie Rosenbluth 28.0 1957-58 Pete Brennan\* 21.3 1958-59 York Larese 15.1 1959-60 Lee Shaffer\* 18.2 1960-61 York Larese 23.1 1961-62 Larry Brown 16.5 1962-63 Billy Cunningham 22.7 1963-64 Billy Cunningham\* 26.0 1964-65 25.4 Billy Cunningham\* 1965-66 Bob Lewis\* 27.4 21.9 1966-67 Larry Miller 1967-68 Larry Miller 22.4 22.3 1968-69 Charles Scott 1969-70 Charles Scott\* 27.1 1970-71 Dennis Wuycik 18.4 19.5 1971-72 Robert McAdoo 1972-73 George Karl 17.0 **Bobby Jones** 1973-74 16.1 1974-75 Mitch Kupchak 18.5 1975-76 Phil Ford 18.6 Phil Ford 1976-77 18.7 1977-78 Phil Ford 20.8 1978-79 Al Wood 17.8 1979-80 Al Wood 19.0 1980-81 18.1 Al Wood 1981-82 15.6 James Worthy 1982-83 Michael Jordan 20.0 1983-84 Michael Jordan\* 19.6 1984-85 Brad Daugherty 17.3 1985-86 Brad Daugherty 20.2 1986-87 Kenny Smith 16.9 1987-88 J.R. Reid 18.0 1988-89 J.R. Reid 15.9 1989-90 **Rick Fox** 16.2



164 🐼 2008-09

## KETBALLRECORDS 2004-05 Sean May 2005-06 Tyler Hansbrough 10.7


1990-91	Rick Fox	16.9	
1991-92	Hubert Davis	21.4	
1992-93	Eric Montross	15.8	
1993-94	Donald Williams	14.3	
1994-95	Jerry Stackhouse	19.2	
1995-96	Jeff McInnis	16.5	
1996-97	Antawn Jamison	19.1	
1997-98	Antawn Jamison*	22.2	
1998-99	Ademola Okulaja	13.9	
1999-00	Joseph Forte	16.7	
2000-01	Joseph Forte	20.9	
2001-02	Jason Capel	15.6	
2002-03	Rashad McCants	17.0	
2003-04	Rashad McCants*	20.0	
2004-05	Sean May	17.5	
2005-06	Tyler Hansbrough	18.9	
2006-07	Tyler Hansbrough	18.4	
2007-08	Tyler Hansbrough*	22.6	

#### **REBOUNDING AVERAGE**

Year	Player	RPG
1951-52	Howard Deasy	10.7
1952-53	Bud Maddie	11.6
1953-54	Paul Likins	10.9
1954-55	Lennie Rosenbluth	11.7
1955-56	Lennie Rosenbluth	11.5
1956-57	Pete Brennan	10.4
1957-58	Pete Brennan*	11.7
1958-59	Dick Kepley	7.3
1959-60	Doug Moe	11.3
1960-61	Doug Moe	14.0
1961-62	Jim Hudock	10.1
1962-63	Billy Cunningham*	16.1
1963-64	Billy Cunningham*	15.8
1964-65	Billy Cunningham*	14.3
1965-66	Larry Miller	10.3
1966-67	Rusty Clark	10.3
1967-68	Rusty Clark	11.0
1968-69	Rusty Clark	9.2
1969-70	Lee Dedmon	9.4
1970-71	Lee Dedmon	8.5
1971-72	Robert McAdoo	10.1
1972-73	Bobby Jones	10.5
1973-74	Bobby Jones	9.8
1974-75	Mitch Kupchak	10.8
1975-76	Mitch Kupchak*	11.3
1976-77	Tommy LaGarde	7.4
1977-78	Mike O'Koren	6.7
1978-79	Mike O'Koren	7.2
1979-80	Mike O'Koren	7.4
1980-81	James Worthy	8.4
1981-82	Sam Perkins	7.8
1982-83	Sam Perkins	9.4
1983-84	Sam Perkins	9.6
1984-85	Brad Daugherty*	9.7
1985-86	Brad Daugherty	9.0
1986-87	J.R. Reid	7.4
1987-88	J.R. Reid	8.9
1988-89	Scott Williams	7.3
1989-90	Scott Williams	7.3
1990-91	George Lynch	7.4
1991-92	George Lynch	8.8
1992-93	George Lynch	9.6
1993-94	Eric Montross	8.1
1994-95	Jerry Stackhouse	8.2
1995-96	Antawn Jamison	9.7
1996-97	Antawn Jamison	9.4
1997-98	Antawn Jamison*	10.5
1998-99	Ademola Okulaja	8.4
1999-00	Brendan Haywood	7.5
2000-01	Jason Capel	7.3
	Brendan Haywood	7.3
2001-02	Jason Capel	8.6
2002-03	Jawad Williams	5.6
2003-04	Sean May*	9.8

2005-06	Tyler Hansbrough	7.8
2006-07	Tyler Hansbrough	7.9
2007-08	Tyler Hansbrough*	10.2
	BLOCKED SH	OTS
Year	Player	Blocks
<u>1975-76</u>	Mitch Kupchak	32
<u>1976-77</u>	Tommy LaGarde	31
1977-78	Jeff Wolf	23
1978-79	Pete Budko	27
1979-80	Jeff Wolf	28
1980-81	Sam Perkins	67
1981-82	Sam Perkins	53
1982-83	Sam Perkins	65
1983-84	Sam Perkins	60
1984-85	Warren Martin	81
1985-86	Warren Martin	81
1986-87	Dave Popson	27
	J.R. Reid	27
	Scott Williams	27
1987-88	Scott Williams	43
1988-89	Scott Williams	50
1989-90	Scott Williams	41
1990-91	Pete Chilcutt	35
1991-92	Kevin Salvadori	63
1992-93	Eric Montross	47
1993-94	Rasheed Wallace	63
1994-95	Rasheed Wallace	93
1995-96	Serge Zwikker	49
1996-97	Serge Zwikker	61
1997-98	Makhtar Ndiaye	54
1998-99	Brendan Haywood	60
1999-00	Brendan Haywood	91
2000-01	Brendan Haywood*	120
2001-02	Kris Lang	33
2002-03	Jawad Williams	37
2003-04	Sean May	37
2004-05	Sean May	38
2005-06	Danny Green	32
2006-07	Brandan Wright	65
2007-08	Deon Thompson	51

#### ASSISTS Player Assists Year 1968-69 Charles Scott 108 Eddie Fogler 1969-70 92 1970-71 Steve Previs 90 1971-72 Steve Previs 151 1972-73 George Karl 192



Ed Cota led Carolina and the ACC in assists for four consecutive years from 1997-2000.

1973-74	Darrell Elston	158	
1974-75	Phil Ford	161	
1975-76	Phil Ford*	203	
1976-77	Phil Ford*	217	
1977-78	Phil Ford*	172	
1978-79	Mike O'Koren	99	
1979-80	Mike O'Koren	104	
1980-81	Jimmy Black	188	
1981-82	Jimmy Black*	213	
1982-83	Matt Doherty	150	
1983-84	Matt Doherty	124	
1984-85	Kenny Smith	235	
1985-86	Kenny Smith	210	
1986-87	Kenny Smith	209	
1987-88	Jeff Lebo	159	
1988-89	Steve Bucknall	196	
1989-90	King Rice	217	
1990-91	King Rice	207	
1991-92	Derrick Phelps	207	
1992-93	Derrick Phelps	196	
1993-94	Derrick Phelps	176	
1994-95	Jeff McInnis	180	
1995-96	Jeff McInnis	170	
1996-97	Ed Cota*	234	
1997-98	Ed Cota*	274	
1998-99	Ed Cota*	238	
1999-00	Ed Cota*	284	
2000-01	Ronald Curry	119	
2001-02	Adam Boone	89	
2002-03	Raymond Felton	236	
2003-04	Raymond Felton*	213	
2004-05	Raymond Felton*	248	
2005-06	Bobby Frasor	136	
2006-07	Ty Lawson	213	
2007-08	Ty Lawson	165	

Year         Player         Steals           1975-76         Walter Davis         71           1976-77         Walter Davis         78           1977-78         Dudley Bradley         61           1978-79         Dudley Bradley*         97           1979-80         Mike O'Koren         43           1980-81         Jimmy Black         64           1981-82         Jimmy Black         58           1982-83         Michael Jordan         78           1983-84         Michael Jordan         50           1984-85         Kenny Smith         64           1985-86         Steve Hale         55           1986-87         Kenny Smith         51           1987-88         Scott Williams         45           1988-89         Rick Fox         70           1989-90         Rick Fox         70           1991-92         Derrick Phelps         78           1992-93         George Lynch         89           1993-94         Derrick Phelps         60           1994-95         Jerff McInnis         38           1992-96         Jeff McInnis         38           1993-99         Ademola Okulaja		STEALS	;
1976-77       Walter Davis       78         1977-78       Dudley Bradley       61         1978-79       Dudley Bradley*       97         1979-80       Mike O'Koren       43         1980-81       Jimmy Black       64         1981-82       Jimmy Black       58         1982-83       Michael Jordan       78         1983-84       Michael Jordan       50         1984-85       Kenny Smith       64         1985-86       Steve Hale       55         1986-87       Kenny Smith       51         1987-88       Scott Williams       45         1989-90       Rick Fox       47         1989-90       Rick Fox       54         1990-91       Rick Fox       70         1991-92       Derrick Phelps       78         1992-93       George Lynch       89         1993-94       Derrick Phelps       60         1994-95       Jerry Stackhouse       50         1995-96       Jeff McInnis       38         1992-97       Ed Cota       57         1997-98       Ed Cota       58         1998-90       Joseph Forte       54	Year	Player	Steals
1977-78         Dudley Bradley         61           1978-79         Dudley Bradley*         97           1979-80         Mike O'Koren         43           1980-81         Jimmy Black         64           1981-82         Jimmy Black         58           1982-83         Michael Jordan         78           1983-84         Michael Jordan         50           1984-85         Kenny Smith         64           1985-86         Steve Hale         55           1986-87         Kenny Smith         51           1987-88         Scott Williams         45           1989-90         Rick Fox         47           1989-90         Rick Fox         54           1990-91         Rick Fox         70           1991-92         Derrick Phelps         78           1992-93         George Lynch         89           1993-94         Derrick Phelps         60           1994-95         Jerry Stackhouse         50           1995-96         Jeff McInnis         38           1998-97         Ed Cota         57           1997-98         Ed Cota         58           1998-99         Ademola Okulaja	1975-76	Walter Davis	
1978-79         Dudley Bradley*         97           1979-80         Mike O'Koren         43           1980-81         Jimmy Black         64           1981-82         Jimmy Black         58           1982-83         Michael Jordan         78           1983-84         Michael Jordan         50           1984-85         Kenny Smith         64           1985-86         Steve Hale         55           1986-87         Kenny Smith         51           1987-88         Scott Williams         45           1988-89         Rick Fox         47           1989-90         Rick Fox         54           1980-91         Rick Fox         70           1991-92         Derrick Phelps         78           1992-93         George Lynch         89           1993-94         Derrick Phelps         60           1994-95         Jerry Stackhouse         50           1995-96         Jeff McInnis         38           1996-97         Ed Cota         57           1997-98         Ed Cota         58           1998-99         Ademola Okulaja         46           1999-00         Joseph Forte         54		Walter Davis	78
1979-80         Mike O'Koren         43           1980-81         Jimmy Black         64           1981-82         Jimmy Black         58           1982-83         Michael Jordan         78           1983-84         Michael Jordan         50           1984-85         Kenny Smith         64           1985-86         Steve Hale         55           1986-87         Kenny Smith         51           1987-88         Scott Williams         45           1988-89         Rick Fox         47           1989-90         Rick Fox         54           King Rice         54           1990-91         Rick Fox         70           1991-92         Derrick Phelps         78           1992-93         George Lynch         89           1993-94         Derrick Phelps         60           1994-95         Jerry Stackhouse         50           1995-96         Jeff McInnis         38           1996-97         Ed Cota         57           1997-98         Ed Cota         58           1998-99         Ademola Okulaja         46           1999-00         Joseph Forte         67		Dudley Bradley	61
1980-81         Jimmy Black         64           1981-82         Jimmy Black         58           1982-83         Michael Jordan         78           1983-84         Michael Jordan         50           1983-84         Michael Jordan         50           1983-85         Kenny Smith         64           1985-86         Steve Hale         55           1986-87         Kenny Smith         51           1987-88         Scott Williams         45           1988-89         Rick Fox         47           1989-90         Rick Fox         54           King Rice         54           1990-91         Rick Fox         70           1991-92         Derrick Phelps         78           1992-93         George Lynch         89           1993-94         Derrick Phelps         60           1994-95         Jerry Stackhouse         50           1995-96         Jeff McInnis         38           1996-97         Ed Cota         57           1997-98         Ed Cota         58           1998-99         Ademola Okulaja         46           1999-00         Joseph Forte         61	1978-79		97
1981-82         Jimmy Black         58           1982-83         Michael Jordan         78           1983-84         Michael Jordan         50           1984-85         Kenny Smith         64           1985-86         Steve Hale         55           1986-87         Kenny Smith         51           1987-88         Scott Williams         45           1988-89         Rick Fox         47           1989-90         Rick Fox         54           King Rice         54           1990-91         Rick Fox         70           1991-92         Derrick Phelps         78           1992-93         George Lynch         89           1993-94         Derrick Phelps         60           1994-95         Jerry Stackhouse         50           1995-96         Jeff McInnis         38           1996-97         Ed Cota         58           1998-99         Ademola Okulaja         46           1999-00         Joseph Forte         54           2000-01         Joseph Forte         54           2000-01         Joseph Forte         67           2001-02         Jason Capel         29		Mike O'Koren	
1982-83         Michael Jordan         78           1983-84         Michael Jordan         50           1984-85         Kenny Smith         64           1985-86         Steve Hale         55           1986-87         Kenny Smith         51           1987-88         Scott Williams         45           1988-89         Rick Fox         47           1989-90         Rick Fox         54           King Rice         54           1990-91         Rick Fox         70           1991-92         Derrick Phelps         78           1992-93         George Lynch         89           1993-94         Derrick Phelps         60           1994-95         Jerry Stackhouse         50           1995-96         Jeff McInnis         38           1996-97         Ed Cota         57           1997-98         Ed Cota         58           1998-99         Ademola Okulaja         46           1999-00         Joseph Forte         54           2000-01         Joseph Forte         54           2000-03         Raymond Felton         56           2002-03         Raymond Felton         63	1980-81	Jimmy Black	64
1983-84         Michael Jordan         50           1984-85         Kenny Smith         64           1985-86         Steve Hale         55           1986-87         Kenny Smith         51           1987-88         Scott Williams         45           1988-89         Rick Fox         47           1989-90         Rick Fox         54           1990-91         Rick Fox         70           1991-92         Derrick Phelps         78           1992-93         George Lynch         89           1993-94         Derrick Phelps         60           1994-95         Jerry Stackhouse         50           1995-96         Jeff McInnis         38           1998-97         Ed Cota         57           1997-98         Ed Cota         58           1998-90         Joseph Forte         54           2000-01         Joseph Forte         54           2000-01         Joseph Forte         54           2002-03         Raymond Felton         56           2002-03         Raymond Felton         56           2004-05         Raymond Felton         72           2005-06         Tyler Hansbrough <t< td=""><td>1981-82</td><td></td><td>58</td></t<>	1981-82		58
1984-85         Kenny Smith         64           1985-86         Steve Hale         55           1986-87         Kenny Smith         51           1987-88         Scott Williams         45           1988-89         Rick Fox         47           1989-90         Rick Fox         54           King Rice         54           1990-91         Rick Fox         70           1991-92         Derrick Phelps         78           1992-93         George Lynch         89           1993-94         Derrick Phelps         60           1994-95         Jerry Stackhouse         50           1995-96         Jeff McInnis         38           1996-97         Ed Cota         57           1997-98         Ed Cota         58           1998-99         Ademola Okulaja         46           1999-00         Joseph Forte         54           2000-01         Joseph Forte         54           2000-02         Raymond Felton         56           2002-03         Raymond Felton         63           2004-05         Raymond Felton         72           2005-06         Tyler Hansbrough         38 <tr< td=""><td>1982-83</td><td>Michael Jordan</td><td>78</td></tr<>	1982-83	Michael Jordan	78
1985-86         Steve Hale         55           1986-87         Kenny Smith         51           1987-88         Scott Williams         45           1988-89         Rick Fox         47           1989-90         Rick Fox         54           1989-91         Rick Fox         70           1991-92         Derrick Phelps         78           1992-93         George Lynch         89           1993-94         Derrick Phelps         60           1994-95         Jerry Stackhouse         50           1995-96         Jeff McInnis         38           1996-97         Ed Cota         57           1997-98         Ed Cota         58           1998-90         Joseph Forte         54           2000-01         Joseph Forte         54           2001-02         Jason Capel         29           2002-03         Raymond Felton         56           2004-05         Raymond Felton         72           2005-06         Tyler Hansbrough         38           2006-07         Ty Lawson         58	1983-84	Michael Jordan	50
1986-87         Kenny Smith         51           1987-88         Scott Williams         45           1988-89         Rick Fox         47           1989-90         Rick Fox         54           1990-91         Rick Fox         70           1991-92         Derrick Phelps         78           1992-93         George Lynch         89           1993-94         Derrick Phelps         60           1994-95         Jerry Stackhouse         50           1995-96         Jeff McInnis         38           1996-97         Ed Cota         57           1997-98         Ed Cota         58           1998-90         Joseph Forte         54           2000-01         Joseph Forte         54           2000-01         Joseph Forte         67           2001-02         Jason Capel         29           2002-03         Raymond Felton         56           2003-04         Raymond Felton         72           2005-06         Tyler Hansbrough         38           2006-07         Ty Lawson         58	1984-85	Kenny Smith	64
1987-88         Scott Williams         45           1988-89         Rick Fox         47           1989-90         Rick Fox         54           King Rice         54           1990-91         Rick Fox         70           1991-92         Derrick Phelps         78           1992-93         George Lynch         89           1993-94         Derrick Phelps         60           1994-95         Jerry Stackhouse         50           1995-96         Jeff McInnis         38           1996-97         Ed Cota         57           1997-98         Ed Cota         58           1998-90         Joseph Forte         54           2000-01         Joseph Forte         54           2000-01         Joseph Forte         67           2001-02         Jason Capel         29           2002-03         Raymond Felton         56           2004-05         Raymond Felton         72           2005-06         Tyler Hansbrough         38           2006-07         Ty Lawson         58	1985-86	Steve Hale	55
1988-89         Rick Fox         47           1989-90         Rick Fox         54           King Rice         54           1990-91         Rick Fox         70           1991-92         Derrick Phelps         78           1992-93         George Lynch         89           1993-94         Derrick Phelps         60           1994-95         Jerry Stackhouse         50           1995-96         Jeff McInnis         38           1996-97         Ed Cota         57           1997-98         Ed Cota         58           1998-99         Ademola Okulaja         46           1999-00         Joseph Forte         54           2000-01         Joseph Forte         67           2001-02         Jason Capel         29           2002-03         Raymond Felton         56           2004-05         Raymond Felton         72           2005-06         Tyler Hansbrough         38           2006-07         Ty Lawson         58	1986-87	Kenny Smith	51
1989-90         Rick Fox         54           King Rice         54           1990-91         Rick Fox         70           1991-92         Derrick Phelps         78           1992-93         George Lynch         89           1993-94         Derrick Phelps         60           1994-95         Jerry Stackhouse         50           1995-96         Jeff McInnis         38           1996-97         Ed Cota         57           1997-98         Ed Cota         58           1998-99         Ademola Okulaja         46           1999-00         Joseph Forte         54           2000-01         Joseph Forte         54           2001-02         Jason Capel         29           2002-03         Raymond Felton         56           2003-04         Raymond Felton         72           2005-06         Tyler Hansbrough         38           2006-07         Ty Lawson         58	1987-88	Scott Williams	45
King Rice         54           1990-91         Rick Fox         70           1991-92         Derrick Phelps         78           1992-93         George Lynch         89           1993-94         Derrick Phelps         60           1994-95         Jerry Stackhouse         50           1995-96         Jeff McInnis         38           1996-97         Ed Cota         57           1997-98         Ed Cota         58           1998-99         Ademola Okulaja         46           1999-00         Joseph Forte         54           2000-01         Joseph Forte         54           2001-02         Jason Capel         29           2002-03         Raymond Felton         56           2003-04         Raymond Felton         63           2004-05         Raymond Felton         72           2005-06         Tyler Hansbrough         38           2006-07         Ty Lawson         58	1988-89	Rick Fox	47
1990-91         Rick Fox         70           1991-92         Derrick Phelps         78           1992-93         George Lynch         89           1993-94         Derrick Phelps         60           1994-95         Jerry Stackhouse         50           1995-96         Jeff McInnis         38           1996-97         Ed Cota         57           1997-98         Ed Cota         58           1998-99         Ademola Okulaja         46           1999-00         Joseph Forte         54           2000-01         Joseph Forte         67           2001-02         Jason Capel         29           2002-03         Raymond Felton         63           2004-05         Raymond Felton         72           2005-06         Tyler Hansbrough         38           2006-07         Ty Lawson         58	1989-90	Rick Fox	54
1991-92         Derrick Phelps         78           1992-93         George Lynch         89           1993-94         Derrick Phelps         60           1994-95         Jerry Stackhouse         50           1995-96         Jeff McInnis         38           1996-97         Ed Cota         57           1997-98         Ed Cota         58           1998-99         Ademola Okulaja         46           1999-00         Joseph Forte         54           2000-01         Joseph Forte         67           2002-03         Raymond Felton         56           2003-04         Raymond Felton         63           2005-06         Tyler Hansbrough         38           2006-07         Ty Lawson         58		King Rice	54
1992-93         George Lynch         89           1993-94         Derrick Phelps         60           1994-95         Jerry Stackhouse         50           1995-96         Jeff McInnis         38           1996-97         Ed Cota         57           1997-98         Ed Cota         58           1998-99         Ademola Okulaja         46           1999-00         Joseph Forte         54           2000-01         Joseph Forte         67           2001-02         Jason Capel         29           2002-03         Raymond Felton         63           2004-05         Raymond Felton         72           2005-06         Tyler Hansbrough         38           2006-07         Ty Lawson         58	1990-91	Rick Fox	70
1993-94         Derrick Phelps         60           1994-95         Jerry Stackhouse         50           1995-96         Jeff McInnis         38           1996-97         Ed Cota         57           1997-98         Ed Cota         58           1998-99         Ademola Okulaja         46           1999-00         Joseph Forte         54           2000-01         Joseph Forte         67           2001-02         Jason Capel         29           2002-03         Raymond Felton         63           2004-05         Raymond Felton         72           2005-06         Tyler Hansbrough         38           2006-07         Ty Lawson         58		Derrick Phelps	78
1994-95         Jerry Stackhouse         50           1995-96         Jeff McInnis         38           1996-97         Ed Cota         57           1997-98         Ed Cota         58           1998-99         Ademola Okulaja         46           1999-00         Joseph Forte         54           2000-01         Joseph Forte         67           2001-02         Jason Capel         29           2002-03         Raymond Felton         56           2003-04         Raymond Felton         72           2005-06         Tyler Hansbrough         38           2006-07         Ty Lawson         58	1992-93	George Lynch	89
1995-96         Jeff McInnis         38           1996-97         Ed Cota         57           1997-98         Ed Cota         58           1998-99         Ademola Okulaja         46           1999-00         Joseph Forte         54           2000-01         Joseph Forte         67           2001-02         Jason Capel         29           2002-03         Raymond Felton         56           2003-04         Raymond Felton         72           2005-06         Tyler Hansbrough         38           2006-07         Ty Lawson         58	1993-94	Derrick Phelps	60
1996-97         Ed Cota         57           1997-98         Ed Cota         58           1998-99         Ademola Okulaja         46           1999-00         Joseph Forte         54           2000-01         Joseph Forte         67           2001-02         Jason Capel         29           2002-03         Raymond Felton         56           2004-05         Raymond Felton         72           2005-06         Tyler Hansbrough         38           2006-07         Ty Lawson         58	1994-95	Jerry Stackhouse	
1997-98         Ed Cota         58           1998-99         Ademola Okulaja         46           1999-00         Joseph Forte         54           2000-01         Joseph Forte         67           2001-02         Jason Capel         29           2002-03         Raymond Felton         56           2004-05         Raymond Felton         72           2005-06         Tyler Hansbrough         38           2006-07         Ty Lawson         58	1995-96	Jeff McInnis	38
1998-99         Ademola Okulaja         46           1999-00         Joseph Forte         54           2000-01         Joseph Forte         67           2001-02         Jason Capel         29           2002-03         Raymond Felton         56           2003-04         Raymond Felton         63           2004-05         Raymond Felton         72           2005-06         Tyler Hansbrough         38           2006-07         Ty Lawson         58	1996-97	Ed Cota	57
1999-00         Joseph Forte         54           2000-01         Joseph Forte         67           2001-02         Jason Capel         29           2002-03         Raymond Felton         56           2003-04         Raymond Felton         63           2004-05         Raymond Felton         72           2005-06         Tyler Hansbrough         38           2006-07         Ty Lawson         58	1997-98	Ed Cota	58
2000-01         Joseph Forte         67           2001-02         Jason Capel         29           2002-03         Raymond Felton         56           2003-04         Raymond Felton         63           2004-05         Raymond Felton         72           2005-06         Tyler Hansbrough         38           2006-07         Ty Lawson         58		Ademola Okulaja	
2001-02         Jason Capel         29           2002-03         Raymond Felton         56           2003-04         Raymond Felton         63           2004-05         Raymond Felton         72           2005-06         Tyler Hansbrough         38           2006-07         Ty Lawson         58			• ·
2002-03         Raymond Felton         56           2003-04         Raymond Felton         63           2004-05         Raymond Felton         72           2005-06         Tyler Hansbrough         38           2006-07         Ty Lawson         58	2000-01	Joseph Forte	67
2003-04         Raymond Felton         63           2004-05         Raymond Felton         72           2005-06         Tyler Hansbrough         38           2006-07         Ty Lawson         58	2001-02	Jason Capel	29
2004-05         Raymond Felton         72           2005-06         Tyler Hansbrough         38           2006-07         Ty Lawson         58	2002-03	Raymond Felton	56
2005-06         Tyler Hansbrough         38           2006-07         Ty Lawson         58	2003-04		
2006-07 Ty Lawson 58	2004-05	Raymond Felton	72
	2005-06	Tyler Hansbrough	38
2007-08 Tyler Hansbrough 59	2006-07	Ty Lawson	58
	2007-08	Tyler Hansbrough	59

Bob Donnan

TarHeelBlue.com>

## RECORDS



**BESTS VS. THE ACC** 

#### **BOSTON COLLEGE** Most Points: 26 by Tyler Hansbrough,

Jan. 25, 2006 Most Rebounds: 13 by Tyler Hansbrough, March 10, 2007, in Tampa, Fla.

(ACC Tournament) Most Assists: 10 by Ty Lawson, Jan. 31, 2008 Most Steals: 3 by Wayne Ellington, March 1, 2008, in Chestnut Hill, Mass

Most Blocked Shots: 3 by Reyshawn Terry, Jan. 25, 2006, and Brandan Wright, Feb. 17, 2007, in Chestnut Hill. Mass.

Most Three-Point Field Goals: 4 by three players, most recently by Danny Green, March 1, 2008, in Chestnut Hill, Mass

Most Points by BC vs. UNC: 46 by Tyrese Rice, March 1, 2008 in Chestnut Hill, Mass.

Most Rebounds by BC vs. UNC: 11 by Craig Smith, March 11, 2006 in Greensboro, N.C. (ACC Tournament)

Most Assists by BC vs. UNC: 11 by Louis Hinnant, March 11, 2006 in Greensboro, N.C. (ACC Tournament)

#### CLEMSON

Most Points: 45 by Lennie Rosenbluth, Jan. 14, 1956 in Clemson, S.C.; 45 by Lennie Rosenbluth, March 7, 1957 in Raleigh, N.C. (ACC Tournament)

Most Rebounds: 27 by Billy Cunningham, Feb. 16, 1963, in Charlotte, N.C. (North-South

Doubleheader) Most Assists: 13 by Steve Hale, Feb. 23, 1985 Most Steals: 6 by Dudley Bradley, Jan. 27, 1979 in

Clemson, S.C Most Blocked Shots: 6 by Brendan Haywood, Jan.

17, 2001

Most Three-Point Field Goals: 8 by Jeff McInnis, Feb. 14, 1996, in Clemson, S.C.; 8 by Rashad Mc-Cants March 2 2004

Most Points by Clemson vs. UNC: 35 by Butch Zatezalo, Feb. 15, 1969

Most Rebounds by Clemson vs. UNC: 21 by Earle Maxwell, Feb. 18, 1961; 21 by Dale Davis, Feb. 1, 1989

Most Assists by Clemson vs. UNC: 12 by Grayson Marshall, Jan. 28, 1987



## DUKE

Most Points: 40 by Lennie Rosenbluth, March 1, 1957, in Durham, N.C.; 40 by Charles Scott, March 8, 1969, in Charlotte, N.C. (ACC Tournament)

Most Rebounds: 24 by Sean May, March 6, 2005 Most Assists: 13 by Steve Hale, March 3, 1984; 13 by Ed Cota, March 4, 2000, in Durham, N.C.

Most Steals: 7 by Dudley Bradley, March 3, 1979, in Greensboro, N.C. (ACC Tournament)

Most Blocked Shots: 7 by Danny Green, March 8, 2008, in Durham, N.C

Most Three-Point Field Goals: 6 by Hubert Davis,

March 8, 1992, in Durham, N.C Most Points by Duke vs. UNC: 40 by Art Heyman,

Feb. 23, 1963 Most Rebounds by Duke vs. UNC: 24 by Art Hey-

man, Feb. 23, 1963 Most Assists by Duke vs. UNC: 14 by Kevin Biller-

man, March 2, 1974



(023

166

2008-09

#### **FLORIDA STATE** Most Points: 36 by Joseph Forte, Feb.

22.2001 Most Rebounds: 21 by Tyler Hansbrouogh, Feb. 3, 2008 in Tallahassee, Fla.

Most Assists: 14 by Ed Cota, Jan. 24, 1998 Most Steals: 7 by George Lynch, Jan. 27, 1993 Most Blocked Shots: 7 by Brendan Haywood, Jan. 20, 2001, in Tallahassee, Fla.

Most Three-Point Field Goals: 8 by Hubert Davis, Feb. 27, 1992, in Tallahassee, Fla.; 8 by Dante Calabria, Jan. 25, 1995

Most Points by FSU vs. UNC: 30 by Tim Pickett, Jan. 22, 2004, in Tallahassee, Fla.

Most Rebounds by FSU vs. UNC: 12 on four occasions, most recently by Al Thornton, Jan. 7, 2007 Most Assists by FSU vs. UNC: 11 by Kerry Thompson, Jan. 22, 1997, in Tallahassee, Fla

#### **GEORGIA TECH**

Most Points: 42 by Shammond Williams, Feb. 8, 1998, at Atlanta, Ga

Most Rebounds: 17 by Eric Montross, March 14, 1993 in Charlotte, N.C. (ACC Tournament)

Most Assists: 12 by Ed Cota, Dec. 22, 1998, in Atlanta, Ga

Most Steals: 9 by Derrick Phelps, Feb. 2, 1992, in Atlanta, Ga

Most Blocked Shots: 5 on three occasions, most recently by Brendan Haywood, Feb. 3, 2001

Most Three-Point Field Goals: 8 by Shammond Williams, Feb. 8, 1998, in Atlanta, Ga.

Most Points by Georgia Tech vs. UNC: 37 by Dennis Scott, Feb. 1, 1990, in Atlanta, Ga.

Most Rebounds by Georgia Tech vs. UNC: 18 by Alvin Jones, Feb. 3, 2001 Most Assists by Georgia Tech vs. UNC: 17 by

Kenny Anderson, Feb. 1, 1990, in Atlanta, Ga.

#### MARYLAND



Most Points: 40 by Billy Cunningham, Dec. 18, 1963 Most Rebounds: 30 by Rusty Clark, Feb. 21, 1968

Most Assists: 11 by Steve Bucknall, Jan. 11, 1989; 11 by Ed Cota, Jan. 13, 1999 Most Steals: 7 by Derrick Phelps, Feb. 10, 1994

Most Blocked Shots: 6 by Kevin Salvadori, Jan. 9, 1993

Most Three-Point Field Goals: 6 by Rick Fox, Jan. 10, 1990 in College Park, Md.

Most Points by Maryland vs. UNC: 38 by Jim O'Brien, Jan. 27, 1973

Most Rebounds by Maryland vs. UNC: 21 by Len

Elmore, Feb. 13, 1974 Most Assists by Maryland vs. UNC: 14 by Steve

Blake, Jan. 9, 2002

#### ΜΙΑΜΙ Most Points: 35 by Tyler Hansbrough,



Most Rebounds: 15 by Sean May, Jan. 22, 2005 Most Assists: 10 by Ty Lawson, Jan. 23, 2008 in

Jan. 23, 2008 in Coral Gables, Fla.

Coral Gables, Fla. Most Steals: 3 by Jawad Williams, Jan. 22, 2005

Most Blocked Shots: 4 by Brandan Wright, Jan. 31, 2007 Most Three-Point Field Goals: 3 on three occasions,

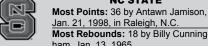
most recently by Wayne Ellington and Ty Lawson, Jan. 31, 2007

Most Points by Miami vs. UNC: 30 by Guillermo Diaz, Jan. 22, 2005

Most Rebounds by Miami vs. UNC: 9 by Gary Hamilton, Jan. 14, 2006

Most Assists by Miami vs. UNC: 7 by Jack McClinton, Jan. 23, 2008, in Coral Gables, Fla.

#### NC STATE



Jan. 21, 1998, in Raleigh, N.C. Most Rebounds: 18 by Billy Cunningham, Jan. 13, 1965 Most Assists: 14 by Phil Ford, Feb.

23, 1977 Most Steals: 6 by Michael Jordan, Feb. 18, 1984; 6 by

George Lynch, Jan. 7, 1993, in Raleigh, N.C Most Blocked Shots: 8 by Warren Martin, Jan. 16, 1985

Most Three-Point Field Goals: 8 by Raymond Felton, Jan. 26, 2003, in Raleigh, N.C.

Most Points by NC State vs. UNC: 37 by Rodney Monroe, Feb. 6, 1991

Most Rebounds by NC State vs. UNC: 24 by Ronnie Shavlik, Dec. 31, 1955 Most Assists by NC State vs. UNC: 13 by Nate Mc-

Millan, Feb. 16, 1985



VIRGINIA Most Points: 41 by Charles Scott,

March 5, 1970, in Charlotte, N.C. (ACC Tournament) Most Rebounds: 25 by Lennie Rosen-

bluth, Jan. 11, 1955

Most Assists: 10 by George Karl, Feb. 24, 1973, in Charlottesville, Va.; 10 by Ed Cota vs. Virginia, March 7, 1997, in Greensboro, N.C. (ACC Tournament); 10 by Ed Cota, Jan. 18, 2000, in Charlottesville, Va Most Steals: 6 by Al Wood, Feb. 3, 1981; 6 by Michael Jordan, Jan. 15, 1983

Most Blocked Shots: 6 by Rasheed Wallace, Feb. 19, 1994; 6 by Rasheed Wallace Feb. 19, 1995, in Charlottesville, Va.

Most Three-Point Field Goals: 5 by Joe Wolf, March 7, 1987, in Landover, Md. (ACC Tournament); 5 by Rick Fox, March 9, 1990, in Charlotte, N.C. (ACC Tournament); 5 by Donald Williams, Jan. 18, 1995; 5 by David Noel, March 1, 2006

Most Points by Virginia vs. UNC: 45 by Buzzy Wilkinson, Feb. 8, 1954

Most Rebounds by Virginia vs. UNC: 19 by Ralph Sampson, Jan. 9, 1982

Most Assists by Virginia vs. UNC: 12 by John Johnson, March 7, 1987



#### **VIRGINIA TECH**

Most Points: 26 by Tyler Hansbrough, March 15, 2008, in Charlotte, N.C. (ACC Tournament)

Most Rebounds: 15 by Tyler Hansbrough, Jan. 13, 2007, in Blacksburg, Va.

Most Assists: 7 by Quentin Thomas, Feb. 16, 2008 Most Steals: 3 by Ty Lawson, Jan. 13, 2007, in Blacksburg, Va.

Most Blocked Shots: 5 by Jawad Williams, Dec. 19, 2004, in Blacksburg, Va

Most Three-Point Field Goals: 3 on three occasions, most recently by Wayne Ellington, March 15, 2008 in Charlotte, N.C. (ACC Tournament)

Most Points by Virginia Tech vs. UNC: 33 by Zabian Dowdell, Feb. 13, 2007

Most Rebounds by Virginia Tech vs. UNC: 14 by Deron Washington, Feb. 13, 2007

Most Assists by Virginia Tech vs. UNC: 6 on three occasions, most recently by Malcolm Delaney, March

15, 2008 in Charlotte, N.C. (ACC Tournament)

Most Assists: 13 by Ed Cota, Feb. 12, 2000

Greensboro, N.C. (Big Four Tournament)

Most Steals: 7 by Dudley Bradley, Dec. 1, 1978, in

Most Blocked Shots: 5 by Warren Martin, Feb. 8,

Most Three-Point Field Goals: 6 by Joseph Forte,

All games in Chapel Hill unless otherwise noted

opponents were members of the ACC).

Single-game bests vs. ACC teams reflect stats only

from ACC regular-season or Tournament games (while

Most Assists by Wake Forest vs. UNC: 17 by Tyrone



ham, Feb. 9, 1965

1986

Feb. 12, 2000

Bogues, Feb. 8, 1986

WAKE FOREST Most Points: 43 by Charles Scott, Jan.

Most Rebounds: 19 by Billy Cunning-

### RECORDS ROLIN BAL

## **30-POINT GAMES**

			JU-PUINI	GAIMIES
	Poin	ts	Player	Opponent Date and Site
	49	Bob Lewis	Florida State	Dec. 16, 1965 at Chapel Hill
	48	Billy Cunningham	Tulane	Dec. 10, 1964 at Chapel Hill
	47	Lennie Rosenbluth	Furman	Dec. 4, 1956 at Chapel Hill
	45 45	George Glamack Lennie Rosenbluth	Clemson Clemson	Feb. 10, 1941 at Chapel Hill Jan. 14, 1956 at Clemson, S.C.
	45 45	Lennie Rosenbluth	William & Mary	Feb. 7, 1956 at Chapel Hill
	45*	Lennie Rosenbluth	Clemson	Mar. 7, 1957 at Raleigh, N.C.
	43 43	Bob Lewis Charles Scott	Richmond Wake Forest	Dec. 8, 1965 at Chapel Hill Jan. 17, 1970 at Chapel Hill
	42	Shammond Williams	Georgia Tech	Feb. 8, 1998 at Atlanta, Ga.
	41* 41	Charles Scott Kenny Smith	Virginia Clemson	Mar. 5, 1970 at Charlotte, N.C. Jan. 28, 1987 at Clemson, S.C.
	40	Lennie Rosenbluth	Duke	Mar. 1, 1957 at Durham, N.C.
	40 40*	Billy Cunningham Charles Scott	Maryland Duke	Jan. 13, 1964 at Chapel Hill Mar. 8, 1969 at Charlotte, N.C.
	40	Tyler Hansbrough	Georgia Tech	Feb. 15, 2006 at Chapel Hill
	39	Lennie Rosenbluth	William & Mary	Dec. 11, 1954 at Williamsburg, Va.
	39^ 39	Lennie Rosenbluth Dennis Wuycik	Canisius Creighton	Mar. 15, 1957 at Philadelphia, Pa. Dec. 12, 1970 at Charlotte, N.C.
	39^	Al Wood	Virginia	Mar. 28, 1981 at Philadelphia, Pa.
	39 <b>39</b>	Michael Jordan Tyler Hansbrough	Georgia Tech Clemson	Jan. 29, 1983 at Greensboro, N.C. Feb. 10, 2008 at Chapel Hill
	38*	Lennie Rosenbluth	South Carolina	Mar. 9, 1957 at Raleigh, N.C.
	38 38	Billy Cunningham Larry Miller	Virginia Virginia	Feb. 23, 1965 at Chapel Hill Jan. 28, 1967 at Chapel Hill
	38	Joseph Forte	Tulsa	Nov. 11, 2000 at Chapel Hill
	37	Lennie Rosenbluth	South Carolina	Dec. 9, 1954 at Chapel Hill
	37# 37	York Larese Bob Lewis	Duke Wake Forest	Dec. 29, 1959 at Raleigh, N.C. Feb. 3, 1966 at Chapel Hill
	36#	Lennie Rosenbluth	Utah	Dec. 27, 1956 at Raleigh, N.C.
	36	York Larese	South Carolina	Feb. 8, 1961 at Columbia, S.C.
	36 36	Billy Cunningham Bob Lewis	Clemson N.C. State	Feb. 20, 1965 at Charlotte, N.C. Feb. 14, 1967 at Raleigh, N.C.
	36	Charles Scott	Tulane	Dec. 20, 1969 at New Orleans, La.
	36^ 36	Mitch Kupchak Sam Perkins	Boston College Virginia	Mar. 22, 1975 at Providence, R.I. Jan. 15, 1983 at Charlottesville, Va.
	36	Antawn Jamison	Pittsburgh	Nov. 29, 1996 at Chapel Hill
	36 36	Antawn Jamison Antawn Jamison	N.C. State Maryland	Jan. 21, 1998 at Raleigh, N.C. Feb. 14, 1998 at Chapel Hill
	36	Joseph Forte	Florida State	Feb. 22, 2001 at Chapel Hill
	36	Wayne Ellington	Clemson	Jan. 6, 2008 at Clemson, S.C.
	35# 35*	Lennie Rosenbluth Lennie Rosenbluth	Villanova Virginia	Dec. 29, 1955 at Raleigh, N.C. Mar. 1, 1956 at Raleigh, N.C.
	35	Lennie Rosenbluth	Duke	Feb. 9, 1957 at Chapel Hill
	35 35	Billy Cunningham Bob Lewis	Wake Forest Virginia	Jan. 6, 1965 at Winston-Salem, N.C Jan. 16, 1965 at Charlottesville, Va.
	35	Billy Cunningham	Wake Forest	Feb. 9, 1965 at Chapel Hill
	35 35	Bob Lewis Bob Lewis	Wake Forest Virginia	Feb. 9, 1965 at Chapel Hill Feb. 22, 1966 at Chapel Hill
	35^	Charles Scott	Drake	Mar. 22, 1969 at Louisville, Ky.
	35 35	Charles Scott Mitch Kupchak	Clemson Tulane	Jan. 15, 1970 at Clemson, S.C. Feb. 14, 1976 at New Orleans, La.
	35	Hubert Davis	Duke	Mar. 8, 1992 at Durham, N.C.
	35 <b>35</b>	Antawn Jamison Tyler Hansbrough	Duke <b>Miami</b>	Feb. 5, 1998 at Chapel Hill Jan. 23, 2008 at Coral Gables, Fla.
	34	Lennie Rosenbluth	Clemson	Jan. 11, 1957 at Chapel Hill
	34*	Billy Cunningham	South Carolina	Mar. 5, 1964 at Raleigh, N.C.
	34 34	Bob Lewis Bob Lewis	William & Mary Wake Forest	Dec. 4, 1965 at Chapel Hill Jan. 5, 1966 at Winston-Salem, N.C
	34	Bob Lewis	NYU	Feb. 9, 1966 at New York, N.Y.
	34 34	Charles Scott Charles Scott	N.C. State Duke	Feb. 12, 1968 at Chapel Hill Jan. 4, 1969 at Chapel Hill
	34	Charles Scott	Oregon	Dec. 2, 1969 at Greensboro, N.C.
	34~ 34	Bill Chamberlain Phil Ford	Georgia Tech Duke	Mar. 27, 1971 at New York, N.Y. Feb. 25, 1978 at Chapel Hill
	34	Al Wood	South Florida	Dec. 3, 1979 at Tampa, Fla.
1				

CAROLINA



Wayne Ellington (left) scored 36 points at Clemson and Ty Lawson had three 10-assist games in 2007-08.



Sean May had 10 career 15-re-bound games, including a career-high 24 in the win over Duke in 2004-05 in Chapel Hill.

Key		C Tournament ga AA Tournament g	
(Bo	Id indicates active pla	yer)	
34	Hubert Davis	Florida State	Feb. 27, 1992 at Tallahassee, Fla.
33 33 33 33 33 33 33 33 33 33 33 33 33	Lennie Rosenbluth Billy Cunningham Billy Cunningham Billy Cunningham Billy Cunningham Billy Cunningham Larry Miller Larry Miller Bob Lewis Bob Lewis Bob Lewis Bob Lewis Charles Scott Al Wood Al Wood Brad Daugherty Rasheed Wallace Antawn Jamison Joseph Forte <b>Tyler Hansbrough</b>	Wake Forest Virginia Maryland Wake Forest Clemson Virginia Ohio State Oregon State Vanderbilt Utah South Carolina N.C. State Virginia Tech Virginia Fordham Maryland Duke Virginia <b>Michigan State</b>	Feb. 15, 1956 at Chapel Hill Jan. 19, 1963 at Charlottesville, Va Feb. 7, 1963 at Charlottesville, Va Feb. 4, 1964 at Chapel Hill Feb. 14, 1964 at Charlotte, N.C. Jan. 16, 1965 at Charlottesville, Va Dec. 6, 1965 at Columbus, Ohio Dec. 30, 1967 at Portland, Ore. Dec. 11, 1965 at Nashville, Tenn. Dec. 30, 1965 at Charlotte, N.C. Feb. 19, 1966 at Charlotte, N.C. Feb. 9, 1970 at Chapel Hill Feb. 3, 1979 at Charlotte, N.C. Feb. 3, 1981 at Charlotte, N.C. Feb. 3, 1981 at Chapel Hill Jan. 9, 1986 at New York, N.Y. Mar. 11, 1995 at Greensboro, N.C. Mar. 2, 1997 at Chapel Hill Mar. 17, 2007 at Winston-Salem, I
32 32# 32 32 32 32 32 32 32 32 32 32 32 32 32	Lennie Rosenbluth Lennie Rosenbluth Pete Brennan Pete Brennan Tommy Kearns York Larese Doug Moe Billy Cunningham Billy Cunningham Billy Cunningham Charlie Shaffer Larry Miller Bob Lewis Larry Miller Charles Scott Charles Scott S	Florida State	Jan. 11, 1955 at Chapel Hill Dec. 28, 1956 at Raleigh, N.C. Jan. 4, 1958 at Chapel Hill Feb. 18, 1958 at Chapel Hill Feb. 4, 1959 at Chapel Hill Feb. 4, 1959 at Chapel Hill Feb. 6, 1959 at Durham, N.C. Feb. 9, 1963 at Chapel Hill Dec. 9, 1963 at Chapel Hill Dec. 9, 1963 at New Orleans, La. Dec. 8, 1965 at Chapel Hill Dec. 27, 1965 at Greensboro, N.C. Mar. 11, 1967 at Greensboro, N.C. Feb. 10, 1968 at Blacksburg, Va. Mar. 15, 1969 at College Park, Md. Jan. 3, 1970 at Charlotte, N.C. Feb. 13, 1970 at Charlotte, N.C. Dec. 29, 1978 at Rochester, N.Y. Feb. 29, 1980 at Greensboro, N.C. Jan. 22, 1983 at Chapel Hill Mar. 5, 1983 at Durham, N.C. Feb. 18, 1984 at Chapel Hill Mar. 14, 1998 at Hartford, Conn. Mar. 3, 2005 at Chapel Hill Feb. 20, 2008 at Raleigh, N.C.
31 31 31	Lennie Rosenbluth Lennie Rosenbluth Lennie Rosenbluth	Maryland South Carolina Duke	Feb. 12, 1955 at College Park, Md. Dec. 10, 1955 at Chapel Hill Feb. 24, 1956 at Chapel Hill

2008-09 ( 3 167

TarkeelBlue.com>

## RECORDS 31 Billy Cunningham

31^

Lennie Rosenbluth

31 31 York Larese **Billy Cunningham** 31 **Billy Cunningham** 31 **Bob Lewis** 31 Larry Miller 31\* Larry Miller 31^ Bob Lewis 31\* Larry Miller 31 Charles Scott 31 Robert McAdoo 31 George Karl 31 Walter Davis 31 Mitch Kupchak 31\* 31^ Walter Davis Mike O'Koren 31 Phil Ford 31 Mike O'Koren 31 Sam Perkins 31 Brad Daugherty 31 Brad Daugherty 31 31 J.R. Reid J.R. Reid 31 Kevin Madden 31 Scott Williams 31 Antawn Jamison 31 Antawn Jamison 31 Rashad McCants 30 Lennie Rosenbluth 30 Tony Radovich 30# Lennie Rosenbluth 30 Lennie Rosenbluth 30 Lennie Rosenbluth 30 Lennie Rosenbluth 30# York Larese 30 York Larese 30 York Larese 30 Billy Cunningham 30 Billy Cunningham 30 Billy Cunningham 30 Bob Lewis Larry Miller Larry Miller 30 30 30 **Bill Bunting** 30 **Charles Scott Bill Bunting** 30 30 Charles Scott 30 Dennis Wuycik 30 Dennis Wuycik Robert McAdoo 30/ 30 Mitch Kupchak Utah 30 Phil Ford 30 Phil Ford 30 Mitch Kupchak 30 Phil Ford 30 Phil Ford 30 Phil Ford 30 Sam Perkins 30 Sam Perkins 30 Brad Daugherty 30 J.R. Reid 30 J.R. Reid 30 Steve Bucknall 30 Hubert Davis 30 Hubert Davis 30 Rasheed Wallace Pittsburgh 30 Rashad McCants Clemson

Michigan State Mar. 22, 1957 at Kansas City, Mo. Dec 16 1960 at Manhattan Kan Kansas State Duke Maryland Vanderbilt Princeton Wake Forest **Boston College** Wake Forest Wake Forest N.C. State Virginia Duke Houston Wake Forest UNI V **Brigham Young** Virginia Tech St. John's UCLA Wake Forest N.C. State Notre Dame Virginia Maryland Georgia Tech Georgia Tech Clemson Virginia S. California Dartmouth Virginia

Wake Forest Villanova Wake Forest South Carolina Virginia Tech Vanderbilt Maryland Ohio State Virginia Tech Clemson Virginia Tech Georgia Tech Maryland Virginia Virginia N.C. State Louisville Wake Forest Wake Forest Jan. 14, 1976 at Chapel Hill Detroit Feb. 4, 1976 at Detroit, Mich. N.C. State Dec. 3, 1977 at Greensboro, N.C. Virginia Feb. 18, 1978 at Chapel Hill Wake Forest Mar. 2, 1978 at Greensboro, N.C. Rutgers Dec. 22, 1980 at Charlotte, N.C. Clemson Feb. 2, 1983 at Clemson, S.C. Wake Forest Feb. 20, 1985 at Chapel Hill Illinois Dec. 19, 1987 at Champaign, III. LaSalle Jan. 9, 1988 at Chapel Hill Feb. 1, 1989 at Chapel Hill Clemson Wake Forest Feb. 8, 1992 at Chapel Hill N.C. State Feb. 22, 1992 at Chapel Hill

Feb. 23, 1963 at Durham, N.C. Feb. 18, 1964 at College Park, Md. Dec. 14, 1964 at Greensboro, N.C. Jan. 2, 1967 at Chapel Hill Mar. 10, 1967 at Greensboro, N.C. Mar. 18, 1967 at College Park, Md. Mar. 7, 1968 at Charlotte, N.C. Feb. 5, 1970 at Winston-Salem, N.C. Feb. 7, 1972 at Chapel Hill Jan. 25, 1973 at Chapel Hill Mar. 2, 1974 at Chapel Hill Dec. 7, 1974 at Houston, Texas Mar 6 1975 at Greensboro N.C. Mar. 26, 1977 at Atlanta, Ga. Dec. 28, 1977 at Honolulu, Hawaii Feb. 4, 1978 at Charlotte, N.C. Dec. 29, 1983 at New York, N.Y. Nov. 24, 1985 at Chapel Hill Jan. 11, 1986 at Greensboro, N.C. Jan. 18, 1987 at Chapel Hill Mar. 19, 1987 at East Rutherford, N.J. UT-Chattanooga Nov. 18, 1988 at Chapel Hill Jan. 13, 1990 at Chapel Hill Jan. 6, 1996 at College Park, Md. Feb. 8, 1998 at Atlanta, Ga. Feb. 10, 2004 at Atlanta, Ga. Dec. 4, 1954 at Chapel Hill Jan. 11, 1955 at Chapel Hill Dec. 27, 1954 at Raleigh, N.C. Dec. 21, 1956 at Boston, Mass. Jan. 12, 1957 at Chapel Hill Feb. 26, 1957 at Winston-Salem, N.C. Dec. 30, 1960 at Raleigh, N.C. Feb. 11, 1961 at Winston-Salem, N.C. Feb. 17, 1961 at Charlotte, N.C. Jan. 18, 1964 at Chapel Hill Dec. 14, 1964 at Greensboro, N.C. Jan. 30, 1965 at College Park, Md. Dec. 6, 1965 at Columbus, Ohio Dec. 2, 1967 at Chapel Hill Jan. 13, 1968 at Clemson, S.C. Jan. 11, 1969 at Chapel Hill Jan. 14, 1969 at Atlanta, Ga. Feb. 1, 1969 at Chapel Hill Feb. 3, 1970 at Chapel Hill Dec. 15, 1970 at Chapel Hill Feb. 8, 1971 at Raleigh, N.C. Mar. 25, 1972 at Los Angeles, Calif. Dec. 28, 1974 at Greensboro, N.C. Jan. 2, 1976 at Greensboro, N.C.

#### 25 Billy Cunningham 25 Billy Cunningham 24 **Billy Cunningham** 24 Sean May 23 Lennie Rosenbluth 23 Paul Likins 23 Billy Cunningham 22 Lennie Rosenbluth 22 Billy Cunningham 21 Lennie Rosenbluth 21 Doug Moe 21

25

21

21

21

21

21

21

21

20

20

20

20

20

20

20

20

19

19

19

19

19

19

19

19

18

18

18

18

18

18

18

18

18

18

18

18/

18

18

18

18

18^

18\*

18\*

18

18

17

17

17

17

17'

17

17

17

17

17 17

17

17

17

17#

Larry Miller

Rusty Clark

Rusty Clark

Lee Dedmon

Mitch Kupchak

Mike O'Koren

Sean May

Virginia Tech

Tulane

Georgia

Clemson

Clemson

Maryland

Virginia

William & Mary

Virginia

Duke

South Carolina

Clemson Doug Moe Virginia **Billy Cunningham** South Carolina Billy Cunningham South Carolina **Bobby Jones** Duke Mitch Kupchak Tulane Sean May Akron Sean May Duke **Tyler Hansbrough** Florida State Lee Shaffer Notre Dame Jim Hudock South Carolina Billy Cunningham Duke Billy Cunningham Kentucky Mitch Kupchak Clemson Mike O'Koren Duke Serge Zwikker S. California Antawn Jamison Virginia Joe Quigg Furman William & Mary Pete Brennan Doug Moe Clemson Doug Moe Clemson Billy Cunningham Wake Forest Rusty Clark Robert McAdoo 19′ Mitch Kupchak Sean May Doug Moe **Dick Kepley** Doug Moe 18# Doug Moe Billy Cunningham Billy Cunningham **Billy Cunningham** 

Tulane Louisville Wake Forest Kentuckv South Carolina LSU Creighton Villanova Clemson Marvland Clemson **Billy Cunningham** Tulane Billy Cunningham Notre Dame Billy Cunningham Clemson Billy Cunningham N.C. State NYU **Boston College** Princeton Bowling Green Robert McAdoo Princeton Virginia Texas A&M Brad Daugherty Wake Forest Antawn Jamison Duke Duke Tyler Hansbrough Duke

Lennie Rosenbluth Maryland Joe Quigg Clemson Lennie Rosenbluth Furman Michigan State Pete Brennan Doug Moe Virginia Doug Moe LSU Doug Moe Duke South Carolina Jim Hudock **Billy Cunningham** Kentucky Billy Cunningham Yale Billy Cunningham South Carolina **Billy Cunningham** Virginia Billy Cunningham Virginia Larry Miller N.C. State Larry Miller Clemson

Dec. 10, 1964 at Chapel Hill Dec. 3, 1964 at Athens, Ga. Mar. 6, 2005 at Chapel Hill Dec. 4, 1955 at Chapel Hill Dec. 4, 1955 at Chapel Hill Feb. 20, 1963 at Chapel Hill Feb. 7, 1956 at Chapel Hill Feb. 18, 1964 at College Park, Md. Jan. 10, 1956 at Chapel Hill Mar. 5, 1959 at Raleigh, N.C. Jan. 14, 1961 at Charlottesville, Va. Feb. 15, 1963 at Charlotte, N.C. Feb. 19, 1965 at Charlotte, N.C. Jan. 20, 1973 at Chapel Hill Feb. 14, 1976 at New Orleans, La. Dec. 14, 2003 at Chapel Hill Feb. 5, 2004 at Chapel Hill Feb. 3, 2008 at Tallahassee, Fla. Jan. 2, 1960 at Charlotte, N.C. Jan. 15, 1962 at Chapel Hill Feb. 2, 1963 at Durham, N.C. Dec. 9, 1963 at Lexington, Ky. Jan. 9, 1975 at Chapel Hill Jan. 13, 1979 at Chapel Hill Dec. 7, 1996 at Charlotte, N.C. Jan. 17, 1996 at Charlottesville, Va. Dec. 4, 1956 at Chapel Hill Jan. 8, 1957 at Williamsburg, Va. Feb. 19, 1960 at Charlotte, N.C. Jan. 31, 1961 at Chapel Hill Feb. 9, 1965 at Chapel Hill Dec. 9, 1966 at Chapel Hill Mar. 25, 1972 at Los Angeles, Calif. Jan. 14, 1976 at Chapel Hill Dec. 4, 2004 at Chapel Hill

Jan. 18, 1964 at Chapel Hill

Feb. 15, 1964 at Charlotte, N.C.

Feb. 20, 1960 at Charlotte, N.C. Dec. 5, 1960 at Chapel Hill Dec. 19, 1960 at Omaha, Neb. Dec. 30, 1960 at Raleigh, N.C. Dec. 5, 1962 at Chapel Hill Jan. 14, 1963 at College Park, Md. Dec. 3, 1963 at Clemson, S.C. Dec. 16, 1963 at New Orleans, La. Jan. 4, 1964 at Greensboro, N.C. Feb. 14, 1964 at Charlotte, N.C. Jan. 13, 1965 at Chapel Hill Dec. 17, 1966 at Greensboro, N.C. Mar. 18, 1967 at College Park, Md. Dec. 30, 1968 at New York, N.Y Dec. 30, 1969 at Greensboro, N.C. Dec. 6, 1971 at Princeton, N.J Feb. 21, 1976 at Chapel Hill Mar. 9, 1980 at Denton, Texas Mar. 8, 1985 at Atlanta, Ga. Mar. 8, 1998 at Greensboro, N.C. Feb. 9, 2005 at Durham, N.C. Feb. 6, 2008 at Chapel Hill

Dec. 17, 1955 at College Park, Md. Jan. 14, 1956 at Clemson, S.C. Dec. 4, 1956 at Chapel Hill Mar. 22, 1957 in Kansas City, Mo. Mar. 3, 1960 at Raleigh, N.C. Dec. 5, 1960 at Chapel Hill Dec. 31, 1960 at Raleigh, N.C Feb. 17, 1961 at Charlotte, N.C. Dec. 17, 1962 at Lexington, Ky. Jan. 2, 1963 at Chapel Hill Dec. 2, 1963 at Chapel Hill Feb. 3, 1964 at Chapel Hill Feb. 23, 1965 at Chapel Hill Jan. 13, 1966 at Chapel Hill Feb. 18, 1966 at Charlotte, N.C.

Nov. 29, 1994 at Chapel Hill

March 2, 2004 at Chapel Hill

1.20	No.	Plaver	Opponent	Date and Site
חככום	30	Rusty Clark	Maryland	Feb. 21, 1968 at Chapel Hill
	28	Billy Cunningham	Maryland	Jan. 13, 1964 at Chapel Hill
Ĵ	27	Billy Cunningham	Clemson	Feb. 16, 1963 at Charlotte, N.C.
	25 25	Lennie Rosenbluth Lennie Rosenbluth	South Carolina Virginia	Dec. 9, 1954 at Chapel Hill Jan. 11, 1955 at Chapel Hill

## FCO

Maryland

Clemson

Detroit

## **30-POINT/15-REBOUND/10-ASSIST TOTALS**

Wayne Ellington.....1

15-REB. GAMES

Billy Cunningham......38

Ken McComb

Eric Montross.

Charles Scott.

Jerry Vayda ..

James Worthy ...

Bob Young...... Serge Zwikker..

Ed Cota..... Raymond Felton .....

**10-ASSIST GAMES** 

32

17

13

.7

leff Wolf

Joe Wolf.

1

.17

14

11

10

10

...8

Kenny Smith ..

Scott Williams

Doug Moe ..

Rusty Clark

Sean May .....

Larry Miller ....

Joe Quigg.

J.R. Reid..

Al Wood .....

Bill Bunting.

Rick Fox...

Antawn Jamison ....

Mitch Kupchak .....

Lennie Rosenbluth.

**30-POINT GAMES** Lennie Rosenbluth......26 Billy Cunningham......19 Bob Lewis ..... 17 Charles Scott. 16 Larry Miller.....11 Phil Ford .. .....8 Antawn Jamison ... York Larese Al Wood ... ..6 Mitch Kupchak ... Tyler Hansbrough..... 5 Brad Daugherty .....4 Hubert Davis .... Michael Jordan Sam Perkins ... J.R. Reid..... Joseph Forte Dennis Wuycik. 3 Bill Bunting..... Robert McAdoo..... .2 Rashad McCants ..... Mike O'Koren... 2 Rasheed Wallace ...... Shammond Williams ...... 2 Pete Brennan. Steve Bucknall. Bill Chamberlin ... Walter Davis ... George Glamack George Karl ..... Tommy Kearns . Kevin Madden. Sean May Doug Moe. Tony Radovich... Charlie Shaffer.. Larry Miller N.C. State 17 Rusty Clark Virginia Tech 17 Rusty Clark Davidson 17 17 Lee Dedmon Wake Forest Lee Dedmon 17 Rice 17 Lee Dedmon Florida State Nebraska 17 Bobby Jones 17 Mitch Kupchak Virginia Mitch Kupchak 17 Detroit AI Wood Wake Forest 17 17^ Al Wood Kansas State 17 Sam Perkins Oklahoma 17 Sam Perkins LSU 17 Eric Montross Georgia Tech Georgia Tech 17 Antawn Jamison Ademola Okulaja 17 Brendan Haywood 17 Maryland 17' Sean May Iowa State 17 Tyler Hansbrough Duke 16 Bob Young South Carolina Lennie Rosenbluth 16# Villanova Lennie Rosenbluth 16 Virginia Lennie Rosenbluth 16 South Carolina 16 Joe Quigg Duke 16 **Dick Kepley** Virginia Doug Moe Wake Forest 16 16 Doug Moe Virginia Jim Hudock Virginia 16 Doug Moe 16 Clemson Billy Cunningham 16 Indiana 16 Billy Cunningham Wake Forest 16 Billy Cunningham Wake Forest Billy Cunningham 16 Duke Billy Cunningham 16 Virginia Billy Cunningham Marvland 16 Billy Cunningham 16 Duke Larry Miller William & Mary 16 16 Rusty Clark Penn State

16

16\*

16^

16

16

16

16

Rusty Clark

Rusty Clark

Larry Miller

Rusty Clark

Bill Bunting

Bobby Jones

Bobby Jones

Virginia

Kentucky

Biscayne

Virginia Tech

Duke

Bobby Jones .... Phil Ford .16 Jim Hudock .... Kenny Smith Tyler Hansbrough..... Jeff McInnis 10 Brad Daugherty ..... Derrick Phelps ..... Lee Dedmon ..... . Jeff Lebo ..... Robert McAdoo. Steve Bucknall. Sam Perkins ... King Rice .. Brendan Haywood ..... Steve Hale 3 George Lynch ..... Ty Lawson..... Jimmy Black . 3 Darrell Elston Lee Shaffer. Pete Brennan..... Shammond Williams.. Jason Capel. Larry Brown Dick Kepley... Jason Capel. Mike O'Koren... Ronald Curry Ademola Okulaja .... Walter Davis Matt Doherty Rasheed Wallace Eddie Fogler Bobby Frasor ... Brad Hoffman Steve Previs Joseph Forte. Johnny Yokley Tommy LaGarde ..... Paul Likins ..... Jan. 11, 1967 at Chapel Hill Dec. 2, 1967 at Chapel Hill Mar. 16, 1968 at College Park, Md. Jan. 18, 1969 at Winston-Salem, N.C. Jan. 3, 1970 at Charlotte, N.C. Feb. 22, 1971 at Chapel Hill Jan. 6, 1973 at Greensboro, N.C. Feb. 22, 1975 at Charlottesville, Va. Feb. 4, 1976 at Detroit, Mich. Jan. 22, 1981 at Winston-Salem, N.C. Mar. 21, 1981 at Salt Lake City, Utah Dec. 29, 1982 at Honolulu, Hawaii Jan. 29, 1984 at Chapel Hill Mar. 14, 1993 at Charlotte, N.C. Feb. 15, 1997 at Atlanta, Ga. Fla. International Nov. 16, 1998 at Chapel Hill Feb. 26, 2000 at College Park, Md. Mar. 20, 2005 at Charlotte, N.C. Mar. 4, 2007 at Chapel Hill Jan. 14, 1955 at Columbia, S.C. Dec. 29, 1955 at Raleigh, N.C. Feb. 11, 1956 at Charlottesville, Va. Feb. 22, 1957 at Chapel Hill Mar. 1, 1957 at Durham, N.C. Dec. 8, 1958 at Chapel Hill Feb. 11, 1960 at Chapel Hill Dec. 6, 1960 at Chapel Hill Jan. 14, 1961 at Charlottesville, Va. Feb. 18, 1961 at Charlotte , N.C. Dec. 15, 1962 at Bloomington, Ind Jan. 9, 1963 at Winston-Salem, N.C. Feb. 9, 1963 at Chapel Hill Feb. 23, 1963 at Durham, N.C. Jan. 16, 1965 at Charlottesville, Va. Jan. 30, 1965 at Chapel Hill Feb. 27, 1965 at Chapel Hill Dec. 4, 1965 at Chapel Hill Dec. 3, 1966 at Greensboro, N.C. Feb. 6, 1968 at Chapel Hill South Carolina Mar. 8, 1968 at Charlotte, N.C. Mar. 15, 1968 at Raleigh, N.C. St. Bonaventure Dec. 7, 1968 at Lexington, Ky. Jan. 4, 1969 at Chapel Hill

Nov. 25, 1972 at Chapel Hill

Dec. 9, 1972 at Charlotte, N.C.

15         Antav           15         Antav           15         Adem           15^*         Brend           15         Sean           15         Sean           15         Tyler	15 Antav 15 Antav 15 Antav	15#         Lee S           15         Lee S           15#         Ken M           15         Doug           15         Jim H           15         Jim H           15         Billy C           15         Rusty           15         Rusty           15         Rusty           15         Rusty           15         Rusty           15         Nitch           15         Mitch           15         Mitch           15         Sam           15         Sam           15         Brad           15         Sam           15         Sam           15         Brad           15         Sam           15         Sam           15         Sam	16         Robe           16         Jame           16         Brad           16         Brad           16         Georg           16         Georg           16         Rash           16*         Rash           16*         Antav           16         Brenc           16         Josep           16         Jasor           16         Sean
vn Jamison vn Jamison nola Okulaja dan Haywood May	Fox ge Lynch vn Jamison vn Jamison vn Jamison vn Jamison	Vayda shaffer shaffer McComb Moe Moe ludock ludock cunningham Cunn	ge Lynch ge Lynch eed Wallace eed Wallace wn Jamison yn Jamison lan Haywood oh Forte o Capel o Capel May

Duke Ohio State Michigan Marshall Florida State Colorado Maryland Virginia Duke St Joseph's Texas A&M Miami Virginia Wake Forest Minnesota Virginia Villanova N.C. State South Carolina Virginia N.C. State Georgia Notre Dame South Carolina Alabama Wake Forest N.C. State Virginia Maryland South Carolina Duke Vanderbilt Vanderbilt The Citadel Florida State Oral Roberts Purdue Virginia Virginia Tech Clemson South Florida Duke Yale Wake Forest N.C. State Louisville Duke Loyola-Marymount Virginia Maryland Texas Wake Forest Pittsburgh LSU Florida State Hampton l ouisville Missouri Duke Miami Virginia Tech Duke

E. Tennessee St. Dec. 5, 1973 at Chapel Hill Feb. 16, 1972 at College Park, Md. Dec. 15, 1979 at Chapel Hill Feb. 23, 1985 at Chapel Hill Mar. 2, 1986 at Durham, N.C. Ala.-Birmingham Mar. 15, 1986 at Ogden, Ore. Dec. 22, 1992 at Columbus, Ohio Dec. 29, 1992 at Honolulu, Hawaii Jan. 2, 1994 at Chapel Hill Mar. 11, 1994 at Charlotte, N.C. Mar. 15, 1997 at Winston-Salem, N.C. Feb. 14, 1998 at Chapel Hill Jan. 21, 1999 at Chapel Hill Feb. 1, 2001 at Chapel Hill Dec. 22, 2001 at Charlotte, N.C. Dec. 30, 2001 at Chapel Hill Jan. 7, 2004 at Chapel Hill Feb. 16, 2005 at Chapel Hill Mar. 2, 1956 at Raleigh, N.C. Dec. 28, 1959 at Raleigh, N.C. Feb. 25, 1960 at Chapel Hill Dec. 30, 1960 at Raleigh, N.C. Jan. 18, 1961 at Raleigh, N.C. Feb. 8, 1961 at Columbia, S.C. Dec. 2, 1961 at Chapel Hill Feb. 14, 1962 at Raleigh, N.C. Dec. 1, 1962 at Chapel Hill Jan. 5, 1963 at South Bend, Ind. Mar. 5, 1964 at Raleigh, N.C. Dec. 19, 1964 at Blacksburg, Va. Jan. 6, 1965 at Winston-Salem, N.C. Feb. 17, 1965 at Raleigh, N.C. Feb. 22, 1966 at Chapel Hill Feb. 22, 1967 at Chapel Hill Feb. 28, 1968 at Chapel Hill Mar. 2, 1968 at Durham, N.C. Dec. 9, 1968 at Charlotte, N.C Dec. 9, 1968 at Charlotte, N.C. Dec. 22, 1969 at Chapel Hill Mar. 23, 1972 at Los Angeles, Calif. Mar. 17, 1973 at New York, N.Y. Mar. 16, 1974 at New York, N.Y. Jan. 22, 1975 at Chapel Hill Feb. 17, 1975 at Blacksburg, Va. Mar. 7, 1975 at Greensboro, N.C. Dec. 22, 1975 at Tampa, Fla. Feb. 28, 1976 at Chapel Hill Feb. 4, 1980 at Chapel Hill Mar. 6, 1981 at Landover, Md. Jan. 19, 1983 at Chapel Hill Mar. 20, 1986 at Houston, Texas Jan. 10, 1987 at Durham, N.C. Mar. 19, 1988 at Salt Lake City, Utah Mar. 9, 1991 at Charlotte, N.C. Mar. 12, 1993 at Charlotte, N.C. Dec. 30, 1995 at Austin, Texas Jan. 27, 1996 at Chapel Hill Nov. 29, 1996 at Chapel Hill Dec. 18, 1996 at Greensboro, N.C. Feb. 6, 1997 at Chapel Hill Dec. 16, 1997 at Chapel Hill Dec. 17, 1998 at Chapel Hill Mar. 17, 2000 at Birmingham, Ala.

#### **10-ASSIST GAMES**

Mar. 6, 2004 at Durham, N.C.

Jan. 13, 2007 at Blacksburg, Va.

March 8, 2008 at Durham, N.C.

Jan. 22, 2005 at Chapel Hill

Assi	sts	Player	Opponent Date and Site
18	Raymond Felton	George Mason	Dec. 7, 2003 at Chapel Hill
17	Jeff Lebo	UT-Chattanooga	Nov. 18, 1988 at Chapel Hill
17	Ed Cota	UNLV	Dec. 4, 1999 at Charlotte, N.C.
14	Phil Ford	Howard	Nov. 29, 1975 at Chapel Hill
14	Phil Ford	Brigham Young	Dec. 20, 1976 at Chapel Hill

## RECORDS (EI 5

30 Points/15 Rebounds/10 Assists 🕰

Phil Ford

Ed Cota

Ed Cota

Raymond Felton

Larry Brown

Kenny Smith

Kenny Smith

Kenny Smith

Kenny Smith

Kenny Smith

Steve Hale

Jeff Lebo

King Rice

Ed Cota

Ed Cota

Ed Cota

Ed Cota

Ed Cota

Phil Ford

King Rice

Kenny Smith

Derrick Phelps

Jeff McInnis

Steve Hale

14

14

14

14~

13\*

13

13 13

13

13

13

13

13

13 13

13

13

> Ed Cota 12 12 Ed Cota Ed Cota 12 12 Ed Cota Ed Cota 12 12 Ed Cota Raymond Felton 12 12 Raymond Felton Raymond Felton 12 12 Bobby Frasor 11 Darrell Elston Darrell Elston 11 11 Phil Ford Phil Ford 11 Phil Ford 11 11 Walter Davis 11 Steve Hale 11 Kenny Smith Kenny Smith 11^ Jeff Lebo 11 Steve Bucknall 11 Steve Bucknall 11^ King Rice 11\* Derrick Phelps 11 Derrick Phelps 11 Jeff McInnis 11 11 Jeff McInnis Jeff McInnis 11 Jeff McInnis 11 11^ Jeff McInnis 11 Ed Cota 11 Ed Cota 11 Ed Cota Ed Cota 11 11\* Ed Cota Ed Cota 11 11 Ed Cota Ed Cota 11 11 Ed Cota Raymond Felton 11 11 Raymond Felton Raymond Felton 11 Raymond Felton 11 10 Johnny Yokley 10 Eddie Fogler 10 Steve Previs George Karl 10 Brad Hoffman 10 10 Phil Ford 10 Phil Ford 10 Phil Ford

Miami (Fla.) Kentucky Florida State Shammond Williams Richmond N.C. State Georgia Tech Hampton Wake Forest Duke Wake Forest Notre Dame N.C. State Houston S. California Florida State Bethune Cookman Duke Georgia Tech Howard Davidson S. California William & Mary Saint Louis Clemson Georgia Tech Wake Forest Yale

N.C. State

Wyoming

Duke

SMU

Florida State

South Carolina

Oral Roberts

The Citadel

Manhattan

Clemson

UCLA

Appalachian St.

Tulane Fordham Stetson Pennsylvania UCLA Maryland UCLA Virginia Wake Forest Georgia Tech Marshall South Carolina Clemson VMI New Orleans Maryland Duke Georgia Maryland Duke Michigan State Indiana N.C. State Georgia Tech Florida State N.C. A & T Georgetown Wake Forest Wake Forest Clemson

N.C. State Duke Utah Seton Hall Clemson Maryland Wake Forest

Feb. 23, 1977 at Chapel Hill Jan. 17, 1998 at Chapel Hill Jan. 24, 1998 at Chapel Hill March 24, 2003 at Chapel Hill

Feb. 28, 1963 at Raleigh, N.C. Mar. 3, 1984 at Chapel Hill Dec. 8, 1984 at Chapel Hill Jan. 13, 1985 at Greensboro, N.C. Feb. 1, 1985 at Charlotte, N.C. Feb. 23, 1985 at Chapel Hill Nov. 24, 1985 at Chapel Hill Dec. 27, 1985 at Miami, Fla. Dec. 6, 1986 at Chapel Hill Dec. 27, 1989 at Louisville, Ky. Jan. 25, 1995 at Chapel Hill Nov. 19, 1997 at Richmond, Va. Jan. 21, 1998 at Raleigh, N.C. Feb. 8, 1998 at Atlanta, Ga. Nov. 23, 1998 at Hampton, Va. Feb. 12, 2000 at Chapel Hill Mar. 4, 2000 at Durham, N.C.


Jan. 15, 1978 at Chapel Hill Mar. 19, 1987 at East Rutherford, N.J. Jan. 20, 1990 at Raleigh, N.C. Dec. 13, 1992 at Chapel Hill Dec. 6, 1996 at Charlotte, N.C. Dec. 20, 1997 at Tallahassee, Fla. Dec. 29, 1997 at Daytona Beach, Fla. Feb. 5, 1998 at Chapel Hill Dec. 22, 1998 at Atlanta, Ga. Jan. 2, 2000 at Chapel Hill Nov. 24, 2003 at Charlotte, N.C. Nov. 28, 2004 at Chapel Hill Jan. 2, 2005 at Chapel Hill Dec. 7, 2005 at Chapel Hill

Jan. 9, 1974 at Clemson, S.C. Feb. 9, 1974 at Charlotte, N.C. Jan. 15, 1975 at Winston-Salem, N.C. E. Tennessee St. Dec. 20, 1975 at Johnson City, Tenn. Jan. 5, 1976 at Chapel Hill Feb. 12, 1977 at Greensboro, N.C. Nov. 25, 1984 at Charlotte, N.C. Jan. 3, 1985 at Orlando, Fla. Mar. 12, 1987 at Charlotte, N.C. Jan. 2, 1988 at Los Angeles, Calif. Jan. 11, 1989 at Chapel Hill Mar 19 1989 at Atlanta Ga Mar. 9, 1990 at Charlotte, N.C. Jan. 16, 1992 at Winston-Salem, N.C. Feb. 2, 1992 at Atlanta, Ga. Jan. 2, 1994 at Chapel Hill Dec. 2, 1994 at Charlotte, N.C. Feb. 16, 1995 at Chapel Hill Feb. 22, 1996 at Chapel Hill Mar. 15, 1996 at Richmond, Va. Jan. 8, 1997 at Chapel Hill Mar. 2, 1997 at Chapel Hill Nov. 18, 1998 at Chapel Hill Jan. 13, 1999 at Chapel Hill Mar. 7, 1999 at Charlotte. N.C. Dec. 1, 1999 at Chapel Hill Dec. 21, 1999 at East Rutherford, N.J. Feb. 9, 2000 at Raleigh, N.C. Mar. 1, 2000 at Chapel Hill Dec. 22, 2002 at Tallahassee, Fla. Feb. 18, 2003 at Chapel Hill Mar. 26, 2003 at Chapel Hill Dec. 20, 2003 at Chapel Hill

Feb. 9, 1965 at Chapel Hill Dec. 16, 1968 at Chapel Hill Dec. 18, 1971 at Greensboro, N.C. Mar. 3, 1973 at Durham, N.C. Dec. 28, 1974 at Greensboro, N.C. Dec. 4, 1975 at New York, N.Y. Jan. 7, 1976 at Clemson, S.C. Jan. 25, 1976 at Chapel Hill Jan. 28, 1976 at Winston-Salem, N.C. 10 Phil Ford Phil Ford 10' 10 Phil Ford 10 Phil Ford 10^ Phil Ford 10 Jimmy Black 10' Jimmy Black Matt Doherty 10 10 Kenny Smith 10 Jeff Lebo 10 Jeff Lebo Jeff Lebo 10 Steve Bucknall 10 10' Steve Bucknall 10 King Rice 10' **Derrick Phelps** Derrick Phelps 10 Derrick Phelps 10 10 Derrick Phelps Jeff McInnis 10 10 Jeff McInnis 10 Jeff McInnis Jeff McInnis 10 10 Ed Cota 10' Ed Cota 10^ Ed Cota Shammond Williams UCLA 10 10 Ed Cota 10^ Ed Cota 10 Ed Cota Ed Cota 10 Ed Cota 10' 10/ Ed Cota 10 Jason Capel 10\* Ronald Curry Raymond Felton 10 Raymond Felton 10 10' Raymond Felton Raymond Felton 10 Raymond Felton 10 10 Raymond Felton 10 Raymond Felton 10 Raymond Felton 10 Ty Lawson Ty Lawson 10 10 Ty Lawson

Miami of Ohio Clemson Marvland Furman UNLV Clemson Villanova Clemson Duke N.C. State Maryland Georgia Tech SMU Maryland Duke Wake Forest Michigan N.C. State Duke Florida State Florida State Florida State UNC-Asheville Duke Dartmouth Florida State Florida State Virginia Fairfield Clemson Weber State Purdue Virginia Missouri Stanford Buffalo Clemson Penn State Duke Marvland NC State Connecticut Maryland Nevada Miami Boston College Jan. 31, 2008 at Chapel Hill

Feb. 18, 1976 at Oxford, Ohio Mar. 5, 1976 at Landover, Md. Jan. 22, 1977 at College Park, Md. Feb. 5, 1977 at Charlotte, N.C. Mar. 26, 1977 at Atlanta, Ga. Jan. 27, 1982 at Chapel Hill Mar. 21, 1982 at Raleigh, N.C. Feb. 27, 1983 at Chapel Hill Jan. 19, 1985 at Chapel Hill Jan. 4, 1986 at Chapel Hill Jan. 14, 1986 at College Park, Md. Jan. 25, 1986 at Chapel Hill Dec. 30, 1986 at Dallas, Texas Jan. 8, 1987 at Chapel Hill E. Tennessee St. Feb. 18, 1987 at Chapel Hill Jan. 21, 1988 at Chapel Hill Feb. 17, 1988 at Chapel Hill Mar. 23, 1989 at Lexington, Ky. Feb. 6, 1991 at Raleigh, N.C. Mar. 15, 1992 at Charlotte, N.C. Feb. 27, 1993 at Tallahassee, Fla. Jan. 26, 1994 at Tallahassee, Fla. Feb. 26, 1994 at Chapel Hill Dec. 31, 1994 at Chapel Hill Feb. 2, 1995 at Durham, N.C. Dec. 16, 1995 at Chapel Hill Feb. 24, 1996 at Chapel Hill Feb. 6, 1997 at Chapel Hill Mar. 7, 1997 at Greensboro, N.C. Mar. 13, 1997 at Winston-Salem, N.C. Nov. 27, 1997 at Anchorage, Alaska Jan. 3, 1998 at Clemson, S.C. Mar. 11, 1999 at Seattle, Wash. Nov. 22, 1999 at Maui, Hawaii Jan. 18, 2000 at Charlottesville, Va. Mar. 17, 2000 at Birmingham, Ala. Mar. 19, 2000 at Birmingham, Ala. Dec. 17, 2000 at Chapel Hill March 9, 2001 at Atlanta, Ga. Nov. 18, 2002 at Chapel Hill March 9, 2003 at Chapel Hill March 14, 2003 at Greensboro, N.C. Coastal Carolina Dec. 30, 2003 at Chapel Hill UNC Wilmington Dec. 28, 2004 at Chapel Hill Feb. 3, 2005 at Chapel Hill Feb. 13, 2005 at Hartford, Conn. Feb. 27, 2005 at College Park, Md. Dec. 27, 2007 at Chapel Hill Jan. 23, 2008 at Coral Gables, Fla.



Raymond Felton tallied 10 or more assists 17 times, including a school-record 18 on Dec. 7, 2003, versus George Mason.

Phil Ford

10



## CAROLINA'S ANNUAL TEAM STATISTICS

$ \begin{array}{c c c c c c c c c c c c c c c c c c c $	<b>(ear</b> 946-47	GP	Field Goals Made-Att.	Pct.	3Pt. Field Made-Att.		Free Three Made-Att		Rebounds Off-Def	Tot-Avg.	A	то	BLK	STL	PF-D	<b>Points-Avg.</b> 1433-53.1	
61         27         63         27         63         27         63         27         63         27         63         27         63         27         63         27         64         77         64         77         64         77         64         77         64         77         64         77         64         77         64         77         74	947-48																
51       27       682       77       423       77       423       77       741.64.5       201.741.64.5       201.741.64.5       201.742.6       201.742.7       201.742.7       201.742.7       201.742.7       201.742.7       201.742.7       201.742.7       201.742.7       201.742.7       201.742.7       201.742.7       201.742.7       201.742.7       201.742.7       201.742.7       201.742.73.1       201.773.7       201.712.777.7       201.712.777.7       201.712.777.7       201.712.777.7       201.712.777.7       201.712.777.7       201.712.777.7       201.712.777.7       201.712.777.7       201.777.7       201.777.7       201.777.7       201.777.7       201.777.7       201.777.7       201.777.7       201.777.7 <td< td=""><td>48-49</td><td></td><td></td><td></td><td></td><td></td><td></td><td></td><td></td><td></td><td></td><td></td><td></td><td></td><td></td><td></td><td></td></td<>	48-49																
S2         27         17414445         17414445           54         21         409-1322         37.7         441701         62.9         860-40.3         369.21         1439.485           55         21         544108         34.6         4431-72         64.2         7143.78         369.21         1439.485         369.21         1439.485         369.21         1429.773         369.21         441.171         1522.753         441.771         152.773         369.21         441.171         444.171         1797.719         1697.778         369.21         442.1         1767.472         681         11124.53         444         1797.719         1697.778         1697.778         374.1         1697.778         1797.719         1795.767         11144.40         442.1         1797.779         1797.77         179.777.9         1797.77         374.1         1690.778         374.1         1690.778         374.1         1690.778         374.1         1690.778         374.1         1690.778         374.1         1690.778         374.1         1690.778         374.1         1690.778         374.1         1690.778         374.1         1690.778         374.1         1690.778         374.1         1690.778         374.1         1690.718         1690.718	949-50														526		
33         27         669         423         2014-746         55         21         491-122         37.7         441-171         62.9         854-09         473         1439-65           55         21         56         21         56         21         56         21         56         21         56         21         56         21         56         21         56         21         56         21         56         24         56         24         50         22         50         22         50         22         50         22         50         22         50         24         50         24         50         25         56         101-145         50         56         1104-15         56         31         1764-73           51         22         564-1697         44.4         437-651         67         1014-45         57	950-51		682-2025	33.6			402-709	66.8									
54       21       498-122       37.7       441-701       62.9       859-40.9       478       1139-685         56       21       642-188       36.6       444-722       68.4       704-37.8       306-21       552-758         56       23       622-1155       41.1       693-862       68.4       704-37.8       306-21       552-778         58       25       648-1509       42.9       551-46       60.4       4172-18       444       1797-71.9         60       24       606-1477       41.3       542-716       75.8       1101-45.9       563       1754-73.1         60       24       606-1477       41.3       542-716       75.8       1101-45.9       563       1754-73.1         60       24       558       45.9       332-520       67.6       171-44.8       477       1801-77.6         61       24       751-762       453       1101-45.9       433       191-178.6         62       27       738-160       61.7       508-503       75.3       1007-37.3       465       435       2144-80.9         70       27       931-1396       48.1       537.747       71.9       1226-45.8       433 <td>951-52</td> <td></td> <td>650</td> <td></td> <td></td> <td></td> <td>400</td> <td></td>	951-52		650				400										
55       21       565       24       562       100       794-37.8       366.21       1029.78.8         57       32       650-1996       43.1       617.11       503.8420       668.4       1106-46.1       417.7       153.940.0         57       32       650-1996       43.1       617.11       503.8400       694.1       1157.445       483       667.71.8         58       25       642.100       42.9       501.442       63.1       1132.45.3       444       1177.71.9         60       24       606.1467       41.3       542.715       75.8       1101.45.9       563       1757.767         62       12       626.1467       44.3       437.451       67.1       1148.49.9       429       1765.767         62       12       626.84       60.7       706.41.6       37.4       1230.724       433       194.738       433       194.736       330.496       66.1       1102.45.6       433       194.738       443       194.738       443.13       194.738       443.13       194.738       443.13       194.748       194.148.9       453       194.748.9       448.439       194.748.9       444.448.9       106.141.142.142.9       550       56	952-53 953-54			37.7				62.9		850-10.0					/78		
86       23       263-155       41.1       993-802       86.8       1100-48.1       417       1839-80.0         85       25       265-156       41.3       977-1165       701       1495-46.7       566       2537/93         85       26       642-1521       38.6       553-440       994       1157-44.5       493       1657/71.8         80       24       600-1467       41.3       542-715       75.8       1101-45.9       563       1754-73.1         41       24       600-1467       41.3       542-715       75.8       1101-45.9       563       1754-73.1         41       22.8       644-467       44.4       437-641       67.7       141-48.9       47.7       1760-77.7       1764-77.7       1760-77.7       1760-77.7       1760-77.7       1760-77.7       1760-77.7       1760-77.7       177.7       1760-77.7       177.	954-55																
75       76       76       76       76       76       76       76       76       76       76       76       76       76       77       76       76       77       76       77       76       77       76       77       76       77       76       77       77       76       76       77       77       77       76       76       77       77       76       76       77       77       77       76       76       77       77       77       76       76       77       77       76       76       77       77       76       76       77 <t< td=""><td>955-56</td><td></td><td></td><td></td><td></td><td></td><td></td><td></td><td></td><td></td><td></td><td></td><td></td><td></td><td></td><td></td><td></td></t<>	955-56																
59         25         648-1509         42.9         501-742         60.1         1132-45.3         444         1767-71.9           60         24         606.1467         41.3         542-715         76.6         1101-45.9         563         1766-73.1           61         25         664.9497         44.9         307-65         67         1104-45.9         453         1766-73.1           62         27         623-838         45.9         332-620         67.6         014-3.7         300         1059.72.6           62         477.71000         47.3         400-605         66.1         1002-45.5         453         1214-80.8         477         1891-77.6           65         24         757.1000         47.3         400-605         66.1         1002-45.5         453         1214-80.8         477         1891-77.6           66         24         757.1000         47.3         400-605         66.0         1505-47.0         668         280-62.2         670         280-614.2         710-84.45         803         2144-80.8         425         566         564         280-44.83         214-84.83         214-84.83         214-84.83         214-84.83         214-84.83         214-84.83	956-57																
40         24         606-1407         41.3 $642-715$ 75.8 $1101+65.9$ $663$ $1756+75.7$ 62         17         430.459         64.9 $330.456$ $67.7$ $706+1.6$ $374.4$ $120.724.4$ 62         17         430.459         64.9 $330.450$ $67.6$ $910+41.8$ $374.4$ $120.724.4$ 65         24         787.1600         47.3 $400.690.6$ $61.1$ $1102+45.5$ $473.3$ $491.490.9$ 66         27         838.1600         51.7 $590.490.6$ $86.1$ $1501-47.0$ $598.8$ $2263.425.5$ $584.291.4$ $86.9$ $66.1$ $511.472.2$ $570.2$ $280.428.8$ $283.2$ $120.428.48.8$ $403.3$ $500.2290.48.8$ $283.428.2$ $586.5$ $584.284.48.8$ $289.44.88.9$ $71.7$ $71.6$ $723.417.47.71.6$ $71.6.77.70.6$ $71.77.77.77.77.77.6$ $71.6.77.77.77.77.77.6.6.77.70.6         71.4424.21.28.66.7.7.77.77.77.77.77.77.77.6.6.77.70.6         71.4424.9.7.79.67.7.70.6.77.70.6.77.70.6.77.70.6.77.70.6.77.70.6.77.70.6.77.70.6.77.70.6.77.70.6.77.70.6.77.70.6.77.70.6.77.70.6.77.70.6.77.70.6.77.70.6.77.70.6.77.70.6.77$	957-58	26	642-1621	39.6			583-840	69.4		1157-44.5					493	1867-71.8	
61       23       664-1497       44.4       437.651       67.1       1144.649.9       429       1776.76.7         63       21       74.50.959       45.9       332.455       66.7       708.41.6       374       1230.72.4         63       21       628.1388       45.9       332.455       66.7       918.43.7       390       1608.76.6         64       24       731.1625       45.0       396.07       65.7       117.45.8       433       191.479.8         65       24       85.1620       51.7       606.63       1007.37.3       455.2       1216.46.8       433       191.479.8         69       32       1004.2228       46.1       657.7       17.1       1468.46.9       465       564       228.48.8       9         70       27       931.1936       48.1       537.747       71.9       123.445.8       403       530       239.88.9       74       33       155.2       646.923       74.3       332.423.2       566       674       2706.84.67       74       33       155.7       74.847.7       70.6       1144.40.3       677       677       57.4       2470.847.7       75.3       103.101.101.155.5       52.2       6476.477.7	58-59	25	648-1509	42.9			501-742	69.1		1132-45.3					444	1797-71.9	
$ \begin{array}{cccccccccccccccccccccccccccccccccccc$	959-60	24	606-1467	41.3			542-715	75.8		1101-45.9					563	1754-73.1	
$ \begin{array}{cccccccccccccccccccccccccccccccccccc$	960-61																
64         24         731-1625         45.0         399-607         65.7         1171-48.8         477         1861.77.6           65         24         757.1600         47.3         400-605         66.1         1002-45.5         438         1914.79.8           66         27         836.1620         51.7         508-693         66.9         1007-37.3         453         2104-420           68         32         1025-2261         44.2         508-694         66.9         150.47.0         598         465         584         230-62.2         584         280-62.2         584         280-62.2         584         280-62.2         584         280-62.2         584         284+88         9           70         27         931-1936         48.1         537-747         71.9         1236-45.8         403         530         239-88.9           73         31         1001-1935         52.2         609-92.7         74.3         1376-44.5         683         641         276-84.7           73         1010-1935         52.2         607-77.7         75.6         1014.40.9         677         673         2476-85.6         674         2476-85.6         674         2476-85.6         674 <td>61-62</td> <td></td>	61-62																
	62-63																
66         27         838-1620         51.7         506-603         78.3         1007-37.3         45.3         2148-80.9           68         32         1028-2261         45.5         624-916         68.1         1511-47.2         570         2880-83.8           70         27         931-1936         48.1         537-747         71.9         1226-45.8         403         530         2399-88.9           70         27         931-1936         48.1         537-747         71.9         1226-45.8         403         530         2399-88.9           71         21         101-1935         52.2         666         654         2706-84.6         641         2762-89.1           73         1152-181         52.7         408-757         70.5         1144-44.9         665         675         2766-64.7           73         1031-1934         53.8         646.8         701         10963.32         391         679         2437-87.0           73         1031         1031-1934         53.3         466 68         72.1         10963.32         391         729         861-823         248.8         2178-83.3           73         1026-1635         52.2         604-826	63-64 64-65																_
67       32       1016-2154       47.2       598-894       66.9       1906-47.0       598       2802-822         69       32       1034-228       49.1       656-912       71.7       1468-45.9       486       584       284-88.9         70       27       931-1936       48.1       537-747       71.9       1236-45.8       403       530       239-88.9         71       32       1011-1935       52.2       686-923       74.3       1324-43.2       586       664       2700-84.6         71       31       1031-1945       52.2       686-923       74.3       1378-44.5       683       641       2762-89.1         72       31       1031-1945       52.7       496-703       70.6       1446-22.6       655       675       2796-84.7         72       28       1015-1962       52.0       477.7       101       1090-35.2       391       699       241.778.0       699       241.778.0       692       241.778.0       692       241.778.0       692       244.63.3       696       74.29       696.74       249       66.77       275       71.1       1008-37.4       698       74.29       57       244.98.45       139.45       <	965-66																_
88         32         1028-2261         45.5         624-916         68.1         1511-47.2         570         2680-33.8           69         32         1094-2228         49.1         656-912         71.7         146845.9         485         584         2844-88.9           70         27         931-1936         48.1         537.747         71.9         1236-45.8         403         530         2399-88.9           71         22         1010-1935         52.2         686.927         74.3         1378-44.5         686         654         2706-84.6           72         31         1037-1935         53.6         549-556         70.1         1444.40.9         677         577         249.778.0           76         29         966-1838         52.6         537.715         75.1         1090-332.3         391         699         2417.78.0           77         33         1054-1961         53.3         496-668         72.1         936-32.3         428         112         276         533-8         2218-76.5           71         34         1054-1961         53.7         447.766         67.0         994-32.6         462         110         225         559-18	966-67																_
69         32         1094-2228         49.1         656-912         71.7         1468-45.9         485         584         2844-88.9           70         27         931-1936         48.1         537.747         71.9         1236-45.8         403         530         2399-88.9           71         32         1010-1935         52.2         666-912         74.3         1382-43.2         586         654         2706-84.6           73         33         1150-2161         52.7         406-703         70.6         1405-42.6         685         675         2706-84.7           72         81         1037-1933         53.6         549-556         70.1         1090-35.2         391         699         2417-78.0           76         31         1036-1985         53.2         497.76         76.1         11090-35.2         391         696         633         656         641         275.9         77.4         2437.87.0         73.8         1006-198         53.2         497.76         65.7         1111.36.8         595         93         294         63.1         251.8.1.1           78         31         1006-1895         53.2         497.1         1264-34.2         54.5	967-68							68.1									
$\begin{array}{cccccccccccccccccccccccccccccccccccc$	68-69	32	1094-2228	49.1			656-912	71.7		1468-45.9	485				584	2844-88.9	
72       31       1031-1954       52.8       700-942       74.3       1376-44.5       683       641       2762-891.7         73       31       1050-2161       52.7       496-703       70.6       1404-42.6       855       675       2796-84.7         74       28       1015-1952       52.0       407-577       70.5       1144-40.9       677       574       2437-87.0         76       29       966-1838       52.6       537.715       75.1       1096-32.3       391       699       2417.78.0         77       33       1048-1961       53.3       496-688       72.1       906-32.3       428       112       278       53.8       2218-76.5         80       29       838-1603       52.3       448-669       67.0       994-32.6       462       110       225       559-18       2124-73.2         81       37       1028-1969       52.2       604-826       73.1       1284-34.2       545       146       272       633-48       675       2296-96.7       19       225       559-18       2124-73.2       269       63       366       172       269       67.1       120-33       106-34       109       448 <td< td=""><td>969-70</td><td>27</td><td>931-1936</td><td>48.1</td><td></td><td></td><td>537-747</td><td>71.9</td><td></td><td>1236-45.8</td><td>403</td><td></td><td></td><td></td><td>530</td><td>2399-88.9</td><td></td></td<>	969-70	27	931-1936	48.1			537-747	71.9		1236-45.8	403				530	2399-88.9	
73       33       1150-2181       62.7       496-703       70.6       1405-42.6       655       675       2796-84.7         72       28       1015-1952       62.0       407-577       70.5       1144.40.9       677       574       2437-87.0         75       31       1031-1933       33.6       549-566       70.1       1090-352       391       699       2417-78.0         76       29       966-1838       52.6       537.715       75.1       1086-37.4       596       93       356       684       2759-83.6         77       33       1054-1961       53.7       657.7       77.6       1111-35.8       595       93       294       633-18       2513-81.1         79       29       681-1614       53.3       496-686       72.1       936-32.3       426       110       225       559-18       2124-73.2         80       29       638-1603       52.3       448-669       67.0       994-32.6       462       110       225       559-18       2124-73.2         81       37       1022-1069       52.2       604-42.6       73.1       1264-34.2       545       146       721       2469-73.1       7244.73.2	970-71	32	1010-1935	52.2			686-923	74.3		1382-43.2	586				654	2706-84.6	
74       28       1015-1952       52.0       407-577       70.5       1144-40.9       677       574       2437-87.0         76       29       966-1838       52.6       537-715       75.1       1096-35.2       391       699       2417-78.0         77       33       1054-1961       53.7       651-873       74.6       1124-34.1       656       93       566       684       2759-83.6         77       33       1004-1985       53.2       497-766       65.7       1111-35.8       596       93       294       633-18       251-81.1         78       29       661-1614       53.3       448-669       67.0       994-32.6       462       110       225       559-18       2124-73.2         80       29       938-1603       52.3       448-669       67.0       994-32.6       462       110       225       559-18       2124-73.2         81       37       1028-1969       52.2       604-826       73.1       1264-34.2       545       146       272       636.17       260-719       243       896-168       53.7       746       13.1       1264-34.2       547       146       272       493.960-72       149.348.0	971-72																
75       31       1037-1933       53.6       549-556       70.1       1090-352       391       699       2417-78.0         76       29       966-1338       52.6       537-715       75.1       1096-37.4       598       74       279       557       2496-85.1         77       33       1006-1805       53.2       497-756       65       71       113.58       559       93       294       633.18       251.83.1         79       29       861-1614       53.3       496-688       72.1       996-32.3       428       112       278       533.8       2124-73.2         80       29       838-1603       52.3       448-669       67.0       994-32.6       462       110       225       559-18       2124-73.2         80       29       838-1603       52.3       448-669       67.0       994-32.6       462       110       225       559-18       2124-73.2         81       37       1028-1969       52.2       604-826       73.1       1264-34.2       545       110       225       559-18       2124-73.2         82       34       995-162       33       551-747       73.8       1073-34.6       605	72-73																
76       29       966       128       52.6       537.715       75.1       1086.37.4       598       74       279       567       2469.86.1         78       31       1006.1895       53.7       65.1873       74       111.35.8       595       93       294       633.18       2513.81.1         79       29       861.1614       53.3       497.756       65.7       1111.35.8       595       93       294       633.18       2513.81.1         79       29       861.1614       53.3       446.668       72.1       986.32.3       428       112       278       533.8       2124.73.2         80       29       838.1603       52.3       460.4826       73.1       1264.34.2       545       146       272       636.17       260.77.1.9         81       37       1028.1688       53.7       477.689       692       999.294.4       583       438       10.239       471.6       2290.667.7         83       36       1072.2082       51.5       629.484       74       1       1268.352       597       599       173       248       673.191       220.844.73.5         84       1197.2140       55.9       50	73-74																
$\begin{array}{cccccccccccccccccccccccccccccccccccc$	74-75												74	270			
78       31 $1008-1895$ $53.2$ $497.786$ $65.7$ $1111.35.8$ $595$ $93$ $294$ $633.18$ $2513.61.1$ $79$ $29$ $861.1614$ $53.3$ $496.688$ $72.1$ $936.32.3$ $428$ $112$ $278$ $533.8$ $2218.76.5$ $80$ $29$ $838.1603$ $52.3$ $448.669$ $67.0$ $994.32.6$ $462$ $110$ $225$ $559.18$ $2124.73.2$ $81$ $37$ $1028.1999$ $52.2$ $604.426$ $73.1$ $1284.342.545$ $146$ $272$ $636.172$ $269.66.7$ $299.594.4.2$ $545$ $146$ $67.10$ $290.590.7$ $83.336$ $1072.302.551.5$ $629.449$ $74.1$ $1289.352.597$ $509$ $173$ $248$ $673.19$ $2905.800.7$ $83.338$ $1039.192.5$ $54.0$ $659.722.71.738.738.73.8$ $172.248.973.387.792.721.738.738.738.738.737.738       8127.271.899.767.703.319.796.247.73.594.566.733.319.738.738.737.338.790.733.879.733.879.733.879.733.879.733.879.733.879.733.879.733.879.733.879.733.879.733.879.733.775.594.568.71.733.319.00.733.755.741.52791.422.139.759.755.745.668.77.755.7456.68.670.71.1457.754.66.678.774.159.7274.16.733.7594.568.1141.5574.6.568.147.73.331.$	975-76 976-77																
79       29       861-1614       53.3       496-688       72.1       936-32.3       428       112       278       533-8       2218-76.5         80       29       838-1603       52.3       448-669       67.0       994-32.6       462       110       225       559-18       2124-73.2         81       37       1028-1969       52.2       604-826       73.1       1264-34.2       545       146       272       636-17       2609-60.7         82       34       895-1668       53.7       477-689       69.2       999-29.4       583       438       110       239       471-6       2269-60.7         83       36       1072-2082       51.5       629-449       74.1       1268-35.2       597       509       173       248       673-19       206-60.7         84       31       966-179       54.3       551-747       73.8       1272-37.4       800       522       152       271       642-20       2945-86.6         87       36       1232-3204       53.7       134-86       656-620       72.7       1175-34.6       618       581       105       525       574-15       2791-82.1       331-90.0       526 <td< td=""><td>)77-78</td><td></td><td></td><td></td><td></td><td></td><td></td><td></td><td></td><td></td><td></td><td></td><td></td><td></td><td></td><td></td><td></td></td<>	)77-78																
81       37       1028-1969       52.2       604-826       73.1       128-34.2       545       146       272       636-17       2660-71.9         82       34       895-1668       53.7       477.689       69.2       999-29.4       583       433       110       239       471.6       2269-66.7         83       0072-2082       51.5       629-849       74.1       1268-35.2       597       509       173       248       673-19       2905-80.7         84       31       966-1779       54.3       551-704       78.3       1073-34.6       605       476       157       221       499-10       2483-80.1         85       36       1039-1925       54.0       561-747       73.8       1272-37.4       800       522       152       271       642-20       2945-86.6         36       34       1013-1892       53.5       169-393       43.0       596-50       72.5       1418-38.3       788       634       122       285       645-17       3319.0       662-15       3265-91.3       331       966-25       52.5       74.14       148       315       574-6       306 <sup>7</sup> -87.6       331       1204-208       49.3       3145	78-79																
81       37       1028-1969       52.2       604-826       73.1       128-34.2       545       146       272       636-17       2660-71.9         82       34       895-1668       53.7       477.689       69.2       999-29.4       583       433       110       239       471.6       2269-66.7         83       0072-2082       51.5       629-849       74.1       1268-35.2       597       509       173       248       673-19       2905-80.7         84       31       966-1779       54.3       551-704       78.3       1073-34.6       605       476       157       221       499-10       2483-80.1         85       36       1039-1925       54.0       561-747       73.8       1272-37.4       800       522       152       271       642-20       2945-86.6         36       34       1013-1892       53.5       169-393       43.0       596-50       72.5       1418-38.3       788       634       122       285       645-17       3319.0       662-15       3265-91.3       331       966-25       52.5       74.14       148       315       574-6       306 <sup>7</sup> -87.6       331       1204-208       49.3       3145	979-80	29	838-1603	523			448-669	67.0		994-32 6	462		110	225	559-18	2124-73 2	
$ \begin{array}{cccccccccccccccccccccccccccccccccccc$	980-81																—
83       36       1072-2082       51.5       529-849       74.1       1268-35.2       597       509       173       248       673-19       2905-80.7         84       31       966-1779       54.3       551-704       78.3       1073-34.6       605       476       157       221       499-10       2483-80.1         86       36       1039-1925       54.0       569-748       76.1       1215-33.8       702       566       159       220       604-24       2647-73.5         86       34       1197-2140       55.9       551-747       73.8       1272-37.4       800       522       152       271       642-20       2945-86.6         87       30       128-230.4       53.7       1213-488       43.0       596-820       72.7       1175-34.6       618       581       105       252       574-15       2791-82.1         88       34       1044-2098       49.8       206-565       36.5       525-765       68.6       1281-37.7       594       584       114       309       607-21       2808-82.6         91       35       1134-2257       50.2       122-483       39.8       607-866       70.1       145541.6	981-82											438					
$ \begin{array}{cccccccccccccccccccccccccccccccccccc$	982-83																_
$ \begin{array}{cccccccccccccccccccccccccccccccccccc$	983-84	31	966-1779	54.3			551-704			1073-34.6	605	476	157		499-10		
87       36       1238-2304       53.7       213-488       43.6       596-826       72.2       1329-36.9       782       567       103       319       662-15       3285-91.3         88       34       1013-1892       53.5       169-393       43.0       596-820       72.7       1175-34.6       618       581       105       252       574-15       2791-82.1         89       37       1228-2328       52.7       186-478       38.9       689-950       72.5       1418-38.3       788       634       122       285       645-17       3331-90.0         90       34       1044-2098       49.8       206-565       36.5       525-765       68.6       1281-37.7       594       584       114       309       607-21       2808-82.6         91       35       1134-2257       50.2       192-483       39.8       607-866       70.1       1455-41.6       699       566       148       315       574-6       3067-87.6         92       33       1039-2080       50.0       232-599       38.7       534-746       71.6       1264-38.3       616       538       142       285       579-11       2996-85.6       59       537	84-85																
88       34       1013-1892       53.5       169-393       43.0       596-820       72.7       1175-34.6       618       581       105       252       574-15       2791-82.1         89       37       1228-2328       52.7       186-478       38.9       689-950       72.5       1418-38.3       788       634       122       285       645-17       3331-90.0         90       34       1044-2098       49.8       206-565       36.5       525-765       68.6       1281-37.7       594       584       114       309       607-21       2808-82.6         91       35       1134-2257       50.2       192-483       39.8       607-866       71.6       1264-38.3       616       538       142       283       598-15       2756-83.5         93       38       129-2407       50.6       168-452       37.2       666-943       70.6       1561-41.1       698       581       145       57-11       296-648       10.9       576       437       177       211       476-5       2871-84.4         96       32       919-1869       49.2       235-593       39.6       411-613       67.0       420-823       1243-38.8       559	985-86				010 400	42.0											
89       37       1228-2328       52.7       186-478       38.9       689-950       72.5       1418-38.3       788       634       122       285       645-17       3331-90.0         90       34       1044-2098       49.8       206-565       36.5       525-765       68.6       1281-37.7       594       584       114       309       607-21       2808-82.6         91       35       1134-2257       50.2       192-483       39.8       607-866       70.1       1455-41.6       699       566       148       315       574-6       3067-87.6         92       33       1039-2080       50.0       232-599       38.7       534-746       71.6       1264-38.3       616       538       142       283       598-15       2756-83.5         93       38       1219-2407       50.6       168-452       37.2       666-943       70.6       1561-41.1       698       581       145       357       602-10       3272-86.1         94       35       1041-2055       50.8       266-648       41.0       517-763       67.8       1290-37.9       576       437       177       211       476-5       2871-84.4         96	986-87 987-88																_
$\begin{array}{c ccccccccccccccccccccccccccccccccccc$	987-88 988-89																
$\begin{array}{c ccccccccccccccccccccccccccccccccccc$	989-90	34	1044-2009	10.9	206 565	36 5	525 76F	68.6		1281-37 7	504	584	114	300	607 21	2808-82 6	
92       33       1039-2080       50.0       232-599       38.7       534-746       71.6       1264-38.3       616       538       142       283       598-15       2756-83.5         93       38       1219-2407       50.6       168-452       37.2       666-943       70.6       1561-41.1       698       581       145       357       602-10       3272-86.1         94       35       1091-2188       49.9       144-437       33.0       670-1008       66.5       1531-43.7       649       532       219       285       579-111       296-85.6         95       34       1044-2055       50.8       266-648       41.0       517-763       67.0       420-823       1243-38.8       559       429       110       172       471-6       2484-77.6         96       32       919-1869       49.2       235-593       39.6       411-613       67.0       420-823       1243-38.8       559       429       110       172       471-6       2484-77.6         97       35       1018-2124       47.9       188-506       37.2       485-713       68.0       530-925       1455-41.6       632       495       142       261       547-70 <td>90-90</td> <td></td>	90-90																
93       38       1219-2407       50.6       168-452       37.2       666-943       70.6       1561-41.1       698       581       145       357       602-10       3272-86.1         94       35       1091-2188       49.9       144-437       33.0       670-1008       66.5       1531-43.7       649       532       219       285       579-11       2996-85.6         95       34       1044-2055       50.8       266-648       41.0       517-763       67.8       1290-37.9       576       437       177       211       476-5       2871-84.4         96       32       919-1869       49.2       235-593       39.6       411-613       67.0       420-823       1243-38.8       559       429       110       172       471-6       2484-77.6         97       35       1018-2124       47.9       188-506       37.2       485-713       68.0       530-923       1358-39.9       541       530       134       192       505-8       2428-71.4         98       38       1131-2184       51.8       185-511       36.2       517-720       71.8       435-923       1358-39.9       541       530       134       192       505-8	91-92																
95       34       1044-2055       50.8       266-648       41.0       517-763       67.8       1290-37.9       576       437       177       211       476-5       2871-84.4         96       32       919-1869       49.2       235-593       39.6       411-613       67.0       420-823       1243-38.8       559       429       110       172       471-6       2484-77.6         97       35       1018-2124       47.9       188-506       37.2       485-713       68.0       530-925       1455-41.6       632       495       142       261       547-10       2709-77.4         98       38       1131-2184       51.8       185-511       36.2       666-937       71.1       490-1022       1512-39.8       699       493       188       259       533-13       3113-81.9         99       34       868-1841       47.1       175-460       38.0       517-720       71.8       435-923       1358-39.9       541       530       134       192       505-8       2428-71.4         01       33       945-1972       47.9       189-519       36.4       532-794       67.0       411-952       1363-41.3       576       518       184 </td <td>92-93</td> <td></td> <td>1219-2407</td> <td></td>	92-93		1219-2407														
96       32       919-1869       49.2       235-593       39.6       411-613       67.0       420-823       1243-38.8       559       429       110       172       471-6       2484-77.6         97       35       1018-2124       47.9       188-506       37.2       485-713       68.0       530-925       1455-41.6       632       495       142       261       547-10       2709-77.4         98       38       1131-2184       51.8       185-511       36.2       666-937       71.1       490-1022       1512-39.8       699       493       188       259       533-13       3113-81.9         99       34       868-1841       47.1       175-460       38.0       517-720       71.8       435-923       1358-39.9       541       530       134       192       505-8       2428-71.4         00       36       1014-2066       49.1       169-492       34.3       518-740       70.0       438-956       1394-38.7       609       536       178       210       580-11       2715-75.4         01       33       945-1972       47.9       189-519       36.4       532-794       67.0       411-952       1363-41.3       576	93-94																
97       35       1018-2124       47.9       188-506       37.2       485-713       68.0       530-925       1455-41.6       632       495       142       261       547-10       2709-77.4         98       38       1131-2184       51.8       185-511       36.2       666-937       71.1       490-1022       1512-39.8       699       493       188       259       533-13       3113-81.9         99       34       868-1841       47.1       175-460       38.0       517-720       71.8       435-923       1358-39.9       541       530       134       192       505-8       2428-71.4         00       36       1014-2066       49.1       169-492       34.3       518-740       70.0       438-956       1394-38.7       609       536       178       210       580-11       2715-75.4         01       33       945-1972       47.9       189-519       36.4       532-794       67.0       411-952       1363-41.3       576       518       184       244       576-8       2611-79.1         02       28       707-1612       43.9       212-606       35.0       396-534       69.0       305-666       971-34.7       477       4	94-95																
98       38       1131-2184       51.8       185-511       36.2       666-937       71.1       490-1022       1512-39.8       699       493       188       259       533-13       3113-81.9         99       34       868-1841       47.1       175-460       38.0       517-720       71.8       435-923       1358-39.9       541       530       134       192       505-8       2428-71.4         00       36       1014-2066       49.1       169-492       34.3       518-740       70.0       438-956       1394-38.7       609       536       178       210       580-11       2715-75.4         01       33       945-1972       47.9       189-519       36.4       532-794       67.0       411-952       1363-41.3       576       518       184       244       576-8       2611-79.1         02       28       707-1612       43.9       212-606       35.0       396-534       69.0       305-666       971-34.7       477       461       99       167       508-14       2022-72.2         03       35       900-2062       43.6       290-822       35.3       434-655       66.3       400-796       1196-34.2       555       522	995-96																
99       34       868-1841       47.1       175-460       38.0       517-720       71.8       435-923       1358-39.9       541       530       134       192       505-8       2428-71.4         00       36       1014-2066       49.1       169-492       34.3       518-740       70.0       438-956       1394-38.7       609       536       178       210       580-11       2715-75.4         01       33       945-1972       47.9       189-519       36.4       532-794       67.0       411-952       1363-41.3       576       518       184       244       576-8       2611-79.1         02       28       707-1612       43.9       212-606       35.0       396-534       69.0       305-666       971-34.7       477       461       99       167       508-14       2022-72.2         03       35       900-2062       43.6       290-822       35.3       434-655       66.3       400-796       1196-34.2       555       522       163       293       601-8       2524-72.1         04       30       877-1913       45.8       195-555       35.1       515-749       68.8       460-731       1191-39.7       540       462 <td>96-97</td> <td></td>	96-97																
01       33       945-1972       47.9       189-519       36.4       532-794       67.0       411-952       1363-41.3       576       518       184       244       576-8       2611-79.1         02       28       707-1612       43.9       212-606       35.0       396-534       69.0       305-666       971-34.7       477       461       99       167       508-14       2022-72.2         03       35       900-2062       43.6       290-822       35.3       434-655       66.3       400-796       1196-34.2       555       522       163       293       601-8       2524-72.1         04       30       877-1913       45.8       195-555       35.1       515-749       68.8       460-731       1191-39.7       540       462       120       285       554-11       2464-82.1         05       37       1128-2260       49.9       277-687       40.3       724-998       72.5       502-97       1499-40.5       706       594       142       362       662-9       3257-88.0         06       31       863-1809       47.7       215-573       37.5       519-733       70.8       432-805       1237-39.9       552       512 <td>97-98 98-99</td> <td></td>	97-98 98-99																
01       33       945-1972       47.9       189-519       36.4       532-794       67.0       411-952       1363-41.3       576       518       184       244       576-8       2611-79.1         02       28       707-1612       43.9       212-606       35.0       396-534       69.0       305-666       971-34.7       477       461       99       167       508-14       2022-72.2         03       35       900-2062       43.6       290-822       35.3       434-655       66.3       400-796       1196-34.2       555       522       163       293       601-8       2524-72.1         04       30       877-1913       45.8       195-555       35.1       515-749       68.8       460-731       1191-39.7       540       462       120       285       554-11       2464-82.1         05       37       1128-2260       49.9       277-687       40.3       724-998       72.5       502-97       1499-40.5       706       594       142       362       662-9       3257-88.0         06       31       863-1809       47.7       215-573       37.5       519-733       70.8       432-805       1237-39.9       552       512 <td></td> <td>26</td> <td>1014 2000</td> <td>40.4</td> <td>160 400</td> <td>24.2</td> <td>E10 740</td> <td>70.0</td> <td>120 050</td> <td>1204 29 7</td> <td>600</td> <td>500</td> <td>170</td> <td>210</td> <td>590 44</td> <td>0715 75 4</td> <td></td>		26	1014 2000	40.4	160 400	24.2	E10 740	70.0	120 050	1204 29 7	600	500	170	210	590 44	0715 75 4	
02       28       707-1612       43.9       212-606       35.0       396-534       69.0       305-666       971-34.7       477       461       99       167       508-14       2022-72.2         03       35       900-2062       43.6       290-822       35.3       434-655       66.3       400-796       1196-34.2       555       522       163       293       601-8       2524-72.1         04       30       877-1913       45.8       195-555       35.1       515-749       68.8       460-731       1191-39.7       540       462       120       285       554-11       2464-82.1         05       37       1128-2260       49.9       277-687       40.3       724-998       72.5       502-997       1499-40.5       706       594       142       362       662-9       3257-88.0         06       31       863-1809       47.7       215-573       37.5       519-733       70.8       432-805       1237-39.9       552       512       127       242       531-6       2460-79.4         07       38       1187-2379       49.9       215-600       35.8       669-940       71.2       522-1029       1551-40.8       696       524<	99-00 00-01																_
03       35       900-2062       43.6       290-822       35.3       434-655       66.3       400-796       1196-34.2       555       522       163       293       601-8       2524-72.1         04       30       877-1913       45.8       195-555       35.1       515-749       68.8       460-731       1191-39.7       540       462       120       285       554-11       2464-82.1         05       37       1128-2260       49.9       277-687       40.3       724-998       72.5       502-997       1499-40.5       706       594       142       362       662-9       3257-88.0         06       31       863-1809       47.7       215-573       37.5       519-733       70.8       432-805       1237-39.9       552       512       127       242       531-6       2460-79.4         07       38       1187-2379       49.9       215-600       35.8       669-940       71.2       522-1029       1551-40.8       696       524       173       309       647-7       3258-85.7	00-01																_
0430877-191345.8195-55535.1515-74968.8460-7311191-39.7540462120285554-112464-82.105371128-226049.9277-68740.3724-99872.5502-9971499-40.5706594142362662-93257-88.00631863-180947.7215-57337.5519-73370.8432-8051237-39.9552512127242531-62460-79.407381187-237949.9215-60035.8669-94071.2522-10291551-40.8696524173309647-73258-85.7	002-03																
05         37         1128-2260         49.9         277-687         40.3         724-998         72.5         502-997         1499-40.5         706         594         142         362         662-9         3257-88.0           06         31         863-1809         47.7         215-573         37.5         519-733         70.8         432-805         1237-39.9         552         512         127         242         531-6         2460-79.4           07         38         1187-2379         49.9         215-600         35.8         669-940         71.2         522-1029         1551-40.8         696         524         173         309         647-7         3258-85.7	03-04																
07 38 1187-2379 49.9 215-600 35.8 669-940 71.2 522-1029 1551-40.8 696 524 173 309 647-7 3258-85.7	04-05	37	1128-2260	49.9	277-687	40.3	724-998	72.5		1499-40.5	706					3257-88.0	
	05-06																
us 39 1250-2564 48.8 216-580 37.2 738-975 75.7 605-1090 1695-43.5 656 560 174 318 658-9 3454-88.6	06-07																
	007-08	39	1250-2564	48.8	216-580	37.2	738-975	75.7	605-1090	1695-43.5	656	560	174	318	658-9	3454-88.6	

CAROLIN

ANNUAL TEAM STATISTICS

# RECORDS CAROLINA BASKETBALL

## **OPPONENTS' ANNUAL TEAM STATISTICS**

									ΕΑΙΜΙΣΙΑ						
		Field Goals		3Pt. Field	Goals	Free Three		Rebounds							
Year	GP	Made-Att.	Pct.	Made-Att.	Pct.	Made-Att		Off-Def	Tot-Avg.	Α	то	BLK	STL	PF-D	Points-Avg.
1953-54	21	422-1320	32.0			491-725	67.7		797-37.9					452	1335-63.6
1954-55	21	563-1542	36.5			471-625	75.4		993-47.3					422-20	1599-76.1
955-56	23	569-1636	34.8			495-747	66.3		991-43.1					487	1633-71.0
956-57	32	720-2043	35.2			658-956	68.8		1151-35.9					761	2098-65.5
957-58	26	605-1563	38.7			475-602	78.9		106140.8					565	1688-64.9
958-59	25	627-1606	39.0			375-598	62.7		1113-44.5					500	1629-65.2
959-60	24	531-1415	37.5			432-634	68.1		1019-42.5					471	1494-62.3
960-61	23	549-1381	39.8			414-605	68.4		922-40.1					450	1512-65.7
961-62	17	472-1042	45.3			291-475	61.3		720-42.4					381	1235-72.6
962-63	21	576-1316	43.8			335-483	69.4		878-41.8					404	1487-70.8
963-64	24	723-1657	43.6			413-602	68.6		1054-44.0					477	1859-77.5
964-65	24	752-1681	44.7			359-531	67.6		1057-44.0					463	1863-77.6
965-66	27	818-1709	47.9			369-551	66.9		1035-39.0					533	2005-75.3
966-67	32	873-1854	47.1			531-772	68.8		1392-43.5					701	2277-71.2
967-68	32	912-2052	44.4			492-708	69.5		1370-42.8					684	2316-72.4
968-69	32	937-2076	45.1			547-781	70.0		1295-40.5	319				672	2421-75.7
969-70	27	798-1810	44.1			532-742	71.7		1201-44.5	255				567	2128-78.8
970-71	16	437-1020	42.8			248-378	65.6		611-38.2	200				322	1122-70.1
971-72	31	808-1918	42.1			597-853	70.0		1153-37.2	368				695	2213-71.4
972-73	33	967-2161	44.7			469-679	69.1		1237-37.5	419				725	2403-72.8
973-74	28	870-1895	45.9			368-521	70.6		1049-37.5	354				594	2108-75.3
974-75	31	1014-2154	47.1			389-556	70.0		1090-35.2	391				699	2417-78.0
975-76	29	886-1886	47.0			382-541	70.6		1010-34.8	403			170	699	2154-74.3
76-77	33	978-2050	47.7			440-626	70.3		1078-32.7	417			218	762	2396-72.6
77-78	31	875-1769	49.5			442-618	71.5		935-30.2	453			216	710-40	2192-70.7
978-79	29	761-1620	47.0			376-508	74.0		847-29.2	336			171	619-27	1898-65.4
979-80	29	798-1610	49.6			375-542	69.2		861-29.7	401			182	584-29	1971-68.0
980-81	37	975-2128	45.8			394-579	68.0		1065-28.8	467	302		302	752-30	2344-63.4
981-82	34	811-1742	46.6			263-407	64.6		873-25.7	418	493		188	641-22	1885-55.4
982-83	36	945-2130	44.4			476-701	67.9		1151-32.0	489	569		233	779-33	2469-68.6
983-84	31	851-1892	45.0			308-476	64.7		940-30.3	455	524		203	631-28	2010-64.8
984-85	36	989-2197	45.0			398-600	66.3		1085-30.1	534	453		285	607-23	2376-66.0
985-86	34	942-2163	43.6			462-672	68.8		1108-32.6	523	561		255	697-25	2346-69.0
986-87	36	1043-2210	47.2	130-342	38.0	479-689	69.5		1125-31.3	589	660		236	742-31	2695-74.9
987-88	34	939-2063	45.5	195-519	37.6	417-605	68.9		1043-30.7	490	536		260	687-21	2490-73.2
988-89	37	1147-2530	45.3	216-637	33.9	439-648	67.7		1338-36.2	603	654		343	808-21	2949-79.7
989-90	24	006 0469	45.0	206 565	26 5	452 650	60.2		1001 05 4	665	504		202	607 49	2650 77 0
	34	996-2168	45.9	206-565	36.5	452-652	69.3		1281-35.1	555	581		293	697-18	2650-77.9 2507-71.6
90-91 91-92	<u>35</u> 33	974-2329	41.8 43.4	197-622 232-599	31.7 38.7	362-568	63.7 70.5		1225-35.0	519 526	635	118	270 252	708-21 614-19	
		909-2093				444-630	70.5 67.2		1119-33.9		566				2494-75.6
92-93	38 35	978-2370 923-2336	43.1 39.5	235-716 273-802	32.8 34.0	405-603	67.2		1222-32.2	536 498	581 549	<u>138</u> 134	273 261	750-20 791-34	2596-68.3
993-94		000 0000				414-636			1234-35.3			05	201		2533-72.4
994-95 995-96	34 32	960-2326 826-2004	41.3 41.2	299-879 308-857	34.0 35.9	297-423 313-469		401-642	1230-36.2 1043-32.6	503 462	434 369	95 80	226	652-22 603-9	2516-74.0
95-96	35	867-2004	40.3	275-849	32.4	325-523	62.1	401-642	1127-32.2	462	479	98	256	644-19	2334-66.7
996-97	38	923-2403	38.4	282-879	32.4	366-542	67.5		127-32.2	453	503	90 81	230	758-26	2494-65.6
98-99	34	822-2091	39.3	246-752	32.7	316-480	65.8		1054-31.0	434	378	121	267	615-13	2206-64.9
														000 10	0.500
99-00	36	953-2338	40.8	229-744	30.8	393-569		510-735	1245-34.6	516	419	117	298	662-12	2528-70.2
000-01	33	859-2196	39.1	243-749	32.4	380-578	65.7	469-758	1227-37.2	461	447	108	298	669-16	2341-70.9
01-02	28	803-1776	45.2	216-596	36.2	386-546	70.7	362-685	1047-37.4	394	357	99	259	534-13	2208-78.9
	35	920-2103	43.7	225-651	34.6	427-618	69.1	472-877	1349-38.5	489	581	153	288	637-15	2492-71.2
		799-1798	44.4	229-650	35.2	416-597	69.7	364-697	1061-35.4	452	541	125	247	625-22	2243-74.8
003-04	30		10 1	001 001											
003-04 004-05	37	913-2274	40.1	284-834	34.1	490-689	71.1	452-770	1222-33.0	500	658	173	328	808-30	2600-70.3
003-04 004-05 005-06	37 31	913-2274 779-1894	41.1	200-605	33.1	370-522	70.8	377-609	986-31.8	406	465	114	282	639-10	2128-68.6
002-03 003-04 004-05 005-06 006-07 007-08	37	913-2274													

CAROLINA BASKETBALL

Construction Com>

## **CAROLINABASKETBALLRECORDS**

#### BURGESS McSWAIN ATHLETIC DIRECTOR'S SCHOLAR-ATHLETE AWARD


(Presented annually to the varsity team member recommended by coaches as one who best exemplifies the term "student-athlete." Given in memory of former academic advisor Burgess McSwain.)

or former a	cauellic auvisor burgess wcowall.)
1985-86	Steve Hale
1986-87	Jeff Lebo
1987-88	Jeff Lebo
1988-89	Jeff Lebo
1989-90	Scott Williams
1990-91	Henrik Rodl
1991-92	Henrik Rodl
1992-93	Henrik Rodl
1993-94	Eric Montross
1994-95	Pearce Landry
1995-96	Dante Calabria
1996-97	Charlie McNairy
1997-98	Brad Frederick
1998-99	Brad Frederick
1999-00	Brian Bersticker
2000-01	Michael Brooker
2001-02	Will Johnson
2002-03	Will Johnson
2003-04	Phillip McLamb
2004-05	Byron Sanders
2005-06	Byron Sanders
2006-07	Wes Miller
2007-08	Bobby Frasor

#### **BUTCH BENNETT AWARD**

(Given to the freshman member of the varsity or junior varsity who exemplifies determination, sportsmanship and sacrifice for the good of the team. Given in memory of a member of the 1967-68 freshman team who died of leukemia. Winner is determined by a vote of his teammates.)

uetermineu	by a vole of ms leannales.)
1967-68	Lee Dedmon
1968-69	Steve Previs
1969-70	Donn Johnston
1970-71	Bobby Jones
1971-72	Brad Hoffman
1972-73	Tony Shaver
1973-74	Woody Coley
1974-75	Phil Ford
1975-76	Ged Doughton
1976-77	Mike O'Koren
1977-78	Al Wood
1978-79	Jimmy Black
1979-80	James Worthy





Michael Jordan and Sam Perkins were UNC's co-MVPs in both 1983 and 1984.

1980-81	Matt Doherty
1981-82	Michael Jordan
1982-83	Brad Daugherty
1983-84	Kenny Smith
1984-85	Ranzino Smith
1985-86	Jeff Lebo
1986-87	J.R. Reid
1987-88	Rick Fox
1988-89	Hubert Davis
1989-90	George Lynch
1990-91	Pat Sullivan
1991-92	Donald Williams
1992-93	Dante Calabria
1993-94	Rasheed Wallace
1994-95	Shammond Williams
1995-96	Antawn Jamison
1996-97	Ed Cota
1997-98	Brian Bersticker
1998-99	Kris Lang
1999-00	Jonathan Holmes
2000-01	Brian Morrison
2001-02	Jawad Williams
2002-03	David Noel
2003-04	Reyshawn Terry
2004-05	Marvin Williams
2005-06	Tyler Hansbrough
2006-07	Brandan Wright
2007-08	no recipient

#### CARMICHAEL-COBB AWARD

(Given by Whit Cobb in memory of Cartwright Carmichael and Jack Cobb, Carolina's first All-Americas and stars on the first national championship team in 1924. Awarded to the outstanding defensive player according to coaches' game statistics.) Rusty Clark & Dick Grubar 1967-68 1968-69 **Bill Bunting** 1969-70 Charles Scott Steve Previs 1970-71 Steve Previs 1971-72 1972-73 Bobby Jones 1973-74 Bobby Jones 1974-75 Mickey Bell 1975-76 John Kuester 1976-77 John Kuester 1977-78 **Dudley Bradley** 1978-79 **Dudley Bradley** 

#### **Statistical Awards**

Team statistical awards such as the Mary Frances Andrews Award (best field goal percentage), the Martha Jordan Award (best free throw percentage) and the Oscar Vatz Award (most rebounds) are listed on p. 164-165 with the yearly statistical leaders.

Team captains are listed on p. 181-182.

-	
1979-80	Mike O'Koren
1980-81	Al Wood
1981-82	Jimmy Black
1982-83	Matt Doherty
1983-84	Michael Jordan
1984-85	Steve Hale
1985-86	Steve Hale
1986-87	Joe Wolf
1987-88	Steve Bucknall
1988-89	Jeff Lebo
1989-90	King Rice
1990-91	Rick Fox
1991-92	Derrick Phelps
1992-93	Derrick Phelps
1993-94	Derrick Phelps
1994-95	Rasheed Wallace
1995-96	Dante Calabria
1996-97	Ademola Okulaja
1997-98	Vince Carter, Makhtar Ndiaye
1998-99	Brendan Haywood
1999-00	Brendan Haywood
2000-01	Brendan Haywood
2001-02	Kris Lang
2002-03	Raymond Felton
2003-04	Jackie Manuel
2004-05	Jackie Manuel
2005-06	Wes Miller
2006-07	Marcus Ginyard
2007-08	Marcus Ginyard


#### MOST VALUABLE PLAYER

(Winner	determine	d by a	a vote of team m	embers.)

(winner ae	etermined by a vote of team members.)
1950-51	Hugo Kappler
1951-52	AI Lifson
1952-53	Vince Grimaldi
1953-54	Jerry Vayda
1954-55	Lennie Rosenbluth
1955-56	Lennie Rosenbluth
1956-57	Lennie Rosenbluth
1957-58	Pete Brennan
1958-59	Harvey Salz
1959-60	Lee Shaffer
1960-61	Doug Moe
1961-62	Jim Hudock
1962-63	Billy Cunningham
1963-64	Billy Cunningham
1964-65	Billy Cunningham
1965-66	Bob Lewis
1966-67	Bob Lewis, Larry Miller
1967-68	Larry Miller
1968-69	Charles Scott
1969-70	Charles Scott
1970-71	Dennis Wuycik
1971-72	Robert McAdoo, Dennis Wuycik
1972-73	Bobby Jones
1973-74	Bobby Jones
1974-75	Mitch Kupchak
1975-76	Mitch Kupchak
1976-77	Walter Davis
1977-78	Phil Ford
1978-79	Dudley Bradley
1979-80	Mike O'Koren
1980-81	AI Wood
1981-82	James Worthy
1982-83	Michael Jordan, Sam Perkins
1983-84	Michael Jordan, Sam Perkins
1984-85	Brad Daugherty
1985-86	Brad Daugherty
1986-87	Kenny Smith
1987-88	J.R. Reid
1988-89	Steve Bucknall
1989-90	Rick Fox

Constant Tar Heel Blue.com>

# , RECORDS AR



Joseph Forte was Carolina's MVP and the co-ACC Player of the Year in 2001.

1990-91	Rick Fox
1991-92	Hubert Davis
1992-93	George Lynch
1993-94	Derrick Phelps
1994-95	Jerry Stackhouse
1995-96	Jeff McInnis
1996-97	Antawn Jamison
1997-98	Antawn Jamison
1998-99	Ademola Okulaja
1999-00	Ed Cota
2000-01	Joseph Forte
2001-02	Jason Capel, Kris Lang
2002-03	Raymond Felton
2003-04	Rashad McCants
2004-05	Raymond Felton, Sean May
2005-06	David Noel
2006-07	Tyler Hansbrough
2007-08	Tyler Hansbrough

#### JIMMIE DEMPSEY AWARD

	st improved player. It was given to the erall statistical leader through 2005.)
1971-72	Dennis Wuycik
1972-73	Bobby Jones
1973-74	Darrell Elston
1974-75	Mitch Kupchak
1975-76	Walter Davis
1976-77	Walter Davis
1977-78	Mike O'Koren
1978-79	Mike O'Koren
1979-80	Mike O'Koren
1980-81	Al Wood
1981-82	Sam Perkins, James Worthy
1982-83	Sam Perkins
1983-84	Sam Perkins
1984-85	Brad Daugherty
1985-86	Steve Hale
1986-87	Joe Wolf
1987-88	J.R. Reid
1988-89	J.R. Reid
1989-90	Rick Fox
1990-91	Rick Fox
1991-92	George Lynch
1992-93	George Lynch, Brian Reese
1993-94	Derrick Phelps
1994-95	Jerry Stackhouse
1995-96	Ademola Okulaja

1996-97	Vince Carter
1997-98	Vince Carter
1998-99	Ademola Okulaja
1999-00	Joseph Forte
2000-01	Joseph Forte
2001-02	Jason Capel
2002-03	Rashad McCants
2003-04	Rashad McCants
2004-05	Sean May
2005-06	Wes Miller
2006-07	Ty Lawson
2007-08	Quentin Thomas

#### FOY ROBERSON AWARD

(Most Inspirational Player Award in memory of a former basketball player who was killed in World War II. Voted upon by teammates and coaches.) 1942-43 George McCachren

1943-44         Jack Fitch           1944-45         Jim Jordan           1945-46         Bob Paxton           1946-47         James White           1946-47         James White           1947-48         Taylor Thorne           1948-49         Dan Nyimicz           1949-50         John Tsantes           1950-51         Charles Thorne           1951-52         Howard Deasy           1952-53         Vince Grimaldi           1953-54         Skippy Winstead           1954-55         Jerry Vayda           1955-56         Jerry Vayda           1955-56         Jerry Vayda           1955-56         Jerry Vayda           1956-57         Lennie Rosenbluth           1957-58         Tommy Kearns           1958-59         Danny Lotz           1959-60         Ray Stanley           1960-61         Dick Kepley           1961-62         Donnie Walsh           1962-63         Peppy Callahan           1963-64         Charlie Shaffer           1964-65         Ray Respess           1966-67         Donnie Moe           1967-68         Ralph Fletcher           1968-69	1942-43	George McCachren
1945-46Bob Paxton1946-47James White1947-48Taylor Thorne1948-49Dan Nyimicz1949-50John Tsantes1950-51Charles Thorne1951-52Howard Deasy1952-53Vince Grimaldi1953-54Skippy Winstead1954-55Jerry Vayda1955-56Jerry Vayda1955-56Jerry Vayda1955-56Jerry Vayda1955-56Jerry Vayda1955-56Jerry Vayda1955-60Ray Stanley1959-60Ray Stanley1960-61Dick Kepley1961-62Donnie Walsh1962-63Peppy Callahan1963-64Charlie Shaffer1964-65Ray Respess1965-66Jimmy Moore1966-67Donnie Moe1967-68Ralph Fletcher1968-69Joe Brown1969-70Jim Delany1970-71Steve Previs1971-72Bill Chambers1972-73Donn Johnston1973-74Ray Hite1974-75Mickey Bell1975-76Dave Hanners1976-77Woody Coley1977-78Ged Doughton1978-79Ged Doughton1978-80John Virgil1980-81Eric Kenny1981-82Cecil Exum	1943-44	
1946-47         James White           1947-48         Taylor Thorne           1948-49         Dan Nyimicz           1949-50         John Tsantes           1950-51         Charles Thorne           1951-52         Howard Deasy           1952-53         Vince Grimaldi           1953-54         Skippy Winstead           1954-55         Jerry Vayda           1955-56         Jerry Vayda           1957-58         Tormmy Kearns           1958-59         Danny Lotz           1959-60         Ray Stanley           1960-61         Dick Kepley           1961-62         Donnie Walsh           1962-63         Peppy Callahan           1963-64         Charlie Shaffer           1964-65         Ray Respess           1965-66         Jimmy Moore           1966-67         Donnie Moe           1967-70         Jim Delany           1970-71         Steve Previs           1971-72         Bill Chambers           1972-73         Don	1944-45	Jim Jordan
1947-48Taylor Thome1948-49Dan Nyimicz1949-50John Tsantes1950-51Charles Thome1951-52Howard Deasy1952-53Vince Grimaldi1953-54Skippy Winstead1954-55Jerry Vayda1955-56Jerry Vayda1955-56Jerry Vayda1955-57Lennie Rosenbluth1957-58Tommy Kearns1958-59Danny Lotz1959-60Ray Stanley1960-61Dick Kepley1961-62Donnie Walsh1962-63Peppy Callahan1963-64Charlie Shaffer1964-65Ray Respess1965-66Jimmy Moore1966-67Donnie Moe1967-68Ralph Fletcher1968-69Joe Brown1967-70Jim Delany1971-72Bill Chambers1972-73Donn Johnston1973-74Ray Hite1974-75Mickey Bell1975-76Dave Hanners1976-77Woody Coley1977-78Ged Doughton1978-79Ged Doughton1978-80John Virgil1980-81Eric Kenny1981-82Cecil Exum	1945-46	Bob Paxton
1948-49Dan Nyimicz1948-49John Tsantes1950-51Charles Thorne1951-52Howard Deasy1952-53Vince Grimaldi1953-54Skippy Winstead1954-55Jerry Vayda1955-56Jerry Vayda1955-56Jerry Vayda1957-58Tommy Kearns1958-59Danny Lotz1959-60Ray Stanley1960-61Dick Kepley1961-62Donnie Walsh1962-63Peppy Callahan1963-64Charlie Shaffer1964-65Ray Respess1965-66Jimmy Moore1966-67Donnie Moe1967-68Ralph Fletcher1968-69Joe Brown1967-70Jim Delany1971-72Bill Chambers1972-73Donn Johnston1973-74Ray Hite1974-75Mickey Bell1975-76Dave Hanners1976-77Woody Coley1977-78Ged Doughton1978-79Ged Doughton1978-80John Virgil1980-81Eric Kenny1981-82Cecil Exum	1946-47	James White
1949-50John Tsantes1950-51Charles Thome1951-52Howard Deasy1952-53Vince Grimaldi1953-54Skippy Winstead1954-55Jerry Vayda1955-56Jerry Vayda1955-57Lennie Rosenbluth1957-58Tommy Kearns1958-59Danny Lotz1959-60Ray Stanley1960-61Dick Kepley1961-62Donnie Walsh1962-63Peppy Callahan1963-64Charlie Shaffer1964-65Ray Respess1965-66Jimmy Moore1966-67Donnie Moe1967-68Ralph Fletcher1968-69Joe Brown1967-70Jim Delany1970-71Steve Previs1971-72Bill Chambers1972-73Donn Johnston1973-74Ray Hite1974-75Mickey Bell1975-76Dave Hanners1976-77Woody Coley1977-78Ged Doughton1978-79Ged Doughton1978-80John Virgil1980-81Eric Kenny1981-82Cecil Exum		Taylor Thorne
1950-51Charles Thorne1951-52Howard Deasy1952-53Vince Grimaldi1953-54Skippy Winstead1954-55Jerry Vayda1955-56Jerry Vayda1955-57Lennie Rosenbluth1957-58Tommy Kearns1958-59Danny Lotz1959-60Ray Stanley1960-61Dick Kepley1961-62Donnie Walsh1962-63Peppy Callahan1963-64Charlie Shaffer1964-65Ray Respess1965-66Jimmy Moore1966-67Donnie Moe1967-68Ralph Fletcher1968-69Joe Brown1969-70Jim Delany1970-71Steve Previs1971-72Bill Chambers1972-73Donn Johnston1973-74Ray Hite1974-75Mickey Bell1975-76Dave Hanners1976-77Woody Coley1977-78Ged Doughton1978-79Ged Doughton1978-80John Virgil1980-81Eric Kenny1981-82Cecil Exum	1948-49	
1951-52Howard Deasy1952-53Vince Grimaldi1953-54Skippy Winstead1954-55Jerry Vayda1955-56Jerry Vayda1955-57Lennie Rosenbluth1957-58Tormry Kearns1958-59Danny Lotz1959-60Ray Stanley1961-61Dick Kepley1961-62Donnie Walsh1962-63Peppy Callahan1963-64Charlie Shaffer1963-64Gray Respess1965-66Jimmy Moore1966-67Donnie Moe1967-68Ralph Fletcher1968-69Joe Brown1967-70Jim Delany1971-72Bill Chambers1972-73Donn Johnston1973-74Ray Hite1974-75Mickey Bell1975-76Dave Hanners1976-77Woody Coley1977-78Ged Doughton1978-79Ged Doughton1978-79Ged Doughton1978-80John Virgil1980-81Eric Kenny1981-82Cecil Exum		
1952-53         Vince Grimaldi           1953-54         Skippy Winstead           1954-55         Jerry Vayda           1955-56         Jerry Vayda           1956-57         Lennie Rosenbluth           1957-58         Tormmy Kearns           1958-59         Danny Lotz           1959-60         Ray Stanley           1960-61         Dick Kepley           1961-62         Donnie Walsh           1962-63         Peppy Callahan           1963-64         Charlie Shaffer           1964-65         Ray Respess           1965-66         Jimmy Moore           1966-67         Donnie Moe           1967-68         Ralph Fletcher           1968-69         Joe Brown           1969-70         Jim Delany           1970-71         Steve Previs           1971-72         Bill Chambers           1972-73         Donn Johnston           1973-74         Ray Hite           1974-75         Mickey Bell           1975-76         Dave Hanners           1976-77         Woody Coley           1977-78         Ged Doughton           1978-79         Ged Doughton           1978-80         J		
1953-54         Skippy Winstead           1954-55         Jerry Vayda           1955-56         Jerry Vayda           1956-57         Lennie Rosenbluth           1957-58         Tommy Kearns           1958-59         Danny Lotz           1959-60         Ray Stanley           1960-61         Dick Kepley           1961-62         Donnie Walsh           1962-63         Peppy Callahan           1963-64         Charlie Shaffer           1964-65         Ray Respess           1965-66         Jimmy Moore           1966-67         Donnie Moe           1967-68         Ralph Fletcher           1968-69         Joe Brown           1969-70         Jim Delany           1970-71         Steve Previs           1971-72         Bill Chambers           1972-73         Donn Johnston           1973-74         Ray Hite           1975-76         Dave Hanners           1976-77         Woody Coley           1977-78         Ged Doughton           1978-79         Ged Doughton           1978-80         John Virgil           1980-81         Eric Kenny           1980-81         Eric K		
1954-55         Jerry Vayda           1955-56         Jerry Vayda           1956-57         Lennie Rosenbluth           1957-58         Tommy Kearns           1958-59         Danny Lotz           1959-60         Ray Stanley           1960-61         Dick Kepley           1961-62         Donnie Walsh           1962-63         Peppy Callahan           1963-64         Charlie Shaffer           1964-65         Ray Respess           1965-66         Jimmy Moore           1966-67         Donnie Moe           1967-68         Ralph Fletcher           1968-69         Joe Brown           1969-70         Jim Delany           1970-71         Steve Previs           1971-72         Bill Chambers           1972-73         Donn Johnston           1973-74         Ray Hite           1974-75         Mickey Bell           1975-76         Dave Hanners           1976-77         Woody Coley           1977-78         Ged Doughton           1978-79         Ged Doughton           1978-80         John Virgil           1980-81         Eric Kenny           1980-81         Eric Kenny		
1955-56         Jerry Vayda           1956-57         Lennie Rosenbluth           1957-58         Tommy Kearns           1958-59         Danny Lotz           1959-60         Ray Stanley           1960-61         Dick Kepley           1961-62         Donnie Walsh           1962-63         Peppy Callahan           1963-64         Charlie Shaffer           1964-65         Ray Respess           1966-67         Donnie Moe           1967-68         Ralph Fletcher           1968-69         Joe Brown           1969-70         Jim Delany           1970-71         Steve Previs           1971-72         Bill Chambers           1972-73         Donn Johnston           1973-74         Ray Hite           1974-75         Mickey Bell           1975-76         Dave Hanners           1976-77         Woody Coley           1977-78         Ged Doughton           1978-79         Ged Doughton           1978-80         John Virgil           1980-81         Eric Kenny           1981-82         Cecil Exum		
1956-57         Lennie Rosenbluth           1957-58         Tommy Kearns           1958-59         Danny Lotz           1958-59         Danny Lotz           1959-60         Ray Stanley           1960-61         Dick Kepley           1961-62         Donnie Walsh           1962-63         Peppy Callahan           1963-64         Charlie Shaffer           1964-65         Ray Respess           1965-66         Jimmy Moore           1966-67         Donnie Moe           1967-68         Ralph Fletcher           1968-69         Joe Brown           1969-70         Jim Delany           1970-71         Steve Previs           1971-72         Bill Chambers           1972-73         Donn Johnston           1973-74         Ray Hite           1974-75         Mickey Bell           1975-76         Dave Hanners           1976-77         Woody Coley           1977-78         Ged Doughton           1978-79         Ged Doughton           1978-80         John Virgil           1980-81         Eric Kenny           1980-81         Eric Kenny		
1957-58         Tommy Keams           1958-59         Danny Lotz           1958-59         Danny Lotz           1959-60         Ray Stanley           1960-61         Dick Kepley           1961-62         Donnie Walsh           1962-63         Peppy Callahan           1963-64         Charlie Shaffer           1964-65         Ray Respess           1965-66         Jimmy Moore           1966-67         Donnie Moe           1967-68         Ralph Fletcher           1968-69         Joe Brown           1969-70         Jim Delany           1970-71         Steve Previs           1971-72         Bill Chambers           1972-73         Donn Johnston           1973-74         Ray Hite           1974-75         Mickey Bell           1975-76         Dave Hanners           1976-77         Woody Coley           1977-78         Ged Doughton           1978-79         Ged Doughton           1978-80         John Virgil           1980-81         Eric Kenny           1981-82         Cecil Exum		
1958-59         Danny Lotz           1959-60         Ray Stanley           1960-61         Dick Kepley           1961-62         Donnie Walsh           1962-63         Peppy Callahan           1963-64         Charlie Shaffer           1964-65         Ray Respess           1965-66         Jimmy Moore           1966-67         Donnie Moe           1967-68         Ralph Fletcher           1968-69         Joe Brown           1969-70         Jim Delany           1970-71         Steve Previs           1971-72         Bill Chambers           1972-73         Donn Johnston           1973-74         Ray Hite           1974-75         Mickey Bell           1975-76         Dave Hanners           1976-77         Woody Coley           1977-78         Ged Doughton           1978-79         Ged Doughton           1978-80         John Virgil           1980-81         Eric Kenny           1981-82         Cecil Exum		
1959-60         Ray Stanley           1960-61         Dick Kepley           1961-62         Donnie Walsh           1962-63         Peppy Callahan           1963-64         Charlie Shaffer           1964-65         Ray Respess           1965-66         Jimmy Moore           1966-67         Donnie Moe           1967-68         Ralph Fletcher           1968-69         Joe Brown           1969-70         Jim Delany           1970-71         Steve Previs           1971-72         Bill Chambers           1972-73         Donn Johnston           1973-74         Ray Hite           1974-75         Mickey Bell           1975-76         Dave Hanners           1976-77         Woody Coley           1977-78         Ged Doughton           1978-79         Ged Doughton           1978-80         John Virgil           1980-81         Eric Kenny           1981-82         Cecil Exum		
1960-61         Dick Kepley           1960-61         Dick Kepley           1961-62         Donnie Walsh           1962-63         Peppy Callahan           1963-64         Charlie Shaffer           1964-65         Ray Respess           1966-67         Donnie Moe           1966-70         Jim Delany           1969-70         Jim Delany           1970-71         Steve Previs           1971-72         Bill Chambers           1972-73         Donn Johnston           1973-74         Ray Hite           1974-75         Mickey Bell           1975-76         Dave Hanners           1976-77         Woody Coley           1977-78         Ged Doughton           1978-79         Ged Doughton           1978-80         John Virgil           1980-81         Eric Kenny           1981-82         Cecil Exum		
1961-62         Donnie Walsh           1962-63         Peppy Callahan           1963-64         Charlie Shaffer           1964-65         Ray Respess           1965-66         Jimmy Moore           1966-67         Donnie Moe           1966-70         Jim Delany           1969-70         Jim Delany           1970-71         Steve Previs           1971-72         Bill Chambers           1972-73         Donn Johnston           1973-74         Ray Hite           1974-75         Mickey Bell           1975-76         Dave Hanners           1976-77         Woody Coley           1977-78         Ged Doughton           1978-79         Ged Doughton           1978-80         John Virgil           1980-81         Eric Kenny           1981-82         Cecil Exum		
1962-63         Peppy Callahan           1963-64         Charlie Shaffer           1963-64         Charlie Shaffer           1964-65         Ray Respess           1965-66         Jimmy Moore           1966-67         Donnie Moe           1966-68         Ralph Fletcher           1968-69         Joe Brown           1969-70         Jim Delany           1970-71         Steve Previs           1971-72         Bill Chambers           1972-73         Donn Johnston           1973-74         Ray Hite           1974-75         Mickey Bell           1975-76         Dave Hanners           1976-77         Woody Coley           1977-78         Ged Doughton           1978-79         Ged Doughton           1978-79         John Virgil           1980-81         Eric Kenny           1981-82         Cecil Exum		
1963-64         Charlie Shaffer           1964-65         Ray Respess           1965-66         Jimmy Moore           1966-67         Donnie Moe           1966-68         Ralph Fletcher           1967-68         Ralph Fletcher           1969-70         Jim Delany           1970-71         Steve Previs           1971-72         Bill Chambers           1972-73         Donn Johnston           1973-74         Ray Hite           1974-75         Mickey Bell           1975-76         Dave Hanners           1976-77         Woody Coley           1977-78         Ged Doughton           1978-79         Ged Doughton           1978-80         John Virgil           1980-81         Eric Kenny           1981-82         Cecil Exum		
1964-65         Ray Respess           1965-66         Jimmy Moore           1966-67         Donnie Moe           1967-68         Ralph Fletcher           1968-69         Joe Brown           1969-70         Jim Delany           1970-71         Steve Previs           1971-72         Bill Chambers           1972-73         Donn Johnston           1973-74         Ray Hite           1974-75         Mickey Bell           1975-76         Dave Hanners           1976-77         Woody Coley           1977-78         Ged Doughton           1978-79         Ged Doughton           1978-80         John Virgil           1980-81         Eric Kenny           1981-82         Cecil Exum		
1965-66         Jimmy Moore           1966-67         Donnie Moe           1966-67         Donnie Moe           1966-67         Donnie Moe           1966-67         Donnie Moe           1968-69         Joe Brown           1969-70         Jim Delany           1970-71         Steve Previs           1971-72         Bill Chambers           1972-73         Donn Johnston           1973-74         Ray Hite           1974-75         Mickey Bell           1975-76         Dave Hanners           1976-77         Woody Coley           1977-78         Ged Doughton           1978-79         Ged Doughton           1978-80         John Virgil           1980-81         Eric Kenny           1981-82         Cecil Exum		Charlie Shaffer
1966-67         Donnie Moe           1967-68         Ralph Fletcher           1968-69         Joe Brown           1969-70         Jim Delany           1970-71         Steve Previs           1971-72         Bill Chambers           1972-73         Donn Johnston           1973-74         Ray Hite           1974-75         Mickey Bell           1975-76         Dave Hanners           1976-77         Woody Coley           1977-78         Ged Doughton           1978-79         Ged Doughton           1979-80         John Virgil           1980-81         Eric Kenny           1981-82         Cecil Exum		
1967-68         Ralph Fletcher           1968-69         Joe Brown           1969-70         Jim Delany           1970-71         Steve Previs           1971-72         Bill Chambers           1972-73         Donn Johnston           1973-74         Ray Hite           1974-75         Mickey Bell           1975-76         Dave Hanners           1976-77         Woody Coley           1977-78         Ged Doughton           1978-79         Ged Doughton           1978-80         John Virgil           1980-81         Eric Kenny           1981-82         Cecil Exum		
1968-69         Joe Brown           1969-70         Jim Delany           1970-71         Steve Previs           1971-72         Bill Chambers           1972-73         Donn Johnston           1973-74         Ray Hite           1974-75         Mickey Bell           1975-76         Dave Hanners           1976-77         Woody Coley           1977-78         Ged Doughton           1978-79         Ged Doughton           1978-80         John Virgil           1980-81         Eric Kenny           1981-82         Cecil Exum		
1969-70         Jim Delany           1970-71         Steve Previs           1971-72         Bill Chambers           1972-73         Donn Johnston           1973-74         Ray Hite           1974-75         Mickey Bell           1975-76         Dave Hanners           1976-77         Woody Coley           1977-78         Ged Doughton           1978-79         Ged Doughton           1978-80         John Virgil           1980-81         Eric Kenny           1981-82         Cecil Exum		
1970-71         Steve Previs           1971-72         Bill Chambers           1972-73         Donn Johnston           1973-74         Ray Hite           1974-75         Mickey Bell           1975-76         Dave Hanners           1976-77         Woody Coley           1977-78         Ged Doughton           1978-79         Ged Doughton           1978-80         John Virgil           1980-81         Eric Kenny           1981-82         Cecil Exum		
1971-72         Bill Chambers           1972-73         Donn Johnston           1973-74         Ray Hite           1974-75         Mickey Bell           1975-76         Dave Hanners           1976-77         Woody Coley           1977-78         Ged Doughton           1978-79         Ged Doughton           1978-80         John Virgil           1980-81         Eric Kenny           1981-82         Cecil Exum		
1972-73         Donn Johnston           1973-74         Ray Hite           1974-75         Mickey Bell           1975-76         Dave Hanners           1976-77         Woody Coley           1977-78         Ged Doughton           1978-79         Ged Doughton           1978-80         John Virgil           1980-81         Eric Kenny           1981-82         Cecil Exum		
1973-74         Ray Hite           1974-75         Mickey Bell           1975-76         Dave Hanners           1976-77         Woody Coley           1977-78         Ged Doughton           1978-79         Ged Doughton           1978-80         John Virgil           1980-81         Eric Kenny           1981-82         Cecil Exum		
1974-75         Mickey Bell           1975-76         Dave Hanners           1976-77         Woody Coley           1977-78         Ged Doughton           1978-79         Ged Doughton           1979-80         John Virgil           1980-81         Eric Kenny           1981-82         Cecil Exum		
1975-76         Dave Hanners           1976-77         Woody Coley           1977-78         Ged Doughton           1978-79         Ged Doughton           1979-80         John Virgil           1980-81         Eric Kenny           1981-82         Cecil Exum		
1976-77         Woody Coley           1977-78         Ged Doughton           1978-79         Ged Doughton           1979-80         John Virgil           1980-81         Eric Kenny           1981-82         Cecil Exum		
1977-78         Ged Doughton           1978-79         Ged Doughton           1979-80         John Virgil           1980-81         Eric Kenny           1981-82         Cecil Exum		
1978-79         Ged Doughton           1979-80         John Virgil           1980-81         Eric Kenny           1981-82         Cecil Exum		
1979-80         John Virgil           1980-81         Eric Kenny           1981-82         Cecil Exum		
1980-81         Eric Kenny           1981-82         Cecil Exum		
1981-82 Cecil Exum		
1982-83 Cecil Exum		
	1982-83	Cecil Exum

1983-84	Cecil Exum
1984-85	Steve Hale
1985-86	Steve Hale
1986-87	Dave Popson
1987-88	Jeff Lebo
1988-89	Steve Bucknall
1989-90	Jeff Denny
1990-91	King Rice
1991-92	George Lynch
1992-93	Derrick Phelps
1993-94	Brian Reese
1994-95	Pat Sullivan
1995-96	Webb Tyndall
1996-97	Makhtar Ndiaye
1997-98	Ademola Okulaja
1998-99	Ademola Okulaja
1999-00	Jason Capel
2000-01	Jonathan Holmes
2001-02	Will Johnson
2002-03	Will Johnson
2003-04	Jackie Manuel
2004-05	Jackie Manuel
2005-06	Dewey Burke
2006-07	Dewey Burke
2007-08	Quentin Thomas

#### **RICK SHARP AWARD**

(Award given in memory of Rick Sharp, the Emmy award-winning producer of CBS College Basketball and CBS Sports and a 1964 UNC graduate. Given to the player who contributed the most to the team in practice sessions and behind the scenes as determined by a vote of the team and

coacnes.)	
1984-85	Cliff Morris
1985-86	James Daye
1986-87	Michael Norwood
1987-88	Joe Jenkins
1988-89	David May
1989-90	Matt Wenstrom
1990-91	Scott Cherry
1991-92	Jason Burgess
1992-93	Scott Cherry, Matt Wenstrom
1993-94	Pat Sullivan
1994-95	Charlie McNairy
1995-96	David Neal
1996-97	Charlie McNairy
1997-98	Brad Frederick
1998-99	Scott Williams
1999-00	Michael Brooker
2000-01	Jim Everett
2001-02	Jonathan Holmes
2002-03	Jonathan Holmes
2003-04	Wes Miller
2004-05	Wes Miller

(Beginning in 2005-06, the Rick Sharp Award was combined with the Foy Roberson Award.)



Will Johnson (pictured with his parents on Senior Day) was a two-time winner of the Foy Roberson Award in 2001-02 and 2002-03.

## CAROLINABASKETBALLRECORDS

### **11 NATIONAL PLAYERS OF THE YEAR**

By Player Jack Cobb: 1926 (Helms Foundation)

George Glamack: 1940 (Helms Foundation), 1941 (Helms Founda-

tion)

Lennie Rosenbluth: 1957 (Helms Foundation) Phil Ford: 1978 (USBWA, NABC, The Sporting News, John

Wooden Award)

James Worthy: 1982 (Helms Foundation)

Michael Jordan: 1983 (The Sporting News), 1984 (The Sporting News, Associated Press, United Press International, USBWA, NABC, Basketball Weekly, John Wooden Award, Naismith Award, Rupp Trophy)

Kenny Smith: 1987 (Basketball Times)

Jerry Stackhouse: 1995 (Sports Illustrated)

Antawn Jamison: 1998 (Associated Press, John Wooden Award, Naismith Award, NABC, USBWA, The Sporting News, CBS/Chevrolet, Basketball America, Basketball Times, Basketball News, Rupp Trophy)

## Sean May: 2005 (Sports Illustrated)

Tyler Hansbrough: 2008 (Associated Press, USBWA, NABC, John Wooden Award, Naismith Award, Sports Illustrated, The Sporting News, ESPN.com, Rupp Trophy, CBS/Chevrolet, Basketball Times)

#### By Award

Associated Press: Jordan (1984), Jamison (1998), Hansbrough (2008)

Wooden: Ford (1978), Jordan (1984), Jamison (1998), Hansbrough (2008)

Naismith: Jordan (1984), Jamison (1998), Hansbrough (2008) NABC: Ford (1978), Jordan (1984), Jamison (1998), Hansbrough (2008)

(2008) (2008) (1978), Jordan (1984), Jamison (1998), Hansbrough (2008)

Helms Foundation: Cobb (1926), Glamack (1940, 1941), Rosenbluth (1957), Worthy (1982)

Rupp Trophy: Jordan (1984), Jamison (1998), Hansbrough (2008) The Sporting News: Ford (1978), Jordan (1983, 1984), Jamison (1998), Hansbrough (2008)

(2008) (2005), Hansbrough (2005), Hansbrough (2008)

Basketball Times: Smith (1987), Jamison (1998), Hansbrough (2008)

ESPN.com: Hansbrough (2008)

CBS/Chevrolet: Jamison (1998), Hansbrough (2008) UPI: Jordan (1984)

Basketball Weekly: Jordan (1984)

Basketball America: Jamison (1998) Basketball News: Jamison (1998)

NAISMITH MEMORIAL BASKETBALL HALL OF FAME MEMBERS

#### ALL-AMERICAS

(All first-team selections unless otherwise noted) Cartwright Carmichael: 1923, 1924 Jack Cobb: 1924, 1925, 1926 George Glamack: 1940, 1941 Jim Jordan: Helms Foundation, 1945 (2nd Team) John "Hook" Dillon: The Sporting News, 1946; Maxwell, 1946; Converse, 1946

Lennie Rosenbluth: Associated Press, 1956 (2nd Team), 1957; United Press International, 1956 (2nd Team), 1957; Helms Foundation, 1956, 1957; NEA, 1956 (3rd Team), 1957; Colliers, 1956 (3rd Team), 1957; Converse, 1956 (2nd Team), 1957; USBWA, 1957

Tommy Kearns: Converse, 1957 (2nd Team); Associated Press, 1958 (3rd Team)

Pete Brennan: Associated Press, 1958; The Sporting News, 1958; USBWA, 1958; Converse, 1958; United



Phil Ford (center) won the Wooden Award and was the consensus National Player of the Year as a senior in 1978.

Press International, 1958 (2nd Team), Helms Foundation, 1958 (2nd Team) Lee Shaffer: American Weekly, 1959 (3rd Team); USBWA, 1960

(ard ream), Costrint, 1983
(3rd Team); Coaches, 1960
(3rd Team); Coaches, 1960 (3rd Team), 1961 (2nd Team); The Sporting News, 1961 (2nd Team); NEA, 1961 (2nd Team); United Press International, 1961 (3rd Team); Converse, 1961 (2nd Team)
Doug Moe: The Sporting News, 1959
(2nd Team); USBWA, 1961, The Sporting News, 1961 (2nd Team)
Billy Cunningham: USBWA, 1964, 1965; Helms Foundation, 1965; The Sporting News, 1965 (2nd Team)
Bob Lewis: Helms Foundation, 1966, 1967; Associated Press, 1966 (2nd Team)

Larry Miller: USBWA, 1967, 1968; Helms Foundation, 1967, 1968; Converse, 1967, 1968; As-

sociated Press, 1968, Associated Press, 1968; United Press International, 1968; Coaches,

1968 Charles Scott: USBWA, 1969, 1970; Coaches, 1969, 1970; Helms Foundation, 1969, 1970; Converse, 1969, 1970; Basketball Weekly, 1969, 1970; NBA Coaches, 1970; Associated Press, 1970 (2nd Team); United Press International, 1970 (2nd Team); NEA, 1970 Bill Chamberlain: NBA Coaches, 1972 (2nd Team)

Robert McAdoo: NBA Coaches, 1972; Helms Foundation, 1972; NEA, 1972; The Sporting News, 1972; Associated Press, 1972 (2nd Team) Dennis Wuycik: Helms Foundation, 1972; Basketball Weekly, 1972 Bobby Jones: USBWA, 1974; Coaches, 1974 (2nd Team); Associated Press, 1974 (2nd Team); United Press International, 1974 (2nd Team) Mitch Kupchak: Citizen Savings (Helms Foundation), 1975, 1976; USBWA, 1976; Coaches, 1976; Converse, 1976; Associated Press, 1976 (2nd Team); United Press International, 1976 (2nd Team); Basketball Weekly, 1976 (3rd Team)

Phil Ford: Basketball Weekly, 1976, 1977, 1978; Coaches, 1976, 1977,

1978; Associated Press, 1976 (2nd Team), 1977, 1978; United Press International, 1976 (2nd Team), 1977 (2nd Team), 1978; Citizen Savings (Helms Foundation), 1976, 1977, 1978; Sporting News, 1976, 1977 (2nd Team), 1978; USBWA, 1977, 1978 **Tommy LaGarde:** The Sporting News, 1977 (2nd Team)

Mike O'Koren: Citizen Savings (Helms Foundation), 1978, 1979, 1980; Converse, 1978, 1979, 1980; Basketball Weekly, 1978 (2nd Team), 1979, 1980 (2nd Team); USBWA, 1979, 1980; The Sporting News, 1979, 1980; Coaches, 1979 (2nd Team), 1980 (2nd Team); United Press International, 1979 (2nd Team), 1980 (3rd Team)

Al Wood: Converse, 1980, 1981; USBWA, 1981; Citizen Savings (Helms Foundation), 1981; Associated Press, 1981 (2nd Team); NABC, 1981 (2nd Team) James Worthy: USBWA, 1981, 1982; United Press International, 1982; NABC, 1982; The Sporting News, 1982; Basketball Weekly, 1982; Naismith, 1982; NBA Coaches, 1982; Converse, 1982; First Interstate Bank

Jeffrey Camarat

CAROLINA HONOR ROLI



Tyler Hansbrough was the consensus National Player of the Year in 2008.

# RECORDSCAROLINABASKETBALL

(Helms Foundation), 1982; Associated Press, 1982 (2nd Team)

S

AROLINA HONOR ROLL

Sam Perkins: USBWA, 1982, 1983, 1984; Converse, 1982, 1983, 1984; First Interstate Bank (Helms Foundation), 1982, 1983, 1984; United Press International, 1982 (2nd Team), 1983, 1984; Naismith, 1982 (2nd Team), 1983, 1984; The Sporting News, 1982 (2nd Team), 1983 (2nd Team), 1984; Basketball Weekly, 1982 (2nd Team), 1983 (2nd Team), 1984; NABC, 1982 (2nd Team), 1983 (2nd Team), 1984; NABC, 1982 (2nd Team), 1983 (2nd Team), 1984; Associated Press, 1983 (3rd Team), 1984; Basketball Times, 1983 (3rd Team), 1984; NBA Coaches, 1984

Michael Jordan: Associated Press, 1983, 1984; United Press International, 1983, 1984; The Sporting News, 1983, 1984; USBWA, 1983, 1984; NABC, 1983, 1984; Naismith, 1983, 1984; NBA Coaches, 1983, 1984; Basketball Weekly, 1983, 1984; ESPN, 1983, 1984; ABAUSA, 1983, 1984; Basketball Times, 1983, 1984; First Interstate Bank (Helms Foundation), 1983, 1984; Converse, 1983, 1984

Brad Daugherty: USBWA, 1986; Basketball Weekly, 1986; Associated Press, 1986 (2nd Team); United Press International, 1986 (2nd Team); NABC, 1986 (2nd Team); The Sporting News, 1986 (2nd Team) Kenny Smith: Associated Press, 1987; United Press International, 1987; USBWA, 1987; NABC, 1987; Basketball Times, 1987; Basketball Weekly, 1987; The Sporting News, 1987; Naismith Board, 1987; First Interstate Bank (Helms Foundation), 1987; Converse, 1987

J.R. Reid: Associated Press, 1988; Basketball Weekly, 1988; USBWA, 1988; United Press International, 1988 (2nd Team); The Sporting News, 1988 (2nd Team); Basketball Times, 1988, 1989 (3rd Team); NABC, 1988, 1989 (3rd Team)

Rick Fox: Sporting News, 1991 (3rd Team)

Eric Montross: Naismith, 1994; Classic Games John R. Wooden All–America Team, 1993, 1994; Associated Press, 1993 (2nd Team), 1994 (2nd Team); NABC, 1993 (2nd Team), 1994; The Sporting News, 1993 (2nd Team), 1994; (2nd Team); Basketball Weekly, 1993 (2nd Team), 1994; United Press International, 1993 (3rd Team); Basketball Times, 1993 (3rd Team), 1994; USBWA, 1994 (Honorable Mention)

George Lynch: United Press International, 1993 (Honorable Mention)

**Derrick Phelps:** Associated Press, 1994 (Honorable Mention)

Jerry Stackhouse: Associated Press, 1995; United Press International, 1995; USBWA, 1995; NABC, 1995; John Wooden Team, 1995; The Sporting News, 1995 (2nd Team); Basketball Times, 1995 (2nd Team) Rasheed Wallace: The Sporting News, 1995; Basketball Times, 1995; John Wooden Team, 1995; Associated Press, 1995 (2nd Team); United Press International, 1995 (2nd Team); USBWA, 1995 (2nd Team); NABC, 1995 (2nd Team)

Antawn Jamison: Basketball Weekly, 1996 (Honorable Mention); John Wooden Team, 1997; Associated Press, 1997 (2nd Team); NABC, 1997 (2nd Team); The Sporting News, 1997 (2nd Team); Basketball Weekly, 1997 (2nd Team); Basketball Times, 1997 (3rd Team); Associated Press, 1998; NABC, 1998; USBWA, 1998; John Wooden Team, 1998; The Sporting News, 1998; Basketball Times, 1998; Basketball Weekly, 1998; Basketball America, 1998; Basketball News, 1998\_

Vince Carter: John Wooden Team, 1998; Associated Press, 1998 (2nd Team); The Sporting News, 1998 (2nd Team); Basketball Times, 1998 (2nd Team); Basketball Weekly, 1998 (3rd Team); Basketball News, 1998 (2nd Team); USBWA, 1998 (2nd Team) Shammond Williams: Basketball News, 1998 (3rd Team); Associated Press, 1998 (Honorable Mention); The Sporting News, 1998 (Honorable Mention); Basketball Weekly, 1998 (Honorable Mention) Ed Cota: Basketball Weekly, 1998 (Honorable Mention); USBWA, 1999 (Honorable Mention); Basketball Times, 1999 (Honorable Mention); The Sporting News (Honorable Mention), 2000 Ademola Okulaja: USBWA, 1999 (Honorable Mention) Brendan Haywood: The Sporting News, 2001 (2nd Team); NABC (3rd Team)

Joseph Forte: Associated Press, 2001; NABC, 2001; USBWA, 2001; The Sporting News, 2001; Basketball Times, 2001; CBS Sportsline, 2001; ESPN, 2001 Sean May: Associated Press, 2004 (Honorable Mention); ESPN, 2004 (3rd Team); John Wooden Team, 2005; ESPN, 2005; Rupp, 2005; Associated Press, 2005 (2nd Team); Sports Illustrated, 2005 (2nd Team); USBWA, 2005 (2nd Team); The Sporting News (2nd Team); Basketball Times (2nd Team)

Rashad McCants: Associated Press, 2004 (3rd Team); Basketball Times, 2004 (2nd Team); CBS, 2004 (2nd Team); Sports Illustrated, 2004 (2nd Team); NABC, 2005 (3rd Team)

Raymond Felton: Associated Press, 2005 (3rd Team) Tyler Hansbrough: The Sporting News, 2006, 2007, 2008; USBWA, 2007, 2008; Rupp Award, 2006, 2007, 2008; Associated Press, 2006 (3rd), 2007 (2nd), 2008; NABC 2006 (3rd), 2007, 2008; Basketball Times 2006 (3rd), 2007 (2nd), 2008; John Wooden Team, 2007, 2008; Sports Illustrated, 2007 (2nd), 2008

Wayne Ellington: Associated Press, 2008 (Honorable Mention)

Ty Lawson: Associated Press, 2008 (Honorable Mention)

#### **FRESHMAN ALL-AMERICAS**

Phil Ford: Basketball Weekly, 1975 Michael Jordan: Basketball Weekly, 1982; NBC, 1982

Brad Daugherty: Basketball Weekly, 1983 (2nd Team) J.R. Reid: Basketball Times, 1987; Basketball Weekly, 1987

Jerry Stackhouse: Basketball Weekly, 1994; Basketball Times, 1994

Rasheed Wallace: Basketball Weekly, 1994 (4th Team)

Antawn Jamison: Basketball Weekly, 1996 (2nd Team); Basketball Times, 1996 (2nd Team)

Ed Cota: Basketball Weekly, 1997; Basketball Times, 1997 (2nd Team) Krie Lang: College Hoops Insider, 1999

Kris Lang: College Hoops Insider, 1999 Joseph Forte: The Sporting News, 2000; Basketball Times, 2000 (2nd Team)

Marvin Williams: Basketball Times, 2005; The Sporting News, 2005

Tyler Hansbrough: The Sporting News, 2006; Basketball Times, 2006

Brandan Wright: The Sporting News, 2007; Basketball Times, 2007

#### NATIONAL COACHES OF THE YEAR

Frank McGuire: United Press International, 1957 Dean Smith: National Association of Basketball Coaches, 1977; U.S. Basketball Writers Association, Basketball Weekly, 1979; Medalist, 1982; Naismith, 1993

Bill Guthridge: National Association of Basketball Coaches, Naismith Award, The Sporting News, CBS/ Chevrolet, 1998

Matt Doherty: Associated Press, 2001 Roy Williams: Associated Press, USBWA, Rupp Award, SportsIllustrated.com, 2006

#### U.S. BASKETBALL WRITERS ASSOCIATION DISTRICT COACH OF THE YEAR

Dean Smith: 1993 Matt Doherty: 2001 Roy Williams: 2006

JOE LAPCHICK TROPHY

(Top senior college basketball player) Sam Perkins: 1984

BOB COUSY AWARD (Top college point guard) Raymond Felton: 2005



Dean Smith was named National Coach of the Year four times.

#### MOST VALUABLE PLAYERS OF REGULAR-SEASON TOURNAMENTS

Pete Brennan: Dixie Classic, 1957 Doug Moe: Dixie Classic, 1960 Bob Lewis: Tampa Invitational, 1966 (Co-Winner) Larry Miller: Tampa Invitational, 1966 (Co-Winner); Far West Classic, 1967 Al Wood: Kodak Classic, 1978 Jimmy Black: Cable Car Classic, 1981 Michael Jordan: Greece Invitational, 1983 Sam Perkins: Stanford Invitational, 1983; ECAC Holiday Festival, 1983 Brad Daugherty: Great Alaska Shootout, 1985 Jeff Lebo: Central Fidelity Holiday Classic, 1987 Rick Fox: Diet Pepsi Tournament of Champions, 1988; Red Lobster Classic, 1990 George Lynch: Diet Pepsi Tournament of Champions, 1992 Eric Montross: Diet Pepsi Tournament of Champions, 1993 Jerry Stackhouse: Diet Pepsi Tournament of Champions, 1994 Jeff McInnis: Diet Pepsi Tournament of Champions, 1995 Antawn Jamison: Harris Teeter Pepsi Challenge, 1996; Carrs Great Alaska Shootout, 1997; Harris Teeter Pepsi Challenge, 1997 Ed Cota: Chase Preseason NIT, 1998 Jason Capel: Food Lion MVP Classic, 1998; Orange Bowl Classic, 1999 Joseph Forte: Maui Classic, 1999; NABC Classic, 2000; Hardee's Tournament of Champions, 2000 Kris Lang: Food Lion MVP Classic, 1999 Rashad McCants: Preseason NIT, 2002 Raymond Felton: Maui Invitational, 2004 Tyler Hansbrough: Las Vegas Invitational, 2007 **MOST VALUABLE PLAYERS OF POSTSEASON TOURNAMENTS** 

Lennie Rosenbluth: NCAA East Regional, 1957 Bob Lewis: NCAA East Regional, 1967 Rusty Clark: NCAA East Regional, 1968 Charles Scott: NCAA East Regional, 1969 Bill Chamberlain: NIT, 1971 Dennis Wuycik: NCAA East Regional, 1972 John Kuester: NCAA East Regional, 1977 Al Wood: NCAA West Regional, 1981 James Worthy: NCAA East Regional, 1982; NCAA


## BALLRECORDS

Final Four, 1982
Brad Daugherty: NCAA Southeast Regional, 1985
George Lynch: NCAA East Regional, 1993
Donald Williams: NCAA Final Four, 1993
Jerry Stackhouse: NCAA Southeast Regional, 1995
Shammond Williams: NCAA East Regional, 1997
Antawn Jamison: NCAA East Regional, 1998
Joseph Forte: NCAA South Regional, 2000
Sean May: NCAA East Regional, 2005; NCAA Final
Four, 2005
Tyler Hansbrough: NCAA East Regional, 2008
ALL_SOUTHERN CONFERENCE TEAMS

Cartwright Carmichael: 1922, 1923, 1924
Monk McDonald: 1922, 1924
Jack Cobb: 1924, 1925, 1926
Bill Dodderer: 1924, 1925, 1926
Artie Newcombe: 1926
Tom Alexander: 1932
Virgil Weathers: 1932
Jim McCachren: 1934, 1935, 1936
Stewart "Snooks" Aitken: 1935
Ivan "Jack" Glace: 1935
Earl Ruth: 1937
Paul Severin: 1940
George Glamack: 1940, 1941
Bob Rose: 1941, 1942
Boyce Box: 1944
Bernie Mock: 1944
Manny Alvarez: 1945
Jim Jordan: 1945
John "Hook" Dillon: 1946
Jim White: 1947
Bob Paxton: 1947, 1948
Coy Carson: 1949
Hugo Kappler: 1949

#### **ALL-SOUTHERN CONFERENCE** TOURNAMENT TEAMS

(All first-team selections unless otherwise noted)
Cartwright Carmichael: 1924
Monk McDonald: 1924
Jack Cobb: 1925, 1926
Bunn Hackney: 1926, 1927 (2nd Team)
Artie Newcombe: 1926
Bill Dodderer: 1926 (2nd Team)
John Purser: 1927 (2nd Team)
Tom Alexander: 1932
Virgil Weathers: 1932, 1933 (2nd Team), 1934
Wilmer Hines: 1932 (2nd Team), 1933 (2nd Team)



Ty Lawson was named all-district by the NABC in 2008.

Stewart "Snooks" Aitken: 1934, 1935
Ivan "Jack" Glace: 1934, 1935
Jim McCachren: 1934, 1935, 1936
Melvin Nelson: 1935 (2nd Team)
Andy Bershak: 1936 (2nd Team), 1937 (2nd Team)
Earl Ruth: 1936 (2nd Team), 1937, 1938 (2nd Team)
Ramsay Potts: 1937 (2nd Team)
George Glamack: 1940, 1941 (2nd Team)
Jimmy Howard: 1940 (2nd Team)
Bob Rose: 1941
Bernie Mock: 1944
Boyce Box: 1944
John Dewell: 1944 (2nd Team)
Jack Fitch: 1944 (2nd Team)
Manny Alvarez: 1945
Jim Jordan: 1945, 1946 (2nd Team)
John Dillon: 1945 (2nd Team), 1946 (2nd Team)
Bob Paxton: 1945 (2nd Team), 1947, 1948
Horace "Bones" McKinney: 1946 (2nd Team)
Jim White: 1947
Jim Hamilton: 1947 (2nd Team)

#### **U.S. BASKETBALL WRITERS ASSOCIATION** (USBWA) ALL-DISTRICT TEAMS

(USBWA) ALL-DISTRICT TEAMS
Lennie Rosenbluth: 1956, 1957 Pete Brennan: 1958
Lee Shaffer: 1960
York Larese: 1961
Doug Moe: 1961
Billy Cunningham: 1963, 1964, 1965
Bob Lewis: 1966
Larry Miller: 1967, 1968
Charles Scott: 1969, 1970
Dennis Wuycik: 1971, 1972
Robert McAdoo: 1972
George Karl: 1973
Bobby Jones: 1974
Mitch Kupchak: 1976
Phil Ford: 1976, 1977, 1978
Mike O'Koren: 1979. 1980
Al Wood: 1979, 1981
James Worthy: 1981, 1982
Sam Perkins: 1982, 1983, 1984
Michael Jordan: 1983, 1984
Brad Daugherty: 1985, 1986
Kenny Smith: 1985, 1986, 1987
Steve Hale: 1986
Joe Wolf: 1987
J.R. Reid: 1987, 1988, 1989
Jeff Lebo: 1988
Rick Fox: 1990, 1991
Hubert Davis: 1992
George Lynch: 1993
Eric Montross: 1993, 1994
Derrick Phelps: 1994
Jerry Stackhouse: 1995
Rasheed Wallace: 1995
Antawn Jamison: 1996, 1997, 1998
Jeff McInnis: 1996
Vince Carter: 1998
Ed Cota: 1998, 1999, 2000 (2nd Team)
Ademola Okulaja: 1999
Brendan Haywood: 2001
Joseph Forte: 2001
Sean May: 2004 (2nd Team), 2005
Rashad McCants: 2004, 2005
Raymond Felton: 2005
David Noel: 2006
Tyler Hansbrough: 2006, 2007, 2008
Wayne Ellington: 2008
NATIONAL ASSOCIATION OF BASKETBALL

#### NATIONAL ASSOCIATION OF BASKETBALL **COACHES (NABC) ALL-DISTRICT TEAMS**

(All first-team selections unless otherwise noted) Al Wood: 1981 James Worthy: 1981 (2nd Team), 1982 Sam Perkins: 1982, 1983, 1984 Michael Jordan: 1983, 1984 Eric Montross: 1993, 1994 George Lynch: 1993

Derrick Phelps: 1994 (2nd Team)

Rasheed Wallace: 1995
Jeff McInnis: 1996
Dante Calabria: 1996 (2nd Team)
Antawn Jamison: 1996 (2nd Team), 1997, 1998
Vince Carter: 1998
Shammond Williams: 1998 (2nd Team)
Brendan Haywood: 2001
Joseph Forte: 2001
Rashad McCants: 2003 (2nd Team); 2004 (2nd
Team), 2005
Raymond Felton: 2004, 2005
Sean May: 2004 (2nd Team), 2005 (2nd Team)
Tyler Hansbrough: 2006, 2007, 2008
Brandan Wright: 2007
Ty Lawson: 2008

CAROLINA HONOR ROLI

Jerry Stackhouse: 1995

#### **REGULAR-SEASON** ALL-TOURNAMENT TEAMS

(All first-team selections unless otherwise noted) Lennie Rosenbluth: Dixie Classic, 1954, 1955, 1956 Pete Brennan: Dixie Classic, 1956, 1957; Kentucky Invitational, 1957 Dick Kepley: Blue Grass Festival, 1958 Lee Shaffer: Dixie Classic, 1958, 1959; Kentucky Invitational, 1959 York Larese: Kentucky Invitational, 1959; Dixie Classic, 1959, 1960 Doug Moe: Dixie Classic, 1960 Bob Lewis: Tampa Invitational, 1966 Larry Miller: Tampa Invitational, 1966; Far West Classic. 1967 Charles Scott: Far West Classic, 1967; ECAC Holiday Festival, 1968; Carolina Classic, 1969 Bill Bunting: ECAC Holiday Festival, 1968 Bill Chamberlain: Carolina Classic, 1969; Big Four Tournament, 1970 Dennis Wuycik: Big Four Tournament, 1971; Sugar Bowl Tournament, 1971 Robert McAdoo: Big Four Tournament, 1971; Sugar Bowl Tournament, 1971 George Karl: Big Four Tournament, 1971; Rainbow Classic, 1972 Bobby Jones: Big Four Tournament, 1972; Rainbow Classic, 1972 Ed Stahl: Big Four Tournament, 1972 Mitch Kupchak: International Christmas Tournament, 1972 Phil Ford: International Christmas Tournament, 1974; Big Four Tournament, January 1976, November 1976 (2nd Team), 1977; Far West Classic, 1976; Rainbow Classic, 1977 Tommy LaGarde: Big Four Tournament, January 1976, November 1976 (2nd Team); Far West Classic, 1976 Walter Davis: Big Four Tournament, November 1976 (2nd Team); Far West Classic, 1976 Mike O'Koren: Big Four Tournament, November 1976 (2nd Team), 1977, 1978, 1979; Rainbow Classic, 1977; Kodak Classic, 1978 Dudley Bradley: Kodak Classic, 1978 Al Wood: Big Four Tournament, 1978, 1979; Kodak Classic, 1978; Great Alaska Shootout, 1980 James Worthy: Great Alaska Shootout, 1980; Big Four Tournament, 1980; Cable Car Classic, 1981 Sam Perkins: Great Alaska Shootout, 1980; Big Four Tournament, 1980 (2nd Team); Rainbow Classic, 1982; Greece Invitational, 1983; Stanford Invitational, 1983; ECAC Holiday Festival, 1983 Jimmy Black: Cable Car Classic, 1981 Michael Jordan: Rainbow Classic, 1982; Greece Invitational, 1983 Buzz Peterson: Greece Invitational, 1983; Stanford Invitational, 1983 Matt Doherty: Stanford Invitational, 1983; ECAC Holiday Festival, 1983 Brad Daugherty: ECAC Holiday Festival, 1983; Great Alaska Shootout, 1985; Orange Bowl Classic, 1985 Kenny Smith: Great Alaska Shootout, 1985; Dallas


Morning News Classic, 1986

Jeff Lebo: Orange Bowl Classic, 1985; Central Fidelity


## RECORDS 1982 982; NCAA East

	and the second se
Holiday Classic, 1987	Jimmy Black: NCAA East Regional, 1982
Joe Wolf: Dallas Morning News Classic, 1986	Michael Jordan: NCAA Final Four, 1982; NCAA East
Scott Williams: Central Fidelity Holiday Classic, 1987;	Regional, 1983
Diet Pepsi Tournament of Champions, 1988	Brad Daugherty: NCAA Southeast Sub-Regional,
Rick Fox: Diet Pepsi Tournament of Champions, 1988;	1985; NCAA Southeast Regional, 1985; NCAA West
Maui Classic, 1989; Mile High Classic, 1989; Red Lob-	Regional, 1986
ster Classic, 1990	Kenny Smith: NCAA Southeast Sub-Regional, 1985;
George Lynch: Diet Pepsi Tournament of Champions,	NCAA Southeast Regional, 1985
1990 & 1992; Red Lobster Classic, 1990; Kraft Rain-	J.R. Reid: NCAA East Regional, 1987; NCAA West
bow Classic, 1992	Regional, 1988; NCAA Southeast Regional, 1989
Pete Chilcutt: Red Lobster Classic, 1990	Rick Fox: NCAA East Regional, 1991
Eric Montross: Diet Pepsi Tournament of Champions,	Hubert Davis: NCAA East Regional, 1991
1991, 1992; Kraft Rainbow Classic, 1992	Eric Montross: NCAA Southeast Regional, 1992;
Donald Williams: Diet Pepsi Tournament of Champions,	NCAA East Regional, 1993; NCAA Final Four, 1993
1992, 1993; Preseason NIT, 1993	George Lynch: NCAA East Regional, 1993; NCAA
Jerry Stackhouse: Diet Pepsi Tournament of Champions,	Final Four, 1993
1994	Donald Williams: NCAA East Regional, 1993; NCAA
Rasheed Wallace: Diet Pepsi Tournament of Champions,	Final Four, 1993; NCAA Southeast Regional, 1995
1994	Jerry Stackhouse: NCAA Southeast Regional, 1995
Jeff McInnis: Diet Pepsi Tournament of Champions,	Rasheed Wallace: NCAA Southeast Regional, 1995
1994, 1995; Maui Classic, 1995	Shammond Williams: NCAA East Regional, 1997;
Dante Calabria: Diet Pepsi Tournament of Champions,	NCAA East Regional, 1998
1995	Antawn Jamison: NCAA East Regional, 1997; NCAA
Antawn Jamison: Diet Pepsi Tournament of Champi-	East Regional, 1998
ons, 1995; Harris Teeter Pepsi Challenge, 1996; Carrs	Vince Carter: NCAA East Regional, 1997; NCAA East
Great Alaska Shootout, 1997	Regional, 1998
Serge Zwikker: Harris Teeter Pepsi Challenge, 1996	Ed Cota: NCAA East Regional, 1997; NCAA East Re-
Vince Carter: Carrs Great Alaska Shootout, 1997	
	gional, 1998; NCAA South Regional, 2000
Ed Cota: Carrs Great Alaska Shootout, 1997; Chase	Jason Capel: NCAA South Regional, 2000
Preseason NIT, 1998; Harris Teeter Pepsi Challenge,	Joseph Forte: NCAA South Regional, 2000
1998; Maui Invitational, 1999; Food Lion MVP Classic,	Sean May: NCAA East Regional, 2005; NCAA Final
1999	Four, 2005
Brendan Haywood: Chase Preseason NIT, 1998;	Rashad McCants: NCAA East Regional, 2005; NCAA
Maui Invitational, 1999; NABC Classic, 2000	Final Four, 2005
Jason Capel: Harris Teeter Pepsi Challenge, 1998;	Raymond Felton: NCAA Final Four, 2005
Food Lion MVP Classic, 1999	Tyler Hansbrough: NCAA East Regional, 2007, 2008
Kris Lang: Food Lion MVP Classic, 1999; Hardee's	Brandan Wright: NCAA East Regional, 2007
Tournament of Champions, 2000	Wayne Ellington: NCAA East Regional, 2008
Joseph Forte: Maui Invitational, 1999; NABC Classic,	Ty Lawson: NCAA East Regional, 2008
2000; Hardee's Tournament of Champions, 2000	
Raymond Felton: Preseason NIT, 2002; Maui Invita-	COLLEGE SPORTS INFORMATION
tional, 2004	DIRECTORS OF AMERICA (CoSIDA)
Jackie Manuel: Preseason NIT, 2002	ACADEMIC ALL-AMERICA TEAMS
Rashad McCants: Preseason NIT, 2002; Maui Invita-	(All first-team selections unless otherwise noted)
	(All III'st-learn' selections unless otherwise noted)
tional, 2004	
	Billy Cunningham: 1965
Tyler Hansbrough: Preseason NIT, 2006, Las Vegas	Billy Cunningham: 1965 Charles Scott: 1970
Tyler Hansbrough: Preseason NIT, 2006, Las Vegas Invitational, 2007	Charles Scott: 1970 Steve Previs: 1972
Tyler Hansbrough: Preseason NIT, 2006, Las Vegas           Invitational, 2007           Brandan Wright: Preseason NIT, 2006	Charles Scott: 1970 Steve Previs: 1972 Dennis Wuycik: 1972
Tyler Hansbrough: Preseason NIT, 2006, Las Vegas         Invitational, 2007         Brandan Wright: Preseason NIT, 2006         Wayne Ellington: Las Vegas Invitational, 2007	Charles Scott: 1970 Steve Previs: 1972 Dennis Wuycik: 1972 Kim Huband: 1972 (3rd Team)
Tyler Hansbrough: Preseason NIT, 2006, Las Vegas           Invitational, 2007           Brandan Wright: Preseason NIT, 2006	Charles Scott: 1970 Steve Previs: 1972 Dennis Wuycik: 1972 Kim Huband: 1972 (3rd Team) Brad Hoffman: 1975
Tyler Hansbrough: Preseason NIT, 2006, Las Vegas Invitational, 2007 Brandan Wright: Preseason NIT, 2006 Wayne Ellington: Las Vegas Invitational, 2007 Danny Green: Las Vegas Invitational, 2007	Charles Scott: 1970           Steve Previs: 1972           Dennis Wuycik: 1972           Kim Huband: 1972 (3rd Team)           Brad Hoffman: 1975           Ed Stahl: 1975
Tyler Hansbrough: Preseason NIT, 2006, Las Vegas         Invitational, 2007         Brandan Wright: Preseason NIT, 2006         Wayne Ellington: Las Vegas Invitational, 2007	Charles Scott: 1970           Steve Previs: 1972           Dennis Wuycik: 1972           Kim Huband: 1972 (3rd Team)           Brad Hoffman: 1975           Ed Stahl: 1975           Tommy LaGarde: 1975, 1976
Tyler Hansbrough: Preseason NIT, 2006, Las Vegas Invitational, 2007 Brandan Wright: Preseason NIT, 2006 Wayne Ellington: Las Vegas Invitational, 2007 Danny Green: Las Vegas Invitational, 2007	Charles Scott: 1970           Steve Previs: 1972           Dennis Wuycik: 1972           Kim Huband: 1972 (3rd Team)           Brad Hoffman: 1975           Ed Stahl: 1975           Tommy LaGarde: 1975, 1976
Tyler Hansbrough: Preseason NIT, 2006, Las Vegas Invitational, 2007 Brandan Wright: Preseason NIT, 2006 Wayne Ellington: Las Vegas Invitational, 2007 Danny Green: Las Vegas Invitational, 2007 POSTSEASON ALL-TOURNAMENT TEAMS (All first-team selections unless otherwise noted)	Charles Scott: 1970           Steve Previs: 1972           Dennis Wuycik: 1972           Kim Huband: 1972 (3rd Team)           Brad Hoffman: 1975           Ed Stahl: 1975           Tommy LaGarde: 1975, 1976           Bruce Buckley: 1976 (2nd Team)
Tyler Hansbrough: Preseason NIT, 2006, Las Vegas Invitational, 2007 Brandan Wright: Preseason NIT, 2006 Wayne Ellington: Las Vegas Invitational, 2007 Danny Green: Las Vegas Invitational, 2007 POSTSEASON ALL-TOURNAMENT TEAMS (All first-team selections unless otherwise noted) Lennie Rosenbluth: NCAA Final Four, 1957	Charles Scott: 1970           Steve Previs: 1972           Dennis Wuycik: 1972           Kim Huband: 1972 (3rd Team)           Brad Hoffman: 1975           Ed Stahl: 1975           Tommy LaGarde: 1975, 1976           Bruce Buckley: 1976 (2nd Team)           Steve Hale: 1986
Tyler Hansbrough: Preseason NIT, 2006, Las Vegas Invitational, 2007 Brandan Wright: Preseason NIT, 2006 Wayne Ellington: Las Vegas Invitational, 2007 Danny Green: Las Vegas Invitational, 2007 POSTSEASON ALL-TOURNAMENT TEAMS (All first-team selections unless otherwise noted) Lennie Rosenbluth: NCAA Final Four, 1957 Pete Brennan: NCAA Final Four, 1957	Charles Scott: 1970           Steve Previs: 1972           Dennis Wuycik: 1972           Kim Huband: 1972 (3rd Team)           Brad Hoffman: 1975           Ed Stahl: 1975           Tommy LaGarde: 1975, 1976           Bruce Buckley: 1976 (2nd Team)           Steve Hale: 1986           Henrik Rodl: 1993 (3rd Team)
Tyler Hansbrough: Preseason NIT, 2006, Las Vegas Invitational, 2007 Brandan Wright: Preseason NIT, 2006 Wayne Ellington: Las Vegas Invitational, 2007 Danny Green: Las Vegas Invitational, 2007 POSTSEASON ALL-TOURNAMENT TEAMS (All first-team selections unless otherwise noted) Lennie Rosenbluth: NCAA Final Four, 1957 Pete Brennan: NCAA Final Four, 1957 Bob Lewis: NCAA East Regional, 1967	Charles Scott: 1970           Steve Previs: 1972           Dennis Wuycik: 1972           Kim Huband: 1972 (3rd Team)           Brad Hoffman: 1975           Ed Stahl: 1975           Tommy LaGarde: 1975, 1976           Bruce Buckley: 1976 (2nd Team)           Steve Hale: 1986
Tyler Hansbrough: Preseason NIT, 2006, Las Vegas Invitational, 2007 Brandan Wright: Preseason NIT, 2006 Wayne Ellington: Las Vegas Invitational, 2007 Danny Green: Las Vegas Invitational, 2007 POSTSEASON ALL-TOURNAMENT TEAMS (All first-team selections unless otherwise noted) Lennie Rosenbluth: NCAA Final Four, 1957 Pete Brennan: NCAA Final Four, 1957 Bob Lewis: NCAA East Regional, 1967 Rusty Clark: NCAA East Regional, 1967, 1968; NCAA	Charles Scott: 1970           Steve Previs: 1972           Dennis Wuycik: 1972           Kim Huband: 1972 (3rd Team)           Brad Hoffman: 1975           Ed Stahl: 1975           Tommy LaGarde: 1975, 1976           Bruce Buckley: 1976 (2nd Team)           Steve Hale: 1986           Henrik Rodl: 1993 (3rd Team)           Eric Montross: 1994
Tyler Hansbrough: Preseason NIT, 2006, Las Vegas Invitational, 2007 Brandan Wright: Preseason NIT, 2006 Wayne Ellington: Las Vegas Invitational, 2007 Danny Green: Las Vegas Invitational, 2007 POSTSEASON ALL-TOURNAMENT TEAMS (All first-team selections unless otherwise noted) Lennie Rosenbluth: NCAA Final Four, 1957 Pete Brennan: NCAA Final Four, 1957 Bob Lewis: NCAA East Regional, 1967 Rusty Clark: NCAA East Regional, 1967, 1968; NCAA Final Four, 1967 (2nd Team)	Charles Scott: 1970           Steve Previs: 1972           Dennis Wuycik: 1972           Kim Huband: 1972 (3rd Team)           Brad Hoffman: 1975           Ed Stahl: 1975           Tommy LaGarde: 1975, 1976           Bruce Buckley: 1976 (2nd Team)           Steve Hale: 1986           Henrik Rodl: 1993 (3rd Team)           Eric Montross: 1994           NCAA POST-GRADUATE
Tyler Hansbrough: Preseason NIT, 2006, Las Vegas Invitational, 2007 Brandan Wright: Preseason NIT, 2006 Wayne Ellington: Las Vegas Invitational, 2007 Danny Green: Las Vegas Invitational, 2007 POSTSEASON ALL-TOURNAMENT TEAMS (All first-team selections unless otherwise noted) Lennie Rosenbluth: NCAA Final Four, 1957 Pete Brennan: NCAA Final Four, 1957 Bob Lewis: NCAA East Regional, 1967 Rusty Clark: NCAA East Regional, 1967, 1968; NCAA	Charles Scott: 1970           Steve Previs: 1972           Dennis Wuycik: 1972           Kim Huband: 1972 (3rd Team)           Brad Hoffman: 1975           Ed Stahl: 1975           Tommy LaGarde: 1975, 1976           Bruce Buckley: 1976 (2nd Team)           Steve Hale: 1986           Henrik Rodl: 1993 (3rd Team)           Eric Montross: 1994
Tyler Hansbrough: Preseason NIT, 2006, Las Vegas Invitational, 2007 Brandan Wright: Preseason NIT, 2006 Wayne Ellington: Las Vegas Invitational, 2007 Danny Green: Las Vegas Invitational, 2007 POSTSEASON ALL-TOURNAMENT TEAMS (All first-team selections unless otherwise noted) Lennie Rosenbluth: NCAA Final Four, 1957 Pete Brennan: NCAA Final Four, 1957 Bob Lewis: NCAA East Regional, 1967, 1968; NCAA Final Four, 1967 (2nd Team) Larry Miller: NCAA East Regional, 1967, 1968; NCAA	Charles Scott: 1970           Steve Previs: 1972           Dennis Wuycik: 1972           Kim Huband: 1972 (3rd Team)           Brad Hoffman: 1975           Ed Stahl: 1975           Tommy LaGarde: 1975, 1976           Bruce Buckley: 1976 (2nd Team)           Steve Hale: 1986           Henrik Rodl: 1993 (3rd Team)           Eric Montross: 1994           NCAA POST-GRADUATE
Tyler Hansbrough: Preseason NIT, 2006, Las Vegas Invitational, 2007 Brandan Wright: Preseason NIT, 2006 Wayne Ellington: Las Vegas Invitational, 2007 Danny Green: Las Vegas Invitational, 2007 POSTSEASON ALL-TOURNAMENT TEAMS (All first-team selections unless otherwise noted) Lennie Rosenbluth: NCAA Final Four, 1957 Pete Brennan: NCAA Final Four, 1957 Bob Lewis: NCAA East Regional, 1967 Rusty Clark: NCAA East Regional, 1967, 1968; NCAA Final Four, 1967 (2nd Team) Larry Miller: NCAA East Regional, 1967, 1968; NCAA Final Four, 1968	Charles Scott: 1970           Steve Previs: 1972           Dennis Wuycik: 1972           Min Huband: 1972 (3rd Team)           Brad Hoffman: 1975           Ed Stahl: 1975           Tommy LaGarde: 1975, 1976           Bruce Buckley: 1976 (2nd Team)           Steve Hale: 1986           Henrik Rodl: 1993 (3rd Team)           Eric Montross: 1994           NCAA POST-GRADUATE           SCHOLARSHIP WINNERS           Bob Bennett: 1966
Tyler Hansbrough: Preseason NIT, 2006, Las Vegas Invitational, 2007 Brandan Wright: Preseason NIT, 2006 Wayne Ellington: Las Vegas Invitational, 2007 Danny Green: Las Vegas Invitational, 2007 POSTSEASON ALL-TOURNAMENT TEAMS (All first-team selections unless otherwise noted) Lennie Rosenbluth: NCAA Final Four, 1957 Pete Brennan: NCAA Final Four, 1957 Bob Lewis: NCAA East Regional, 1967 Rusty Clark: NCAA East Regional, 1967, 1968; NCAA Final Four, 1968 Charles Scott: NCAA East Regional, 1968, 1969;	Charles Scott: 1970           Steve Previs: 1972           Dennis Wuycik: 1972           Mim Huband: 1972 (3rd Team)           Brad Hoffman: 1975           Ed Stahl: 1975           Tommy LaGarde: 1975, 1976           Bruce Buckley: 1976 (2nd Team)           Steve Hale: 1986           Henrik Rodl: 1993 (3rd Team)           Eric Montross: 1994           NCAA POST-GRADUATE           SCHOLARSHIP WINNERS           Bob Bennett: 1966           John O'Donnell: 1974
Tyler Hansbrough: Preseason NIT, 2006, Las Vegas Invitational, 2007 Brandan Wright: Preseason NIT, 2006 Wayne Ellington: Las Vegas Invitational, 2007 Danny Green: Las Vegas Invitational, 2007 POSTSEASON ALL-TOURNAMENT TEAMS (All first-team selections unless otherwise noted) Lennie Rosenbluth: NCAA Final Four, 1957 Pote Brennan: NCAA Final Four, 1957 Bob Lewis: NCAA East Regional, 1967 Rusty Clark: NCAA East Regional, 1967, 1968; NCAA Final Four, 1967 (2nd Team) Larry Miller: NCAA East Regional, 1967, 1968; NCAA Final Four, 1968 Charles Scott: NCAA East Regional, 1968, 1969; NCAA Final Four, 1968 (2nd Team)	Charles Scott: 1970           Steve Previs: 1972           Dennis Wuycik: 1972           Kim Huband: 1972 (3rd Team)           Brad Hoffman: 1975           Ed Stahl: 1975           Tommy LaGarde: 1975, 1976           Bruce Buckley: 1976 (2nd Team)           Steve Hale: 1986           Henrik Rodl: 1993 (3rd Team)           Eric Montross: 1994           NCAA POST-GRADUATE SCHOLARSHIP WINNERS           Bob Bennett: 1966           John O'Donnell: 1974           Bruce Buckley: 1977
Tyler Hansbrough: Preseason NIT, 2006, Las Vegas Invitational, 2007 Brandan Wright: Preseason NIT, 2006 Wayne Ellington: Las Vegas Invitational, 2007 Danny Green: Las Vegas Invitational, 2007 POSTSEASON ALL-TOURNAMENT TEAMS (All first-team selections unless otherwise noted) Lennie Rosenbluth: NCAA Final Four, 1957 Pete Brennan: NCAA Final Four, 1957 Bob Lewis: NCAA East Regional, 1967 Rusty Clark: NCAA East Regional, 1967, 1968; NCAA Final Four, 1967 (2nd Team) Larry Miller: NCAA East Regional, 1967, 1968; NCAA Final Four, 1968 Charles Scott: NCAA East Regional, 1968, 1969; NCAA Final Four, 1968 (2nd Team) Bill Bunting: NCAA East Regional, 1969	Charles Scott: 1970           Steve Previs: 1972           Dennis Wuycik: 1972           Kim Huband: 1972 (3rd Team)           Brad Hoffman: 1975           Ed Stahl: 1975           Tommy LaGarde: 1975, 1976           Bruce Buckley: 1976 (2nd Team)           Steve Hale: 1986           Henrik Rodl: 1993 (3rd Team)           Eric Montross: 1994           NCAA POST-GRADUATE SCHOLARSHIP WINNERS           Bob Bennett: 1966           John O'Donnell: 1974           Bruce Buckley: 1977           Steve Hale: 1986
Tyler Hansbrough: Preseason NIT, 2006, Las Vegas Invitational, 2007 Brandan Wright: Preseason NIT, 2006 Wayne Ellington: Las Vegas Invitational, 2007 Danny Green: Las Vegas Invitational, 2007 POSTSEASON ALL-TOURNAMENT TEAMS (All first-team selections unless otherwise noted) Lennie Rosenbluth: NCAA Final Four, 1957 Pete Brennan: NCAA Final Four, 1957 Bob Lewis: NCAA East Regional, 1967 Rusty Clark: NCAA East Regional, 1967, 1968; NCAA Final Four, 1967 (2nd Team) Larry Miller: NCAA East Regional, 1967, 1968; NCAA Final Four, 1968 Charles Scott: NCAA East Regional, 1968, 1969; NCAA Final Four, 1968 (2nd Team) Bill Bunting: NCAA East Regional, 1969 Bill Chamberlain: NIT, 1971	Charles Scott: 1970           Steve Previs: 1972           Dennis Wuycik: 1972           Kim Huband: 1972 (3rd Team)           Brad Hoffman: 1975           Ed Stahl: 1975           Tommy LaGarde: 1975, 1976           Bruce Buckley: 1976 (2nd Team)           Steve Hale: 1986           Henrik Rodl: 1993 (3rd Team)           Eric Montross: 1994           NCAA POST-GRADUATE SCHOLARSHIP WINNERS           Bob Bennett: 1966           John O'Donnell: 1974           Bruce Buckley: 1977
Tyler Hansbrough: Preseason NIT, 2006, Las Vegas Invitational, 2007 Brandan Wright: Preseason NIT, 2006 Wayne Ellington: Las Vegas Invitational, 2007 Danny Green: Las Vegas Invitational, 2007 POSTSEASON ALL-TOURNAMENT TEAMS (All first-team selections unless otherwise noted) Lennie Rosenbluth: NCAA Final Four, 1957 Pete Brennan: NCAA Final Four, 1957 Bob Lewis: NCAA East Regional, 1967 Rusty Clark: NCAA East Regional, 1967, 1968; NCAA Final Four, 1967 (2nd Team) Larry Miller: NCAA East Regional, 1967, 1968; NCAA Final Four, 1968 Charles Scott: NCAA East Regional, 1968, 1969; NCAA Final Four, 1968 (2nd Team) Bill Bunting: NCAA East Regional, 1969	Charles Scott: 1970           Steve Previs: 1972           Dennis Wuycik: 1972           Kim Huband: 1972 (3rd Team)           Brad Hoffman: 1975           Ed Stahl: 1975           Tommy LaGarde: 1975, 1976           Bruce Buckley: 1976 (2nd Team)           Steve Hale: 1986           Henrik Rodl: 1993 (3rd Team)           Eric Montross: 1994           NCAA POST-GRADUATE SCHOLARSHIP WINNERS           Bob Bennett: 1966           John O'Donnell: 1974           Bruce Buckley: 1977           Steve Hale: 1986
Tyler Hansbrough: Preseason NIT, 2006, Las Vegas Invitational, 2007 Brandan Wright: Preseason NIT, 2006 Wayne Ellington: Las Vegas Invitational, 2007 Danny Green: Las Vegas Invitational, 2007 POSTSEASON ALL-TOURNAMENT TEAMS ( <i>All first-team selections unless otherwise noted</i> ) Lennie Rosenbluth: NCAA Final Four, 1957 Pete Brennan: NCAA Final Four, 1957 Bob Lewis: NCAA East Regional, 1967, 1968; NCAA Final Four, 1967 (2nd Team) Larry Miller: NCAA East Regional, 1967, 1968; NCAA Final Four, 1968 Charles Scott: NCAA East Regional, 1968, 1969; NCAA Final Four, 1968 (2nd Team) Bill Bunting: NCAA East Regional, 1969 Bill Chamberlain: NIT, 1971 Dennis Wuycik: NCAA East Regional, 1972	Charles Scott: 1970           Steve Previs: 1972           Dennis Wuycik: 1972           Kim Huband: 1972 (3rd Team)           Brad Hoffman: 1975           Ed Stahl: 1975           Tommy LaGarde: 1975, 1976           Bruce Buckley: 1976 (2nd Team)           Steve Hale: 1986           Henrik Rodl: 1993 (3rd Team)           Eric Montross: 1994           NCAA POST-GRADUATE SCHOLARSHIP WINNERS           Bob Bennett: 1966           John O'Donnell: 1974           Bruce Buckley: 1977           Steve Hale: 1986           Pearce Landry: 1995
Tyler Hansbrough: Preseason NIT, 2006, Las Vegas Invitational, 2007         Brandan Wright: Preseason NIT, 2006         Wayne Ellington: Las Vegas Invitational, 2007         Danny Green: Las Vegas Invitational, 2007         POSTSEASON ALL-TOURNAMENT TEAMS (All first-team selections unless otherwise noted) Lennie Rosenbluth: NCAA Final Four, 1957         Pete Brennan: NCAA Final Four, 1957         Bob Lewis: NCAA East Regional, 1967, 1968; NCAA Final Four, 1967 (2nd Team)         Larry Miller: NCAA East Regional, 1967, 1968; NCAA Final Four, 1968         Charles Scott: NCAA East Regional, 1968, 1969; NCAA Final Four, 1968 (2nd Team)         Bill Bunting: NCAA East Regional, 1969         Bill Chamberlain: NIT, 1971         Dennis Wuycik: NCAA East Regional, 1972         Robert McAdoo: NCAA East Regional, 1972; NCAA	Charles Scott: 1970           Steve Previs: 1972           Dennis Wuycik: 1972           Mim Huband: 1972 (3rd Team)           Brad Hoffman: 1975           Ed Stahl: 1975           Tommy LaGarde: 1975, 1976           Bruce Buckley: 1976 (2nd Team)           Steve Hale: 1986           Henrik Rodl: 1993 (3rd Team)           Eric Montross: 1994           NCAA POST-GRADUATE SCHOLARSHIP WINNERS           Bob Bennett: 1966           John O'Donnell: 1974           Bruce Buckley: 1977           Steve Hale: 1986           Pearce Landry: 1995           ACADEMIC ALL-ACC TEAM
Tyler Hansbrough: Preseason NIT, 2006, Las Vegas Invitational, 2007 Brandan Wright: Preseason NIT, 2006 Wayne Ellington: Las Vegas Invitational, 2007 Danny Green: Las Vegas Invitational, 2007 POSTSEASON ALL-TOURNAMENT TEAMS (All first-team selections unless otherwise noted) Lennie Rosenbluth: NCAA Final Four, 1957 Pete Brennan: NCAA Final Four, 1957 Bob Lewis: NCAA East Regional, 1967 Rusty Clark: NCAA East Regional, 1967, 1968; NCAA Final Four, 1967 (2nd Team) Larry Miller: NCAA East Regional, 1967, 1968; NCAA Final Four, 1968 Charles Scott: NCAA East Regional, 1968, 1969; NCAA Final Four, 1968 (2nd Team) Bill Bunting: NCAA East Regional, 1969 Bill Chamberlain: NIT, 1971 Dennis Wuycik: NCAA East Regional, 1972 Robert McAdoo: NCAA East Regional, 1972; NCAA Final Four, 1972	Charles Scott: 1970           Steve Previs: 1972           Dennis Wuycik: 1972           Dennis Wuycik: 1972           Kim Huband: 1972 (3rd Team)           Brad Hoffman: 1975           Ed Stahl: 1975           Tommy LaGarde: 1975, 1976           Bruce Buckley: 1976 (2nd Team)           Steve Hale: 1986           Henrik Rodl: 1993 (3rd Team)           Eric Montross: 1994           NCAA POST-GRADUATE SCHOLARSHIP WINNERS           Bob Bennett: 1966           John O'Donnell: 1974           Bruce Buckley: 1977           Steve Hale: 1986           Pearce Landry: 1995           ACADEMIC ALL-ACC TEAM           Charlie Shaffer: 1963, 1964
Tyler Hansbrough: Preseason NIT, 2006, Las Vegas Invitational, 2007 Brandan Wright: Preseason NIT, 2006 Wayne Ellington: Las Vegas Invitational, 2007 Danny Green: Las Vegas Invitational, 2007 POSTSEASON ALL-TOURNAMENT TEAMS (All first-team selections unless otherwise noted) Lennie Rosenbluth: NCAA Final Four, 1957 Pete Brennan: NCAA Final Four, 1957 Bob Lewis: NCAA East Regional, 1967 Rusty Clark: NCAA East Regional, 1967, 1968; NCAA Final Four, 1967 (2nd Team) Larry Miller: NCAA East Regional, 1967, 1968; NCAA Final Four, 1968 Charles Scott: NCAA East Regional, 1968, 1969; NCAA Final Four, 1968 (2nd Team) Bill Bunting: NCAA East Regional, 1969 Bill Chamberlain: NIT, 1971 Dennis Wuycik: NCAA East Regional, 1972 Robert McAdoo: NCAA East Regional, 1972; NCAA Final Four, 1972 George Karl: NCAA East Regional, 1972; NIT, 1973	Charles Scott: 1970           Steve Previs: 1972           Dennis Wuycik: 1972           Mim Huband: 1972 (3rd Team)           Brad Hoffman: 1975           Ed Stahl: 1975           Tommy LaGarde: 1975, 1976           Bruce Buckley: 1976 (2nd Team)           Steve Hale: 1986           Henrik Rodl: 1993 (3rd Team)           Eric Montross: 1994           NCAA POST-GRADUATE SCHOLARSHIP WINNERS           Bob Bennett: 1966           John O'Donnell: 1974           Bruce Buckley: 1977           Steve Hale: 1986           Pearce Landry: 1995           ACADEMIC ALL-ACC TEAM           Charlie Shaffer: 1963, 1964           Billy Cunningham: 1965
Tyler Hansbrough: Preseason NIT, 2006, Las Vegas Invitational, 2007 Brandan Wright: Preseason NIT, 2006 Wayne Ellington: Las Vegas Invitational, 2007 Danny Green: Las Vegas Invitational, 2007 POSTSEASON ALL-TOURNAMENT TEAMS (All first-team selections unless otherwise noted) Lennie Rosenbluth: NCAA Final Four, 1957 Pete Brennan: NCAA Final Four, 1957 Bob Lewis: NCAA East Regional, 1967 Rusty Clark: NCAA East Regional, 1967, 1968; NCAA Final Four, 1967 (2nd Team) Larry Miller: NCAA East Regional, 1967, 1968; NCAA Final Four, 1968 Charles Scott: NCAA East Regional, 1968, 1969; NCAA Final Four, 1968 (2nd Team) Bill Bunting: NCAA East Regional, 1968 Bill Chamberlain: NIT, 1971 Dennis Wuycik: NCAA East Regional, 1972 Robert McAdoo: NCAA East Regional, 1972; NCAA Final Four, 1972 George Karl: NCAA East Regional, 1972; NIT, 1973 Bobby Jones: NIT, 1973	Charles Scott: 1970           Steve Previs: 1972           Dennis Wuycik: 1972           Dennis Wuycik: 1972           Mim Huband: 1972 (3rd Team)           Brad Hoffman: 1975           Ed Stahl: 1975           Tommy LaGarde: 1975, 1976           Bruce Buckley: 1975 (2nd Team)           Steve Hale: 1986           Henrik Rodl: 1993 (3rd Team)           Eric Montross: 1994           NCAA POST-GRADUATE SCHOLARSHIP WINNERS           Bob Bennett: 1996           John O'Donnell: 1974           Bruce Buckley: 1977           Steve Hale: 1986           Pearce Landry: 1995           ACADEMIC ALL-ACC TEAM           Charlie Shaffer: 1963, 1964           Billy Cunningham: 1965           Tom Gauntlett: 1967
Tyler Hansbrough: Preseason NIT, 2006, Las Vegas Invitational, 2007 Brandan Wright: Preseason NIT, 2006 Wayne Ellington: Las Vegas Invitational, 2007 Danny Green: Las Vegas Invitational, 2007 POSTSEASON ALL-TOURNAMENT TEAMS (All first-team selections unless otherwise noted) Lennie Rosenbluth: NCAA Final Four, 1957 Pete Brennan: NCAA Final Four, 1957 Bob Lewis: NCAA East Regional, 1967 Rusty Clark: NCAA East Regional, 1967, 1968; NCAA Final Four, 1967 (2nd Team) Larry Miller: NCAA East Regional, 1967, 1968; NCAA Final Four, 1968 Charles Scott: NCAA East Regional, 1968, 1969; NCAA Final Four, 1968 (2nd Team) Bill Bunting: NCAA East Regional, 1969 Bill Chamberlain: NIT, 1971 Dennis Wuycik: NCAA East Regional, 1972 Robert McAdoo: NCAA East Regional, 1972; NCAA Final Four, 1972 George Karl: NCAA East Regional, 1972; NIT, 1973 Brad Hoffman: NCAA East Regional, 1975	Charles Scott: 1970           Steve Previs: 1972           Dennis Wuycik: 1972           Kim Huband: 1972 (3rd Team)           Brad Hoffman: 1975           Ed Stahl: 1975           Tommy LaGarde: 1975, 1976           Bruce Buckley: 1976 (2nd Team)           Steve Hale: 1986           Henrik Rodl: 1993 (3rd Team)           Eric Montross: 1994           NCAA POST-GRADUATE SCHOLARSHIP WINNERS           Bob Bennett: 1966           John O'Donnell: 1974           Bruce Buckley: 1977           Steve Hale: 1986           Pearce Landry: 1995           ACADEMIC ALL-ACC TEAM           Charlie Shaffer: 1963, 1964           Billy Cunningham: 1965           Tom Gauntlett: 1967           Charles Scott: 1970
Tyler Hansbrough: Preseason NIT, 2006, Las Vegas Invitational, 2007 Brandan Wright: Preseason NIT, 2006 Wayne Ellington: Las Vegas Invitational, 2007 Danny Green: Las Vegas Invitational, 2007 POSTSEASON ALL-TOURNAMENT TEAMS (All first-team selections unless otherwise noted) Lennie Rosenbluth: NCAA Final Four, 1957 Pete Brennan: NCAA Final Four, 1957 Bob Lewis: NCAA East Regional, 1967 Rusty Clark: NCAA East Regional, 1967, 1968; NCAA Final Four, 1967 (2nd Team) Larry Miller: NCAA East Regional, 1967, 1968; NCAA Final Four, 1968 Charles Scott: NCAA East Regional, 1968, 1969; NCAA Final Four, 1968 (2nd Team) Bill Bunting: NCAA East Regional, 1968 Bill Chamberlain: NIT, 1971 Dennis Wuycik: NCAA East Regional, 1972 Robert McAdoo: NCAA East Regional, 1972; NCAA Final Four, 1972 George Karl: NCAA East Regional, 1972; NIT, 1973 Bobby Jones: NIT, 1973	Charles Scott: 1970           Steve Previs: 1972           Dennis Wuycik: 1972           Dennis Wuycik: 1972           Mim Huband: 1972 (3rd Team)           Brad Hoffman: 1975           Ed Stahl: 1975           Tommy LaGarde: 1975, 1976           Bruce Buckley: 1975 (2nd Team)           Steve Hale: 1986           Henrik Rodl: 1993 (3rd Team)           Eric Montross: 1994           NCAA POST-GRADUATE SCHOLARSHIP WINNERS           Bob Bennett: 1996           John O'Donnell: 1974           Bruce Buckley: 1977           Steve Hale: 1986           Pearce Landry: 1995           ACADEMIC ALL-ACC TEAM           Charlie Shaffer: 1963, 1964           Billy Cunningham: 1965           Tom Gauntlett: 1967
Tyler Hansbrough: Preseason NIT, 2006, Las Vegas Invitational, 2007 Brandan Wright: Preseason NIT, 2006 Wayne Ellington: Las Vegas Invitational, 2007 Danny Green: Las Vegas Invitational, 2007 POSTSEASON ALL-TOURNAMENT TEAMS (All first-team selections unless otherwise noted) Lennie Rosenbluth: NCAA Final Four, 1957 Pete Brennan: NCAA Final Four, 1957 Bob Lewis: NCAA East Regional, 1967, 1968; NCAA Final Four, 1967 (2nd Team) Larry Miller: NCAA East Regional, 1967, 1968; NCAA Final Four, 1968 Charles Scott: NCAA East Regional, 1967, 1968; NCAA Final Four, 1968 Charles Scott: NCAA East Regional, 1968, 1969; NCAA Final Four, 1968 (2nd Team) Bill Bunting: NCAA East Regional, 1969 Bill Chamberlain: NIT, 1971 Dennis Wuycik: NCAA East Regional, 1972 Robert McAdoo: NCAA East Regional, 1972 Robert McAdoo: NCAA East Regional, 1972 Robert McAdoo: NCAA East Regional, 1972; NCAA Final Four, 1972 George Karl: NCAA East Regional, 1972; NIT, 1973 Bobby Jones: NIT, 1973 Brad Hoffman: NCAA East Regional, 1975 Mitch Kupchak: NCAA East Regional, 1975	Charles Scott: 1970           Steve Previs: 1972           Dennis Wuycik: 1972           Kim Huband: 1972 (3rd Team)           Brad Hoffman: 1975           Ed Stahl: 1975           Tommy LaGarde: 1975, 1976           Bruce Buckley: 1976 (2nd Team)           Steve Hale: 1986           Henrik Rodl: 1993 (3rd Team)           Eric Montross: 1994           NCAA POST-GRADUATE SCHOLARSHIP WINNERS           Bob Bennett: 1966           John O'Donnell: 1974           Bruce Buckley: 1977           Steve Hale: 1986           Pearce Landry: 1995           ACADEMIC ALL-ACC TEAM           Charlie Shaffer: 1963, 1964           Billy Cunningham: 1965           Tom Gauntlett: 1967           Charles Scott: 1970           Dave Chadwick: 1971
Tyler Hansbrough: Preseason NIT, 2006, Las Vegas Invitational, 2007 Brandan Wright: Preseason NIT, 2006 Wayne Ellington: Las Vegas Invitational, 2007 Danny Green: Las Vegas Invitational, 2007 POSTSEASON ALL-TOURNAMENT TEAMS (All first-team selections unless otherwise noted) Lennie Rosenbluth: NCAA Final Four, 1957 Pete Brennan: NCAA Final Four, 1957 Bob Lewis: NCAA East Regional, 1967, 1968; NCAA Final Four, 1967 (2nd Team) Larry Miller: NCAA East Regional, 1967, 1968; NCAA Final Four, 1968 Charles Scott: NCAA East Regional, 1969, 1969; NCAA Final Four, 1968 (2nd Team) Bill Bunting: NCAA East Regional, 1969 Bill Chamberlain: NIT, 1971 Dennis Wuycik: NCAA East Regional, 1972 Robert McAdoc: NCAA East Regional, 1972 George Karl: NCAA East Regional, 1972; NIT, 1973 Bobby Jones: NIT, 1973 Brad Hoffman: NCAA East Regional, 1975 Phil Ford: NCAA East Regional, 1975 Phil Ford: NCAA East Regional, 1975 Phil Ford: NCAA East Regional, 1975	Charles Scott: 1970 Steve Previs: 1972 Dennis Wuycik: 1972 Kim Huband: 1972 (3rd Team) Brad Hoffman: 1975 Ed Stahl: 1975 Tommy LaGarde: 1975, 1976 Bruce Buckley: 1976 (2nd Team) Steve Hale: 1986 Henrik Rodl: 1993 (3rd Team) Eric Montross: 1994 NCAA POST-GRADUATE SCHOLARSHIP WINNERS Bob Bennett: 1966 John O'Donnell: 1974 Bruce Buckley: 1977 Steve Hale: 1986 Pearce Landry: 1995 ACADEMIC ALL-ACC TEAM Charlie Shaffer: 1963, 1964 Billy Cunningham: 1965 Tom Gauntlett: 1967 Charles Scott: 1970 Dave Chadwick: 1971 Kim Huband: 1972
Tyler Hansbrough: Preseason NIT, 2006, Las Vegas Invitational, 2007 Brandan Wright: Preseason NIT, 2006 Wayne Ellington: Las Vegas Invitational, 2007 Danny Green: Las Vegas Invitational, 2007 POSTSEASON ALL-TOURNAMENT TEAMS (All first-team selections unless otherwise noted) Lennie Rosenbluth: NCAA Final Four, 1957 Pete Brennan: NCAA Final Four, 1957 Bob Lewis: NCAA East Regional, 1967 Rusty Clark: NCAA East Regional, 1967, 1968; NCAA Final Four, 1967 (2nd Team) Larry Miller: NCAA East Regional, 1967, 1968; NCAA Final Four, 1968 Charles Scott: NCAA East Regional, 1968, 1969; NCAA Final Four, 1968 (2nd Team) Bill Bunting: NCAA East Regional, 1969 Bill Chamberlain: NIT, 1971 Dennis Wuycik: NCAA East Regional, 1972 Robert McAdoo: NCAA East Regional, 1972; NCAA Final Four, 1972 George Karl: NCAA East Regional, 1972; NCAA Final Four, 1973 Brad Hoffman: NCAA East Regional, 1975 Phil Ford: NCAA East Regional, 1975	Charles Scott: 1970           Steve Previs: 1972           Dennis Wuycik: 1972           Kim Huband: 1972 (3rd Team)           Brad Hoffman: 1975           Ed Stahl: 1975           Tommy LaGarde: 1975, 1976           Bruce Buckley: 1976 (2nd Team)           Steve Hale: 1986           Henrik Rodl: 1993 (3rd Team)           Eric Montross: 1994           NCAA POST-GRADUATE SCHOLARSHIP WINNERS           Bob Bennett: 1966           John O'Donnell: 1974           Bruce Buckley: 1977           Steve Hale: 1986           Pearce Landry: 1995           ACADEMIC ALL-ACC TEAM           Charlie Shaffer: 1963, 1964           Billy Cunningham: 1965           Tom Gauntlett: 1970           Dave Chadwick: 1971           Kim Huband: 1972           Steve Previs: 1972
Tyler Hansbrough: Preseason NIT, 2006, Las Vegas Invitational, 2007 Brandan Wright: Preseason NIT, 2006 Wayne Ellington: Las Vegas Invitational, 2007 Danny Green: Las Vegas Invitational, 2007 POSTSEASON ALL-TOURNAMENT TEAMS (All first-team selections unless otherwise noted) Lennie Rosenbluth: NCAA Final Four, 1957 Pete Brennan: NCAA Final Four, 1957 Bob Lewis: NCAA East Regional, 1967 Rusty Clark: NCAA East Regional, 1967, 1968; NCAA Final Four, 1967 (2nd Team) Larry Miller: NCAA East Regional, 1967, 1968; NCAA Final Four, 1968 Charles Scott: NCAA East Regional, 1968, 1969; NCAA Final Four, 1968 (2nd Team) Bill Bunting: NCAA East Regional, 1969 Bill Chamberlain: NIT, 1971 Dennis Wuycik: NCAA East Regional, 1972 Robert McAdoo: NCAA East Regional, 1972; NCAA Final Four, 1972 George Karl: NCAA East Regional, 1975; NIT, 1973 Bobby Jones: NIT, 1973 Brad Hoffman: NCAA East Regional, 1975 Mitch Kupchak: NCAA East Regional, 1975 Phil Ford: NCAA East Regional, 1975 Dhil Ford: NCAA East Regional, 1977 John Kuester: NCAA East Regional, 1977	Charles Scott: 1970           Steve Previs: 1972           Dennis Wuycik: 1972           Kim Huband: 1972 (3rd Team)           Brad Hoffman: 1975           Ed Stahl: 1975           Tommy LaGarde: 1975, 1976           Bruce Buckley: 1976 (2nd Team)           Steve Hale: 1986           Henrik Rodl: 1993 (3rd Team)           Eric Montross: 1994           NCAA POST-GRADUATE SCHOLARSHIP WINNERS           Bob Bennett: 1966           John O'Donnell: 1974           Bruce Buckley: 1977           Steve Hale: 1986           Pearce Landry: 1995           ACADEMIC ALL-ACC TEAM           Charlie Shaffer: 1963, 1964           Billy Cunningham: 1965           Tom Gauntlett: 1970           Dave Chadwick: 1971           Kim Huband: 1972           Steve Previs: 1972           Dennis Wuycik: 1972
Tyler Hansbrough: Preseason NIT, 2006, Las Vegas Invitational, 2007 Brandan Wright: Preseason NIT, 2006 Wayne Ellington: Las Vegas Invitational, 2007 Danny Green: Las Vegas Invitational, 2007 POSTSEASON ALL-TOURNAMENT TEAMS (All first-team selections unless otherwise noted) Lennie Rosenbluth: NCAA Final Four, 1957 Pete Brennan: NCAA Final Four, 1957 Bob Lewis: NCAA East Regional, 1967, 1968; NCAA Final Four, 1967 (2nd Team) Larry Miller: NCAA East Regional, 1967, 1968; NCAA Final Four, 1968 Charles Scott: NCAA East Regional, 1967, 1968; NCAA Final Four, 1968 Charles Scott: NCAA East Regional, 1968, 1969; NCAA Final Four, 1968 (2nd Team) Bill Bunting: NCAA East Regional, 1969 Bill Chamberlain: NIT, 1971 Dennis Wuycik: NCAA East Regional, 1972 Robert MCAdoo: NCAA East Regional, 1972 Robert MCAAGo: NCAA East Regional, 1975 Mitch Kupchak: NCAA East Regional, 1975 Phil Ford: NCAA East Regional, 1975 (2nd Team) Walter Davis: NCAA East Regional, 1977 Mike O'Koren: NCAA Final Four, 1977	Charles Scott: 1970           Steve Previs: 1972           Dennis Wuycik: 1972           Kim Huband: 1972 (3rd Team)           Brad Hoffman: 1975           Ed Stahl: 1975           Tommy LaGarde: 1975, 1976           Bruce Buckley: 1976 (2nd Team)           Steve Hale: 1986           Henrik Rodl: 1993 (3rd Team)           Eric Montross: 1994           NCAA POST-GRADUATE SCHOLARSHIP WINNERS           Bob Bennett: 1966           John O'Donnell: 1974           Bruce Buckley: 1977           Steve Hale: 1986           Pearce Landry: 1995           ACADEMIC ALL-ACC TEAM           Charlie Shaffer: 1963, 1964           Billy Cunningham: 1965           Tom Gauntlett: 1967           Charles Scott: 1970           Dave Chadwick: 1971           Kim Huband: 1972           Steve Previs: 1972           Dennis Wuycik: 1972           John O'Donnell: 1973, 1974
Tyler Hansbrough: Preseason NIT, 2006, Las Vegas Invitational, 2007 Brandan Wright: Preseason NIT, 2006 Wayne Ellington: Las Vegas Invitational, 2007 Danny Green: Las Vegas Invitational, 2007 POSTSEASON ALL-TOURNAMENT TEAMS (All first-team selections unless otherwise noted) Lennie Rosenbluth: NCAA Final Four, 1957 Pete Brennan: NCAA Final Four, 1957 Bob Lewis: NCAA East Regional, 1967 Rusty Clark: NCAA East Regional, 1967, 1968; NCAA Final Four, 1967 (2nd Team) Larry Miller: NCAA East Regional, 1967, 1968; NCAA Final Four, 1968 Charles Scott: NCAA East Regional, 1968, 1969; NCAA Final Four, 1968 (2nd Team) Bill Bunting: NCAA East Regional, 1969 Bill Chamberlain: NIT, 1971 Dennis Wuycik: NCAA East Regional, 1972 Robert McAdoo: NCAA East Regional, 1972; NCAA Final Four, 1972 George Karl: NCAA East Regional, 1975; NIT, 1973 Bobby Jones: NIT, 1973 Brad Hoffman: NCAA East Regional, 1975 Mitch Kupchak: NCAA East Regional, 1975 Phil Ford: NCAA East Regional, 1975 Dhil Ford: NCAA East Regional, 1977 John Kuester: NCAA East Regional, 1977	Charles Scott: 1970           Steve Previs: 1972           Dennis Wuycik: 1972           Kim Huband: 1972 (3rd Team)           Brad Hoffman: 1975           Ed Stahl: 1975           Tommy LaGarde: 1975, 1976           Bruce Buckley: 1976 (2nd Team)           Steve Hale: 1986           Henrik Rodl: 1993 (3rd Team)           Eric Montross: 1994           NCAA POST-GRADUATE SCHOLARSHIP WINNERS           Bob Bennett: 1966           John O'Donnell: 1974           Bruce Buckley: 1977           Steve Hale: 1986           Pearce Landry: 1995           ACADEMIC ALL-ACC TEAM           Charlie Shaffer: 1963, 1964           Billy Cunningham: 1965           Tom Gauntlett: 1970           Dave Chadwick: 1971           Kim Huband: 1972           Steve Previs: 1972           Dennis Wuycik: 1972
Tyler Hansbrough: Preseason NIT, 2006, Las Vegas Invitational, 2007 Brandan Wright: Preseason NIT, 2006 Wayne Ellington: Las Vegas Invitational, 2007 Danny Green: Las Vegas Invitational, 2007 POSTSEASON ALL-TOURNAMENT TEAMS (All first-team selections unless otherwise noted) Lennie Rosenbluth: NCAA Final Four, 1957 Pete Brennan: NCAA Final Four, 1957 Bob Lewis: NCAA East Regional, 1967, 1968; NCAA Final Four, 1967 (2nd Team) Larry Miller: NCAA East Regional, 1967, 1968; NCAA Final Four, 1968 Charles Scott: NCAA East Regional, 1967, 1968; NCAA Final Four, 1968 Charles Scott: NCAA East Regional, 1968, 1969; NCAA Final Four, 1968 (2nd Team) Bill Bunting: NCAA East Regional, 1969 Bill Chamberlain: NIT, 1971 Dennis Wuycik: NCAA East Regional, 1972 Robert MCAdoo: NCAA East Regional, 1972 Robert MCAAGo: NCAA East Regional, 1975 Mitch Kupchak: NCAA East Regional, 1975 Phil Ford: NCAA East Regional, 1975 (2nd Team) Walter Davis: NCAA East Regional, 1977 Mike O'Koren: NCAA Final Four, 1977	Charles Scott: 1970           Steve Previs: 1972           Dennis Wuycik: 1972           Kim Huband: 1972 (3rd Team)           Brad Hoffman: 1975           Ed Stahl: 1975           Tommy LaGarde: 1975, 1976           Bruce Buckley: 1976 (2nd Team)           Steve Hale: 1986           Henrik Rodl: 1993 (3rd Team)           Eric Montross: 1994           NCAA POST-GRADUATE SCHOLARSHIP WINNERS           Bob Bennett: 1966           John O'Donnell: 1974           Bruce Buckley: 1977           Steve Hale: 1986           Pearce Landry: 1995           ACADEMIC ALL-ACC TEAM           Charlie Shaffer: 1963, 1964           Billy Cunningham: 1965           Tom Gauntlett: 1967           Charles Scott: 1970           Dave Chadwick: 1971           Kim Huband: 1972           Steve Previs: 1972           Dennis Wuycik: 1972           John O'Donnell: 1973, 1974
Tyler Hansbrough: Preseason NIT, 2006, Las Vegas Invitational, 2007 Brandan Wright: Preseason NIT, 2006 Wayne Ellington: Las Vegas Invitational, 2007 Danny Green: Las Vegas Invitational, 2007 POSTSEASON ALL-TOURNAMENT TEAMS (All first-team selections unless otherwise noted) Lennie Rosenbluth: NCAA Final Four, 1957 Pete Brennan: NCAA Final Four, 1957 Bob Lewis: NCAA East Regional, 1967, 1968; NCAA Final Four, 1967 (2nd Team) Larry Miller: NCAA East Regional, 1967, 1968; NCAA Final Four, 1968 Charles Scott: NCAA East Regional, 1969, 1969; NCAA Final Four, 1968 (2nd Team) Bill Bunting: NCAA East Regional, 1969 Bill Chamberlain: NIT, 1971 Dennis Wuycik: NCAA East Regional, 1972 Robert McAdoc: NCAA East Regional, 1975 Phil Four, 1972 George Karl: NCAA East Regional, 1975 Mitch Kupchak: NCAA East Regional, 1975 Phil Ford: NCAA East Regional, 1975 Phil Ford: NCAA East Regional, 1977 John Kuester: NCAA East Regional, 1977 Mike O'Koren: NCAA East Regional, 1977 Al Wood: NCAA West Regional, 1981; NCAA Final Four, 1981	Charles Scott: 1970           Steve Previs: 1972           Dennis Wuycik: 1972           Kim Huband: 1972 (3rd Team)           Brad Hoffman: 1975           Ed Stahl: 1975           Tommy LaGarde: 1975, 1976           Bruce Buckley: 1976 (2nd Team)           Steve Hale: 1986           Henrik Rodl: 1993 (3rd Team)           Eric Montross: 1994           NCAA POST-GRADUATE SCHOLARSHIP WINNERS           Bob Bennett: 1966           John O'Donnell: 1974           Bruce Buckley: 1977           Steve Hale: 1986           Pearce Landry: 1995           ACADEMIC ALL-ACC TEAM           Charlie Shaffer: 1963, 1964           Billy Cunningham: 1965           Tom Gauntlett: 1967           Charles Scott: 1970           Dave Chadwick: 1971           Kim Huband: 1972           Steve Previs: 1972           Dennis Wuycik: 1972           John O'Donnell: 1973, 1974
Tyler Hansbrough: Preseason NIT, 2006, Las Vegas Invitational, 2007 Brandan Wright: Preseason NIT, 2006 Wayne Ellington: Las Vegas Invitational, 2007 Danny Green: Las Vegas Invitational, 2007 POSTSEASON ALL-TOURNAMENT TEAMS (All first-team selections unless otherwise noted) Lennie Rosenbluth: NCAA Final Four, 1957 Bob Lewis: NCAA East Regional, 1967 Rusty Clark: NCAA East Regional, 1967, 1968; NCAA Final Four, 1967 (2nd Team) Larry Miller: NCAA East Regional, 1967, 1968; NCAA Final Four, 1968 Charles Scott: NCAA East Regional, 1968, 1969; NCAA Final Four, 1968 (2nd Team) Bill Bunting: NCAA East Regional, 1969 Bill Chamberlain: NIT, 1971 Dennis Wuycik: NCAA East Regional, 1972 Robert McAdoo: NCAA East Regional, 1972; NCAA Final Four, 1972 George Karl: NCAA East Regional, 1972; NCAA Final Four, 1972 Mitch Kupchak: NCAA East Regional, 1975 Phil Ford: NCAA East Regional, 1975 Mitch Kupchak: NCAA East Regional, 1977 John Kuester: NCAA East Regional, 1977 Al Wood: NCAA West Regional, 1981; NCAA Final Four, 1981 James Worthy: NCAA West Regional, 1981; NCAA	Charles Scott: 1970           Steve Previs: 1972           Dennis Wuycik: 1972           Kim Huband: 1972 (3rd Team)           Brad Hoffman: 1975           Ed Stahl: 1975           Tommy LaGarde: 1975, 1976           Bruce Buckley: 1976 (2nd Team)           Steve Hale: 1986           Henrik Rodl: 1993 (3rd Team)           Eric Montross: 1994           NCAA POST-GRADUATE SCHOLARSHIP WINNERS           Bob Bennett: 1966           John O'Donnell: 1974           Bruce Buckley: 1977           Steve Hale: 1986           Pearce Landry: 1995           ACADEMIC ALL-ACC TEAM           Charlie Shaffer: 1963, 1964           Billy Cunningham: 1965           Tom Gauntlett: 1967           Charles Scott: 1970           Dave Chadwick: 1971           Kim Huband: 1972           John O'Donnell: 1973, 1974           Brad Hoffman: 1975           Ed Stahl: 1975           Tommy Charles Scott: 1970
Tyler Hansbrough: Preseason NIT, 2006, Las Vegas Invitational, 2007 Brandan Wright: Preseason NIT, 2006 Wayne Ellington: Las Vegas Invitational, 2007 Danny Green: Las Vegas Invitational, 2007 POSTSEASON ALL-TOURNAMENT TEAMS (All first-team selections unless otherwise noted) Lennie Rosenbluth: NCAA Final Four, 1957 Pete Brennan: NCAA Final Four, 1957 Bob Lewis: NCAA East Regional, 1967 Rusty Clark: NCAA East Regional, 1967, 1968; NCAA Final Four, 1967 (2nd Team) Larry Miller: NCAA East Regional, 1967, 1968; NCAA Final Four, 1968 Charles Scott: NCAA East Regional, 1968, 1969; NCAA Final Four, 1968 (2nd Team) Bill Bunting: NCAA East Regional, 1969 Bill Chamberlain: NIT, 1971 Dennis Wuycik: NCAA East Regional, 1972 Robert McAdoo: NCAA East Regional, 1972; NCAA Final Four, 1972 George Karl: NCAA East Regional, 1975, NIT, 1973 Bobby Jones: NIT, 1973 Brad Hoffman: NCAA East Regional, 1975 Phil Ford: NCAA East Regional, 1975 Phil Ford: NCAA East Regional, 1977 John Kuester: NCAA East Regional, 1977 Al Wood: NCAA West Regional, 1977 Al Wood: NCAA West Regional, 1981; NCAA East Regional, 1981; NCAA	Charles Scott: 1970           Steve Previs: 1972           Dennis Wuycik: 1972           Kim Huband: 1972 (3rd Team)           Brad Hoffman: 1975           Ed Stahl: 1975           Tommy LaGarde: 1975, 1976           Bruce Buckley: 1976 (2nd Team)           Steve Hale: 1986           Henrik Rodl: 1993 (3rd Team)           Eric Montross: 1994           NCAA POST-GRADUATE SCHOLARSHIP WINNERS           Bob Bennett: 1986           John O'Donnell: 1974           Bruce Buckley: 1977           Steve Hale: 1986           Pearce Landry: 1995           ACADEMIC ALL-ACC TEAM           Charlie Shaffer: 1963, 1964           Billy Cunningham: 1965           Tom Gauntlett: 1970           Dave Chadwick: 1971           Kim Huband: 1972           Steve Previs: 1972           Dennis Wuycik: 1972           John O'Donnell: 1973, 1974           Brad Hoffman: 1975           Ed Stahl: 1975           Tommy LaGarde: 1975, 1976, 1977           Bruce Buckley: 1976, 1977
Tyler Hansbrough: Preseason NIT, 2006, Las Vegas Invitational, 2007 Brandan Wright: Preseason NIT, 2006 Wayne Ellington: Las Vegas Invitational, 2007 Danny Green: Las Vegas Invitational, 2007 POSTSEASON ALL-TOURNAMENT TEAMS (All first-team selections unless otherwise noted) Lennie Rosenbluth: NCAA Final Four, 1957 Pete Brennan: NCAA Final Four, 1957 Bob Lewis: NCAA East Regional, 1967 Rusty Clark: NCAA East Regional, 1967, 1968; NCAA Final Four, 1967 (2nd Team) Larry Miller: NCAA East Regional, 1967, 1968; NCAA Final Four, 1968 Charles Scott: NCAA East Regional, 1968, 1969; NCAA Final Four, 1968 (2nd Team) Bill Bunting: NCAA East Regional, 1968, 1969; NCAA Final Four, 1968 (2nd Team) Bill Bunting: NCAA East Regional, 1972 Robert McAdoo: NCAA East Regional, 1972 Robert McAdoo: NCAA East Regional, 1973 Bobby Jones: NIT, 1973 Brad Hoffman: NCAA East Regional, 1975 Mitch Kupchak: NCAA East Regional, 1975 Phil Ford: NCAA East Regional, 1975 Phil Ford: NCAA East Regional, 1977 John Kuester: NCAA East Regional, 1977 Al Wood: NCAA West Regional, 1981; NCAA East Regional, 1982; NCAA Final Four, 1982 Sam Perkins: NCAA West Regional, 1981; NCAA	Charles Scott: 1970           Steve Previs: 1972           Dennis Wuycik: 1972           Kim Huband: 1972 (3rd Team)           Brad Hoffman: 1975           Ed Stahl: 1975           Tommy LaGarde: 1975, 1976           Bruce Buckley: 1976 (2nd Team)           Steve Hale: 1986           Henrik Rodl: 1993 (3rd Team)           Eric Montross: 1994           NCAA POST-GRADUATE SCHOLARSHIP WINNERS           Bob Bennett: 1966           John O'Donnell: 1974           Bruce Buckley: 1977           Steve Hale: 1986           Pearce Landry: 1995           ACADEMIC ALL-ACC TEAM           Charlie Shaffer: 1963, 1964           Billy Cunningham: 1965           Tom Gauntlett: 1967           Charles Scott: 1970           Dave Chadwick: 1971           Kim Huband: 1972           Steve Previs: 1972           Dennis Wuycik: 1972           John O'Donnell: 1973, 1974           Brad Hoffman: 1975           Ed Stahl: 1975           Tommy LaGarde: 1975, 1976, 1977           Bruce Buckley: 1976, 1977           Bruce Buckley: 1976, 1977           Eric Kenny: 1981
Tyler Hansbrough: Preseason NIT, 2006, Las Vegas Invitational, 2007 Brandan Wright: Preseason NIT, 2006 Wayne Ellington: Las Vegas Invitational, 2007 Danny Green: Las Vegas Invitational, 2007 POSTSEASON ALL-TOURNAMENT TEAMS (All first-team selections unless otherwise noted) Lennie Rosenbluth: NCAA Final Four, 1957 Pete Brennan: NCAA Final Four, 1957 Bob Lewis: NCAA East Regional, 1967 Rusty Clark: NCAA East Regional, 1967, 1968; NCAA Final Four, 1967 (2nd Team) Larry Miller: NCAA East Regional, 1967, 1968; NCAA Final Four, 1968 Charles Scott: NCAA East Regional, 1968, 1969; NCAA Final Four, 1968 (2nd Team) Bill Bunting: NCAA East Regional, 1969 Bill Chamberlain: NIT, 1971 Dennis Wuycik: NCAA East Regional, 1972 Robert McAdoo: NCAA East Regional, 1972; NCAA Final Four, 1972 George Karl: NCAA East Regional, 1975, NIT, 1973 Bobby Jones: NIT, 1973 Brad Hoffman: NCAA East Regional, 1975 Phil Ford: NCAA East Regional, 1975 Phil Ford: NCAA East Regional, 1977 John Kuester: NCAA East Regional, 1977 Al Wood: NCAA West Regional, 1977 Al Wood: NCAA West Regional, 1981; NCAA East Regional, 1981; NCAA	Charles Scott: 1970           Steve Previs: 1972           Dennis Wuycik: 1972           Kim Huband: 1972 (3rd Team)           Brad Hoffman: 1975           Ed Stahl: 1975           Tommy LaGarde: 1975, 1976           Bruce Buckley: 1976 (2nd Team)           Steve Hale: 1986           Henrik Rodl: 1993 (3rd Team)           Eric Montross: 1994           NCAA POST-GRADUATE SCHOLARSHIP WINNERS           Bob Bennett: 1986           John O'Donnell: 1974           Bruce Buckley: 1977           Steve Hale: 1986           Pearce Landry: 1995           ACADEMIC ALL-ACC TEAM           Charlie Shaffer: 1963, 1964           Billy Cunningham: 1965           Tom Gauntlett: 1970           Dave Chadwick: 1971           Kim Huband: 1972           Steve Previs: 1972           Dennis Wuycik: 1972           John O'Donnell: 1973, 1974           Brad Hoffman: 1975           Ed Stahl: 1975           Tommy LaGarde: 1975, 1976, 1977           Bruce Buckley: 1976, 1977

Steve Hale: 1984, 1985, 1986
James Daye: 1986
Jeff Lebo: 1988
David May: 1988, 1989
Henrik Rodl: 1990, 1991, 1992, 1993
Jason Burgess: 1992
Eric Montross: 1993, 1994
Matt Wenstrom: 1993
Pearce Landry: 1994, 1995
Pat Sullivan: 1995
Will Johnson: 2001, 2003
Jason Capel: 2002
Kris Lang: 2002
Byron Sanders: 2004, 2006
Melvin Scott: 2005



Ed Stahl was an Academic All-America se-lection in 1975.



Henrik Rodl is Carolina's only four-time Aca-demic All-ACC honoree.

< TarHeelBlue.com>

CAROLINA HONOR ROLL

## BALLRECORDS

#### **ACC 50TH ANNIVERSARY TEAM**

Lennie Rosenbluth: 1955-57
Billy Cunningham: 1963-65
Larry Miller: 1966-68
Charles Scott: 1968-70
Bobby Jones: 1972-74
Walter Davis: 1974-77
Phil Ford: 1974-78
James Worthy: 1980-82
Sam Perkins: 1981-84
Michael Jordan: 1982-84
Brad Daugherty: 1983-86
Antawn Jamison: 1996-98

#### ACC PLAYERS OF THE YEAR

Lennie Rosenbluth: 1957
Pete Brennan: 1958
Lee Shaffer: 1960
Billy Cunningham: 1965
Larry Miller: 1967, 1968
Mitch Kupchak: 1976
Phil Ford: 1978
Michael Jordan: 1984
Antawn Jamison: 1998
Joseph Forte: 2001 (co-winner)
Tyler Hansbrough: 2008

#### ACC COACHES OF THE YEAR

Frank McGuire: 1957
Dean Smith: 1967, 1968, 1971, 1976,
1977, 1979, 1988, 1993
Bill Guthridge: 1998
Roy Williams: 2006

#### ACC ATHLETES OF THE YEAR

(The Anthony J. McKevlin Award)
Lennie Rosenbluth: 1957
Larry Miller: 1967
Charles Scott: 1970 (co-winner)
Phil Ford: 1977, 1978
James Worthy: 1982
Michael Jordan: 1984
Antawn Jamison: 1998
Sean May: 2005
Tyler Hansbrough: 2008

#### ACC ROOKIES OF THE YEAR

Sam Perkins: 1981
Michael Jordan: 1982
J.R. Reid: 1987
Ed Cota: 1997
Joseph Forte: 2000
Marvin Williams: 2005
Tyler Hansbrough: 2006
Brandan Wright: 2007



James Worthy was the 1982 ACC Athlete of the Year.

#### **ACC TOURNAMENT MVPs**

Lennie Rosenbluth: 1957
Larry Miller: 1967, 1968
Charles Scott: 1969
Lee Dedmon: 1971 (co–Winner)
Robert McAdoo: 1972
Phil Ford: 1975
John Kuester: 1977
Dudley Bradley: 1979
Sam Perkins: 1981
James Worthy: 1982
J.R. Reid: 1989
Rick Fox: 1991
Jerry Stackhouse: 1994
Shammond Williams: 1997
Antawn Jamison: 1998
Brandan Wright: 2007
Tyler Hansbrough: 2008

### ALL-ACC TEAMS

(All first-team selections unless otherwise noted) Jerry Vayda: 1954 (2nd Team) Lennie Rosenbluth: 1955, 1956, 1957 Tommy Kearns: 1957, 1958 Pete Brennan: 1957 (2nd Team), 1958 Doug Moe: 1959, 1961 Lee Shaffer: 1959 (2nd Team), 1960 York Larese: 1959, 1960, 1961 Larry Brown: 1962 (2nd Team), 1963 Jim Hudock: 1962 (2nd Team) Billy Cunningham: 1963, 1964, 1965 Bob Lewis: 1965 (2nd Team), 1966, 1967 Larry Miller: 1966 (2nd Team), 1967, 1968 Rusty Clark: 1968 (2nd Team) Charles Scott: 1968, 1969, 1970 Bill Bunting: 1969 Dick Grubar: 1969 (2nd Team) Dennis Wuycik: 1971, 1972 George Karl: 1971 (2nd Team), 1972 (2nd Team), 1973 Robert McAdoo: 1972 Bill Chamberlain: 1972 (2nd Team) Bobby Jones: 1973 (2nd Team), 1974 Darrell Elston: 1974 (2nd Team) Mitch Kupchak: 1975, 1976 Walter Davis: 1976 (2nd Team), 1977 Phil Ford: 1976, 1977, 1978 Tommy LaGarde: 1977 (2nd Team) Mike O'Koren: 1978, 1979 (2nd Team), 1980 Al Wood: 1979, 1980 (2nd Team), 1981 James Worthy: 1981 (2nd Team), 1982 Sam Perkins: 1982, 1983, 1984 Michael Jordan: 1983, 1984 Brad Daugherty: 1985, 1986 Kenny Smith: 1985 (2nd Team), 1986 (2nd Team), 1987 Steve Hale: 1986 (2nd Team) Joe Wolf: 1987 J.R. Reid: 1987 (2nd Team), 1988 Jeff Lebo: 1988 (2nd Team) Steve Bucknall: 1989 (2nd Team) Kevin Madden: 1989 (2nd Team) Rick Fox: 1990 (3rd Team), 1991 Pete Chilcutt: 1991 (3rd Team) Hubert Davis: 1992 (2nd Team) George Lynch: 1992 (3rd Team), 1993 Eric Montross: 1993, 1994 (2nd Team) Derrick Phelps: 1994 (2nd Team) Rasheed Wallace: 1995 Jerry Stackhouse: 1995 Dante Calabria: 1996 (3rd Team) Jeff McInnis: 1995 (3rd Team), 1996 (2nd Team) Antawn Jamison: 1996, 1997, 1998 Serge Zwikker: 1997 (3rd Team) Vince Carter: 1997 (3rd Team), 1998

Shammond Williams: 1997 (3rd Team), 1998 (2nd Team)



Marcus Ginyard — ACC All-Defensive team in 2008.

Ed Cota: 1998 (2nd Team), 1999 (2nd
Team), 2000 (2nd Team)
Ademola Okulaja: 1999
Brendan Haywood: 2000 (3rd Team),
2001 (2nd Team)
Joseph Forte: 2000 (2nd Team), 2001
Jason Capel: 2001 (3rd Team), 2002
(3rd Team)
Raymond Felton: 2003 (3rd Team),
2004 (3rd Team), 2005
Sean May: 2004 (2nd Team), 2005
Rashad McCants: 2004, 2005 (3rd
Team)
Jawad Williams: 2005 (3rd Team)
David Noel: 2006 (2nd Team)
Reyshawn Terry: 2006 (3rd Team)
Tyler Hansbrough: 2006, 2007, 2008
Brandan Wright: 2007 (2nd Team)
Wayne Ellington: 2008 (2nd Team)

#### ALL-ACC TOURNAMENT TEAMS

(All first-team selections unless other wise noted) Skippy Winstead: 1954 Lennie Rosenbluth: 1956, 1957 Tommy Kearns: 1957 (2nd Team), 1958 Joe Quigg: 1957 (2nd Team) Bob Cunningham: 1957 (2nd Team) Pete Brennan: 1957, 1958 Ray Stanley: 1958 (2nd Team) Lee Shaffer: 1959, 1960 Doug Moe: 1959 (2nd Team) York Larese: 1959 (2nd Team), 1960 Larry Brown: 1963 (2nd Team) Billy Cunningham: 1963, 1964 Bob Lewis: 1966 (2nd Team), 1967 Larry Miller: 1966 (2nd Team), 1967, 1968 Rusty Clark: 1967 (2nd Team), 1968 (2nd Team) Dick Grubar: 1967 (2nd Team), 1968, 1969 (2nd Team) Charles Scott: 1968, 1969, 1970 (2nd Team) Bill Bunting: 1969 (2nd Team) Lee Dedmon: 1971 George Karl: 1971 (2nd Team), 1972 Robert McAdoo: 1972 Steve Previs: 1972 (2nd Team) Dennis Wuycik: 1972 Mitch Kupchak: 1975, 1976 Walter Davis: 1975 (2nd Team), 1976 (2nd Team), 1977 (2nd Team) Phil Ford: 1975, 1977, 1978 (2nd Team) John Kuester: 1977 Mike O'Koren: 1977, 1979 Dudley Bradley: 1979

Dave Colescott: 1979

Al Wood: 1979 (2nd Team), 1980, 1981	
(2nd Team)	9770
Jimmy Black: 1981 (2nd Team)	$\langle \zeta \rangle$
James Worthy: 1981, 1982	
Sam Perkins: 1981, 1982, 1983 (2nd	
Team)	5
Michael Jordan: 1982, 1983 (2nd	ACC
Team), 1984 (2nd Team)	
Matt Doherty: 1982 (2nd Team), 1983	HONOR ROLL
(2nd Team), 1984	ž
Brad Daugherty: 1985	웃
Kenny Smith: 1985, 1987 (2nd Team)	~
Joe Wolf: 1987	~
Jeff Lebo: 1987, 1988 (2nd Team),	Ē
1989	
J.R. Reid: 1987 (2nd Team), 1988,	
1989	
Scott Williams: 1988	
Steve Bucknall: 1989 (2nd Team)	
Rick Fox: 1989 (2nd Team), 1991	
Hubert Davis: 1991, 1992	
Pete Chilcutt: 1991 (2nd Team)	
King Rice: 1991 (2nd Team)	

Hubert Davis: 1991, 1992 Pete Chilcutt: 1991 (2nd King Rice: 1991 (2nd Tea George Lynch: 1992, 1993 (2nd Team) Eric Montross: 1993, 1994 (2nd Team) Brian Reese: 1993 Donald Williams: 1993 (2nd Team), 1995 (2nd Team) Derrick Phelps: 1994 Jerry Stackhouse: 1994, 1995 Rasheed Wallace: 1994 (2nd Team), 1995 Dante Calabria: 1995 (2nd Team) Jeff McInnis: 1995 (2nd Team) Antawn Jamison: 1997, 1998 Shammond Williams: 1997, 1998 Ed Cota: 1997 (2nd Team), 1998 (2nd Team), 1999 (2nd Team) Serge Zwikker: 1997 (2nd Team) Vince Carter: 1998 (2nd Team) Ademola Okulaja: 1998 (2nd Team), 1999 Kris Lang: 1999 (2nd Team) Max Owens: 1999 Joseph Forte: 2001 Brendan Haywood: 2001 (2nd Team) Jason Capel: 2001 (2nd Team) Raymond Felton: 2003, 2005 Jawad Williams: 2003 (2nd Team) Reyshawn Terry: 2006 (2nd Team) Tyler Hansbrough: 2006, 2008 Wayne Ellington: 2007, 2008 Ty Lawson: 2007 Brandan Wright: 2007 Marcus Ginyard: 2008

#### ALL-ACC FRESHMAN TEAMS

(All first-team selections unless otherwise noted)

mee metery
Dante Calabria: 1993 (2nd Team)
Jerry Stackhouse: 1994
Rasheed Wallace: 1994
Jeff McInnis: 1994 (Honorable Men-
tion)
Antawn Jamison: 1996
Ed Cota: 1997
Kris Lang: 1999
Joseph Forte: 2000
Jawad Williams: 2002
Raymond Felton: 2003
Rashad McCants: 2003
Marvin Williams: 2005
Tyler Hansbrough: 2006
Bobby Frasor: 2006
Ty Lawson: 2007
Brandan Wright: 2007

#### ALL-ACC DEFENSIVE TEAMS

Brendan Haywood: 2001 Jackie Manuel: 2004, 2005 Marcus Ginyard: 2008

> 2008-09 179

## RECORDS Э

ALL-TIME WINNING STREAK		
Games	Started	Ended
37	12/4/56 vs. Furman	12/21/57 by West Virginia (64-75)
34	12/15/23 vs. Durham Elks	2/2/25 by Harvard (22-23)
21	11/26/83 vs. Missouri	2/12/84 by Arkansas (64-65)
21	11/24/85 vs. UCLA	1/30/86 by Virginia (73-86)
20	12/12/67 vs. Kentucky	2/28/68 by South Carolina (86-87)
18	12/18/82 vs. Texas Pan American	2/13/83 by Villanova (53-56)
18	12/4/2000 vs. Miami (Fla.)	2/18/2001 by Clemson (65-75)
18	11/14/2007 at Davidson	1/19/2008 by Maryland (80-82)
17	1/11/46 vs. Virginia	2/23/46 by Little Creek A.B. (46-60)
17	11/14/97 vs. Middle Tennessee St	1/14/98 by Maryland (83-89) OT
16	2/5/82 vs. Furman	11/20/83 by St. John's (74-78) OT
16	12/3/86 vs. Stetson	2/1/87 by Notre Dame (58-60)
16	2/1/97 vs. Middle Tennessee St	3/29/97 by Arizona (58-66)

#### ALL-TIME LOSING STREAK

Games	Started	Ended
8	12/20/50 by Eastern Kentucky	1/11/51 vs. Wake Forest (65-56)
6	2/3/21 by VMI	2/10/21 vs. Lynchburg Elks (38-15)
6	1/5/02 by Wake Forest	1/27/02 vs. Clemson (87-69)
5	1/17/39 by Wake Forest	1/31/39 vs. Wake Forest (56-54)
5	2/12/52 by South Carolina	12/1/53 vs. The Citadel (70-50)
5	1/31/02 by Duke	2/17/02 vs. Florida State (95-85)
5	1/22/03 by Maryland	2/8/03 vs. Florida State (61-60)
4	on 14 occasions (latest: 3/18/2001-1	11/28/2001)

#### HOME WINNING STREAK

Games	Started	Ended
32	1/12/26 vs. Durham YMCA	1/17/29 by South Carolina (25-28)
26	2/2/22 vs. Wofford	2/12/25 by South Carolina (27-28)
25	2/9/77 vs. Maryland	1/20/80 by Maryland (86-92)
25	3/4/92 vs. Georgia Tech	2/12/94 by Georgia Tech (89-96)
23	12/3/55 vs. Clemson	1/15/58 by NC State (57-58)
23	2/25/70 vs. Virginia Tech	1/25/73 by Virginia (78-84)
21	2/15/04 vs. Maryland	11/29/05 by Illinois (64-68)
19	1/26/37 vs. Virginia	1/3/39 by Princeton (20-30)
19	1/15/97 vs. NC State	2/21/98 by NC State (72-86)
18	2/26/86 vs. Virginia	1/21/88 by Duke (69-70)

### HOME LOSING STREAK

Games	Started	Ended
5	1/5/02 by Wake Forest	2/17/02 vs. Florida State (95-85)
4	2/1/30 by Duke	2/21/30 vs. Virginia Tech (41-23)
4	12/4/43 by Cherry Point M.A.S.	1/11/44 vs. Florence A.A.B. (41-19)
4	3/4/01 by Duke	12/2/01 vs. Georgia Tech (83-77)
3	1/17/39 by Wake Forest	2/4/39 vs. VMI (43-41)
3	1/6/45 by South Carolina	1/24/45 vs. Virginia Tech (60-28)
3	1/26/52 by NC State	2/8/52 vs. The Citadel (80-62)
3	2/6/53 by Duke	12/11/53 vs. William & Mary (71-61)

### SMITH CENTER WINNING STREAK

Game	es Started	Ended
25	3/4/92 vs. Georgia Tech	2/12/94 by Georgia Tech (89-96)
21	2/15/04 vs. Maryland	11/29/05 by Illinois (64-68)
19	1/15/97 vs. NC State	2/21/98 by NC State (72-86)
18	2/26/86 vs. Virginia	1/21/88 by Duke (69-70)

#### SMITH CENTER LOSING STREAK

Games	Started	Ended
5	1/5/02 by Wake Forest	2/17/02 vs. Florida State (95-85)
4	3/4/01 by Duke	12/2/01 vs. Georgia Tech (83-77)
2	2/7/90 by NC State	2/28/90 vs. Georgia Tech (81-79)
2	2/6/96 by Maryland	2/17/96 vs. Virginia (71-66)
2	2/27/99 by Duke	12/12/99 vs. Tennessee Tech (85-59)
2	1/22/00 by UCLA	1/27/2000 vs. Maryland (75-63)
2	1/22/03 by Maryland	2/8/03 vs. Florida State (61-60)

< IarHeelBlue.com>

#### **CARMICHAEL AUDITORIUM WINNING STREAK**

Games	Started	Ended
25	2/9/77 vs. Maryland	1/20/80 by Maryland (86-92)
23	2/25/70 vs. Virginia Tech	1/25/73 by Virginia (78-84)
	CARMICHAEL AUDITORI	UM LOSING STREAK

Games	Started	Ended
2	2/21/73 by Miami (Ohio)	12/5/73 vs. California (74-70)
2	2/3/81 by Virginia	2/21/81 vs. Clemson (75-61)
2	1/19/85 by Duke	2/7/85 vs. Virginia (82-73)

#### **ROAD WINNING STREAK**

Games	Started	Ended
23	3/7/22 vs. Duke	2/2/25 by Harvard (22-23)
$\frac{15}{14}$ 13	3/1/75 vs. Duke	1/19/77 by NC State (73-75)
14	12/27/45 vs. NYU	2/23/45 by Little Creek A.B. (46-60)
13	11/14/07 vs. Davidson	active
11	3/2/83 vs. Georgia Tech	2/12/84 by Arkansas (64-65)


#### **ROAD LOSING STREAK**

Games	Started	Ended
8	3/1/11 by Virginia	12/29/13 vs. Charlotte YMCA (43-32)
8	1/4/03 by Miami (Fla.)	11/24/03 vs. Davidson (91-68)
7	1/9/64 by Wake Forest	12/5/64 vs. South Carolina (82-71)
6	2/3/21 by VMI	2/10/21 vs. Lynchburg Elks (38-15)
6	1/16/43 by Washington & Lee	12/20/43 vs. Seymour Johnson Field
		(48-42)
6	2/18/01 by Clemson	1/27/02 vs. Clemson (87-69)
5	on eight occasions (latest: 2/2/02-3/	4/02)

	WINNING STREAK VS. ACC OPPONENTS	
Games	Started	Ended
25	12/8/56 vs. Clemson	1/11/58 by Maryland (61-74)
17	3/4/67 vs. Duke	2/28/68 by South Carolina (86-87)
17	2/11/82 vs. Maryland	2/16/83 by Maryland (94-106)
16	1/8/86 vs. Maryland	3/8/87 by NC State (67-68)
15	1/7/84 vs. NC State	3/10/84 by Duke (75-77)
15	2/6/97 vs. Florida State	1/14/98 by Maryland (83-89) OT

## LOSING STREAK VS ACC OPPONENTS

LOSING STREAK VS. ACC OFFORENTS		
Games	Started	Ended
5	1/5/02 by Wake Forest	1/27/02 vs. Clemson (87-69)
5	1/31/02 by Duke	2/17/02 vs. Florida State (95-85)
5	1/22/03 by Maryland	2/8/03 vs. Florida State (61-60)
4	1/19/54 by NC State	2/13/54 vs. Clemson (72-56)
4	2/3/62 by Duke	2/16/62 vs. Clemson (69-59)
4	2/18/64 by Maryland	3/5/64 vs. South Carolina (80-63)
4	2/19/92 by Virginia	3/4/92 vs. Georgia Tech (79-75)
4	3/8/96 by Clemson	1/15/97 vs. NC State (59-56)



**Michael Jordan** and Sam Perkins led the Tar Heels to a 21-game winning streak to begin the 1983-84 season.

	Overall	Conference	SC Tournament	Writers	Casabaa	Postseason		
rear	W-L	W-L	Finish	Poll	Poll	Results	Head Coach	Captains
1910–11	7 <u>–</u> 4		, mish	1 011		Roouno	Nat Cartmell	Marvin Ritch
1911–12	4–5						Nat Cartmell	Junius Smith
1912–13	4-7						Nat Cartmell	Ben Edwards
1912 <u>10</u> 1913–14	10–8						Nat Cartmell	Meb Long
1914–15	6–10						Charles Doak	Meb Long
191 <u>4–15</u> 1915–16	12–6						Charles Doak	John Johnson
1916–17	5-4						Howell Peacock	George Tennent
1917–18	<u> </u>						Howell Peacock	George Tennent
1918–19	<u> </u>						Howell Peacock	Reynolds Cuthbertson
1919–19 1919–20							Fred Boye	Billy Carmichael
1919 <u>–20</u> 1920–21	12-8						Fred Boye	Carlyle Shepard
1921–21	15-6	3–3, Tied 7th	Champion				No Coach	Cartwright Carmichael
1921–22 1922–23	<u>15–0</u> 15–1	5–0, Tied 1st	Second Round				No Coach	Monk McDonald
1922–23 1923–24								
	26-0	7-0, Tied 1st	Champion				Norman Shepard	Winton Green
1924-25	20-5	8-0, 1st	Champion				Monk McDonald	Jack Cobb
1925-26	20-5	7-0, Tied 1st	Champion				Harlan Sanborn	Bill Dodderer
1926-27	17-7	7–3, 8th	Semifinalist				James Ashmore	Bunn Hackney
1927–28	17-2	8–1, Tied 3rd	Round of 16				James Ashmore	Billy Morris
1928–29	17–8	12-2, 2nd	Quarterfinalist				James Ashmore	Rufus Hackney
1929-30	14–11	4-7, 16th	Round of 16				James Ashmore	Puny Harper
1930–31	15–9	6–6, Tied 9th	Quarterfinalist				James Ashmore	Artie Marpet
1931–32	16–5	6–3, Tied 5th	Finalist				George Shepard	Tom Alexander
1932-33	12–5	5–3, Tied 5th	Semifinalist				George Shepard	Wilmer Hines
1933–34	18–4	12–2, Tied 2nd	Semifinalist				George Shepard	Dave McCachren
1934–35	23–2	12–1, 1st	Champion				George Shepard	Stewart Aitken
1935–36	21–4	13–3, 2nd	Champion				Walter Skidmore	Jim McCachren
1936–37	18–5	14–3, 2nd	Finalist				Walter Skidmore	Earl Ruth
1937–38	16–5	13–3, 1st	Quarterfinalist				Walter Skidmore	Earl Ruth
938–39	10–11	8–7, 7th	First Round				Walter Skidmore	Bill McCachren
939–40	23–3	11–2, 2nd	Champion				Bill Lange	Ben Dilworth
940-41	19–9	14–1, 1st	Quarterfinalist			NCAA Final 8	Bill Lange	George Glamack
1941–42	14–9	9–5, 7th	Quarterfinalist				Bill Lange	Bob Rose
1942–43	12–10	8–9, 11th	Did Not Compete				Bill Lange	George McCachren,
								George Payne
1943–44	17–10	9–1, 1st	Finalist				Bill Lange	Game Captains
1944–45	22–6	11–3, 4th	Champion				Ben Carnevale	Game Captains
1945–46	30–5	13–1, 1st	Semifinalist			NCAA Finalist	Ben Carnevale	Jim Hayworth
1946–47	19–8	10–2, 2nd	Finalist				Tom Scott	Jim Hamilton, Jim White
1947–48	20–7	11–4, 3rd	Semifinalist				Tom Scott	Bob Paxton
948–49	20–8	13–5, 3rd	Semifinalist				Tom Scott	Dan Nyimicz
1949–50	17–12	13–6, 5th	Quarterfinalist				Tom Scott	Nemo Nearman
1950–51	12–15	9–8, 9th	Did Not Compete				Tom Scott	Hugo Kappler,
		.,						Charlie Thorne
1951–52	12–15	8–11, 11th	Did Not Compete				Tom Scott	Howard Deasy
1952–53	17–10	15–6, 8th	Quarterfinalist				Frank McGuire	Vince Grimaldi,
								Jack Wallace

SOUTHERN CONFERENCE TOTALS: 43 seasons 304–111 (73.3)

Southern

9 Regular-Season Titles, 8 Tournament Championships

Year	Overall W–L	ACC W–L	ACC Tournament Finish	Writers Poll	Coaches Poll	Postseason Results	Head Coach	Containa
				Poli	Poli	Results		Captains
<u>1953–54</u>	11–10	<u>5–6, 5th</u>	Quarterfinalist				Frank McGuire	Game Captains
<u>1954–55</u>	10–11	8–6, Tied 4th	Quarterfinalist				Frank McGuire	Al Lifson, Paul Likins
<u>1955–56</u>	18–5	11–3, Tied 1st	Semifinalist	13th	11th		Frank McGuire	Jerry Vayda
<u>1956–57</u>	32–0	14–0, 1st	Champion	1st	1st	NCAA Champs	Frank McGuire	Lennie Rosenbluth
1957–58	19–7	10–4, Tied 2nd	Finalist	13th	12th		Frank McGuire	Pete Brennan
1958–59	20–5	12–2, Tied 1st	Finalist	9th	6th	NCAA 1st Rd.	Frank McGuire	Danny Lotz
1959-60	18–6	12–2, Tied 1st	Semifinalist		14th		Frank McGuire	Harvey Salz
1960–61	19–4	12–2, 1st	Did Not Compete	5th	6th		Frank McGuire	Doug Moe, York Larese, Dick
								Kepley
1961–62	8–9	7–7, Tied 4th	Quarterfinalist				Dean Smith	Jim Hudock
1962–63	15–6	10–4, 3rd	Semifinalist				Dean Smith	Larry Brown, Yogi Poteet
1963–64	12–12	6–8, 5th	Semifinalist				Dean Smith	Mike Cooke,
								Charlie Shaffer
1964–65	15–9	10–4, Tied 2nd	Quarterfinalist				Dean Smith	Billy Cunningham
1965–66	16–11	8–6, Tied 3rd	Semifinalist				Dean Smith	Bob Bennett, John Yokley
1966–67	26–6	12–2, 1st	Champion	4th	3rd	NCAA 4th Place	Dean Smith	Tom Gauntlett, Bob Lewis
1967–68	28–4	12–2, 1st	Champion	4th	4th	NCAA Finalist	Dean Smith	Larry Miller
1968–69	27–5	12–2, 1st	Champion	4th	2nd	NCAA 4th Place	Dean Smith	Joe Brown, Bill Bunting,
								Rusty Clark, Dick Grubar,
								Gerald Tuttle
1969–70	18–9	9–5, Tied 2nd	Quarterfinalist			NIT First Round	Dean Smith	Jim Delany, Eddie Fogler,
		, , , , , , , , , , , , , , , , , , , ,						Charles Scott



TarHeelBlue.com>

## RECORDS AROLINA BASKETBALL

Year         W-L         W-L         Finish         Poll         Poll         I           1970-71         26-6         11-3, 1st         Finalist         13th         13th         13th         1           1971-72         26-5         9-3, 1st         Champion         2nd         2nd         1           1972-73         25-8         8-4, 2nd         First Round         11th         12th         1           1973-74         22-6         9-3, Tied 2nd         Semifinalist         12th         8th         1           1974-75         23-8         8-4, Tied 2nd         Champion         9th         10th         1           1975-76         25-4         11-1, 1st         Finalist         8th         6th         1           1976-77         28-5         9-3, 1st         Champion         5th         3rd         1           1976-77         28-5         9-3, 1st         Semifinalist         16th         10th         1           1977-78         23-8         9-3, 1st         Semifinalist         16th         10th         1           1978-79         23-6         9-3, Tied 1st         Champion         9th         3rd         1	NIT Champion       I         NCAA 3rd Place       I         NIT 3rd Place       I         NIT First Round       I         NCAA Final 16       I         NCAA 1st Rd.       I         NCAA 1st Rd.       I         NCAA 1st Rd.       I	Head Coach Dean Smith	Captains Lee Dedmon, Dale Gipple Steve Previs, Dennis Wuycik Donn Johnston, George Karl Darrell Elston, Bobby Jones Mickey Bell, Brad Hoffman, Ed Stahl Bill Chambers, Dave Hanners, Mitch Kupchak Bruce Buckley, Woody Coley, Walter Davis, John Kuester, Tommy LaGarde Phil Ford, Tom Zaliagiris
1971–72         26–5         9–3, 1st         Champion         2nd         2nd         1           1972–73         25–8         8–4, 2nd         First Round         11th         12th         1           1973–74         22–6         9–3, Tied 2nd         Semifinalist         12th         8th         1           1974–75         23–8         8–4, Tied 2nd         Champion         9th         10th         1           1975–76         25–4         11–1, 1st         Finalist         8th         6th         1           1976–77         28–5         9–3, 1st         Champion         5th         3rd         1           1977–78         23–8         9–3, 1st         Semifinalist         16th         10th         1           1978–79         23–6         9–3, Tied 1st         Champion         9th         3rd         1	NCAA 3rd Place     I       NIT 3rd Place     I       NIT First Round     I       NCAA Final 16     I       NCAA 1st Rd.     I       NCAA Finalist     I       NCAA 1st Rd.     I	Dean Smith	Steve Previs, Dennis Wuycik Donn Johnston, George Karl Darrell Elston, Bobby Jones Mickey Bell, Brad Hoffman, Ed Stahl Bill Chambers, Dave Hanners, Mitch Kupchak Bruce Buckley, Woody Coley, Walter Davis, John Kuester, Tommy LaGarde
1971–72         26–5         9–3, 1st         Champion         2nd         2nd         1           1972–73         25–8         8–4, 2nd         First Round         11th         12th         1           1973–74         22–6         9–3, Tied 2nd         Semifinalist         12th         8th         1           1974–75         23–8         8–4, Tied 2nd         Champion         9th         10th         1           1975–76         25–4         11–1, 1st         Finalist         8th         6th         1           1976–77         28–5         9–3, 1st         Champion         5th         3rd         1           1977–78         23–8         9–3, 1st         Semifinalist         16th         10th         1           1978–79         23–6         9–3, Tied 1st         Champion         9th         3rd         1	NCAA 3rd Place     I       NIT 3rd Place     I       NIT First Round     I       NCAA Final 16     I       NCAA 1st Rd.     I       NCAA Finalist     I       NCAA 1st Rd.     I	Dean Smith	Steve Previs, Dennis Wuycik Donn Johnston, George Karl Darrell Elston, Bobby Jones Mickey Bell, Brad Hoffman, Ed Stahl Bill Chambers, Dave Hanners, Mitch Kupchak Bruce Buckley, Woody Coley, Walter Davis, John Kuester, Tommy LaGarde
1972–73         25–8         8–4, 2nd         First Round         11th         12th         1           1973–74         22–6         9–3, Tied 2nd         Semifinalist         12th         8th         1           1974–75         23–8         8–4, Tied 2nd         Champion         9th         10th         1           1975–76         25–4         11–1, 1st         Finalist         8th         6th         1           1976–77         28–5         9–3, 1st         Champion         5th         3rd         1           1977–78         23–8         9–3, 1st         Semifinalist         16th         10th         1           1978–79         23–6         9–3, Tied 1st         Champion         9th         3rd         1	NIT 3rd Place     I       NIT First Round     I       NCAA Final 16     I       NCAA 1st Rd.     I       NCAA Finalist     I       NCAA 1st Rd.     I	Dean Smith Dean Smith Dean Smith Dean Smith Dean Smith Dean Smith	Donn Johnston, George Karl Darrell Elston, Bobby Jones Mickey Bell, Brad Hoffman, Ed Stahl Bill Chambers, Dave Hanners, Mitch Kupchak Bruce Buckley, Woody Coley, Walter Davis, John Kuester, Tommy LaGarde
1973-74         22-6         9-3, Tied 2nd         Semifinalist         12th         8th         1           1974-75         23-8         8-4, Tied 2nd         Champion         9th         10th         1           1975-76         25-4         11-1, 1st         Finalist         8th         6th         1           1976-77         28-5         9-3, 1st         Champion         5th         3rd         1           1977-78         23-8         9-3, 1st         Semifinalist         16th         10th         1           1978-79         23-6         9-3, Tied 1st         Champion         9th         3rd         1	NIT First Round     I       NCAA Final 16     I       NCAA 1st Rd.     I       NCAA Finalist     I       NCAA 1st Rd.     I	Dean Smith Dean Smith Dean Smith Dean Smith Dean Smith Dean Smith	Darrell Elston, Bobby Jones Mickey Bell, Brad Hoffman, Ed Stahl Bill Chambers, Dave Hanners, Mitch Kupchak Bruce Buckley, Woody Coley, Walter Davis, John Kuester, Tommy LaGarde
1974–75       23–8       8–4, Tied 2nd       Champion       9th       10th       1         1975–76       25–4       11–1, 1st       Finalist       8th       6th       1         1976–77       28–5       9–3, 1st       Champion       5th       3rd       1         1977–78       23–8       9–3, 1st       Semifinalist       16th       10th       1         1978–79       23–6       9–3, Tied 1st       Champion       9th       3rd       1	NCAA Final 16 I NCAA 1st Rd. I NCAA Finalist I NCAA 1st Rd. I	Dean Smith Dean Smith Dean Smith Dean Smith	Mickey Bell, Brad Hoffman, Ed Stahl Bill Chambers, Dave Hanners, Mitch Kupchak Bruce Buckley, Woody Coley, Walter Davis, John Kuester, Tommy LaGarde
1975–76         25–4         11–1, 1st         Finalist         8th         6th         1           1976–77         28–5         9–3, 1st         Champion         5th         3rd         1           1977–78         23–8         9–3, 1st         Semifinalist         16th         10th         1           1978–79         23–6         9–3, Tied 1st         Champion         9th         3rd         1	NCAA Finalist I	Dean Smith Dean Smith	Bill Chambers, Dave Hanners, Mitch Kupchak Bruce Buckley, Woody Coley, Walter Davis, John Kuester, Tommy LaGarde
1976–77         28–5         9–3, 1st         Champion         5th         3rd         1           1977–78         23–8         9–3, 1st         Semifinalist         16th         10th         1           1978–79         23–6         9–3, Tied 1st         Champion         9th         3rd         1	NCAA Finalist I	Dean Smith Dean Smith	Bill Chambers, Dave Hanners, Mitch Kupchak Bruce Buckley, Woody Coley, Walter Davis, John Kuester, Tommy LaGarde
1976–77         28–5         9–3, 1st         Champion         5th         3rd         1           1977–78         23–8         9–3, 1st         Semifinalist         16th         10th         1           1978–79         23–6         9–3, Tied 1st         Champion         9th         3rd         1	NCAA 1st Rd.	Dean Smith	Hanners, Mitch Kupchak Bruce Buckley, Woody Coley, Walter Davis, John Kuester, Tommy LaGarde
1977–78         23–8         9–3, 1st         Semifinalist         16th         10th         I           1978–79         23–6         9–3, Tied 1st         Champion         9th         3rd         I	NCAA 1st Rd.	Dean Smith	Bruce Buckley, Woody Coley, Walter Davis, John Kuester, Tommy LaGarde
<u>1977–78 23–8 9–3, 1st Semifinalist 16th 10th 1</u> 1978–79 23–6 9–3, Tied 1st Champion 9th 3rd 1			Coley, Walter Davis, John Kuester, Tommy LaGarde
1978–79 23–6 9–3, Tied 1st Champion 9th 3rd I			Kuester, Tommy LaGarde
1978–79 23–6 9–3, Tied 1st Champion 9th 3rd I			
1978–79 23–6 9–3, Tied 1st Champion 9th 3rd I			
			Dudley Bradley,
1979–80 21–8 9–5, Tied 2nd Semifinalist 15th 15th			Ged Doughton
	NCAA 2nd Rd.	Dean Smith	Dave Colescott, Mike O'Koren,
			John Virgil, Jeff Wolf, Rich Yona
			kor
1980–81 29–8 10–4, 2nd Champion 6th 6th I	NCAA Finalist	Dean Smith	Pete Budko, Eric Kenny,
		Dean onnan	Mike Pepper, Al Wood
	NCAA Champion	Dean Smith	Jeb Barlow, Jimmy Black,
		Dean onnan	Chris Brust
1982–83 28–8 12–2, Tied 1st Semifinalist 8th 8th I	NCAA Final 8	Dean Smith	Jim Braddock
		Dean Smith	Matt Doherty, Cecil Exum,
		Dean onitin	Sam Perkins
1984–85 27–9 9–5, Tied 1st Finalist 7th 7th I	NCAA Final 8	Dean Smith	Buzz Peterson
		Dean Smith	Brad Daugherty, Steve Hale
		Dean Smith	Kenny Smith, Joe Wolf
		Dean Smith	Joe Jenkins, Ranzino
			Smith
1988–89 29–8 9–5, Tied 2nd Champion 5th 4th I	NCAA Final 16	Dean Smith	Steve Bucknall, Jeff Lebo
		Dean Smith	Kevin Madden, Scott Williams
		Dean Smith	Pete Chilcutt, Rick Fox, King Rice
		Dean Smith	Hubert Davis
		Dean Smith	George Lynch, Henrik Rodl
		Dean Smith	Eric Montross, Derrick Phelps
		Dean Smith	Pearce Landry, Pat Sullivan,
			Donald Williams
1995-96 21-11 10-6, 3rd Quarterfinalist 25th 24th I	NCAA 2nd Rd.	Dean Smith	Dante Calabria
		Dean Smith	Serge Zwikker
			Shammond Williams
1997-98 34-4 13-3, 2nd Champion 1st 3rd I	NCAA Final 4	Bill Guthridge	Shammond Williams.
		Sin outinitige	Makhtar Ndiaye
1998-99 24-10 10-6, 3rd Finalist 13th 18th I	NCAA 1st Rd.	Bill Guthridge	Ademola Okulaja
		Bill Guthridge	Ed Cota
		Matt Doherty	Brendan Haywood
2001-02 8-20 4-12, Tied 7th Quarterfinalist		Matt Doherty	Jason Capel, Kris Lang
		Matt Doherty	Jonathan Holmes, Will Johnson
		Roy Williams	(no captains selected)
		Roy Williams	Jackie Manuel, Melvin Scott,
		Nog Williams	Jawad Williams
2005-06 23-8 12-4, 2nd Semifinalist 10th 14th I	NCAA 2nd Rd.	Roy Williams	David Noel, Byron Sanders
		Roy Williams	Wes Miller, Reyshawn Terry
		Roy Williams	Quentin Thomas, Marcus Ginyard
		Noy Williams	Quentin montas, Marcus Onyalu

 OVERALL & ACC TOTALS

 98
 1,950-699
 562–224

 seasons
 (73.6)
 (71.5)

26 ACC Regular-Season Titles 42 Top-25 Media Poll Finishes

44 Top-25 Coaches Poll Finishes

40 NCAA, 5 NIT Appearances

17 ACC Tournament Championships

Four NCAA Championships

17 NCAA Final Fours

**TarHeelBlue.com>** 

YEAR-BY-YEAR RECORDS



## BALLRECORDS

#### 1953-54 Record: 11-10; H: 7-3, A: 4-3, N: 1-4 ACC 5-6, 5th Place Coach: Frank McGuire


D11	William & Mary	н	W	71-61
D12	South Carolina	н	W	82-56
D19	Clemson	н	W	85-48
Dixie	e Classic			
D28	Navy	RAL	L	62-86
D29	Seton Hall	RAL	L	63-73
D30	Oregon State (-/4)	RAL	L	53-65
J8	The Citadel	н	W	83-42
J9	Wake Forest	А	W	66-65
J11	Davidson	А	W	70-54
J16	Virginia	н	W	78-66
J19	NC State	н	L	77-84
F2	Washington & Lee	LY	W	69-60
F4	Duke (-/8)	А	L	47-63
F8	Virginia	А	L	69-83
F11	Wake Forest	н	L	62-76
F13	Clemson (-/14)	А	W	72-56
F16	Davidson	н	W	89-69
F20	Duke (-/14)	н	L	63-67
F24	NC State	А	L	48-57
F27	The Citadel	А	W	79-52
ACC	Tournament			
M4	NC State (-/18)	RAL	L	51-52
	(			

Monogram Winners: Dick Kocornik, Al Lifson, Paul Likins, Albert Long, Bud Maddie, Gerry McCabe, Tony Radovich, Cooper Taylor, Jerry Vayda, Skippy Winstead.

	1954-55						
	Record: 10-11; H: 3-3			3-3			
	ACC 8-6, Tied						
	Coach: Frank	McGu	lire				
D4	Clemson	н	w	99-66			
D9	South Carolina	н	W	88-69			
D11	William & Mary	А	L	76-79			
D18		н	L	60-70			
Dixie	Classic						
D27	S. California (-/13)	RAL	W	67-58			
D28	NC State (-/2)	RAL	L	44-47			
<u>D29</u>	Duke (-/18)	RAL	W	65-52			
J3	LSU	Α	L	77-84			
J4	Alabama (-/13)	Α	L	55-77			
J8	Wake Forest	Н	W	95-78			
J11	Virginia	Н	W	96-87			
J14	South Carolina	А	W	73-64			
J15	Clemson	А	W	95-87			
J18	NC State (-/2)	А	W	84-80			
F4	Duke	Н	L	68-91			
F11	Virginia	GR	L	73-98			
F12		А	L	61-63			
F16	Wake Forest	А	W	83-79			
F22	NC State (-/6)	Н	L	75-79			
F25		A	L	74-96			
	Tournament						
M3	Wake Forest	RAL	L	82-95			
	ogram Winners: Bud						
	dwin, Hilliard Greene,						

Al Lifson, Paul Likins, Gerry McCabe, Tony Radovich, Lennie Rosenbluth, Ed Sutton, Jerry Vayda, Bob Young.

1955-56						
	Record: 18-5; H: 11-	0, <b>A:</b> 3	3-3, I	N: 5-2		
	ACC 11-3, Regular-Se	eason	Cha	mpion		
	Coach: Frank	McGu	ire			
D3	Clemson	н	W	73-58		
D9	Georgia Tech	CH	W	88-76		
D10	South Carolina	н	W	92-75		
D14	Alabama (16/5)	н	W	99-77		
D17	Maryland (16/-)	А	W	68-62		
Dixie	Classic					
D29	Villanova (4/-)	RAL	W	86-63		
D30	Duke (4/8)	RAL	W	74-64		
D31	NC State (4/3)	RAL	L	60-82		
J3	LSU (4/-)	н	W	95-69		
J7	Wake Forest (5/-)	А	L	71-76		
J10	Virginia (5/-)	н	W	101-65		
J13	S. Carolina (9/-)	СН	W	75-73		
J14	Clemson (9/-)	А	W	103-99		
J16	Maryland (9/-)	н	W	64-55		
J18	NC State (9/3)	н	W	73-69		
F4	Duke (9/10)	А	L	59-64		
F7	Wm & Mary (9/-)	н	w	115-63		
F11	Virginia (12/-)	A	W	83-72		
F15	Wake Forest (10/-)	Ĥ	Ŵ	77-73		
F21	NC State (10/6)	A	Ĺ	73-79		



Tommy Kearns (above) and Lennie Rosenbluth were two of four double-figure scorers on UNC's 1957 NCAA championship team.

do	uble-figure sco	rers	on UI	NC's '
F24	Dulta (0/11)	н	w	70.05
	Duke (9/11) Tournament	н	vv	73-65
M1	Virginia (8/-)	RAL	w	81-77
M2	Wake Forest (8/20)		L	56-77
IVIZ	Wake 1 0103t (0/20)		-	50-11
Mone	ogram Winners: Pete	Bren	nan, Bo	b
	ingham, Hilliard Gree			
Gerry	/ McCabe, Joe Quigg,	, Tony	Radovi	ch,
	Rosemond, Lennie Ro			Ý
Sear	cy, Jerry Vayda, Bob`	Young	•	
	1956-5			
	Record: 32-0; H: 8-0,			-0
	ACC 14-0, Regula			
	Tournament C			
	NCAA CHAN Coach: Frank			
	_			
D4	Furman	H	W	94-66
D8 D12	Clemson G. Washington (6/-)	CH NOR	W	94-75 82-55
D12	S. Carolina (6/-)	A	W*	90-86
D17	Maryland (6/-)	Ĥ	Ŵ	70-61
D20	NYU (3/-)	MSG		64-59
D21	Dartmouth (3/-)	BG	Ŵ	89-61
D22	Holy Cross (3/-)	BG	Ŵ	83-70
	Classic			
	Utah (2/-)	RAL	W	97-76
D28	Duke (2/9)	RAL	W	87-71
D29	Wake Forest	RAL	W	63-55
J8	Wm. & Mary (2/-)	А	W	71-61
J11	Clemson (2/-)	Н	W	86-54
J12	Virginia (2/-)	н		102-90
J15	NC State (2/-)	А	W	83-57
J30	W. Carolina (1/-)	Α	W	77-59
F5	Maryland (1/-)	A	W**	65-61
F9	Duke (1/-)	н	W	75-73
F11	Virginia (1/-)	A	W	68-59
F13	Wake Forest (1/11)	Н	W	72-69
F19	NC State (1/-)	H H	W	86-57
F22 F26	S. Carolina (1/-) Wake Forest (1/13)	н А	W	75-62 69-64
M1	Duke (1/-)	A	W	86-72
	Tournament	~	vv	00-72
	Clemson (1/-)	RAL	w	81-61
M8	Wake Forest (1/20)	RAL	Ŵ	61-59
M9	S. Carolina (1/-)	RAL	Ŵ	95-75
	A East Regional			00.0
M12		MSG	W	90-74
	Canisius (1/20)	PH	W	87-75
	Syracuse (1/-)	PH	W	67-58
NCA	A Final Four			
M22	Michigan St. (1/11)		W*** 74	
M23	Kansas (1/2)	KCM	W*** 54	4-53
Mor	Minnoro: Data	Bron	oon Re	h Cur
	ogram Winners: Pete nam, Gehrmann Holla			
	iy Lotz, Joe Quigg, To			
	mond, Lennie Rosent			
	Young	siutii, I	0,000	u oy,

Bob Young.

1957-58						
	Record: 19-7; H: 6-2	2, <b>A:</b> 6	-2, N	: 7-3		
	ACC 10-4, Tied	2nd P	lace			
	Coach: Frank	McGu	iire			
D7	Clemson	н	W	79-55		
D10	Geo. Washington	А	W	86-59		
D12	Furman (1/-)	CH	W	91-74		
D14	S. Carolina (1/-)	н	W	70-58		
Univ	ersity of Kentucky I	nvitati	onal			
D20	Minnesota (1/10)	LX	W	73-67		
D21	W. Virginia (1/8)	LX	L	64-75		
Dixie	e Classic					
D26	St. Louis (4/18)	RAL	W	63-48		
D27	Duke (4/-)	RAL	W	76-62		
D28	NC State (4/13)	RAL	W	39-30		
J4	Wake Forest (4/-)	н	W	71-45		
J7	Wm. & Mary (4/-)	н	W	79-63		
J9	Virginia (3/-)	н	W	82-66		
J11	Maryland (3/11)	A	L	61-74		
J15	NC State (6/20)	Ĥ	Ĺ	57-58		
J18	Clemson (6/-)	A	Ŵ	90-81		
F1	S. Carolina (7/-)	Â	ŵ	115-88		
F8	Duke (7/13)	Ĥ	L	75-91		
F11	Virginia (7/-)	A	Ŵ	73-66		
F13	Wake Forest (11/-)	Â	W	60-57		
F15		CS	L	70-89		
F15	Notre Dame (11/-)	A	W			
	NC State (11/9)			81-69		
F22	Maryland (16/14)	Н	W	66-59		
F28	Duke (9/6)	А	L	46-59		
	Tournament	DAL	w	00.54		
M6	Clemson (13/-)	RAL		62-51		
M7	NC State (13/14)	RAL	W	64-58		
M8	Maryland (13/17)	RAL	L	74-86		
Monogram Winners: Pete Brennan, John Crotty, Bob Cunningham, Tommy Kearns, Dick Kepley, Danny Lotz, Grey Poole, Harvey Salz, Roy Searcy, Lee Shaffer, Ray Stanley. 1958-59 Record: 20-5; H: 6-0, A: 5-2, N: 9-3 ACC 12-2, Regular-Season Champion NCAA 1st Round Coach: Frank McGuire						
D3	Clemson	н	w	83-67		
D8	Virginia	н	ŵ	83-61		
D16	S. Carolina (13/-)	A	ŵ	70-57		
	Grass Festival	~	**	10-51		
D19		LV	w	81-77		
D19		LV	W	78-64		
	e Classic	LV	**	70-04		
D29		RAL	w	92-65		
D29 D30		RAL				
	,		L W	58-75		
<u>D31</u> J3		RAL CH	W	<u>90-88</u> 69-54		
J3 10	Notre Dame (3/-)	Ц	VV VV	69-54		

W W CH

W

44-34

72-68

60-46

<u>62-50</u> 64-57

89-80

н

A

СН W

CH W

н W W

А

J8

.114

<u>J31</u> F4

F6

Wake Forest (3/-)

North-South Doubleheader

NC State (3/1)

S. Carolina (2/-)

Maryland (2/-) Duke (2/-)

J30 Clemson (2/-)

F12	Wake Forest (2/-)	А	W	75-66
F14	Loyola (III.) (2/-)	А	W	76-57
F18	NC State (1/6)	Н	W	74-67
F21	Maryland (1/-)	Α	L	51-69
F25	Virginia (3/-)	Α	L	68-69
F28	Duke (3/-)	Н	W	72-62
ACC	Tournament			
M5	Clemson (5/-)	RAL	W	93-69
M6	Duke (5/-)	RAL	W	74-71
M7	NC State (5/10)	RAL	L	56-80
NCA	A East Regional			
M10	Navy (9/-)	MSG	L	63-76

Monogram Winners: Lou Brown, John Crotty, Hugh Donohue, Gehrmann Holland, Dick Kepley, York Larese, Danny Lotz, Doug Moe, Grey Poole, Harvey Salz, Lee Shaffer, Ray Stanley.

1959-60 Record: 18-6; H: 5-1, A: 4-0, N: 9-5 ACC 12-2, Regular-Season Champion Coach: Frank McGuire

D5	South Carolina	н	W	93-56
D11	Kansas	RAL	W	60-49
D12	Kansas State	RAL	W	68-52
Univ	ersity of Kentucky In	vitati	onal	
D18	Kentucky (-/13)	LX	L	70-76
D19	St. Louis (-/7)	LX	L	52-68
Dixie	Classic			
D28	Minnesota	RAL	W	72-65
D29	Duke (-/18)	RAL	W	75-53
D30	Wake Forest (-/19)	RAL	L	50-53
J2	Notre Dame	CH	W	75-65
J9	Wake Forest (19/8)	GR	W	62-59
J13	NC State (16/-)	н	W	62-51
J16	Virginia (16/-)	GR	W	76-57
F3	Maryland (17/-)	А	W	75-66
F8	Clemson (17/-)	А	W	73-54
F11	Wake Forest (13/-)	Н	L	69-80
F13	Duke (13/-)	Н	W	84-57
F17	NC State (19/-)	А	W	66-62
Nort	h-South Doublehead	er		
F19	Clemson (19/-)	CH	W	85-80
F20	S. Carolina (19/-)	CH	L	81-85
F23	Maryland	Н	W	81-64
F25	Virginia	Н	W	97-58
F27	Duke	Α	W	75-50
ACC	Tournament			
M3	Virginia (16/-)	RAL	W	84-63
M4	Duke (16/-)	RAL	L	69-71

Monogram Winners: Lou Brown, John Crotty, Hugh Donohue, Jim Hudock, York Larese, Doug Moe, Grey Poole, Yogi Poteet, Harvey Salz, Lee Shaffer, Ray Stanley, Donnie Walsh.

1960-61

1900-01						
			on			
Coach: Frank	McGu	iire				
			77-61			
			81-47			
		-	65-70			
		_	69-77			
			78-70			
	А	W	72-64			
			81-57			
			87-67			
			76-71			
	СН		73-71			
	н		83-74			
	А	W	92-70			
	Α	W	58-52			
NC State (6/-)	Α	W	97-66			
Clemson (4/-)	н	W	77-46			
Maryland (5/-)	н	W	63-56			
Duke (5/4)	Α	L	77-81			
S. Carolina (6/-)	А	L	82-89			
Wake Forest (6/-)	А	W	93-78			
NC State (7/-)	н	W	62-56			
h-South Doublehead	er					
S. Carolina (7/-)	CH	W	92-68			
Clemson (7/-)	CH	W	61-55			
Duke (7/6)	Н	W*	69-66			
	Record: 19-4; H: 7-0 ACC 12-2, Regular-Se Coach: Frank Uvirginia Kentucky (5/20) Kansas St. (5/20) Kansas (5/16) Creighton (5/-) 9 Classic Maryland (11/-) Villanova (11/-) Duke (11/6) Notre Dame (6/-) Wake Forest (6/-) Virginia (7/-) Maryland (7/-) NC State (6/-) Duke (5/4) S. Carolina (6/-) Wake Forest (6/-) NC State (7/-) NC State (7/-) NC State (7/-) NC State (7/-) NC State (7/-) NC State (7/-) NC State (7/-)	Record: 19-4; H: 7-0, A: 6           ACC 12-2, Regular-Season           Coach: Frank McGu           LSU         H           Virginia         H           Kansas St. (5/20)         A           Kansas St. (5/20)         A           Kansas (5/16)         A           Creighton (5/-)         A           Oclassic         A           Maryland (11/-)         RAL           Notre Dame (6/-)         CH           Waryland (7/-)         A           Maryland (7/-)         A           Maryland (7/-)         A           Maryland (5/-)         H           Duke (11/6)         RAL           Notre Dame (6/-)         CH           Wayland (7/-)         A           Maryland (5/-)         H           Duke (5/4)         A           S. Carolina (6/-)         H           Wake Forest (6/-)         A           NC State (7/-)         H           h-South Doubleheader         S. Carolina (7/-)	Record: 19-4; H: 7-0, A: 6-3, N: 6-ACC 12-2, Regular-Season Champi           Coach: Frank McGuire           LSU         H         W           Virginia         H         W           Kansas St. (5/20)         GR         L           Kansas St. (5/20)         A         L           Creighton (5/-)         A         W           Olassic         RAL         W           Virginia (11/-)         RAL         W           Villanova (11/-)         RAL         W           Oldestic         CH         W           Virginia (7/-)         A         W           Oldestic (6/-)         H         W           Virginia (7/-)         A         W           Oldestic (6/-)         H         W           Virginia (7/-)         A         W           Maryland (7/-)         A         W           Clemson (4/-)         H         W           Maryland (5/-)         H         W           Duke (5/4)         A         L           S. Carolina (6/-)         H         W           NC State (7/-)         H         W           NC State (7/-)         H         W           S. Carol			

Monogram Winners: Larry Brown, Martin Conlon, Jim Hudock, Harry Jones, Dick Kepley, Dieter Krause, York Larese, Ken Mc-Comb, Doug Moe, Yogi Poteet, Donnie Walsh. TarHeelBlue.com

# RECORDSCAROLINABASKETBALL

1961-62 Record: 8-9; H: 4-2, A: 1-4, N: 3-3 ACC 7-7, Tied 4th Place Coach: Dean Smith

D2	Virginia	н	W	80-46
D5	Clemson	А	W	54-52
D11	Indiana	GR	L	70-76
J6	Notre Dame	CH	W	99-80
J10	Wake Forest	А	L	72-91
J13	Virginia	GR	W	100-71
J15	South Carolina	н	W	81-73
J17	NC State	Н	W	66-56
F3	Duke (-/6)	А	L	57-79
F6	Maryland	А	L	62-79
F10	Wake Forest	Н	L	80-87
F14	NC State	А	L	57-85
North	n-South Doublehead	er		
F16	Clemson	CH	W	69-59
F17	South Carolina	CH	L	82-97
F19	Maryland	Н	W	70-67
F24	Duke (-/8)	Н	L	74-82
ACC	Tournament			
M1	South Carolina	RAL	L	55-57

Scores Since 1953-54 🚅

Monogram Winners: Bruce Bowers, Larry Brown, Charlie Burns, Peppy Callahan, Mike Cooke, Hugh Donohue, Jim Hudock, Harry Jones, Art Katz, Dieter Krause, Bryan Mc-Sweeney, Charlie Shaffer, Richard Vinroot, Donnie Walsh.

	1962-63				
	Record: 15-6; H: 6-2			3-1	
	ACC 10-4, 3				
	Coach: Dea	n Smit	h		
D1	Georgia	н	W	89-65	
D5	Clemson	н	W	64-48	
D8	South Carolina	Α	W	75-65	
D15	Indiana	А	L	76-90	
D17	Kentucky	А	W	68-66	
J2	Yale	н	W	86-77	
J5	Notre Dame	А	W*	76-68	
J9	Wake Forest (10/-)	А	L	70-78	
J14	Maryland (10/-)	А	W	78-56	
J16	NC State	н	W*	67-65	
J19	Virginia	А	W	86-81	
F2	Duke (-/3)	н	L	69-77	
F7	Maryland	н	W	82-68	
F9	Wake Forest	н	L	71-72	
F12	NC State	А	W	68-63	
Nort	h-South Doublehead	ler			
F15	South Carolina	CH	W	78-74	
F16	Clemson	CH	W	79-63	
F20	Virginia	н	W	85-73	
F23	Duke (-/2)	А	L	93-106	
ACC	Tournament				
F28	South Carolina	RAL	W	93-76	
M1	Wake Forest	RAL	L	55-56	
Mon	ogram Winners: Bill	Brown	, Larry	Brown,	
Chai	Charlie Burns, Peppy Callahan, Mike Cooke,				
Billy	Cunningham, Bill Gal	antai, .	Art Ka	tz, Di-	
eter	Krause, Bryan McSwe	eeney,	Yogi	Poteet,	
	Respess, Charlie Sha		-		

	1963-6			
	Record: 12-12; H: 6-2			4-2
	ACC 6-8, 5th Coach: Dear			
	Coach: Dear	1 Smit	n	
D2	South Carolina	н	w	92-87
D3	Clemson	А	L**	64-66
D7	Indiana	CH	W	77-70
D9	Kentucky (-/9)	Α	L	80-100
D14	LSU	Α	W	76-71
D16	Tulane	Α	W	109-81
D18	Georgia	Н	W	99-71
J4	Notre Dame	GR	W	78-68
J9	Wake Forest	Α	L	71-80
J11	Duke (-/9)	Α	L	64-84
J13	Maryland	Н	W	97-88
J15	NC State	Н	W	79-71
J18	Virginia Tech	н	L**	88-90
F3	Virginia	н	W	89-76
F8	Wake Forest	Н	W	81-73
F12	NYU	Α	L	68-69
	h-South Doublehead			
F14		СН	L**	90-97
F15		CH	W	84-81
F18	Maryland	A	L	64-74
F22		А	L	49-51
F24	Virginia	А	L	64-79
F29	Duke (-/4)	н	L	69-104



The 1961-62 team was Dean Smith's first as Carolina's head coach. Hall of Fame coach Larry Brown (kneeling, third from right) was a member of that squad.

<b>ACC</b> M5 M6	Tournament South Carolina Duke (-/4)	RAL RAL		80-63 49-65	
Monogram Winners: Bob Bennett, Bill Brown, Mike Cooke, Billy Cunningham, Bill Galantai, Billy Harrison, Pud Hassel, Ray Hassel, Art Katz, Bryan McSweeney, Ray Respess, Char- lie Shaffer, John Yokley.					
	1964-6	5			
	Record: 15-9; H: 5-2	, <b>A:</b> 4-	5, <b>N:</b> 6-	2	

ACC 10-4, Tied 2nd Place					
	Coach: Dean Smith				
D1	Clemson (13/-)	н	W	77-59	
D3	Georgia (13/-)	А	L	61-64	
D5	S. Carolina (13/-)	А	W	82-71	
D7	Kentucky (13/11)	CH	W	82-67	
D10	Tulane	н	W	111-74	
D12	Indiana	А	L	81-107	
D14	Vanderbilt (-/3)	GR	W	84-78	
Virgi	nia Tech Tourname	nt			
D18	Mississippi State	BL	W	84-80	
D19	Alabama	BL	L	61-66	
D21	Florida	А	L	54-73	
J4	Maryland	А	L	68-76	
J6	Wake Forest	А	L	85-107	
J9	Duke (-/8)	А	W	65-62	
J13	NC State	н	L	62-65	
J16	Virginia	А	W	87-80	
J30	Maryland	н	L	81-90	
F6	NYÚ	GR	W	100-78	
F9	Wake Forest	н	W	107-91	
F17	NC State	А	W	69-68	
Nort	h-South Doublehead	der			
F19	South Carolina	CH	W	76-63	
F20	Clemson	CH	W	86-84	
F23	Virginia	н	W**	105-101	
F27	Duke (-/5)	н	W	71-66	
	Tournament				
M4	Wake Forest	RAL	L	76-92	

Monogram Winners: Bob Bennett, Bill Brown, Billy Cunningham, Tom Gauntlett, Pud Hassel, Ray Hassel, Bob Lewis, Mark Mirken, Ian Morrison, Ray Respess, Jim Smithwick, John Yoklev.

1965-66				
	Record: 16-11; H:	8-2, <b>A:</b>	2-7, N	: 6-2
	ACC 8-6, Tie	ed 3rd F	Place	
Coach: Dean Smith				
D1	Clemson	А	L	74-84
D4	William & Mary	н	W	82-68
D6	Ohio State	А	W	82-72
D8	Richmond	н	W	127-76

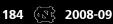


"The Kangaroo Kid" Billy Cunningham was an Academic All-America at Carolina and a member of the Naismith Hall of Fame.

D11	Vanderbilt (-/4)	А	L	72-81
D16	Florida State	н	W	115-80
D18	Florida	CH	W	66-59
D27	Princeton	GR	W	75-61
Triar	ngle Doubleheader			
D30	Utah	RAL	W	90-85
<u>D31</u>	West Virginia	RAL	L	97-102
J3	Maryland	Н	W	67-52
J5	Wake Forest	А	W	99-83
J8	Duke (-/1)	н	L	77-88
J13	NC State	н	W	83-75
J15	Virginia	А	L	69-70
F3	Wake Forest	н	W	115-87
F5	Maryland	А	L	66-77
F7	South Carolina	Н	W	104-70
F9	NYU	А	L	78-83
F12	Virginia Tech	н	L	75-81
F15	NC State	А	L	77-87
Nort	h-South Doublehead	ler		
F18	Clemson	CH	W	70-66

'1
9
7
0
21
7

Monogram Winners: Bob Bennett, Greg Campbell, Ralph Fletcher, Jim Frye, Tom Gauntlett, Dickson Gribble, Ray Hassell, Bob Lewis, Larry Miller, Mark Mirkin, Donnie Moe, Jim Moore, Mike Smith, Jim Smithwick, John Yokley.



**Construction** 

	Record: 26-6; H: 8	8-1, <b>A:</b> 6	-2, <b>N:</b> '	12-3
A	ACC 12-2, Regular-Season & Tournament			
	Champion, NC	AA Fina	I Four	
	Coach: D	ean Smi	th	
01	Clemson (9/-)	н	W	76-65

1966-67

D1	Clemson (9/-)	н	W	76-65
D3	Penn State (9/-)	GR	W	93-63
D9	Tulane (8/-)	н	W	92-69
D13	Kentucky (8/4)	А	W	64-55
D17	NYU (6/-)	GR	W	95-58
Tam	pa Invitational Tourr	namen	t	
D19	Columbia (6/-)	TAM	W	98-66
<u>D20</u>	Florida State (6/-)	TAM	W	81-54
D27	Furman (3/-)	GR	W	101-56
D30	Ohio State (3/-)	CH	W	105-82
J2	Princeton (3/-)	н	L	81-91
J4	Wake Forest (3/-)	А	W	76-74
J7	Duke (3/-)	А	W	59-56
J11	NC State (5/-)	н	W	79-78
J28	Virginia (2/-)	н	W	103-76
F4	Maryland (2/-)	н	W	85-77
F7	Virginia (2/-)	А	W	79-75
F9	Wake Forest (2/-)	н	W	75-73
F11	Ga. Tech (2/-)	А	L	80-82
F14	NC State (2/-)	А	W	77-60
	h-South Doublehead			
F17	S. Carolina (4/-)	CH	W	80-55
<u>F18</u>	Clemson (4/-)	CH	L	88-92
F22	Maryland (5/-)	А	W	79-78
F25	Virginia Tech (5/-)	Н	W	110-78
M1	S. Carolina (3/-)	А	L	57-70
M4	Duke (3/-)	Н	W	92-79
ACC				
M9	NC State (4/-)	GR	W	56-53
M10	Wake Forest (4/-)	GR	W	89-79
M11		GR	W	82-73
	A East Regional			
	Princeton (4/5)	CP	W	78-70
	Boston Coll. (4/9)	CP	W	96-80
	A Final Four			
	Dayton (4/-)	LV	L	62-76
M25	Houston (4/7)	LV	L	62-84

Monogram Winners: Jim Bostick, Joe Brown, Bill Bunting, Rusty Clark, Ralph Fletcher, Jim Frye, Tom Gauntlett, Dick Grubar, Bob Lewis, Larry Miller, Mark Mirken, Donnie Moe, Gerald Tuttle.



Larry Miller was named ACC Player of the Year in 1967 and 1968.

1967-68					
Record: 28-4; H: 8-1, A: 6-2, N: 14-1					
AC	C 12-2, Regular-Sea			ament	
	Champion, NCA				
	Coach: Dear	n Smit	h		
D2	Virginia Tech (4/-)	н	W	89-76	
D6	Kent State (5/-)	н	W	107-83	
D9	Vanderbilt (5/8)	А	L	76-89	
D12	Kentucky (5/4)	GR	W	84-77	
D16	Princeton (7/10)	GR	W	71-63	
Far \	Nest Classic				
D28	Stanford (5/-)	PO	W	87-78	
D29	Utah (5/7)	PO	W	86-84	
D30	Oregon St. (5/-)	PO	W	68-61	
J3	Wake Forest (3/-)	Н	W	74-62	
J6	Duke (3/-)	н	W	75-72	
J10	NC State (3/-)	А	W	68-66	
J13	Clemson (3/-)	А	W	115-83	
J27	Ga. Tech (3/-)	СН	W	82-54	
F1	Florida State (3/-)	Ĥ	W	86-80	
F3	Maryland (3/-)	А	W	73-67	
F6	Virginia (3/-)	н	W	108-64	
F8	Wake Forest (3/-)	А	W	80-60	
F10	Virginia Tech (3/-)	А	W	80-70	
F12	NC State (3/-)	н	W	96-84	
Nort	h-South Doublehead	er			
F16	Clemson (3/-)	CH	w	96-74	
F17	S. Carolina (3/-)	CH	Ŵ	84-80	
F21	Maryland (3/-)	H	W	83-60	
F24	Virginia (3/-)	А	W	92-74	
F28	S. Carolina (3/-)	н	L	86-87	
M2	Duke (3/10)	A	_ L***	86-87	
ACC	Tournament				
M7	Wake Forest (5/-)	СН	W	83-70	
M8	S. Carolina (5/-)	CH	W*	82-79	
M9	NC State (5/-)	CH	w	87-50	
	A East Regional				
	St. Bonaventure (4/3)	RAL	W	91-72	
M16	Davidson (4/8)	RAL	w	70-66	
	A Final Four				
	Ohio State (4/-)	LA	W	80-66	
M23		LA	Ľ	55-78	
			-		

Monogram Winners: Joe Brown, Bill Bunting, Rusty Clark, Jim Delany, Ralph Fletcher, Eddie Fogler, Jim Frye, Dick Grubar, Larry Miller, Charles Scott, Gerald Tuttle, Ricky Webb, Gra Whitehead.

	1968-69			
	Record: 27-5; H: 9-0,			
AC	C 12-2, Regular-Seas			ament
	Champion, NCAA			
	Coach: Dear	n Smith	٦	
D2	Oregon (2/-)	GR	w	89-78
D3	Oregon (2/-)	н	W	106-73
D7	Kentucky (2/3)	А	W	87-77
D9	Vanderbilt (2/12)	CH	W	100-78
D16	Clemson (2/-)	Н	W	90-69
D17	Virginia (2/-)	Н	W	94-67
	C Holiday Festival			
D27	Villanova (2/8)	MSG		69-61
D28	St. John's (N.Y.) (2/-)	MSG		70-72
D30	Princeton (2/-)	MSG		103-76
J4	Duke (4/-)	Н	W	94-70
J8	NC State (2/-)	н	W	83-63
J11	Virginia Tech (2/-)	Н	W	99-77
J14	Ga. Tech (2/-)	А	W	101-70
J18	Wake Forest (2/-)	А	W	94-89
F1	Maryland (2/-)	Н	W	107-87
F4	Virginia (2/-)	А	W	99-76
F6	Wake Forest (2/-)	Н	W	84-76
F8	Florida State (2/-)	GR	W	100-82
F10	NC State (2/-)	A	W	85-62
	h-South Doublehead			
F14	S. Carolina (2/-)	CH	L	66-68
F15		CH	W	107-81
F19	Maryland (3/-)	A	W	88-86
F22	The Citadel (3/-)	н	W	106-59
F26	S. Carolina (2/8)	A	w	68-62
M1	Duke (2/-) Tournament	A	L	81-87
M6	Clemson (4/-)	СН	w	94-70
M7	Wake Forest (4/-)	CH	Ŵ	80-72
M8	Duke (4/-)	CH	Ŵ	85-74
	A East Regional	СП	vv	00-74
	Duquesne (4/9)	CP	w	79-78
	Davidson (4/5)	CP	Ŵ	87-85
	A Final Four	51		07-05
M20		LV	L	65-92
	Drake (4/11)	LV	L I	84-104
IVIZZ		2	-	04-104



Steve Previs drives to the hoop in the 1971 NIT semifinal against Duke. The Tar Heels won the '71 NIT championship.

Monogram Winners: Joe Brown, Bill Bunting, Dave Chadwick, Rusty Clark, Lee Dedmon, Jim Delany, Don Eggleston, Eddie Fogler, Dale Gipple, Dick Grubar, Charles Scott, Gerald Tuttle, Richard Tuttle, Ricky Webb.

1969-70							
	Record: 18-9; H: 7-2, A: 6-3, N: 5-4						
A	ACC 9-5, Tied 2nd Place; NIT Participant						
	Coach: Dea	in Smi	th				
D1	Fla. Southern (7/-)	н	W	112-47			
D3	Mercer (7/-)	Н	W	100-52			
D8	Kentucky (7/2)	CH	L	87-94			
D13		GR	W	86-75			
D16	Virginia (5/-)	А	W	80-76			
D20	Tulane (7/-)	А	W	96-87			
D22	Rice (7/-)	А	W	99-87			
	olina Classic						
D29	Harvard (4/-)	GR	W	92-74			
<u>D30</u>	Bowling Green (4/-)	GR	W	89-72			
J3	Rice (4/-)	CH	W	98-72			
J5	S. Carolina (4/3)	А	L	52-65			
J7	NC State (4/10)	А	W	78-69			
J10	Duke (4/19)	н	W	86-78			
J15	Clemson (7/-)	А	W	96-91			
J17	Wake Forest (7/-)	н	L	90-91			
J31	Maryland (9/-)	А	W	77-69			
F3	Virginia (9/-)	н	W	87-72			
F5	Wake Forest (7/-)	А	L	85-88			
F9	NC State (7/5)	н	W	88-86			
Nort	h-South Doublehead	der					
F13	Clemson (10/-)	CH	W	110-66			
F14	Ga. Tech (10/-)	CH	L	95-104			
F18	Maryland (13/-)	Н	W	90-83			
F21	S. Carolina (13/4)	н	L	62-79			
	Va. Tech (19/-)	н	W	98-70			
F28		А	L	83-91			
ACC	Tournament						
M5	Virginia	CH	L	93-95			
Nati	onal Invitation Tour	namer	ıt				
M14	M14 Manhattan MSG L 90-95						

Monogram Winners: Dave Chadwick, Bill Chamberlain, Bill L. Chambers, Craig Corson, Lee Dedmon, Jim Delany, Mike Earey, Don Eggleston, Eddie Fogler, Dale Gipple, Kim Huband, Steve Previs, Charles Scott, Richard Tuttle, Dennis Wuycik.

	1970-71				
	Record: 26-6; H: 9-0	), <b>A:</b> 4-	4, N:	13-2	
	ACC 11-3, Regular-S	eason	Chan	npion	
	NIT CHAN	<b>IPION</b>			
	Coach: Dea	an Smi	th		
D1	East Tenn. State	н	W	109-79	
D5	William & Mary	А	W	101-72	
D12	Creighton	CH	W	106-86	
D15	Virginia	Н	W	80-75	
Big Four Tournament					
D18	NC State (20/-)	GR	L	70-82	
D19	Duke (20/-)	GR	W	83-81	

D22	Utah (20/-)	А	L	86-105
D29	Penn State (17/-)	GR	W	73-57
D30	Northwestern	GR	W	98-74
J2	Tulane	CH	W	101-79
J4	S. Carolina (-/2)	Н	W	79-64
J9	Duke (20/-)	Н	W	79-74
J14	Clemson (15/-)	Н	W	92-72
J16	Wake Forest (15/-)	Α	L	84-96
J30	Maryland (20/-)	Н	W	105-79
F4	Wake Forest (16/-)	н	W	93-75
F8	NC State (16/-)	Α	W	65-63
Nort	n-South Doublehead	er		
F12	Ga. Tech (11/-)	CH	W	87-58
F13	Clemson (11/-)	CH	W	86-48
F17	Maryland (8/-)	Α	W	100-76
F20	S. Carolina (8/7)	Α	L	66-72
F22	Florida State (8/-)	н	W	70-61
F27	Virginia (13/-)	А	W	75-74
М3	NC State (12/-)	н	W	97-81
M6	Duke (12/-)	А	L	83-92
ACC	Tournament			
M11		GR	W	76-41
	Virginia (13/-)	GR	W	78-68
	S. Carolina (13/6)	GR	L	51-52
Natio	onal Invitation Tourn	amen	t	
M20	Massachusetts (13/-)	MSG		90-49
M22		MSG		86-79
	Duke (13/-)	MSG		73-67
M27	Ga. Tech (13/-)	MSG	W	84-66

Monogram Winners: John Austin, Dave Chadwick, Bill Chamberlain, Bill L. Chambers, Craig Corson, John Cox, Lee Dedmon, Don Eggleston, Dale Gipple, Kim Huband, Donn Johnston, George Karl, Steve Previs, Richard Tuttle, Dennis Wuycik.

	1971-72					
	Record: 26-5; H: 9-0, A: 4-4, N: 13-1					
A	ACC 9-3, Regular-Season & Tournament					
	Champion, NCAA Coach: Dear					
	Coach: Dear	Smu	1			
02	Rice (2/-)	н	W	127-69		
04	Pittsburgh (2/-)	А	W	90-75		
D6	Princeton (2/-)	А	L	73-89		
D11	Virginia Tech (3/-)	Н	W	93-60		
	our Tournament					
D17	Wake Forest (4/-)	GR	W	99-76		
D18	NC State (4/-)	GR	W	99-68		
027	Harvard (4/-)	CH	W	96-78		
Suga	ar Bowl Tournament					
D29	St. Joseph's (Pa.) (4/-)	NOM	W	93-77		
030	Bradley (4/-)	NOM	W	75-69		
J8	Furman (3/-)	н	W	118-66		
J12	Clemson (3/-)	А	W	81-61		
J15	Virginia (3/8)	A	W	85-79		
J19	Wake Forest (3/-)	Н	W	92-77		
J22	Duke (3/-)	Α	L	74-76		
J29	Maryland (3/18)	Н	W	92-72		
-3	Wake Forest (4/-)	A-GR	W	71-59		
-7	NC State (4/-)	н	W	101-78		

] J J J

J

#### 2008-09

TarHeelBlue.com>

#### RECORDS E B D

Nort	h-South Doublehead	er		
F11	Clemson (3/-)	CH	W	73-50
<u>F12</u>	Ga. Tech (3/-)	CH	W	118-73
F16	Maryland (3/19)	А	L*	77-79
F19	Notre Dame (3/-)	MSG	W	99-74
F23	Ga. Tech (5/-)	н	W	87-66
F26	Virginia (5/13)	н	W	91-78
F29	NC State (5/-)	А	L	84-85
M4	Duke (3/-)	н	W	93-69
ACC	Tournament			
M10	Duke (3/-)	GR	W	63-48
M11	Maryland (3/13)	GR	W	73-64
NCA	A East Regional			
M16	S. Carolina (2/6)	MO	W	92-69
M18	Pennsylvania (2/3)	MO	W	73-59
NCA	A Final Four			
M23	Florida State (2/10)	LA	L	75-79
M25	Louisville (2/4)	LA	W	105-91

Scores Since 1953-54 💞

Monogram Winners: Bill Chamberlain, Bill L. Chambers, Craig Corson, Darrell Elston, Ray Hite, Kim Huband, Donn Johnston, Bobby Jones, George Karl, Robert McAdoo, John O'Donnell, Steve Previs, Dennis Wuycik.

### 1972-73

Record: 25-8; H: 6-3, A: 5-2, N: 14-3 ACC 8-4, 2nd Place; NIT Semifinalist Coach: Dean Smith

N25	St. Thomas (Fla.)	н	w	107-62
D2	Pittsburgh	н	W	99-70
D5	Dartmouth	GR	w	128-86
D9	Va. Tech (13/-)	СН	w	96-82
D11	Kentucky (13/8)	LV	w	78-70
	Four Tournament		••	
D15	Duke (11/-)	GR	w	91-86
D16	NC State (11/6)	GR	Ľ	61-68
D22	California (13/-)	A	W	64-61
	bow Classic			
D28	Utah (11/-)	HON	W	73-61
D29	Washington (11/-)	HON	W	89-72
D30	Louisville (11/-)	HON	W	89-86
J4	Furman (9/-)	CH	W	100-67
J6	Nebraska (9/-)	GR	W	79-62
J10	Clemson (7/-)	н	W	92-58
J17	Wake Forest (4/-)	A-GR	W	99-80
J20	Duke (4/-)	н	W	82-71
J25	Virginia (3/-)	н	L	78-84
J27	Maryland (3/4)	А	L	88-94
J31	Wake Forest (8/-)	н	W	69-51
F5	NC State (8/2)	А	L	73-76
Nort	h-South Doublehead	ler		
F9	Ga. Tech (6/-)	CH	W	107-72
F10	Clemson (6/-)	CH	W	84-69
F14	Maryland (6/10)	н	W	95-85
F17	Florida State (6/-)	MSG	W	91-79
F21	Miami (Ohio) (6/-)	н	L	92-102
F24	Virginia (6/-)	А	W	76-68
F27	NC State (6/2)	н	L	78-82
M3	Duke (7/-)	А	W	72-70
ACC	Tournament			
M8	Wake Forest (8/-)	GR	L*	52-54
	onal Invitation Tourn			
M17	Oral Roberts (11/-)	MSG		82-65
M20	Massachusetts (11/-)	MSG		73-63
M24	Notre Dame (11/-)	MSG		71-78
M25	Alabama (11/-)	MSG	W	88-69

Monogram Winners: Mickey Bell, Bill B. Chambers, Darrell Elston, Ray Harrison, Ray Hite, Brad Hoffman, Donn Johnston, Bobby Jones, George Karl, Mitch Kupchak, John O'Donnell, Ed Stahl, Charles Waddell, Donald Washington.

1973-74

rticipant

97-74 74-70

103-48 101-84 81-63 83-78 112-72 77-78 84-75 102-90 87-75

95-78

73-71

	Record: 22-6; H: 9-1, A: 5-2, N: 8-3						
	A	CC 9-3, Tied 2nd Plac Coach: Dear			ticipar		
		Coacii. Deal	1 3111				
	D1	Houston (5/14)	GR	W	97		
	D5	California (5/-)	Н	W	74		
	D8	Vermont (5/-)	Н	W	103		
	D10	Kentucky (5/10)	GR	W	101		
	D15	E. Tennessee St. (5/-)	Н	W	81		
	D20	Virginia Tech (4/-)	СН	W	83		
	D28	St. Thomas (Fla.) (4/-)	Α	W	112		
	Big Four Tournament						
	J4	NC State (4/5)	GR	L	77		
	<u>J5</u>	Duke (4/-)	GR	W	84		
	J9	Clemson (5/-)	Α	W	102		
	J12	Virginia (5/-)	А	W	87		
1	J16	Wake Forest (5/-)	Н	W	95		
	J19	Duke (5/-)	А	W	73		



Walter Davis was a six-time **NBA All-Star with Phoenix.** 

J22	NC State (5/3)	н	L	80-83			
J26	Maryland (4/5)	н	W	82-73			
J30	Wake Forest (4/-)	Α	W	77-67			
F2	Clemson (4/-)	Н	W	61-60			
Nort	h-South Doublehead	ler					
F8	Furman (4/-)	CH	W	95-69			
F9	Ga. Tech (4/-)	CH	W	112-70			
F13	Maryland (4/6)	А	L	80-91			
F16	Florida State (4/-)	GR	W	104-85			
F20	Miami (Ohio) (6/-)	н	W	83-69			
F23	Virginia (6/-)	н	W	94-61			
F26	NC State (6/1)	Α	L	72-83			
M2	Duke (4/-)	н	W*	96-92			
ACC	Tournament						
M7	Wake Forest (6/-)	GR	W	76-62			
M8	Maryland (6/4)	GR	L	85-105			
Natio	National Invitation Tournament						
M16	Purdue (8/-)	MSG	θL	71-82			

Monogram Winners: Mickey Bell, Bruce Buckley, Bill B. Chambers, Geff Crompton, Walter Davis, Darrell Elston, Dave Hanners, Ray Harrison, Ray Hite, Brad Hoffman, Bobby Jones, John Kuester, Mitch Kupchak, Tommy LaGarde, John O'Donnell, Tony Shaver, James Smith, Ed Stahl, Charles Waddell

	1974-75							
	Record: 23-8; H: 9-1	, <b>A:</b> 6	-3, N:	0-4				
ACC	ACC 8-4, Tied 2nd Place, Tournament Cham-							
	pion; NCAA Final 16							
	Coach: Dear	n Smit	h					
NICO								
N30	St. Thomas (Fla.) (11/-)	H H	W W	101-74				
D4	E. Tennessee St. (9/-)		W	93-71				
D7	Houston (9/20)	A		96-87				
D9	Kentucky (9/15)	LV	L	78-90				
D21	Yale (10/-)	A	W	70-53				
D28	Utah (8/-)	GR	W	94-91				
	Four Tournament	~ ~						
J3	Duke (8/-)	GR	L*	96-99				
<u>J4</u>	NC State (8/1)	GR	<u>L</u>	67-82				
J9	Clemson (15/-)	н	W	74-72				
J11	Howard (15/-)	Н	W	109-67				
J15	Wake Forest (14/-)	А	W	80-78				
J18	NC State (14/4)	А	L*	85-88				
J22	Virginia (14/-)	Н	W	85-70				
J25	Maryland (14/2)	А	W	69-66				
J29	Wake Forest (10/-)	н	W	101-91				
F1	Clemson (10/-)	А	L	72-80				
F3	S. Florida (10/-)	Н	W	79-72				
	h-South Doublehead							
F7	Furman (12/-)	СН	W	86-81				
F8	Ga. Tech (12/-)	CH	W	111-81				
F12	Duke (11/-)	н	W	78-70				
F15	Maryland (11/3)	Н	L	74-96				
F17	Va. Tech (11/-)	Α	W	87-75				
F22	Virginia (13/-)	Α	L	62-65				
F25	NC State (13/7)	Н	W	76-74				
M1	Duke (14/-)	Α	W	74-70				
ACC	Tournament							
M6	Wake Forest (12/-)	GR	W*	101-100				
M7	Clemson (12/14)	GR	W*	76-71				

M8 NC State (12/8) NCAA East Regional	GR	W	70-66
M15 New Mexico St. (7/-)	CH	W	93-69
M20 Syracuse (6/20)	PR	L	76-78
M22 Boston Coll. (6/-)	PR	W	110-90


Monogram Winners: Mickey Bell, Bruce

Buckley, Bill B. Chambers, Woody Coley, Wal-ter Davis, Phil Ford, Dave Hanners, Eric Harry, Brad Hoffman, John Kuester, Mitch Kunchak B

Brad Hoffman, John Kuester, Mitch Kupchak, Tommy LaGarde, Ed Stahl, Tom Zaliagiris.					
	1975-7	6			
	Record: 25-4; H: 8-1		0. N: 6	-3	
ACC	C 11-1, Regular-Seaso				
	Tournament Pa				
	Coach: Dear				
N29	Howard (5/-)	н	w	115-75	
D4	Seton Hall (4/-)	MSG		75-63	
D6	Virginia Tech (4/-)	Н	Ŵ	88-75	
D8	Kentucky (4/7)	СН	w	90-77	
D20	E. Tennessee St. (4/-)	A	Ŵ	104-67	
D22	South Florida (4/-)	A	W	70-64	
	Four Tournament				
J2	Wake Forest (3/-)	GR	L	88-95	
J3	Duke (3/-)	GR	w	77-74	
J5	Yale (3/-)	H	W	81-42	
J7	Clemson (6/-)	A	Ŵ	83-64	
J10	Virginia (6/-)	A	W	85-82	
J14	Wake Forest (7/5)	Н	W	99-75	
J17	Duke (7/-)	А	W	89-87	
J18	NC State (7/13)	Н	L	67-68	
J25	Maryland (5/2)	н	W*	95-93	
J28	Wake Forest (4/-)	А	W*	88-85	
J31	Clemson (4/-)	н	W	79-64	
F4	Detroit Mercy (4/-)	А	W	91-76	
Nort	h-South Doublehead	er			
F6	Ga. Tech (4/-)	СН	W	79-74	
F7	Furman (4/-)	СН	W	97-64	
F11	Maryland (3/4)	А	W	81-69	
F14	Tulane (3/-)	А	W****	113-106	
F18	Miami (Ohio) (3/-)	А	W	77-75	
F21	Virginia (3/-)	н	W	73-71	
F24	NC State (3/15)	А	W	91-79	
F28	Duke (4/-)	Н	W	91-71	
ACC	Tournament				
M5	Clemson (4/-)	CC	W	82-74	
M6	Virginia (4/-)	CC	L	62-67	
	A Mideast Regional				
M13	Alabama (5/8)	DT	L	64-79	
	Manager Million and Duallas Deadlas. Desca				

Monogram Winners: Dudley Bradley, Bruce Buckley, Bill B. Chambers, Woody Coley, Walter Davis, Phil Ford, Dave Hanners, Eric Harry, John Kuester, Mitch Kupchak, Tommy LaGarde, Loren Lutz, Keith Valentine, Randy Wiel, Tom Zaliagiris.

Sally Sathe



Phil Ford enters the season as UNC's all-time leading scorer.

1976-77							
	Record: 28-5; H: 7-1						
A	CC 9-3, Regular-Seas						
	Champion; NCA			t			
	Coach: Dear	n Smit	h				
	our Tournament						
<b>ыд г</b> N26	NC State (3/15)	GR	w	78-66			
N27	Wake Forest (3/-)	GR	L*	96-97			
D1	Marshall (9/-)	H	W	90-70			
D6	Michigan St. (9/-)	A	Ŵ	81-58			
D11	Va. Tech (12/-)	RN	Ŵ	81-77			
D20	BYU (11/-)	н		113-93			
	Vest Classic		••	110 00			
D27	Oral Roberts (10/-)	PO	w	100-84			
D29	Oregon (9/-)	PO	W	86-60			
D30	Weber State (9/-)	PO	w	75-54			
J5	Clemson (6/16)	GR	W	91-63			
J8	Virginia (6/-)	Н	W	91-67			
J13	Wake Forest (5/7)	А	W	77-75			
J15	Duke (5/-)	н	W	77-68			
J19	NC State (4/-)	А	L	73-75			
J22	Maryland (4/13)	А	W	71-68			
J26	Wake Forest (4/10)	Н	L	66-67			
J29	Clemson (4/19)	А	L	73-93			
Nort	h-South Doublehead	ler					
F4	Ga. Tech (13/-)	CH	W	98-74			
F5	Furman (13/-)	CH	W	88-71			
F9	Maryland (14/-)	Н	W	97-70			
F12	Tulane (14/-)	GR	W	106-94			
F16	S. Florida (13/-)	н	W	100-65			
F20	Virginia (13/-)	Α	W	66-64			
F23	NC State (9/-)	Н	W	90-73			
F26	Duke (9/-)	А	W	84-71			
F27	Louisville (9/10)	СН	W	96-89			
ACC							
M4	NC State (6/-)	GR	W	70-56			
M5	Virginia (6/-)	GR	W	75-69			
	A East Regional						
M12	Purdue (4/-)	RAL	W	69-66			
M17	Notre Dame (5/10)	CP	W	79-77			
	M19 Kentucky (5/13) CP W 79-72						
	A Final Four	~	14/	04.00			
	UNLV (5/4)	OM	w	84-83			
M28	Marquette (5/7)	OM	L	59-67			

Monogram Winners: Dudley Bradley, Bruce Buckley, Dave Colescott, Woody Coley, Walter Davis, Ged Doughton, Phil Ford, Steve Krafcisin, John Kuester, Tommy LaGarde, Mike O'Koren, John Virgil, Randy Wiel, Jeff Wolf, Rich Yonakor, Tom Zaliagiris.

1977-78					
	Record: 23-8; H: 10-0				
ACC	9-3, Regular-Season	Char	npion;	NCAA	
	Tournament Pa	rticipa	ant		
	Coach: Dean	Smit	n		
N28	Oregon State (1/-)	CH	W	94-63	
N30	Oregon State (2/-)	Н	W	90-64	
Big F	our Tournament				
D2	Duke (2/-)	GR	W	79-66	
<u>D3</u>	NC State (2/-)	GR	W	87-82	
D7	Wm. & Mary (2/-)	A	L	75-78	
D10	Rochester (2/-)	Н	W	101-43	
D17	Cincinnati (5/6)	GR	W	67-59	
D23	Tulane (3/-)	A	W	108-103	
Rain	bow Classic				
D28	Brigham Young (2/-)	HON	W	94-81	
D29	Texas Tech (2/-)	HON	W	88-76	
<u>D30</u>	Stanford (2/-)	HON		92-61	
J4	Clemson (2/-)	A	W*	79-77	
J7	Virginia (2/13)	A	W	76-61	
J14	Duke (2/-)	A	L	84-92	
J15	Wake Forest (2/-)	Н	W	71-69	
J18	NC State (5/-)	Н	W	69-64	
J21	Maryland (5/-)	н	W	85-71	
J26	Wake Forest (3/-)	A	L	62-71	
J28	Clemson (3/-)	н	W	98-64	
J30	Mercer (3/-)	Н	W	73-70	
North	n-South Doublehead	ər			
F3	Furman (6/-)	CH	L	83-89	
F4	Va. Tech (6/-)	CH	W	101-88	
F8	Maryland (7/-)	A	W	66-64	
F11	Rutgers (7/-)	MSG	W	74-57	
F12	Providence (7/20)	A	L	59-61	
F15	Kent State (11/-)	н	W	92-59	
F18	Virginia (11/-)	н	W	71-54	
F23	NC State (8/-)	A	L	67-72	
F25	Duke (8/13)	н	W	87-83	
ACC	Tournament				
M2	Wake Forest (10/-)	GR	L	77-82	



Dean Smith was honored as an ACC Legend at the 2008 ACC Tournament in Charlotte.

1978 NCAA West RegionalM11 San Francisco (11/20)TP L 64-68

Monogram Winners: Dudley Bradley, Pete Budko, Dave Colescott, Geff Crompton, Ged Doughton, Phil Ford, Mike O'Koren, Mike Pepper, John Virgil, Randy Wiel, Jeff Wolf, Al Wood, Rich Yonakor, Tom Zaliagiris.

#### 1978-79

Record: 23-6; H: 9-0, A: 5-3, N: 9-3 ACC 9-3, Regular-Season & Tournament Champion; NCAA Tournament Participant Coach: Dean Smith

	Northwestern	А	W	97-67
	Four Tournament	00	w	70 55
D1 D2	Wake Forest (14/-)	GR GR		73-55
D2 D4	Duke (14/1) Detroit Mercy (14/-)	H	W	<u>68-78</u> 93-76
		н	W	
D9 D16	Jacksonville (14/-)	н	W	85-56 70-69
D16	Michigan St. (13/3)		W	
	Cincinnati (6/-) ak Classic	A	vv	62-59
D29		RO	w	00.07
	Dartmouth (5/-)			86-67
<u>D30</u>	Niagara (5/-)	RO	W	121-69
J3	Clemson (5/-)	GR	W	90-68
J6	Virginia (3/-)	н	W**	86-74
J10	Wake Forest (3/-)	A	L	56-59
J13	Duke (3/7)	н	W	74-68
J14	Arkansas (3/10)	GR	W	63-57
J17	NC State (2/14)	А	W	70-69
J20	Maryland (2/19)	А	W	54-53
J25	Wake Forest (2/-)	н	W	76-69
J27	Clemson (2/-)	А	L	61-66
Nort	h-South Doublehead	ler		
F2	Furman (4/-)	CH	L	70-83
F3	Virginia Tech (4/-)	CH	W*	92-80
F7	Maryland (6/-)	н	W	76-67
F10	Providence (6/-)	CH	W	89-55
F14	Wm. & Mary (4/-)	н	W	85-60
F17	Virginia (4/-)	А	W	66-57
F22	NC State (4/-)	н	W	71-56
F24	Duke (4/6)	А	L	40-47
ACC				
M2	Maryland (7/-)	GR	W	102-79
M3	Duke (7/5)	GR	Ŵ	71-63
	A East Regional			
	Pennsylvania (3/-)	RAL	L	71-72

Monogram Winners: Jimmy Black, Dudley Bradley, Chris Brust, Pete Budko, Dave Colescott, Ged Doughton, Eric Kenny, Mike O'Koren, Mike Pepper, John Virgil, Randy Wiel, Jeff Wolf, Al Wood, Rich Yonakor.

<b>CAROLIN</b>	JABASI		á	ΒA	E	LREC	0	R	DS	
1979-80	D2 Mercer (13/-)	н	W	89-74	D3	Tulsa (1/9)	н	W	78-70	
Record: 21-8; H: 8-1, A: 5-4, N: 8-3	Big Four Tournament					South Florida (1/-)	н	W	75-39	

ACC 9-5, Tied 2nd Place;							
	NCAA Tournament Participant						
	Coach: Dean	Smit	٦				
Bia F	Big Four Tournament						
N30	NC State (6/-)	GR	W	97-84			
D1	Duke (6/3)	GR	L	74-86			
D3	South Florida (6/-)	SP	W	93-62			
D8	Cincinnati (8/-)	GR	W	68-63			
D15	Detroit Mercy (8/-)	н	W	90-72			
D22	Indiana (8/5)	А	W	61-57			
J2	Clemson (6/-)	А	L	76-93			
J5	Virginia (6/13)	Α	L	82-88			
J7	Mercer (6/-)	А	W	81-63			
J9	Wake Forest (15/-)	н	W	72-68			
J12	Duke (15/1)	А	W	82-67			
J14	Ga. Tech (15/-)	GR	W	54-53			
J16	NC State (9/16)	Н	W	67-64			
J20	Maryland (9/16)	Н	L	86-92			
J23	Wake Forest (13/-)	Α	W	73-61			
J26	Clemson (13/12)	Н	W	73-70			
J29	Wm. & Mary (13/-)	Н	W	71-61			
	n-South Doublehead	er					
F1	The Citadel (11/-)	CH	W	51-40			
F2	Furman (11/-)	CH	W	75-63			
F4	Yale (11/-)	н	W	85-74			
F7	Maryland (11/7)	A	L	69-70			
F11	Ga. Tech (11/-)	A	W	60-50			
F14	Rutgers (11/-)	MSG		73-70			
F16	Virginia (11/-)	н	W	68-51			
F20	NC State (8/-)	A	L	50-63			
F23	Duke (8/17)	н	W	96-71			
ACC	Tournament						
F28	Wake Forest (10/-)	GR	W	75-62			
F29	Duke (10/-)	GR	L	61-75			
	A Midwest Regional						
M9	Texas A&M (15/-)	DN	L**	61-78			
Mon	Monogram Winners: Jimmy Black, Jim Brad-						
	Chris Brust, Pete Bud						

scott, Eric Kenny, Mike O'Koren, Mike Pepper, John Virgil, Jeff Wolf, Al Wood, James Worthy, Rich Yonakor.

1980-81					
Record: 29-8; H: 7-2, A: 8-2, N: 14-4					
ACC 10-4, 2nd Place, Tournament Champion;					
NCAA Fi	nalist				
Coach: Dea	an Smi	th			
Great Alaska Shootout					
N28 AK-Anchorage (13/-)	Α	W	69-50		
N29 Georgetown (13/16)	AN	W	83-71		
N30 Arkansas (13/20)	AN	W	64-58		

D2	Mercer (13/-)	н	W	89-74
	Four Tournament			
D5	Duke (10/-)	GR	W	78-76
D6	Wake Forest (10/-)	GR	L	71-82
D13	S. Florida (10/-)	GR	W	73-64
D20	Indiana (8/11)	Н	W	65-56
D22	Rutgers (8/-)	CH	W	71-64
Wins	ston Tire Holiday Cla	ssic		
D29	Louisville (6/-)	LA	W	86-64
D30	Minnesota (6/-)	LA	L	60-76
J3	Kansas (6/-)	KC	L	55-56
J7	Maryland (16/8)	Н	W	75-66
J10	Virginia (16/3)	Α	L	57-63
J14	NC State (17/-)	Н	W	73-70
J17	Duke (17/-)	Н	W	80-65
J22	Wake Forest (17/3)	Α	W	74-60
J24	Ga. Tech (17/-)	н	W	100-60
J28	Clemson (12/-)	Α	W	61-47
J31	NC State (12/-)	Α	W	57-54
F3	Virginia (12/1)	Н	L*	79-80
Nort	h-South Doublehead	er		
F6	St. Joseph's (Pa.) (11/-)	CH	W	87-64
<u>F7</u>	Furman (11/-)	CH	W	79-64
F11	Wake Forest (10/7)	Н	L	68-84
F15	Maryland (10/19)	Α	W	76-63
F18	Wm. & Mary (13/-)	Α	W	81-55
F21	Clemson (13/-)	н	W	75-61
F25	Georgia Tech (11/-)	А	W	76-51
F28	Duke (11/-)	Α	L*	65-66
ACC	Tournament			
M5	NC State (12/-)	CC	W	69-54
M6	Wake Forest (12/11)	CC	W	58-57
M7	Maryland (12/20)	CC	W	61-60
	A West Regional			
	Pittsburgh (6/-)	EP	W	74-57
M19	Utah (6/14)	А	W	61-56
	Kansas State (6/-)	SLC	W	82-68
	A Final Four			
	Virginia (6/5)	PS	W	78-65
M30	Indiana (6/9)	PS	L	50-63

Monogram Winners: Jeb Barlow, Jimmy Black, Jim Braddock, Chris Brust, Pete Budko, Matt Doherty, Cecil Exum, Eric Kenny, Timo Makkonen, Mike Pepper, Sam Perkins, Dean Shaffer, Al Wood, James Worthy.

1981-82					
Record: 32-2; H: 9	Record: 32-2; H: 9-1, A: 7-1, N: 16-0				
ACC 12-2, Regular-Season &					
Tournament	Champ	ion			
NCAA Ch	ampio	n			
Coach: De					
N28 Kansas (1/-)	CH	W	74-67		
N30 S. California (1/-)	GR	W	73-62		


D19	Rutgers (1/-)	MSG	W	59-36
D26	Kentucky (1/2)	ML	W	82-69
Cabl	e Car Classic			
D28	Penn State (1/-)	SC	W*	56-50
<u>D29</u>	Santa Clara (1/-)	Α	W	76-57
J4	Wm. & Mary (1/-)	Н	W	64-40
J6	Maryland (1/-)	А	W	66-50
J9	Virginia (1/2)	Н	W	65-60
J13	NC State (1/12)	А	W	61-41
J16	Duke (1/-)	А	W	73-63
J21	Wake Forest (1/-)	Н	L	48-55
J23	Ga. Tech (1/-)	А	W	66-54
J27	Clemson (2/-)	Н	W	77-72
J30	NC State (2/17)	Н	W	58-44
F3	Virginia (2/3)	А	L	58-74
Nort	h-South Doublehead			
F5	Furman (2/-)	CH	W	96-69
F6	The Citadel (2/-)	CH	W	67-46
F11	Maryland (2/-)	н	W	59-56
F14	Georgia (2/-)	GR	W	66-57
F17	Wake Forest (2/14)	A-GR		69-51
F20	Clemson (2/-)	А	W	55-49
F24	Ga. Tech (2/-)	н	W	77-54
F27	Duke (2/-)	н	W	84-66
ACC	Tournament			
M5	Ga. Tech (1/-)	GR	W	55-39
M6	NC State (1/-)	GR	W	58-46
M7	Virginia (1/3)	GR	W	47-45
	A East Regional			
	James Madison (1/-)	CH	W	52-50
	Alabama (1/13)	RAL	W	74-69
M21	Villanova (1/-)	RAL	W	70-60
NCA	A Final Four			
M27		NO	W	68-63
M29	Georgetown (1/6)	NO	W	63-62

Scores Since 1953-54

Monogram Winners: Jeb Barlow, Jimmy Black, Jim Braddock, John Brownlee, Chris Brust, Matt Doherty, Cecil Exum, Michael Jordan, Timo Makkonen, Warren Martin, Sam Perkins, Buzz Peterson, Lynwood Robinson, Dean Shaffer, James Worthy.


1982-83				
	Record: 28-8; H: 8-1,			
ACC	12-2, Regular-Seaso		mpion	; NCAA
	Final Eig Coach: Dear			
	Coach: Dear	i Smiu	1	
N20	St. John's (N.Y.) (3/19)	SF	L*	74-78
N27	Missouri (3/15)	SL	Ē	60-64
N30	Tulane (3/-)	н	W***	70-68
D4	LSU (15/-)	ML	W	47-43
D11	Santa Clara (17/-)	GR	W	79-56
Oil C	ity Classic			
D17	Tulsa (17/-)	Α	L	74-84
D18	Texas-Pan Am. (17/-)	TUL	W	106-50
D21	Chattanooga (17/-)	А	W	73-66
	bow Classic			
D28	Texas Tech	HON		79-47
D29	Oklahoma	HON		77-69
D30	Missouri (-/12)	HON		73-58
J5	Rutgers (18/-)	GR	W	86-69
J8	Syracuse (18/9)	СН	W	87-64
J12	Maryland (11/-)	н	W	72-71
J15	Virginia (11/2)	А	W	101-95
J19	NC State (3/-)	Н	W	99-81
J22	Duke (3/-)	Н	W	103-82
J24	Ga. State (3/-)	н	W	99-55
J27	Wake Forest (3/19)	A-GR		80-78
J29	Ga. Tech (3/-)	GR	W	72-65
F2	Clemson (1/-)	А	W	84-81
	h-South Doublehead			
F4	The Citadel (1/-)	CH	W	81-36
F5	Furman (1/-)	CH	W	78-43
F10	Virginia (1/3)	н	w	64-63
F13	Villanova (1/12)	н	L	53-56
F16	Maryland (3/-)	A	L	94-106
F19	NC State (3/-)	A	L	63-70
F24	Wake Forest (11/-)	н	W	100-85
F27 M2	Clemson (11/-)	H A	W	93-80
	Ga. Tech (8/-)	A	W	85-73
M5	Duke (8/-)	A	vv	105-81
	Tournament	~		405 70
M11		OM	W	105-79 84-91
M12	NC State (5/-)	OM	L*	84-91
M19	A East Regional James Madison (8/-)	GR	w	60 40
M19 M25	Ohio State (8/-)	SY	W	68-49 64-51
M27	Georgia (8/18)	SY	L	77-82
11/2/	Georgia (o/ ro)	31	L	11-02

Monogram Winners: Jim Braddock, John Brownlee, Brad Daugherty, Matt Doherty, Cecil TarHeelBlue.com>



Sam Perkins and James Worthy celebrate the 1982 NCAA championship in New Orleans.

### , RECORDSCAR D




Two-time National Player of the Year Michael Jordan hit the game-winning shot in the 1982 NCAA championship game.

Exum, Steve Hale, Curtis Hunter, Michael Jordan, Timo Makkonen, Warren Martin, Sam Perkins, Buzz Peterson.

	1983-8				
	Record: 28-3; H: 9-0,				
ACC	14-0, Regular-Seaso		mpion	; NCAA	
	Final 1				
	Coach: Dear	n Smitl	n		
N26	Missouri (1/-)	GR	W	64-57	
N28		н	W	85-63	
Stan	ford Invitational				
D2	Fordham (2/-)	ST	W	73-56	
D3	Stanford (2/-)	А	W	88-75	
D10	Syracuse (1/-)	А	W	87-64	
D21	Dartmouth (1/-)	н	W	103-58	
ECA	C Holiday Festival				
D27	lona (1/-)	MSG	W	74-61	
D29	St. John's (N.Y.) (1/8)	MSG	W	64-51	
J5	Boston Univ. (1/-)	СН	W	87-54	
J7	NC State (1/12)	А	W	81-60	
J12	Maryland (1/5)	А	W	74-62	
J14	Wake Forest (1/12)	A-GR	W	70-62	
J18	Virginia (1/-)	н	W	69-66	
J21	Duke (1/-)	А	W	78-73	
J25	Wake Forest (1/17)	н	W	100-63	
J28	Ga. Tech (1/-)	н	W	73-61	
J29	LSU (1/10)	н	W	90-79	
F1	Clemson (1/-)	GR	W	97-75	
Nort	h-South Doublehead	er			
F3	Furman (1/-)	CH	W	83-48	
F4	The Citadel (1/-)	CH	W	76-60	
F9	Virginia (1/-)	А	W	85-72	
F12	Arkansas (1/-)	PB	L	64-65	
F18	NC State (1/-)	н	W	95-71	
F19	Maryland (1/-)	н	W	78-63	
F26	Clemson (1/-)	А	W	82-71	
F29	Ga. Tech (1/-)	А	W	69-56	
M3	Duke (1/15)	н	W**	96-83	
ACC	Tournament				
M9	Clemson (1/-)	GR	W	78-66	
M10	Duke (1/16)	GR	L	75-77	
	A East Regional				
	Temple (1/20)	CH	W	77-66	
	Indiana (1/-)	OM	L	68-72	
Monogram Winners: Brad Daugherty, Matt					
Dohe	Doherty, Cecil Exum, Steve Hale, Michael				
	an, Timo Makkonen, C				
	ins, Buzz Peterson, D				
Smith Loo Wolf					

	1984-8	5			
	Record: 27-9; H: 7-2, A: 8-3, N: 12-4 ACC 9-5, Regular-Season Champion; NCAA Final Eight Coach: Dean Smith				
Sunt D21 D23 Haw	Boston Univ. (19/-) Howard (19/-) Oral Roberts (16/-) Wake Forest (13/-) <b>ory Bowl</b> Wichita St. (10/-) Arizona St. (10/-) <b>aii Pacific Invitationa</b>	CH A H A-GR OS TOK	W	81-65 89-72 77-63 87-65 79-73 80-69 85-66	
D29 D30		A HON	VV L	88-69 76-81	
J3 J5 J9 J12 J13 J16	Stetson (9/-) Florida State (9/-) Maryland (5/-) Virginia (5/-) SMU (5/4) NC State (6/-)	OR MI H A GR H	W W W U L W	85-71 78-69 75-74 65-61 82-84 86-76	



**Brad Daugherty was the** first overall pick in the 1986 **NBA Draft.** 

J19	Duke (6/2)	н	L	77-93		
J2	1 Jacksonville (6/-)	GR	W	74-68		
J2	7 Ga. Tech (8/16)	н	L	62-66		
J3(	) Clemson (11/-)	А	L	50-52		
No	rth-South Doublehea	der				
F1	The Citadel (11/-)	CH	W	83-62		
<u>F2</u>	Furman (11/-)	CH	W	77-55		
F7	Virginia (15/-)	н	W	82-73		
F1		А	W	75-70		
F1	3 Maryland (13/20)	А	W	60-54		
F1	6 NC State (13/-)	А	L	76-85		
F2	0 Wake Forest (13/-)	н	W	69-59		
F2	3 Clemson (13/-)	н	W	84-50		
F2	7 Ga. Tech (8/10)	А	L	62-67		
M2	Duke (8/5)	А	W	78-68		
AC	C Tournament					
M8	Wake Forest (6/-)	OM	W*	72-61		
MS	NC State (6/18)	OM	W	57-51		
M1	0 Ga. Tech (6/9)	OM	L	54-57		
NCAA Southeast Regional						
M1	4 Middle Tenn. St. (7/-)	ND	W	76-57		
M1	6 Notre Dame (7/-)	А	W	60-58		
M2	2 Auburn (7/-)	BIR	W	62-56		
M2	4 Villanova (7/-)	BIR	L	44-56		

Monogram Winners: Brad Daugherty, James Daye, Steve Hale, Curtis Hunter, Warren Mar-tin, Cliff Morris, Buzz Peterson, Dave Popson, Gary Roper, Kenny Smith, Ranzino Smith, Joe Wolf.

1985-86							
F	Record: 28-6; H: 11-1, A: 6-3, N: 11-2						
	ACC 10-4, 3rd Place; NCAA Final 16						
	Coach: Dear	n Smitl	h				
N24	UCLA (2/-)	Н	W	107-70			
N26	lona (2/-)	Н	W	110-67			
Grea	t Alaska Shootout						
N29	Missouri (1/-)	AN	W	84-63			
N30	Purdue (1/-)	AN	W	73-62			
<u>D1</u>	UNLV (1/16)	AN	W	65-60			
D7	Rutgers (1/-)	GR	W	114-71			
D14	Ohio Univ. (1/-)	Н	W	99-57			
D17	Jacksonville (1/-)	А	W	69-65			
D20	Stanford (1/-)	Н	W	89-55			
D22	The Citadel (1/-)	CH	W	104-51			
Oran	ge Bowl Classic						
D27	Manhattan (1/-)	MI	W	129-45			
D28	Brown (1/-)	MI	W	115-63			
D31	Florida State (1/-)	CH	W	109-64			
J4	NC State (1/-)	Н	W	90-79			
J9	Fordham (1/-)	MSG	W	92-68			
J11	Wake Forest (1/-)	A-GR	W	89-65			
J14	Maryland (1/-)	А	W	71-67			
J18	Duke (1/3)	Н	W	95-92			
J19	Marquette (1/-)	А	W	66-64			
J25	Ga. Tech (1/4)	Н	W	85-77			
J26	Notre Dame (1/16)	н	W	73-61			
J30	Virginia (1/-)	А	L	73-86			
F1	Clemson (1/-)	Н	W	85-67			
F4	Ga. Tech (1/2)	А	W*	78-77			
F8	Wake Forest (1/-)	Н	W	91-62			
F12	Clemson (1/-)	А	W	79-64			
F20	Maryland (1/-)	Н	L*	72-77			
F23	NC State (1/20)	А	L	65-76			
F26	Virginia (3/-)	н	W	85-79			
M2	Duke (3/1)	А	L	74-82			
ACC	Tournament						
M7	Maryland (4/-)	GR	L	75-85			
NCA	A West Regional						
M13	Utah (8/-)	OG	W	84-72			
M15	AlaBirm. (8/-)	OG	W	77-59			
M20	Louisville (8/7)	HOU	L	79-94			

Monogram Winners: Steve Bucknall, Brad Daugherty, James Daye, Steve Hale, Curtis Hunter, Jeff Lebo, Kevin Madden, Warren Mar-tin, Michael Norwood, Dave Popson, Kenny Smith, Ranzino Smith, Joe Wolf.

#### 1986-87

Record: 32-4; H: 13-0, A: 11-2, N: 8-2
ACC 14-0, Regular-Season Champion; NCAA
Final Eight
Coach: Dean Smith


lawaii	Thanksgiving	Festival
--------	--------------	----------

Haw	Hawaii Thanksgiving Festival							
N28	Hawaii (1/-)	А	W	98-78				
N29	Hawaii Loa (1/-)	Α	W	118-80				
D1	UCLA (1/-)	А	L	84-89				
D3	Stetson (1/-)	н	W	100-64				
D6	Miami (1/-)	н	W	122-77				
D13	Jacksonville (5/-)	н	W	98-69				
D20	Illinois (4/5)	н	W	90-77				

D22	Furman (4/-)	CH	W	95-65
D27	Kansas State (4/-)	KC	W	81-62
Dalla	s Morning News Cla	ssic		
D29	Purdue (4/2)	DAL	W	94-81
D30	SMU (4/-)	Α	W*	88-86
J3	La Salle (4/-)	Α	W	79-72
J8	Maryland (3/-)	Н	W	98-65
J10	Duke (3/17)	Α	W	85-77
J14	Virginia (3/-)	Α	W	95-80
J18	NC State (3/-)	н	W	96-78
J22	Wake Forest (2/-)	A-GR	W	79-53
J24	Ga. Tech (2/-)	Н	W	92-55
J28	Clemson (1/14)	Α	W	108-99
F1	Notre Dame (1/-)	Α	L	58-60
F5	NC State (3/-)	Α	W	96-79
F8	Virginia (3/-)	н	W*	74-73
F11	Wake Forest (3/-)	Н	W	94-85
F14	Maryland (3/-)	Α	W	93-86
F15	Marquette (3/-)	н	W	83-74
F18	East Tenn. St. (3/-)	н	W	118-65
F21	Clemson (3/10)	н	W	96-80
F26	Duke (2/17)	Н	W	77-71
M1	Ga. Tech (2/-)	Α	W	92-76
ACC	Tournament			
M6	Maryland (2/-)	CC	W	82-63
M7	Virginia (2/-)	CC	W**	84-82
M8	NC State (2/-)	CC	L	67-68
NCA	A East Regional			
M12	Pennsylvania (2/-)	CH	W	113-82
M14	Michigan (2/-)	CH	W	109-97
M19	Notre Dame (2/18)	ML	W	74-68
M21	Syracuse (2/10)	ML	L	75-79

Monogram Winners: Steve Bucknall, Jeff Denny, Marty Hensley, Curtis Hunter, Rodney Hyatt, Jeff Lebo, Michael Norwood, Dave Popson, J.R. Reid, Kenny Smith, Ranzino Smith, Scott Williams, Joe Wolf.


1987-88						
	Record: 27-7; H: 9	-2, <b>A:</b> 9	-3, <b>N:</b>	9-2		
ACC	11-3, Regular-Seas	son Cha	ampior	n; NCAA		
	Final E	ight				
	Coach: De	an Smi	th			
Hall	of Fame Game					
N21	Syracuse (3/1)	SF	W*	96-93		
Cent	ral Fidelity Holiday	Class	ic			
N27	S. California (3/-)	RI	W	82-77		
N28	Richmond (3/-)	Α	W	87-76		
D3	Stetson (1/-)	н	W	86-74		
D5	Vanderbilt (1/-)	Α	L	76-78		
D12	SMU (5/-)	н	W	90-74		
D17	The Citadel (4/-)	CH	W	98-74		



**Point guard Kenny Smith and** UNC went undefeated in the ACC in 1983-84 and 1986-87.

S TarHeelBlue.com>

Smith, Joe Wolf.



Carolina from 1986-90.

D19		A	W	85-74
D30	Nevada (4/-)	A	W	115-91
J2	UCLA (4/-)	A	W	80-73
J6	Fordham (4/-)	GR	W*	76-67
J9	La Salle (4/-)	н	W	96-82
J14	Maryland (2/-)	Α	W	71-65
J16	Virginia (2/-)	н	W	87-62
J21	Duke (2/9)	н	L	69-70
J24	NC State (2/20)	Α	W	77-73
J28	Wake Forest (3/-)	A-GR	L	80-83
J30	Ga. Tech (3/-)	н	W	73-71
F4	Clemson (8/-)	А	W	88-64
F11	NC State (6/16)	н	W*	75-73
F14	Virginia (6/-)	Α	W	64-58
F17	Wake Forest (5/-)	н	W	80-62
F20	Maryland (5/-)	н	W	74-73
F21	Temple (5/1)	н	L	66-83
F28	Clemson (9/-)	н	W	88-52
M2	Ga. Tech (6/13)	А	W	97-80
M6	Duke (6/9)	А	L	81-96
ACC	Tournament			
M11	Wake Forest (9/-)	GR	W	83-62
M12	Maryland (9/-)	GR	W	74-64
M13	Duke (9/8)	GR	L	61-65
NCA	A West Regional			
M17	North Texas (7/-)	SLC	W	83-65
M19	Loyola Mary. (7/15)	SLC	W	123-97
M25		SE	W	78-69
M27	Arizona (7/2)	SE	L	52-70

Monogram Winners: Steve Bucknall, Pete Chilcutt, Jeff Denny, Doug Elstun, Rick Fox, Rodney Hyatt, Joe Jenkins, Jeff Lebo, Kevin Madden, David May, J.R. Reid, King Rice, Ranzino Smith, Scott Williams

1	q	8	8	-8	9	
	J	υ	υ	-0	9	

Record: 29-8; H: 12-2, A: 7-4, N: 10-2
ACC 9-5, Tied 2nd Place, Tournament Cham-
pion; NCAA Final 16
Coach: Dean Smith

Dodge	Preseason	NIT
-------	-----------	-----

Dodg	je Preseason NIT			
N18	Chattanooga (6/-)	Н	W	111-84
N20	Georgia (6/-)	Н	W	99-91
N23	Missouri (5/13)	MSG	L	81-91
<u>N25</u>	Indiana (5/20)	MSG	W	106-92
N28	Stanford (5/-)	Н	W	87-76
Diet	Pepsi Tournament O	f Cha	mpio	ns
D2	Arizona (10/11)	CH	W	79-72
<u>D3</u>	Missouri (10/8)	CH	W	76-60
D7	Vanderbilt (8/-)	н	W	89-77
D10	Richmond (8/-)	GR	W	76-68
D19	UCLA (8/20)	н	W	104-78
D22	Towson State (8/-)	HP	W	102-74
D29	San Diego St. (7/-)	A	W	103-92
J3	Pepperdine (7/-)	A	W	102-80
J5	DePaul (6/-)	A	W	87-67
J7	lowa (6/-)	н	L	97-98
J11	Maryland (8/-)	н	W	88-72
J15	Virginia (8/-)	A	L	83-106
J18	Duke (13/1)	A	W	91-71
J21	NC State (13/15)	н	W	84-81
J25	Wake Forest (7/-)	A-GR	W	88-74
J28	Ga. Tech (7/-)	Н	W	92-85
F1	Clemson (3/-)	A	L	82-85

### RECO RDS

F9	NC State (6/17)	А	L	88-98
F12	Virginia (6/-)	н	W	85-67
F14	Old Dominion (6/-)	Α	W	87-77
F16	Wake Forest (8/-)	н	W	99-76
F19	Maryland (8/-)	Α	W	86-75
F21	Nevada (8/-)	н	W	109-86
F25	Clemson (5/-)	н	W	100-86
M1	Ga. Tech (5/-)	Α	L	74-76
M5	Duke (5/9)	н	L	86-88
ACC	Tournament			
M10	Ga. Tech (9/-)	OM	W	77-62
M11	Maryland (9/-)	OM	W	88-58
M12	Duke (9/7)	OM	W	77-74
NCA	A Southeast Region	al		
M17	Southern (5/-)	OM	W	93-79
M19	UCLA (5/-)	OM	W	88-81
M23	Michigan (5/10)	RA	L	87-92

Monogram Winners: Steve Bucknall, Pete Chilcutt, Hubert Davis, Jeff Denny, Rick Fox, John Greene, Marty Hensley, Jeff Lebo, Kevin Madden, David May, J.R. Reid, King Rice, Scott Williams.

**1989-90 Record:** 21-13, **H**: 11-2, **A**: 3-6, **N**: 7-5 ACC 8-6, Tied 3rd Place; NCAA Final 16 Coach: Dean Smith

#### Maui Classio

Mau	Classic			
N24	James Madison (7/-)	LH	W	80-79
N25		LH	W	78-68
	Missouri (7/11)	LH	L	73-80
N30	Alabama (12/-)	Α	L	93-101
D2	Central Fla. (12/-)	Н	W	92-42
D3	Towson St. (12/-)	Н	W	87-70
	-BIG EAST Challenge			
<u>D7</u>	Georgetown (17/3)	ML	L	81-93
D9	lowa (17/-)	А	L	74-87
D16	DePaul	Н	W	70-51
D23	Kansas State	CH	W	79-63
D27	Kentucky (24/-)	LV	W	121-110
	High Classic			
D29	Colorado St. (24/-)	DE	L	67-78
D30	Colorado (24/-)	DE	W	106-101
J3	Old Dominion	н	W	90-78
J6	Pepperdine	Н	W	95-69
J10	Maryland	A	L	88-98
J13	Virginia	Н	W	92-70
J17	Duke (-/8)	Н	W	79-60
J20	NC State (-/19)	А	W	91-81
J22	Wake Forest	Н	W	73-61
J27	Clemson	Н	W	83-60
F1	Ga. Tech (25/13)	A	L	75-102
F5	Miami (25/-)	н	W	87-74
F7	NC State	н	L	77-88
F11	Wake Forest	A	W	72-67
F14	Virginia	A	L	80-81
F17	Maryland	н	L	76-80
F24	Clemson (-/23)	A	L	61-69
F28	Ga. Tech (-/11)	н	W	81-79
M4	Duke (-/5)	A	W	87-75
	Tournament			
M9	Virginia	СН	L*	85-92
	A Midwest Regional			
	SW Missouri State	AU	W	83-70
M17		AU	W	79-77
M22	Arkansas (-/7)	DAL	L	73-96

Monogram Winners: Scott Cherry, Pete Chilcutt, Hubert Davis, Jeff Denny, Rick Fox, John Greene, Kenny Harris, Marty Hensley, George Lynch, Kevin Madden, King Rice, Henrik Rodl, Matt Wenstrom, Scott Williams.

1990-91			
Record: 29-6; H: 11-	2 <b>A:</b> 7	'-2 N:	11-2
ACC 10-4, Tournan	nent C	hamp	ion;
NCAA Fina	al Fou	r	
Coach: Dea	in Smi	th	
N24 San Diego St. (5/-)	н	W	99-63
N27 Jacksonville (5/-)	н	W	104-61
Diet Pepsi Tournament	Of Cha	ampie	ons
N30 S. Carolina (4/-)	CH	L	74-76
D1 Iowa State (4/-)	CH	W	118-93
ACC-BIG EAST Challeng	ge		
D6 Connecticut (10/14)	H	W	79-64
D10 Kentucky (10/25)	н	W	84-81
D15 Alabama (9/20)	н	W	95-79
D22 Purdue (8/-)	А	W	86-74
Red Lobster Classic			
D29 DePaul (7/-)	OR	W	90-75
D30 Stanford (7/-)	OR	W	71-60
J3 Cornell (7/-)	Α	W	108-64
( )			

J5	Notre Dame (7/-)	ML	W	82-47
J9	Maryland (5/-)	Н	W	105-73
J12	Virginia (5/13)	Α	W**	89-86
J19	Duke (5/12)	Α	L	60-74
J23	Wake Forest (7/-)	Α	W	91-81
J27	Ga. Tech (7/-)	Н	L	86-88
J31	Clemson (9/-)	Α	W	90-77
F6	NC State (9/-)	Α	L	91-97
F7	NC State (9/-)	Н	W	92-70
F9	Virginia (9/11)	Н	W	77-58
F13	Wake Forest (8/-)	Н	W	85-70
F16	Maryland (8/-)	Α	W	87-75
F18	The Citadel (8/-)	Н	W	118-50
F23	Clemson (6/-)	Н	W	73-57
F28	Ga. Tech (4/-)	А	W	91-74
M3	Duke (4/8)	Н	L	77-83
ACC	Tournament			
M8	Clemson (7/-)	CH	W	67-59
M9	Virginia (7/-)	CH	W	76-71
M10	Duke (7/6)	CH	W	96-74
NCA	A East Regional			
M15	Northeastern (4/-)	SY	W	101-66
M17	Villanova (4/-)	SY	W	84-69
M22	E. Michigan (4/-)	ML	W	93-67
M24	Temple (4/-)	ML	W	75-72
NCA	A Final Four			
M30	Kansas (4/12)	IN	L	73-79

Monogram Winners: Scott Cherry, Pete Chilcutt, Hubert Davis, Rick Fox, Kenny Harris, George Lynch, Eric Montross, Derrick Phelps, Brian Reese, King Rice, Henrik Rodl, Clifford Rozier, Kevin Salvadori, Pat Sullivan, Matt Wenstrom.

	Record: 23-10; H: 13 ACC 9-7, 3rd Place;				
	Coach: Dea			110	
Couch. Bear on an					
N24	The Citadel (8/-)	н	W	97-58	
N27	Houston (6/-)	А	W	68-65	
N30	Towson State (6/-)	Н	W	98-88	
D1	Cornell (6/-)	Н	W	109-66	
ACC	-BIG EAST Challeng	je			
D4	Seton Hall (5/6)	ML	W	83-54	
D7	Central Fla. (5/-)	Н	W	101-72	
D15	Florida State (5/-)	Н	L	74-86	
D17	Jacksonville (9/-)	Α	W	98-87	
J2	Purdue (8/-)	Н	W	78-50	
J4	Colorado (8/-)	Н	W	85-64	
J9	Clemson (8/-)	Н	W	103-69	
J11	Notre Dame (8/-)	MSC	ΞL	76-88	
J13	Maryland (8/-)	Н	W	96-76	
J16	Wake Forest (14/-)	А	W	90-79	
J19	Villanova (14/-)	Н	W	76-64	
J22	NC State (10/-)	А	L	88-99	
J25	Virginia (10/-)	Н	W	77-56	
F2	Ga. Tech (11/20)	А	W	86-76	
F5	Duke (9/1)	Н	W	75-73	
F8	Wake Forest (9/-)	н	W	80-78	
F15	Clemson (6/-)	А	W	80-72	
F19	Virginia (4/-)	А	L	73-86	
F22	NC State (4/-)	Н	L	94-99	
F27	Florida St. (10/22)	А	L	96-110	
M1	Maryland (10/-)	А	L	80-82	
M4	Ga. Tech (16/-)	Н	W	79-75	
M8	Duke (16/1)	А	L	77-89	
ACC	Tournament				
M13	Wake Forest (20/-)	CH	W	80-65	
M14	Florida St. (20/18)	CH	W	80-76	
M15	Duke (20/1)	CH	L	74-94	
	A Southeast Region	nal			
	Miami (Ohio) (18/-)	CI	W	68-63	
M21		CI	W	64-55	
	Ohio State (18/3)	RA	L	73-80	

Monogram Winners: Jason Burgess, Sco Cherry, Hubert Davis, George Lynch, Eric Montross, Derrick Phelps, Brian Reese, Henrik Rodl, Kevin Salvadori, Larry Smith, Travis Stephenson, Pat Sullivan, Matt Wenstrom, Donald Williams.

1992-93				
	Record: 34-4; H: 12	-0 <b>A:</b> 1	0-2 <b>N</b>	: 12-2
	ACC 14-2, Regular-S	Season	Chan	npion;
	NCAA CH	AMPIO	N	
	Coach: De	an Smi	th	
D1	Old Dominion (7/-)	н	W	119-82
Diet Pepsi Tournament Of Champions				
D4	S. Carolina (7/-)	CH	W	108-67
D5	Texas (7/-)	CH	W	104-68

78-62

D9 Virginia Tech (5/-) RN W

D13	Houston (5/-)	Н	W	84-76				
D20	Butler (5/-)	А	W	103-56				
D22	Ohio State (5/-)	А	W	84-64				
Rain	Rainbow Classic							
D28	SW Louisiana (5/-)	HON	W	80-59				
D29	Michigan (5/6)	HON	L	78-79				
<u>D30</u>	Hawaii (5/-)	A	W	101-84				
J4	Cornell (5/-)	н	W	98-60				
J7	NC State (6/-)	А	W	100-67				
J9	Maryland (6/-)	н	W	101-73				
J13	Ga. Tech (5/8)	н	W	80-67				
J16	Clemson (5/-)	А	W	82-72				
J20	Virginia (3/17)	н	W	80-58				
J24	Seton Hall (3/10)	А	W	70-66				
J27	Florida St. (3/19)	н	W	82-77				
J30	Wake Forest (3/-)	А	L	62-88				
F3	Duke (6/5)	А	L	67-81				
F6	NC State (6/-)	н	W	104-58				
F9	Maryland (6/-)	А	W	77-63				
F14	Ga. Tech (6/-)	А	W	77-66				
F17	Clemson (3/-)	Н	W	80-67				
F21	Virginia (3/23)	А	W	78-58				
F23	Notre Dame (3/-)	н	W	85-56				
F27	Florida St. (3/6)	А	W	86-76				
M3	Wake Forest (1/14)	н	W	83-65				
M7	Duke (1/6)	н	W	83-69				
ACC	Tournament							
M12	Maryland (1/-)	СН	W	102-66				
M13	Virginia (1/-)	СН	W	74-56				
M14	Ga. Tech (1/-)	СН	L	75-77				
	A East Regional							
M18	E. Carolina (4/-)	LJ	W	85-65				
M20	Rhode Island (4/-)	LJ	W	112-67				
M26		ML	W	80-74				
M28		ML	W*	75-68				
	NCAA Final Four							
A3	Kansas (4/9)	NO	W	78-68				
A5	Michigan (4/3)	NO	W	77-71				

> Monogram Winners: Dante Calabria, Scott Cherry, Larry Davis, Ed Geth, George Lynch, Eric Montross, Derrick Phelps, Brian Reese, Henrik Rodl, Kevin Salvadori, Travis Stephenson, Pat Sullivan, Matt Wenstrom, Donald Williams

1993-94 Record: 28-7; H: 14-1 A: 6-4 N: 8-2 ACC 11-5, 2nd Place, Tournament Champion; NCAA 2nd Round Coach: Dean Smith

Preseason NIT						
N17	W. Kentucky (1/-)	н	W	101-87		
N19	Cincinnati (1/22)	Н	W	90-63		
N24	Massachusetts (1/18)	MSG	L*	86-91		
<u>N26</u>	Minnesota (1/9)	MSG	W	90-76		
D1	Hawaii (4/-)	Н	W	92-77		
Diet	Pepsi Tournament O		mpion	IS		
D3	Geo. Washington (4/22)	CH	W	87-62		
D4	BYU (4/-)	CH	W	97-65		
D9	Colorado St. (2/-)	Н	W	89-66		
D18	Ohio State (2/-)	н	W	81-68		
D20	Pittsburgh (2/-)	А	W	106-93		
J2	Marshall (2/-)	н	W	116-62		
J5	NC State (2/-)	н	W	88-58		
J8	Maryland (2/-)	Α	W	75-70		
J12	Ga. Tech (1/17)	Α	L	69-89		
J15	Clemson (1/-)	Н	W	106-62		
J19	Virginia (4/-)	Α	L	77-81		
J22	Louisiana St. (4/-)	NO	W	88-65		
J24	Butler (4/-)	Н	W	104-64		
J26	Florida State (4/-)	Α	W	90-77		
J30	Wake Forest (4/-)	Н	W	85-61		
F3	Duke (2/1)	Н	W	89-78		
F5	NC State (2/-)	Α	W	77-64		
F10	Maryland (1/-)	Н	W	95-89		
F12	Ga. Tech (1/-)	Н	L	89-96		
F17	Clemson (2/-)	Α	L	69-77		
F19	Virginia (2/-)	Н	W	69-56		
F23	Notre Dame (4/-)	Α	W	80-71		
F26	Florida State (4/-)	Н	W	78-75		
M2	Wake Forest (5/-)	Α	L	61-68		
M5	Duke (5/2)	Α	W	87-77		
ACC	Tournament					
M11	Florida State (4/-)	CH	W	83-69		
M12	Wake Forest (4/-)	CH	W*	86-84		
M13	Virginia (4/-)	CH	W	73-66		
NCA	A East Regional					
M18	Liberty (1/-)	CC	W	71-51		
M20	Boston Coll. (1/-)	CC	L	72-75		

Monogram Winners: Dante Calabria, Larry Davis, Pearce Landry, Jeff McInnis, Eric Mon-tross, Derrick Phelps, Brian Reese, Kevin SalScores Since 1953-54

TarHeelBlue.com

### RECORD RICH I 73-92

Record: 20 7

vadori, Jerry Stackhouse, Rasheed Wallace, Donald Williams, Serge Zwikker.

Scores Since 1953-54

Diet Pepsi Tournament Of Champions					
D2	S. Carolina (2/-)	CH	W	95-58	
D3	Cincinnati (2/10)	CH	W	86-76	
D8	Villanova (1/24)	н	W	75-66	
D17	VMI (1/-)	н	W	129-89	
D22	Hawaii (1/-)	А	W	88-76	
D29	Old Dominion (1/-)	А	W	98-79	
D31	UNC Asheville (1/-)	н	W	95-77	
J4	NC State (1/-)	А	L	70-80	
J7	Maryland (1/7)	н	W	100-90	
J11	Ga. Tech (4/22)	н	W	86-75	
J14	Clemson (4/18)	А	W	83-66	
J18	Virginia (3/18)	н	W	79-76	
J21	Virginia Tech (3/-)	GR	W	87-76	
J25	Florida State (3/-)	н	W	100-70	
J28	Wake Forest (3/16)	А	W	62-61	
F2	Duke (2/-)	А	W**	102-100	
F4	NC State (2/-)	н	W	82-63	
F7	Maryland (1/8)	А	L	73-86	
F12	Ga. Tech (1/18)	А	W	85-81	
F16	Clemson (2/-)	н	W	66-39	
F19	Virginia (2/16)	А	L	71-73	
F25	Florida State (3/-)	А	W	80-78	
F28	Wake Forest (2/9)	н	L	70-79	
M4	Duke (2/-)	н	W	99-86	
ACC					
M10		GR	W	78-62	
M11	Maryland (4/10)	GR	W*	97-92	
M12		GR	L *	80-82	
	A Southeast Region				
M17	Murray State (4/-)	ΤL	W	80-70	
M19		ΤL	W	73-51	
M23		BIR	W	74-64	
M25		BIR	W	74-61	
	A Final Four				
A1	Arkansas (4/6)	SE	L	68-75	

Monogram Winners: Octavus Barnes, Dante Calabria, Ed Geth, Pearce Landry, Clyde Lynn, Jeff McInnis, Charles McNairy, David Neal, Jerry Stackhouse, Patrick Sullivan, Rasheed Wallace, Donald Williams, Shammond Williams, Serge Zwikker.

1995-96	
---------	--

Record: 21-11; H: 9-3, A: 7-5 N: 5-3 ACC 10-6, 3rd Place; NCAA 2nd Round Coach: Dean Smith

#### Maui Invitational

Iviaui	Invitational			
N20	Vanderbilt (20/-)	LH	W	71-63
N21	Michigan St. (20/-)	LH	W	92-70
N22	Villanova (20/3)	LH	L	75-77
N28	Richmond (17/-)	Н	W	83-76
Diet	Pepsi Tournament O	f Cha	mpions	
D1	Tulane (17/-)	CH	W	89-71
<u>D2</u>	Stanford (17/16)	CH	W	87-63
D7	Georgia (13/-)	Н	W	85-74
D16	Dartmouth (10/-)	Н	W	96-66
D20	Pittsburgh (11/-)	Α	W	66-49
D28	UNC Asheville (11/-)	Α	W	66-49
D30	Texas (11/-)	Α	L	72-74
J4	NC State (16/-)	Н	W	96-72
J6	Maryland (16/-)	Α	W*	88-86
J10	Ga. Tech (10/-)	Α	L	77-80
J14	Clemson (10/16)	Н	W	86-53
J17	Virginia (10/-)	Α	W	67-53
J20	Villanova (10/7)	Α	L	56-76
J24	Florida St. (11/-)	Α	W	82-71
J27	Wake Forest (11/9)	Н	W	65-59
J31	Duke (8/-)	Н	W	73-72
F3	NC State (8/-)	Α	L	75-78
F6	Maryland (12/-)	Н	L	78-84
F10	Ga. Tech (12/-)	Н	L*	83-92
F14	Clemson (17/-)	Α	W	53-48
F17	Virginia (17/-)	Н	W	71-66
F22	VMI (17/-)	Н	W	99-76
F24	Florida St. (17/-)	Н	L	80-84
F27	Wake Forest (19/13)	Α	L	60-84
M3	Duke (19/-)	Α	W	84-78
ACC	Tournament			
M8	Clemson (20/-)	GR	L	73-75
	A East Regional			
M15	New Orleans (25/-)	RICH	W	83-62

M17 Texas Tech (25/8) Monogram Winners: Dante Calabria, Vince Carter, Ed Geth, Antawn Jamison, Clyde Lynn, Jeff McInnis, Charlie McNairy, David Neal, Ademola Okulaja, Ryan Sullivan, Webb Tyndall, Shammond Williams, Serge Zwikker.

#### 1996-97

Record: 28-7; H: 11-1 A: 6-4 N: 11-2						
ACC 11-5, Tied 2nd Place, Tournament Cham-						
pion; NCAA Final Four						
	Coach: Dean Smith					
	Of Fame Tip-Off Clas	ssic				
N22	Arizona (7/19)	SF	L	72-83		
N25	Richmond (7/-)	Н	W	86-75		
N29	Pittsburgh (14/-)	Н	W	82-61		
D2	BethCookman (14/-)	Н	W	106-62		
Harri	is Teeter Pepsi Chall	enge				
D6	S. California (14/-)	CĤ	W	99-84		
D7	S. Carolina (14/-)	CH	W	86-75		
D15	VMI (11/-)	Α	W	105-61		
D18	Louisiana St. (12/-)	GR	W	67-48		
Jimn	ny V Classic					
D20	Massachusetts (12/-)	ML	W	83-69		
D22	Princeton (12/-)	Α	W	69-60		
J4	Wake Forest (11/2)	Α	L	57-81		
J8	Maryland (13/19)	Н	L	75-85		
J11	Virginia (13/-)	Α	L	63-75		
J15	NC State (22/-)	Н	W	59-56		
J18	Ga. Tech (22/-)	Н	W	73-50		
J22	Florida St. (19/-)	А	L	71-84		
J26	Clemson (19/2)	Н	W	61-48		
J29	Duke (19/12)	А	L	73-80		
F1	Mid. Tenn. St. (19/-)	Н	W	99-49		
F6	Florida St. (20/-)	Н	W	90-62		
F8	Virginia (20/-)	н	W	81-57		
F12	NC State (16/-)	А	W	45-44		
F15	Ga. Tech (16/-)	А	W	72-68		
F19	Wake Forest (12/4)	н	W	74-60		
F22	Maryland (12/14)	А	W	93-81		
F26	Clemson (8/12)	А	W	76-69		
M2	Duke (8/7)	н	W	91-85		
ACC	Tournament					
M7	Virginia (5/-)	GR	W	78-68		
M8	Wake Forest (5/8)	GR	W	86-73		
M9	NC State (5/-)	GR	W	64-54		
NCA	A East Regional					
M13	Fairfield (4/-)	LJ	W	82-74		
M15	Colorado (4/24)	LJ	W	73-56		
M21	California (4/-)	SY	W	63-57		
M23		SY	W	97-74		
NCA	A Final Four					
M29	Arizona (4/15)	IN	L	58-66		
	. ,					

Monogram Winners: Vince Carter, Ed Cota, Vasco Evtimov, Brad Frederick, Antawn Jamison, Charlie McNairy, Makhtar Ndiaye, Terrence Newby, Ademola Okulaja, Ryan Sullivan, Webb Tyndall, Shammond Williams,

1997-98				
	Record: 34-4; H: 12-1			
ACC	13-3, 2nd Place, Tou	rname	ent Ch	ampion;
	NCAA Fina	Four		
	Coach: Bill G	uthridg	ge	
N14	Mid. Tenn. St. (4/-)	н	W	84-56
N19	Richmond (4/-)	А	W	84-65
N22	California (4/-)	н	W	71-47
Carrs	s Great Alaska Shoo	tout		
N27	UCLA (4/7)	AN	W	109-68
N28	Seton Hall (4/-)	AN	W	95-65
N29	Purdue (4/6)	AN	W	73-69
Direc	TV Great Eight Clas	sic		
D3	Louisville (3/-)	UC	W	81-72
Harri	s Teeter Pepsi Chall	enge		
D5	Chattanooga (3/-)	CĤ	W	68-38
D6	Virginia Tech (3/-)	CH	W	78-57
D13	Princeton (2/22)	Н	W	50-42
D16	Hampton (1/-)	н	W	92-69
D20	Florida St. (1/17)	А	W	81-73
D27	Georgia (1/-)	А	W*	82-80
D29	Bethune-Cookman (1/-)	А	W	97-46
J3	Clemson (1/21)	А	W	73-70
J8	Ga. Tech (1/-)	н	W	96-75
J10	Virginia (1/-)	н	W	81-73
J14	Maryland (1/-)	А	L*	83-89
J17	Appalachian St. (1/-)	н	W	96-63
J21	NC State (2/-)	А	W	74-60
J24	Florida St. (2/20)	н	W	103-55
J28	Clemson (2/-)	н	W	88-79
J31	Wake Forest (2/-)	А	W	79-73
F5	Duke (2/1)	н	W	97-73
F8	Ga. Tech (2/-)	А	W**	107-100
F11	Virginia (1/-)	А	W	60-45
F14	Maryland (1/24)	н	W	85-67
F21	NC State (1/-)	н	L	72-86
F24	Wake Forest (3/-)	н	W	72-53
F28	Duke (3/1)	А	L	75-77
ACC	Tournament			
M6	NC State (4/-)	GR	W	73-46
M7	Maryland (4/20)	GR	W*	83-73
M8	Duke (4/1)	GR	W	83-68
	A East Regional			
M12		HTF	W	88-52
	UNC Charlotte (1/-)	HTF	W*	93-83
	Michigan St. (1/16)	GR	w	73-58
M21	Connecticut (1/6)	GR	Ŵ	75-64
	A Final Four	2		
M28	Utah (1/7)	SA	L	59-65
	0.00. (177)	5/1	-	00 00

Monogram Winners: Brian Bersticker, Michael Brooker, Vince Carter, Ed Cota, Brad Frederick, Brendan Haywood, Antawn Jamison, Makhtar Ndiaye, Terrence Newby, Ademola Okulaja, Max Owens, Scott Williams, Shammond Williams.

Record: 24-10; H: 12-2; A: 7-5; N: 5-3						
AC	ACC 10-6, 3rd Place, Tournament Finalist;					
	NCAA West 1st Round					
	Coach: Bill Guthridge					
N13	Appalachian St. (11/-)	н	W	87-64		
	eason NIT					
N16	Fla. Internat'l (10/-)	н	W	65-44		
<u>N18</u>		H	W	65-58		
N23	Hampton (9/-)	А	vv	86-75		
	eason NIT					
N25		MSG		54-47		
N27		MSG		57-49		
N30	Mid. Tenn. St. (3/-)	А	W	75-54		
	Lion MVP Classic					
D4	Old Dominion (3/-)	CH	W	63-61		
<u>D5</u>	Coll. Charleston (3/-)	CH	L	64-66		
D8	Buffalo (7/-)	н	W	98-49		
D12	UNC Charlotte (7/-)	н	W*	75-73		
D17	Louisville (7/-)	H	W	77-72		
D19	Dartmouth (7/-)	Α	W	82-68		
D22	Ga. Tech (7/-)	A	L	64-66		
D29	California (9/-)	Α	L	71-78		
J2	Clemson (9/14)	н	W	69-53		
J6	Florida St. (11/-)	А	W	72-54		
J13	Maryland (9/5)	н	L	76-89		
J16	NC State (9/-)	А	W	59-56		
J21	Virginia (10/-)	н	W	71-47		
J23	Wake Forest (10/-)	А	W	52-40		
J27	Duke (10/2)	A	L	77-89		
J31	Ga. Tech (10/-)	н	W	75-66		
F4	Clemson (12/-)	А	L	63-78		
F7	Florida St. (12/-)	н	W	98-64		
F13	Maryland (12/7)	A	L	64-81		
F17	NC State (14/-)	н	W	62-53		
F20	Virginia (14/-)	А	W	67-66		
F23	Wake Forest (14/-)	н	W*	68-65		
F27	Duke (14/1)	н	L	61-81		
ACC	Tournament					
M5	Ga. Tech (15/-)	CH	W	78-49		
M6	Maryland (15/5)	CH	W	86-79		
M7	Duke (15/1)	СН	L	73-96		
NCA	A West Regional					
M11	Weber St. (13/-)	SK	L	74-76		

1998-99

Monogram Winners: Brian Bersticker, Michael Brooker, Jason Capel, Ed Cota, Ronald Curry, Vasco Evtimov, Brad Frederick, Brendan Haywood, Kris Lang, Orlando Melendez, Terrence Newby, Ademola Okulaja, Max Owens, Scott Williams.

### 1999-2000 Record: 22-14; H: 7-5; A: 6-5; N: 9-4 ACC 9-7, Tied 3rd Place; NCAA Final Four Coach: Bill Guthridge


Mau	i Invitational			
N22		LH	W	82-65
N23	Georgetown (4/-)	LH	W	85-79
N24		LH	Ŵ	90-75
ACC	-Big Ten Challenge			
D1	Michigan St. (2/8)	н	L	76-86
Food	d Lion MVP Classic			
D3	Coll. of Charleston (2/-)	СН	W	72-54
D4	UNLV (2/-)	СН	W	102-78
D7	Buffalo (7/-)	А	W	91-67
Grea	at 8 Basketball Challe			
D8	Cincinnati (7/1)	UC	L	68-77
D12	Tenn. Tech (7/-)	Н	W	85-59
Orar	nge Bowl Classic			
D18		SUN	W	78-68
	ny V Classic			
D21	Indiana (6/20)	ER	L	73-82
D23	Louisville (6/-)	А	L	80-97
J2	Howard (13/-)	н	W	86-53
J6	Clemson (14/-)	Н	W	65-45
J8	NC State (14/-)	н	W	83-75
J12	Wake Forest (13/-)	А	L	57-66
J15	UCLA (13/-)	н	L	68-71
J18	Virginia (20/-)	А	L	85-87
J22	Florida St. (21/-)	н	L	71-76
J27	Maryland (-/22)	н	W	75-63
J29	Georgia Tech	А	W	70-53
F3	Duke (-/3)	н	L*	86-90
F6	Clemson	А	W	73-60
F9	NC State	А	W	70-62
F12	Wake Forest	Н	W	87-64
F20	Virginia	н	L	76-90
F23	Florida State	Α	W	70-67
F26	Maryland (-/19)	Α	L	73-81
M1	Georgia Tech	н	W*	74-72
M4	Duke (-/4)	А	L	76-90



Future NBA standouts Jerry Stackhouse, Rasheed Wallace and Jeff McInnis were freshmen at Carolina together in 1993-94.

lue.c
eelB
LH

2008-09



Antawn Jamison was the unanimous National Player of the Year in 1997-98 before becoming an NBA All-Star.

ACC Tournament M10 Wake Forest NCAA South Regional	СН	L	52-58		
M17 Missouri	BIR	W	84-70		
M19 Stanford (-/3)	BIR	W	60-53		
M24 Tennessee (-/11)	AU	W	74-69		
M26 Tulsa (-/18)	AU	W	59-55		
NCAA Final Four					
A3 Florida (-/13)	IN	L	59-71		
Monogram Winners: Michael Brooker, Jason Capel, Ed Cota, Jim Everett, Joseph Forte, Brendan Haywood, Jonathan Holmes, Will Johnson, Matt Laczkowski, Kris Lang, Orlando Melendez, Terrence Newby, Max Owens, Ju- lius Peppers, Kenny White.					

1001	oppers, renny winte			
2000-01				
	Record: 26-7; H: 12-2	2; <b>A:</b> 8	-3; N: 6	3-2
	C 13-3, Tied 1st Place,			
	ist; NCAA 2nd	Rour	ıd	
	Coach: Matt I	Doher	ty	
NAB	C Classic			
N10	Winthrop (6/-)	Н	W	66-61
<u>N11</u>	Tulsa (6/-)	Н	W	91-81
N17	Appalachian St. (7/-)	Α	W	99-69
	-Big Ten Challenge			
	Michigan St. (6/3)	А	L	64-77
D2	Kentucky (6/-)	Н	L	76-93
D4	Miami (14/-)	н	W	67-45
D9	Texas A&M (14/-)	HOU		82-60
D17	Buffalo (15/-)	Н	W	95-74
D23	UCLA (15/-)	А	W	80-70
	I Lion MVP Classic			
	Massachusetts (14/-)	СН	W	91-60
D30		CH	W	64-60
J2	Ga. Tech (13/-)	А	W	70-69
J6	Wake Forest (13/4)	н	W	70-69
J10	Maryland (9/6)	А	W	86-83
J13	Marquette (9/-)	Н	W	84-54
J17	Clemson (6/-)	н	W	92-65
J20	Florida State (6/-)	A	W	80-70
J24	Virginia (5/13)	н	W	88-81
J28	NC State (5/-)	А	W	60-52
F1	Duke (4/2)	А	W	85-83
F3	Ga. Tech (4/-)	н	W	82-69
F6	Wake Forest (1/19)	A	W	80-74
F10	Maryland (1/13)	н	W	96-82
F18	Clemson (1/-)	А	L	65-75
F22	Florida State (2/-)	н	W	95-67
F25	Virginia (2/9)	А	L	66-86
F28	NC State (4/-)	Н	W	76-63
M4	Duke (4/2)	н	L	81-95
	Tournament			
M9	Clemson (6/-)	GD	W	99-81
	Ga. Tech (6/-)	GD	W	70-63
M11	Duke (6/3)	GD	L	53-79
	A South Regional			
	Princeton (6/-)	NO	W	70-48
M18	Penn State (6/-)	NO	L	74-82
			4-1	A

Monogram Winners: Brian Bersticker, Adam Boone, Michael Brooker, Jason Capel, Ronald Curry, Jim Everett, Joseph Forte, Brendan Haywood, Jonathan Holmes, Will Johnson, Kris Lang, Orlando Melendez, Brian Morrison, Max Owens, Julius Peppers.

	2001-02					
	Record: 8-20; H: 6-9; A: 1-9; N: 1-2					
	ACC 4-12, Tied					
Coach: Matt Doherty						
N16	Hampton	н	L	69-77		
	Davidson	Н	Ē	54-58		
	-Big Ten Challenge					
N28	Indiana (-/24))	Н	L	76-86		
D2	Georgia Tech	Н	W	83-77		
D8	Kentucky (-/11)	А	L	59-79		
	Binghamton	Н	W	61-60		
Tour	nament of Champior	าร				
D21	Coll. of Charleston	CH	L	60-66		
<u>D22</u>	St. Joseph's (-/15)	CH	W	92-76		
D27	NC A&T	н		104-66		
D30	Texas A&M	н	W	92-62		
J5	Wake Forest (-/23)	Н	L	62-84		
J9	Maryland (-/4)	A		79-112		
J12	Virginia (-/7)	Н	L	67-71		
J16	Florida State	А	L	71-81		
J19	Connecticut	А	L	54-86		
J23	NC State	н	L	59-77		
J27	Clemson	А	W	87-69		
J31	Duke (-/1)	н	L	58-87		
F2	Georgia Tech	А	L	74-86		
F6	Wake Forest (-/19)	А	L	66-90		
F10	Maryland (-/3)	н	L	77-92		
F12	Virginia (-/10)	А	L	63-73		
F17	Florida State	н	W	95-85		
F20	Ohio	н	L	78-86		
F24	NC State	А	L	76-98		
F27	Clemson	н	W	96-78		
M3	Duke (-/3)	А	L	68-93		
ACC	Tournament					
M8	Duke (-/3)	СН	L	48-60		
Boor Holm Manu Briar	ogram Winners: Briau e, Jason Capel, Joe E les, Will Johnson, Kris Jel, Phillip McLamb, O I Morrison, Damien Pr d Williams.	Everett Lang	, Jonati Jackie Melen	nan dez,		
	2002-03	3				
F	Record: 19-16; H: 13-		3-9: N: 2	3-2		
•	ACC 6-10, Tied 6tl					
	Coach: Matt I					
	eason NIT					
N18	Penn State	н	W	85-55		
N20	Rutgers	Н	W	71-67		
N24	Old Dominion	А	W	67-59		
Pres	eason NIT					
N27	Kansas (-/2)	MSG		67-56		
N29	Stanford	MSG	W	74-57		
ACC	-Big Ten Challenge					
D3	Illinois (12/25)	А	L	65-92		
D7	Kentucky (12/18)	Н	L	81-98		
	Vermont (23/-)	Н	W	80-54		
	Florida State (23/-)	А	W	69-48		
	C Holiday Classic					
D27	lona (22/-)	MSG	L	56-65		
D28	St. John's (22/)	Δ.	۱۸/	63 50		

D28 St. John's (22/-) J4 Miami <u>63-59</u> 61-64

<u>A W</u> A L\*



Future NFL All-Pro Julius Peppers played on the hardwood at Carolina in 1999-2000 and 2000-01.

J11         Virginia         A         L         72-79           J14         Clemson         H         W         68-66           J18         Connecticut (-/6)         H         W         68-66           J22         Maryland (-/12)         H         L         66-81           J26         NC State         A         L         77-86           J29         Georgia Tech         A         L         68-88           F2         Wake Forest (-/17)         H         L         75-79           F5         Duke (-/9)         A         L         74-83
J18         Connecticut (-/6)         H         W         68-65           J22         Maryland (-/12)         H         L         66-81           J26         NC State         A         L         77-86           J29         Georgia Tech         A         L         68-88           F2         Wake Forest (-/17)         H         L         75-79
J22         Maryland (-/12)         H         L         66-81           J26         NC State         A         L         77-86           J29         Georgia Tech         A         L         68-88           F2         Wake Forest (-/17)         H         L         75-79
J26         NC State         A         L         77-86           J29         Georgia Tech         A         L         68-88           F2         Wake Forest (-/17)         H         L         75-79
J29         Georgia Tech         A         L         68-88           F2         Wake Forest (-/17)         H         L         75-79
F2 Wake Forest (-/17) H L 75-79
E5 Duko ( /0) A I 7/ 83
F8 Florida State H W 61-60
F12 Virginia H W 81-67
F15 Clemson A L 77-80
F18 NC A&T H W 93-57
F22 Maryland (-/13) A L 56-96
F25 NC State H L* 67-75
M1 Georgia Tech H W 67-66
M5 Wake Forest (-/9) A L 60-75
M9 Duke (-/10) H W 82-79
ACC Tournament
M14 Maryland (-/14) GR W 84-72
M15 Duke (-/12) GR L 63-75
National Invitation Tournament
M18 DePaul H W 83-72
M24 Wyoming H W 90-74
M26 Georgetown H L 74-79

Monogram Winners: Raymond Felton, Damion Grant, Jonathan Holmes, Will Johnson, Jackie Manuel, Sean May, Rashad McCants, Phillip McLamb, Jonathan Miller, David Noel, Damien Price, Byron Sanders, Melvin Scott, Jawad Williams.

2003-04					
Record: 19-11; H: 12-2; A: 4-7; N: 3-2					
ACC 8-8, 5th Place; NCAA 2nd Round					
Coach: Roy Williams					
N22	Old Dominion (9/-)	н	W	90-64	
N24	Davidson (9/-)	CH	W	91-68	
N29	Cleveland State (9/-)	Α	W	82-76	
ACC	-Big Ten Challenge				
D2	Illinois (10/11)	GR	W	88-81	
D7	George Mason (10/-)	н	W	115-81	
D14	Akron (7/-)	н	W	64-53	
D20	Wake Forest (4/14)	н	L***	114-119	
D28	UNC Wilmington (9/-)	MB	W	71-54	
D30	Coastal Carolina (9/-)	н	W	105-72	
J3	Kentucky (9/8)	Α	L	56-61	
J7	Miami (12/-)	н	W	89-64	
J11	Georgia Tech (12/8)	н	W	103-88	
J14	Maryland (9/-)	А	L	84-90	
J17	Connecticut (9/1)	н	W	86-83	

JZZ	FIORIDA State (77-)	A	L	01-90
J24	Virginia (7/-)	н	W	96-77
J28	NC State (12/-)	Н	W	68-66
J31	Clemson (12/-)	А	L	72-81
F5	Duke (17/1)	Н	L*	81-83
F7	Wake Forest (17/16)	Α	W	79-73
F10	Georgia Tech (14/15)	А	L	77-88
F15	Maryland (14/-)	Н	W	97-86
F21	Florida State (16/-)	Н	W	78-71
F24	Virginia (12/-)	Α	L	72-74
F29	NC State (12/14)	Α	W	71-64
M2	Clemson (14/-)	Н	W	69-53
M6	Duke (14/3)	А	L	65-70
ACC	Tournament			
M12	Georgia Tech (16/14)	GR	L	82-83
NCA	A Atlanta Regional			
M18	Air Force (18/-)	DEN	W	63-52
M20	Texas (18/12)	DEN	1	75-78

Scores Since 1953-54

Monogram Winners: Justin Bohlander, Raymond Felton, Damion Grant, Jesse Holley, C.J. Hooker, Jackie Manuel, Sean May, Rashad McCarts, Phillip McLamb, Jonathan Miller, David Noel, Damien Price, Byron Sanders, Melvin Scott, Reyshawn Terry, Jawad Williams.

2004-05					
Record: 33-4; H: 15-0 A: 8-2 N: 10-2					
ACC 14-2, Regular-Season Champion;					
NCAA CHAMPION					
Coach: Roy Williams					

	- · · · · · · ·	~		
N19		OAK	L	66-77
	Invitational		w	00 50
	BYU (11/-)	LH		86-50
N23	Tennessee (11/-)	LH LH	W W	94-81
N24	lowa (11/-)	<u>н</u> Н	W	<u>106-92</u> 97-65
N28	S. California (11/-) -Big Ten Challenge	п	vv	97-05
D1	Indiana (9/-)	А	w	70-63
D4	Kentucky (9/8)	<u>н</u>	W	91-78
D4 D12	Loyola (8/-)	Н	Ŵ	109-60
D12	Virginia Tech (5/-)	A	Ŵ	85-51
D19	Virginia Tech (5/-) Vermont (4/-)	Ĥ	Ŵ	93-65
D21	UNC Wilmington (9/-)	Н	Ŵ	96-75
D20	Cleveland State (4/-)	Н	W	107-64
J2	Wm. & Mary (4/-)	н	W	107-64
		н	W	
J8	Maryland (3/22)	н	W	109-75 91-69
J12	Georgia Tech (3/8)	A	L	
J15	Wake Forest (3/4)		_	82-95
J19	Clemson (6/-)	A H	W	77-58
J22 J29	Miami (6/-)		W	87-67
	Virginia (3/-)	A	W	110-76
F3	NC State (2/-)	Н	W	95-71
F6	Florida State (2/-)	A	w	81-60
F9	Duke (2/7)	A	L	70-71
F13	Connecticut (2/19)	HTF	W	77-70
F16	Virginia (4/-)	н	W	85-61
F19	Clemson (4/-)	н	W	88-56
F22	NC State (2/-)	A	W	81-71
F27	Maryland (2/-)	A	W	85-83
M3	Florida State (2/-)	Н	W	91-76
M6	Duke (2/6)	н	W	75-73
	Tournament			
M11		MCI	W	88-81
M12	Georgia Tech (2/-)	MCI	L	75-78
	A Syracuse Regiona			
	Oakland (2/-)	СН	W	96-68
M20		СН	W	92-65
	Villanova (2/19)	SY	W	67-66
M27		SY	W	88-82
	A Final Four			
A2	Michigan St. (2/15)	EJ	W	87-71
A4	Illinois (2/1)	EJ	W	75-70

Monogram Winners: Charlie Everett, Raymond Felton, Brooks Foster, Damion Grant, Jesse Holley, C.J. Hooker, Jackie Manuel, Sean May, Rashad McCants, Wes Miller, David Noel, Byron Sanders, Melvin Scott, Reyshawn Terry, Quentin Thomas, Jawad Williams, Marvin Williams.

2005-06							
Record: 23-8; H: 13-4; A: 8-2; N: 2-2							
ACC 12-4, 2nd Place: NCAA 2nd Round							
Coach: Roy Williams							
	,						
N19	Gardner-Webb (-/-)	н	W	83-80			
N22	Cleveland State (-/-)	н	W	112-55			
N25	UC Santa Barbara (-/-)	н	W	83-66			
ACC	ACC-Big Ten Challenge						
N29	Illinois (-/13)	Н	L	64-68	1		
D3	Kentucky (-/10)	А	W	83-79			

2008-09 🐼 191

TarHeelBlue.com>

### RECORDS SKETBA

75-63

75-58

59-74

W

W

D7

D17

D21

Saint Louis (23/-)

Santa Clara (17/-)

S. California (17/-)

D28 UNC Asheville (23/-) н w 89-47 82-58 w J3 Davidson (25/-) J7 W NC State (25/13) 82-69 J10 Virginia Tech (20/-) W 64-61 J14 Miami (20/-) L 70-81 J19 Virginia (24/-) 68-72 Florida State (24/-) W J22 81-80 J25 Boston Coll. (-/20) н 74-81 L. Arizona (-/-) Maryland (-/-) w .128 н 86-69 w 77-62 F2 F4 Clemson (-/-) W 76-61 F7 F12 Duke (23/2) 83-87 Ŵ 80-70 Miami (23/-) Georgia Tech (23/-) н W 82-75 F15 F19 Wake Forest (23/-) W W 83-72 F22 NC State (21/15) 95-71 w F26 Maryland (21/-) Н 81-57 Virginia (13/-) W 99-54 M1 M4 Duke (13/1) w A 83-76 ACC Tournament M10 Virginia (10/-) 79-67 GR W M11 Boston Coll. (10/11) GR 82-85 NCAA Washington, D.C. Regional M17 Murray State (10/-) DAY W 69-65 M19 George Mason (10-) DAY L 60-65

Monogram Winners: Dewey Burke, Mike Copeland, Bobby Frasor, Marcus Ginyard, Danny Green, Tyler Hansbrough, Wes Miller, David Noel, Will Robinson, Byron Sanders, Reyshawn Terry, Quentin Thomas, Thomas Wilkins, Surry Wood.

### 2006-07 Record: 31-7; H: 16-1 A: 6-4 N: 9-2 ACC 11-5, Tied 1st Place & Tournament Champion; NCAA Final Eight Coach: Roy Williams Preseason NIT Tipoff

N14	Sacred Heart (2/-)	CH	W	103-81
N15	Winthrop (2/-)	CH	W	73-66
N19	Gardner-Webb (2/-)	Н	W	103-50
Pres	eason NIT Tipoff			
N22	Gonzaga (2/-)	MSG		74-82
N24	Tennessee (2-22)	MSG	W	101-87
	-Big Ten Challenge			
N29	Ohio State (7/3)	Н	W	98-89
D2	Kentucky (7/-)	н	W	75-63
D9	High Point (3/-)	н	W	94-69
D16	UNC Asheville (3/-)	н	W	93-62
D19	Florida Atlantic (2/-)	н	W	105-52
D22	Saint Louis (2/-)	А	W	69-48
D28	Rutgers (2/-)	н	W	87-48
D31	Dayton (2/-)	н	W	81-51
J2	Penn (2/-)	н	W	102-64
J7	Florida State (2/-)	н	W	84-58
J10	Virginia (1/-)	н	W	79-69
J13	Virginia Tech (1/-)	А	L	88-94
J17	Clemson (4/19)	А	W	77-55
J20	Georgia Tech (4/-)	н	W	77-61
J24	Wake Forest (4/-)	А	W	88-60
J27	Arizona (4/17)	А	W	92-64
J31	Miami (3/-)	н	W	105-64
F2	NC State (3/-)	А	L	79-83
F7	Duke (5/16)	А	W	79-73
F10	Wake Forest (5/-)	н	W	104-67
F13	Virginia Tech (4/-)	Н	L*	80-81
F17	Boston College (4/-)	А	W	77-72
F21	NC State (5/-)	н	W	83-64
F25	Maryland (5/-)	А	L	87-89
M1	Georgia Tech (8/-)	А	L	77-84
M4	Duke (8/14)	н	W	86-72
ACC	Tournament			
M9	Florida State (8/-)	SPF	W	73-58
M10	Boston College (8/-)	SPF	W	71-56
M11	NC State (8/-)	SPF	W	89-80
	A East Regional			
M15		LJ	W	86-65
M17	Michigan State (4/-)	LJ	W	81-67
M23	Southern Cal (4/23)	ML	W	74-64
M25	Georgetown (4/8)	ML	L*	84-96

Monogram Winners: Dewey Burke, Mike Copeland, Wayne Ellington, Bobby Frasor, Marcus Ginyard, Danny Green, Tyler Hansbrough, Ty Lawson, Wes Miller, Alex Stepheson, Reyshawn Terry, Quentin Thomas, Deon Thompson, Surry Wood, Brandan

2007-08											
_	Record: 36-3; H: 14-2	A: 13	3-0 N:	9-1							
ACC	14-2, 1st Place & Tou	rname	ent Ch	ampion;							
	NCAA Final	Four		•							
	Coach: Roy V	Villiam	IS								
N14	Davidson (1/-)	CH	W	72-68							
	Vegas Invitational										
	lona (1/-)	н	W	107-72							
N20	S.C. State (1/-)	н	W	110-64							
N23		VEG	W	99-82							
	Brigham Young (1/-)	VEG	W	73-63							
	Fen-ACC Challenge										
	Ohio State (1/-)	A	W	66-55							
D1	Kentucky (1/-)	A	W	86-77							
D5	Pennsylvania (1/-)	A	W	106-71							
D16	Rutgers (1/-)	A	W	93-71							
D19		н	W	88-78							
D22	UC Santa Barbara (1/-)		W	105-70							
D27	Nevada (1/-)	н	W	106-70							
D30	Valparaiso (1/-)	н	W	90-58							
J2	Kent State (1/-)	н	W	90-61							
J6	Clemson (1/19)	A	W*	90-88							
J9	UNC Asheville (1/-)	н	W	93-81							
J12	NC State (1/-)	н	W	93-62							
J16	Georgia Tech (1/-)	A	W	83-82							
J19	Maryland (1/-)	н	L	90-82							
J23	Miami (5/-)	A	W	98-82							
J31	Boston College (4/-)	н	W	91-69							
F3	Florida State (4/-)	A	W*	84-73							
F6	Duke (3/2)	н	L	78-89							
F10	Clemson (3/-)	н	W**	103-93							
F12	Virginia (5/-)	A	W	75-74							
F16	Virginia Tech (5/-)	H	W	92-53							
F20	NC State (3/-)	A	W	84-70							
F24	Wake Forest (3/-)	н	W	89-73							
M1	Boston College (3/-)	A	W	90-80							
M4	Florida State (1/-)	н	W	90-77							
M8	Duke (1/6)	A	W	76-68							
	Tournament										
	Florida State (1/-)	СН	W	82-70							
	Virginia Tech (1/-)	СН	W	68-66							
M16		СН	W	86-81							
	A East Regional										
M21			W	113-74							
	Arkansas (1/-)		W	108-77							
	Washington St. (1/21)		W	68-47							
	Louisville (1/13)	СН	W	83-73							
	A Final Four										
A5	Kansas (1/4)	SA	L	66-84							

Monogram Winners: Marc Campbell, Mike Copeland, Wayne Ellington, Bobby Frasor, Marcus Ginyard, Will Graves, Danny Green, Tyler Hansbrough, Ty Lawson, Greg Little, Patrick Moody, Alex Stepheson, J.B. Tanner, Quentin Thomas, Deon Thompson, Surry Wood, Jack Wooten



Freshmen Brandan Wright, Ty Lawson and Wayne Ellington helped Carolina to the ACC championship in 2006-07.

#### **LEGEND FOR NEUTRAL SITES**

The following abbreviations are used in the year-by-year results and series records sections of this media guide.

AN=Sullivan Center, Anchorage, Alaska ASH=Asheville, N.C. ATL=Atlanta, Ga. AU=Erwin Center, Austin, Texas BG=Boston Garden, Boston, Mass. BIR=Birmingham (Ala.) Jefferson Civic Center BL=Blacksburg, Va. C=Charlotte, N.C. CC/MD=Capital Centre/US Air Arena, Landover, Md. CH=Charlotte, N.C. CI=Riverfront Coliseum, Cincinnati, Ohic CP=Cole Field House, College Park. Md. CS=Chicago Stadium, Chicago, III. DAL=Reunion Arena, Dallas, Texas DAN=Danville, Va.

DAY=Dayton (Ohio) Arena DEN=Denver, Colo. Pepsi Center DN=Denton, Texas DU=Duke University, Durham, N.C.

EJ=Edward Jones Dome, St. Louis, Mo.

#### EL=Elkin. N.C.

EP=Special Events Center, El Paso, Texas

GD=Georgia Dome, Atlanta, Ga. GR=Greensboro (N.C.) Coliseum HON=Blaisdell Center, Honolulu, Hawaii

HOU=Houston (Texas) Summit/

Compac Center HTF=Hartford (Conn.) Civic Center HP=Hershey Park, Pa

IN=RCA (Hoosier) Dome, Indianapolis, Ind.

KC=Kemper Arena, Kansas City, Mo.

KCM=Memorial Auditorium, Kansas City. Mo

LA=Sports Arena, Los Angeles, Calif.

LF=Camelia Bowl, Lafayette, La. LH=Lahaina Civic Center, Maui,

Hawaii LV=Freedom Hall, Louisville, Ky.

LEX=Memorial Coliseum, Lexington, Ky

LJ=Lawrence Joel Coliseum, Winston-Salem, N.C.

LY=Lynchburg, Va.

MA=Madison, Wis.

MCI=MCI Center, Washington, D.C. MI=Knight Center, Miami, Fla.

ML=Meadowlands, East Rutherford, N.J.

MB=Myrtle Beach, S.C.

MSG=Madison Square Garden, New York, N.Y. MO=Morgantown, W.Va. ND=Joyce Center, South Bend, Ind. NO=Louisiana Superdome, New Orleans, La. NOM=Municipal Auditorium, New Orleans, La. NOR=Norfolk, Va. OG=Dee Events Center, Ogden, Utah OM=Omni, Atlanta, Ga. OAK=The Arena, Oakland, Calif. OC=Orlando (Fla.) CC OR=Orlando (Fla.) Arena OS=Osakajo Hall, Osaka, Japan PB=Pine Bluff (Ark.) Convention Center PH=Palestra, Philadelphia, Pa. PK=Pikeville, Ky. PO=Portland. Ore. PR=Providence (R.I.) CC PS=Philadelphia (Pa.) Spectrum RA=Rupp Arena, Lexington, Ky. RAL=Reynolds Coliseum, Raleigh, N.C. RBC=RBC Center, Raleigh, N.C. RI=Robins Center, Richmond, Va. RICH=Richmond, Va. RM=Memorial Auditorium, Raleigh, N.C. RN=Roanoke, Va. RO=Rochester (N.Y.) War Memorial Coliseum SA=Alamodome. San Antonio SC=Toso Pavilion, Santa Clara, Calif. SE=Kingdome, Seattle SF= Hall of Fame Game, Springfield, Mass SK=Key Arena, Seattle, Wash. SL=Checkerdome, St. Louis, Mo. SLC=Hunstsman Center, Salt Lake City, Utah SP=Bayfront Arena, St. Petersburg, Fla SPF=St. Pete Times Forum, Tampa, Fla ST=Maples Pavilion, Stanford, Calif. STA=Statesville, N.C. SUN=National Car Rental Center, Sunrise, Fla. SY=Carrier Dome, Syracuse, N.Y. TAM=Tampa, Fla. TEM=University Activity Center, Tempe, Ariz. TL=Leon County CC, Tallahassee, Fla. TOK=Aoyoma Gaukin Hall, Tokyo, Japan TUL=Mabee Center, Tulsa, Okla. UC=United Center, Chicago VEG=Las Vegas, Nev. WS=Winston-Salem, N.C. WV=Morgantown, W. Va.





	_	_	_				_		_	_		
(Rankings are listed as UNC/opponent in AP poll.)	12-3-58	W	83	67	(h)	_	2-26-97	W	76	69	(a)	8/12
ALABAMA	1-30-59 3-5-59	W W	60 93	46 69	(c-NS) (r-ACC)	2/- 5/-	1-3-98 1-28-98	W W	73 88	70 79	(a) (h)	1/21 2/-
Tar Heels Won 7 Lost 4	2-8-60	W	93 73	69 54	(I-ACC) (a)	5/- 17/-	1-28-98	W	88 69	79 53	(h) (h)	2/- 9/14
Date W-L NC UA Site Rank	2-19-60	Ŵ	85	80	(c-NS)	19/-	2-4-99	L	63	78	(ii) (a)	12/-
3-27-22 W 20 11 (atl-SCT) -	1-31-61	W	77	46	(h)	4/-	1-6-00	W	65	45	(h)	11/-
3-4-24 W 26 18 (atl-SCT) -	2-18-61	W	61	55	(c-NS)	7/-	2-6-00	W	73	60	(a)	_
1-4-55 L 55 77 (a) -/13		W	54	52	(a)	—	1-17-01	W	92	65	(h)	6/-
12-14-55 W 99 77 (h) 16/5		W	69	59	(c-NS)	—	2-18-01	L	65	75	(a)	1/-
12-19-64 L 61 66 (blc)*-BL	12-5-62 2-16-63	W W	64 79	48 63	(h) (c-NS)	—	3-9-01 1-27-02	W W	99 87	81 69	(GD-ACC)	6/-
3-13-76 L 64 79 (da–NCAAme) 5/8	12-3-63	L (2ot)		66	(c-N3) (a)	_	2-27-02	Ŵ	96	78	(a) (h)	_
3-19-82 W 74 69 (r–NCAAe) 1/13	2-14-64	L (20t)		97	(c-NS)	_	1-14-03	Ŵ	68	66	(h)	_
11-30-89 L 93 101 (a) 12/-		w	77	59	(h)	13/-	2-15-03	L	77	80	(a)	_
12-15-90 W 95 79 (h) 9/20	2-20-65	W	86	84	(c-NS)	—	1-31-04	L	72	81	(a)	12/-
3-21-92 W 64 55 (rc–NCAAse) 18/13	12-1-65	L	74	84	(a)	—	3-2-04	W	69	53	(h)	14/-
ROSTON COLLECT	2-18-66	W	70	66	(c-NS)		1-19-05	W	77	58 56	(a)	6/-
BOSTON COLLEGE Tar Heels Won 6 Lost 3	2-18-67	W L	76 88	65 92	(h) (c-NS)	9/- 4/-	2-19-05 3-11-05	W W	88 88	56 81	(h) (MCI-ACC)	4/- 2/-
Date W-L NC BC Site Rank		Ŵ	115	83	(a)	3/-	2-4-06	Ŵ	76	61	(h)	
3-18-67 W 96 80 (cp-NCAAe) 4/9		W	96	74	(c-NS)	3/-	1-17-07	W	77	55	(a)	4/19
3-22-75 W 110 90 (pr-NCAAe) 6/-	12-16-68	W	90	69	(h)	2/-	1-6-08	W (ot)	90	88	(a)	1/19
3-20-94 L 72 75 (md-NCAAe) 1/-	2-15-69	W	107	81	(c-NS)	2/-	2-10-08	W (2ot		93	(h)	3/-
1-25-06 L 74 81 (h) -/20	3-6-69	W	94	70	(c-ACC)	4/-	3-16-08	W	86	81	(c-ACC)	1/22
3-11-06 L 82 85 (g-ACC) 10/11 2-17-07 W 77 72 (a) 4/21	1-15-70 2-13-70	W W	96 110	91 66	(a) (c-NS)	7/- 10/-					Parias Notas	
2-17-07 W 77 72 (a) 4/21 3-10-07 W 71 56 (tam-ACC) 8/-	1-14-71	Ŵ	92	72	(C-NS) (h)	10/-	UNC at S				Series Notes	
1-31-08 W 91 69 (h) 4/-	2-13-71	Ŵ	86	48	(r) (c-NS)	11/-	UNC at Li				4-12	
3-1-08 W 90 80 (a) 3/-		Ŵ	76	41	(g-ACC)	13/-	UNC at he					
	1-12-72	W	81	61	(a)	3/-	UNC on t	he road:	35-15			
UNC-Boston College Series Notes	2-11-72	W	73	50	(c-NS)	3/-	UNC at ne					
UNC at Smith Center: 1-1	1-10-73	W	92	58	(h)	7/-	Dean Smi					
UNC at Conte Forum: 2-0 UNC at home: 1-1	2-10-73 1-9-74	W W	84 102	69 90	(c-NS)	6/- 5/-	Bill Guthr Matt Doh					
UNC on the road: 2-0	2-2-74	Ŵ	61	90 60	(a) (h)	5/- 4/-	Roy Willia					
UNC at neutral sites: 3-2	1-9-75	Ŵ	74	72	(h)	15/-	UNC By D			<b>JUII</b> . <b>J</b>		
Dean Smith vs. Boston College: 2-1	2-1-75	L	72	80	(a)	10/-	1920s: 2-0			<b>)s</b> : 20-	3	
Roy Williams vs. Boston College: 4-2	3-7-75	W (ot)	76	71	(g-ACC)	12/14	1930s: 4-	1	1980	<b>)s:</b> 19-	3	
UNC By Decades:	1-7-76	W	83	64	(a)	6/-	1940s: 6-0			<b>)s:</b> 19-		
<b>1960s:</b> 1-0 <b>1990s:</b> 0-1	1-31-76	W	79	64	(h)	4/-	1950s: 18		2000	<b>)s:</b> 16-	3	
<b>1970s:</b> 1-0 <b>2000s:</b> 4-2	3-5-76	W	82	74	(cc-ACC)	4/-	1960s: 17					
UNC in Overtime: 0-0 UNC Biggest Win: 22 (91-69, 2007-08)	1-5-77	W L	91 73	63 93	(g) (a)	6/16 4/19	UNC in O			10.66	1969-70; 106-	62 1003-04)
UNC Biggest Loss: 7 (74-81, 2005-06)	1-4-78	W (ot)	79	77	(a)	2/-	UNC Bigg					02, 1999-94)
UNC Most Points: 110 (1974-75)	1-28-78	W	98	64	(u) (h)	3/-	UNC Mos					
· · · · ·	1-3-79	W	90	68	(g)	5/-			`		,	
UC SANTA BARBARA	1-27-79	L	61	66	(a)	2/-				OF C	HARLESTO	ł
Tar Heels Won 2 Lost 0												
Dete MUL NO DVIL Offer Devil	1-2-80	L	76	93	(a)	6/-	Tar Heels				0.4	Dente
Date W–L NC BYU Site Rank	1-26-80	W	73	70	(h)	13/12	Date	W-L	NC	сс	Site	Rank
11-25-05 W 83 66 (h) —	1-26-80 1-28-81	W W	73 61	70 47	(h) (a)	13/12 12/-	Date 12-5-98	W–L	<b>NC</b> 64	<b>CC</b> 66	(c-FL)	3/-
	1-26-80 1-28-81 2-21-81	W W W	73 61 75	70 47 61	(h) (a) (h)	13/12 12/- 13/-	Date 12-5-98 12-3-99	<b>W–L</b> L W	NC 64 72	<b>CC</b> 66 54	(c-FL) (c-FL)	3/- 2/-
11-25-05 W 83 66 (h) —	1-26-80 1-28-81	W W	73 61	70 47	(h) (a) (h) (h)	13/12 12/-	Date 12-5-98	W–L	<b>NC</b> 64	<b>CC</b> 66	(c-FL)	3/-
11-25-05 W 83 66 (h) — 12-22-07 W 105 70 (h) 1/-	1-26-80 1-28-81 2-21-81 1-27-82	W W W W	73 61 75 77 55 84	70 47 61 72 49 81	(h) (a) (h)	13/12 12/- 13/- 2/-	<b>Date</b> 12-5-98 12-3-99 12-30-00	W–L L W W	NC 64 72 64	<b>CC</b> 66 54 60	(c-FL) (c-FL) (c-FL)	3/- 2/-
11-25-05 W 83 66 (h) — 12-22-07 W 105 70 (h) 1/- CHAMINADE (first meeting)	1-26-80 1-28-81 2-21-81 1-27-82 2-20-82 2-2-83 2-27-83		73 61 75 77 55 84 93	70 47 61 72 49 81 80	(h) (a) (h) (h) (a) (a) (h)	13/12 12/- 13/- 2/- 2/- 1/- 1/-	Date 12-5-98 12-3-99 12-30-00 12-21-01	W-L L W W L	NC 64 72 64 60	CC 66 54 60 66 DUK	(c-FL) (c-FL) (c-FL) (c-TOC)	3/- 2/-
11-25-05 W 83 66 (h) — 12-22-07 W 105 70 (h) 1/- CHAMINADE (first meeting) CLEMSON	1-26-80 1-28-81 2-21-81 1-27-82 2-20-82 2-2-83 2-27-83 3-11-83	W W W W W W	73 61 75 77 55 84 93 105	70 47 61 72 49 81 80 79	(h) (a) (h) (h) (a) (a) (h) (om-ACC)	13/12 12/- 13/- 2/- 1/- 1/- 11/- 5/-	Date 12-5-98 12-3-99 12-30-00 12-21-01 Tar Heels	W-L L W L	NC 64 72 64 60	CC 66 54 60 66 <b>DUK</b> ost 97	(c-FL) (c-FL) (c-FL) (c-TOC)	3/- 2/- 14/- 
11-25-05         W         83         66         (h)         —           12-22-07         W         105         70         (h)         1/-           CHAMINADE           (first meeting)         CLEMSON           Tar Heels Won 121         Lost 19	1-26-80 1-28-81 2-21-81 1-27-82 2-20-82 2-2-83 2-27-83 3-11-83 2-1-84	W W W W W W W W W	73 61 75 77 55 84 93 105 97	70 47 61 72 49 81 80 79 75	(h) (a) (h) (h) (a) (a) (h) (om-ACC) (g)	13/12 12/- 13/- 2/- 1/- 11/- 5/- 1/-	Date 12-5-98 12-3-99 12-30-00 12-21-01 Tar Heels Date	W-L L W L Won 1 W-L	NC 64 72 64 60 28 L0 NC	CC 66 54 60 66 <b>DUK</b> ost 97 DU	(C-FL) (C-FL) (C-FL) (C-TOC)	3/- 2/-
11-25-05         W         83         66         (h)            12-22-07         W         105         70         (h)         1/-           CHAMINADE           (first meeting)           CLEMSON           Tar Heels         Won 121         Lost 19           Date         W-L         NC         CU         Site         Rank	1-26-80 1-28-81 2-21-81 1-27-82 2-20-82 2-2-83 2-2-83 3-11-83 2-1-84 2-26-84	W W W W W W W W W	73 61 75 77 55 84 93 105 97 82	70 47 61 72 49 81 80 79 75 71	(h) (a) (h) (a) (a) (a) (om-ACC) (g) (a)	13/12 12/- 13/- 2/- 2/- 1/- 11/- 5/- 1/- 1/-	Date 12-5-98 12-3-99 12-30-00 12-21-01 Tar Heels Date 1-24-20	W-L L W L Won 1 W-L W	NC 64 72 64 60 <b>28</b> L0 NC 36	CC 66 54 60 66 DUK ost 97 DU 25	(c-FL) (c-FL) (c-FL) (c-TOC) (c-TOC)	3/- 2/- 14/- 
11-25-05         W         83         66         (h)            12-22-07         W         105         70         (h)         1/-           CHAMINADE           (first meeting)           Tar Heels Won 121         Lost 19           Date         W-L         NC         CU         Site         Rank           1-15-26         W         50         20         (h)	1-26-80 1-28-81 2-21-81 1-27-82 2-20-82 2-20-82 2-283 3-11-83 2-1-84 2-26-84 3-9-84	W W W W W W W W W W W W	73 61 75 77 55 84 93 105 97 82 78	70 47 61 72 49 81 80 79 75 71 66	(h) (a) (h) (a) (a) (a) (d) (g) (g) (g) (g) (g)	13/12 12/- 13/- 2/- 1/- 1/- 1/- 1/- 1/- 1/- 1/-	Date 12-5-98 12-3-99 12-30-00 12-21-01 Tar Heels Date 1-24-20 3-1-20	W-L L W U L Won 1 W-L W L	NC 64 72 64 60 8 <b>NC</b> 36 18	CC 66 54 60 66 <b>DUK</b> ost 97 DU 25 19	(c-FL) (c-FL) (c-FL) (c-TOC) (c-TOC) (c-TOC) (c-TOC) (c-TOC)	3/- 2/- 14/- — <b>Rank</b> —
11-25-05         W         83         66         (h)            12-22-07         W         105         70         (h)         1/-           CHAMINADE           (first meeting)           CLEMSON           Tar Heels         Won 121         Lost 19           Date         W-L         NC         CU         Site         Rank	1-26-80 1-28-81 2-21-81 1-27-82 2-20-82 2-2-83 2-2-83 3-11-83 2-1-84 2-26-84	W W W W W W W W W	73 61 75 77 55 84 93 105 97 82	70 47 61 72 49 81 80 79 75 71	(h) (a) (h) (a) (a) (a) (om-ACC) (g) (a)	13/12 12/- 13/- 2/- 2/- 1/- 11/- 5/- 1/- 1/-	Date 12-5-98 12-3-99 12-30-00 12-21-01 Tar Heels Date 1-24-20	W-L L W L Won 1 W-L W	NC 64 72 64 60 <b>28</b> L0 NC 36	CC 66 54 60 66 DUK ost 97 DU 25	(c-FL) (c-FL) (c-FL) (c-TOC) (c-TOC)	3/- 2/- 14/- 
11-25-05         W         83         66         (h)            12-22-07         W         105         70         (h)         1/-           CHAMINADE           (first meeting) <b>CLEMSON</b> Tar Heels Won 121 Lost 19           Date         W-L         NC         CU         Site         Rank           1-15-26         W         50         20         (h)            2-26-26         W         52         21         (atl-SCT)            1-3-34         W         38         26         (h)            1-3-36         W         24         23         (h)	1-26-80 1-28-81 2-21-81 1-27-82 2-20-82 2-2-83 2-27-83 2-17-84 2-26-84 3-9-84 1-30-85 2-23-85 2-23-85 2-1-86	W W W W W W W W W W W W W W W W W W	73 61 75 77 55 84 93 105 97 82 78 50 84 85	70 47 61 72 49 81 80 79 75 71 66 52 50 67	(h) (a) (h) (a) (a) (a) (h) (om-ACC) (g) (a) (g-ACC) (a)	13/12 12/- 2/- 1/- 1/- 1/- 1/- 1/- 1/- 1/- 1/- 13/- 1/-	Date 12-5-98 12-3-99 12-30-00 12-21-01 Tar Heels Date 1-24-20 3-1-20 1-26-21 2-23-21 3-5-21	<b>W-L</b> L W U L <b>Won 1</b> <b>W-L</b> W L L W W W	NC 64 72 64 60 <b>28</b> L0 NC 36 18 22 41 55	CC 66 54 60 66 <b>DUK</b> 0st 97 DU 25 19 25 19 25 19 18	(c-FL) (c-FL) (c-FL) (c-TOC) (c-TOC) (c-TOC) (c-TOC) (h) (h) (h)	3/- 2/- 14/- — — — — — — — — — — — —
11-25-05         W         83         66         (h)            12-22-07         W         105         70         (h)         1/-           CHAMINADE           (first meeting)           CLEMSON           Tar Heels Won 121 Lost 19           Date         W-L         NC         CU         Site         Rank           1-15-26         W         50         20         (h)            2-26-26         W         52         21         (atl-SCT)            1-3-34         W         38         26         (h)            1-3-36         W         24         23         (h)            2-24-36         W (ot)         35         34         (a)	1-26-80 1-28-81 2-21-81 1-27-82 2-20-82 2-2-83 2-27-83 3-11-83 2-1-84 2-26-84 3-9-84 1-30-85 2-23-85 2-1-86 2-12-86	W W W W W W W W W W W W W W W W	73 61 75 77 55 84 93 105 97 82 78 50 84 85 79	70 47 61 72 49 81 80 79 75 71 66 52 50 67 64	(h) (a) (h) (a) (a) (a) (a) (g) (a) (g) ACC) (a) (h) (h) (a)	13/12 12/- 13/- 2/- 2/- 1/- 1/- 1/- 1/- 1/- 1/- 1/- 1/- 1/- 1	Date 12-5-98 12-3-99 12-30-00 12-21-01 <b>Tar Heels</b> Date 1-24-20 3-1-20 1-26-21 2-23-21 3-5-21 2-4-22	<b>W–L</b> L W U L <b>Won 1</b> <b>W-L</b> W L L W W W W	NC 64 72 64 60 28 L0 80 28 L0 80 80 80 80 80 80 80 80 80 80 80 80 80	CC 66 54 60 66 <b>DUK</b> 0st 97 DU 25 19 25 19 25 19 18 22	(c-FL) (c-FL) (c-FL) (c-TOC) (c-TOC) (c-TOC) (a) (a) (a) (b) (b) (b)	3/- 2/- 14/- — — — — — — — — — — — —
11-25-05         W         83         66         (h)            12-22-07         W         105         70         (h)         1/-           CHAMINADE           (first meeting)           CLEMSON           Tar Heels Won 121 Lost 19           Date         W-L         NC         CU         Site         Rank           1-15-26         W         50         20         (h)            2-26-26         W         52         21         (atl-SCT)            1-3-34         W         38         26         (h)            1-3-36         W         24         23         (h)            2-24-36         W (ot)         35         34         (a)            2-1-38         W         44         34         (h)	1-26-80 1-28-81 2-21-81 1-27-82 2-20-82 2-2-83 3-11-83 2-27-83 3-11-83 2-26-84 3-9-84 1-30-85 2-23-85 2-1-86 2-12-86 1-28-87	W W W W W W W W W W W W W W W W W	73 61 75 77 55 84 93 105 97 82 78 50 84 85 79 108	70 47 61 72 49 81 80 79 75 71 66 52 50 67 64 99	(h) (a) (h) (a) (a) (a) (d) (g) (a) (g-ACC) (a) (h) (h) (h) (a) (a) (a)	13/12 12/- 13/- 2/- 1/- 1/- 1/- 1/- 1/- 1/- 13/- 1/- 1/- 1/- 1/- 1/-	Date 12-5-98 12-3-99 12-30-00 12-21-01 <b>Tar Heels</b> Date 1-24-20 3-1-20 1-26-21 2-23-21 3-5-21 2-4-22 3-7-22	W-L L W L U W L L U W L L W W W W W W	NC 64 72 64 60 28 L0 80 28 L0 80 80 80 80 80 80 80 80 80 80 80 80 80	CC 66 54 60 66 <b>DUK</b> 0st 97 DU 25 19 25 19 25 19 18 22 23	(c-FL) (c-FL) (c-FL) (c-TOC) (c-TOC) (c-TOC) (c-TOC) (c-TOC) (c-TOC) (c-TOC) (c-TOC) (c-TOC) (c-TOC) (c-FL)	3/- 2/- 14/- — — — — — — — — — — — — — — —
11-25-05         W         83         66         (h)            12-22-07         W         105         70         (h)         1/-           CHAMINADE           (first meeting)           CLEMSON           Tar Heels Won 121 Lost 19           Date         W-L         NC         CU         Site         Rank           1-15-26         W         50         20         (h)            2-26-26         W         52         21         (atl-SCT)            1-3-34         W         38         26         (h)            1-3-36         W         24         23         (h)            2-24-36         W (ot)         35         34         (a)            2-1-38         W         44         34         (h)            3-1-39         L         43         44         (r-SCTm)	1-26-80 1-28-81 2-21-81 1-27-82 2-20-82 2-2-83 3-11-83 2-1-84 2-26-84 3-9-84 1-30-85 2-23-85 2-1-86 2-12-86 2-12-86 2-12-86 7-221-87	W W W W W W W W W W W W W W W W W W W	73 61 75 77 55 84 93 105 97 82 78 50 84 85 79 108 96	70 47 61 72 49 81 80 79 75 71 66 52 50 67 64 99 80	(h) (a) (h) (a) (a) (om-ACC) (g) (a) (g-ACC) (a) (h) (h) (h) (a) (a) (h)	13/12 12/- 2/- 1/- 1/- 1/- 1/- 1/- 13/- 1/- 1/- 1/- 1/- 1/- 1/- 1/- 1/-	Date 12-5-98 12-3-99 12-30-00 12-21-01 Tar Heels Date 1-24-20 3-1-20 1-26-21 2-23-21 3-5-21 2-4-22 3-7-22 2-3-23	W-L L W L U W L L U U U U U W W W W W W W	NC 64 72 64 60 <b>28</b> L0 NC 36 18 22 41 55 38 29 20	CC 66 54 60 66 <b>DUK</b> 05t 97 DU 25 19 25 19 18 22 23 19	(c-FL) (c-FL) (c-FL) (c-TOC) (c-TOC) (c-TOC) (c-TOC) (c-TOC) (c-TOC) (c-TOC) (c-TOC) (c-TOC) (c-TOC) (c-FL)	3/- 2/- 14/- — — — — — — — — — — — —
11-25-05         W         83         66         (h)            12-22-07         W         105         70         (h)         1//           CHAMINADE           (first meeting)           CLEMSON           Tar Heels Won 121 Lost 19           Date         W-L         NC         CU         Site         Rank           1-15-26         W         50         20         (h)            2-26-26         W         52         21         (atl-SCT)            1-3-34         W         38         26         (h)            1-3-36         W         24         23         (h)            2-24-36         W (ot)         35         34         (a)            2-1-38         W         44         34         (h)            2-3-40         W         39         31         (a)	1-26-80 1-28-81 2-21-81 1-27-82 2-20-82 2-2-83 2-27-83 2-17-84 2-26-84 3-9-84 1-30-85 2-23-85 2-1-86 2-12-86 1-28-87 2-21-87 2-21-87 2-24-88	W W W W W W W W W W W W W W W W W W W	73 61 75 77 55 84 93 105 97 82 78 50 84 85 79 108 96 88	70 47 61 72 49 81 80 79 75 71 66 52 50 67 64 99 80 64	(h) (a) (h) (a) (a) (a) (com-ACC) (g) (a) (g-ACC) (a) (h) (h) (h) (a) (a) (h) (a)	13/12 12/- 2/- 2/- 1/- 1/- 1/- 1/- 1/- 1/- 1/- 1/- 1/- 1	Date 12-5-98 12-3-99 12-30-00 12-21-01 Tar Heels Date 1-24-20 3-1-20 1-26-21 2-23-21 3-5-21 2-4-22 3-7-22 2-3-23 2-17-23	<b>W-L</b> L W U L <b>Won 1</b> <b>W-L</b> W L L W W W W W W W W	NC 64 72 64 60 <b>28</b> L0 NC 36 18 22 41 55 38 29 20 36	CC 66 54 60 66 <b>DUK</b> 05t 97 DU 25 19 25 19 18 22 23 19 18 22 23 19 22	(c-FL) (c-FL) (c-FL) (c-TOC) (c-TOC) (c-TOC) (c-TOC) (c-TOC) (c-TOC) (c-TOC) (c-TOC) (c-TOC) (c-TOC) (c-FL) (c-FL) (c-FL) (c-FL) (c-FL) (c-FL) (c-FL) (c-FL) (c-FL) (c-FL) (c-FL) (c-TOC) (c-T	3/- 2/- 14/- — — — — — — — — — — — — — — — — — — —
11-25-05         W         83         66         (h)            12-22-07         W         105         70         (h)         1/-           CHAMINADE           (first meeting)           CLEMSON           Tar Heels Won 121 Lost 19           Date         W-L         NC         CU         Site         Rank           1-15-26         W         50         20         (h)            2-26-26         W         52         21         (atl-SCT)            1-3-34         W         38         26         (h)            1-3-36         W         24         23         (h)            2-24-36         W (ot)         35         34         (a)            2-1-38         W         44         34         (h)             2-3-40         W         39         31         (a)          -           2-19-40         W         47         30         (h)	1-26-80 1-28-81 2-21-81 1-27-82 2-20-82 2-2-83 2-27-83 2-1-84 2-26-84 3-9-84 1-30-85 2-1-84 2-23-85 2-1-86 2-12-86 1-28-87 2-21-87 2-4-88 2-28-88	W W W W W W W W W W W W W W W W W W W	73 61 75 77 55 84 93 105 97 82 78 50 84 85 79 108 96 88 88	70 47 61 72 49 81 80 79 75 71 66 52 50 67 64 99 80 64 52	(h) (a) (h) (a) (a) (a) (a) (g) (a) (g)-ACC) (a) (h) (h) (a) (a) (h) (a) (a) (h) (a) (h)	13/12 12/- 2/- 1/- 1/- 1/- 1/- 1/- 13/- 1/- 1/- 1/- 1/- 1/- 1/- 1/- 1/-	Date 12-5-98 12-3-99 12-30-00 12-21-01 Tar Heels Date 1-24-20 3-1-20 1-26-21 2-23-21 3-5-21 2-4-22 3-7-22 2-3-23 2-17-23 1-31-24	<b>W-L</b> L W U L W L L W W W W W W W W W W W W	NC 64 72 64 60 28 8 28 41 55 38 29 20 36 31	CC 66 54 60 66 <b>DUK</b> 05t 97 DU 25 19 25 19 25 19 25 19 25 19 22 23 19 22 20	(c-FL) (c-FL) (c-FL) (c-TOC) (c-TOC) (c-TOC) (c-TOC) (h) (a) (a) (b) (b) (b) (b) (c) (c) (c) (c) (c) (c) (c) (c) (c) (c	3/- 2/- 14/- — — — — — — — — — — — — — — — — — — —
11-25-05         W         83         66         (h)            12-22-07         W         105         70         (h)         1//           CHAMINADE           (first meeting)           CLEMSON           Tar Heels Won 121 Lost 19           Date         W-L         NC         CU         Site         Rank           1-15-26         W         50         20         (h)            2-26-26         W         52         21         (atl-SCT)            1-3-34         W         38         26         (h)            1-3-36         W         24         23         (h)            2-24-36         W (ot)         35         34         (a)            2-1-38         W         44         34         (h)            2-3-40         W         39         31         (a)	1-26-80 1-28-81 2-21-81 1-27-82 2-20-82 2-2-83 2-27-83 2-17-84 2-26-84 3-9-84 1-30-85 2-23-85 2-1-86 2-12-86 1-28-87 2-21-87 2-21-87 2-24-88	W W W W W W W W W W W W W W W W W W W	73 61 75 77 55 84 93 105 97 82 78 50 84 85 79 108 96 88	70 47 61 72 49 81 80 79 75 71 66 52 50 67 64 99 80 64	(h) (a) (h) (a) (a) (a) (com-ACC) (g) (a) (g-ACC) (a) (h) (h) (h) (a) (a) (h) (a)	13/12 12/- 2/- 1/- 1/- 1/- 1/- 1/- 1/- 1/- 1/- 1/- 1	Date 12-5-98 12-3-99 12-30-00 12-21-01 Tar Heels Date 1-24-20 3-1-20 1-26-21 2-23-21 3-5-21 2-4-22 3-7-22 2-3-23 2-17-23	<b>W-L</b> L W U L <b>Won 1</b> <b>W-L</b> W L L W W W W W W W W	NC 64 72 64 60 <b>28</b> L0 NC 36 18 22 41 55 38 29 20 36	CC 66 54 60 66 <b>DUK</b> 05t 97 DU 25 19 25 19 18 22 23 19 18 22 23 19 22	(c-FL) (c-FL) (c-FL) (c-TOC) (c-TOC) (c-TOC) (c-TOC) (c-TOC) (c-TOC) (c-TOC) (c-TOC) (c-TOC) (c-TOC) (c-FL) (c-FL) (c-FL) (c-FL) (c-FL) (c-FL) (c-FL) (c-FL) (c-FL) (c-FL) (c-FL) (c-TOC) (c-T	3/- 2/- 14/- — — — — — — — — — — — — — — — — — — —
$\begin{array}{c ccccccccccccccccccccccccccccccccccc$	1-26-80 1-28-81 2-21-81 1-27-82 2-20-82 2-2-83 3-21-84 2-26-84 3-9-84 1-30-85 2-23-85 2-12-86 2-12-86 1-28-87 2-21-87 2-21-87 2-21-87 2-21-87 2-21-87 2-21-87 2-25-89 1-27-90	W W W W W W W W W W W W W W W W W W L	73 61 75 77 55 84 93 105 97 82 78 50 84 85 79 108 96 88 88 88 82	70 47 61 72 49 81 80 79 75 71 66 52 50 67 64 99 80 64 52 85 86 60	(h) (a) (h) (a) (a) (om-ACC) (g) (a) (g-ACC) (a) (h) (h) (h) (a) (a) (h) (a) (h) (a) (h) (a) (b) (a)	13/12 12/- 2/- 1/- 1/- 1/- 1/- 1/- 1/- 1/- 1/- 1/- 1	Date 12-5-98 12-3-99 12-30-00 12-21-01 Tar Heels Date 1-24-20 3-1-20 1-26-21 2-23-21 3-5-21 2-4-22 3-7-22 2-3-23 2-17-23 1-31-24 2-19-24 1-24-25 2-14-25	W-L L W U L W U L L U W W W W W W W W W W	NC 64 72 64 60 <b>NC</b> 36 18 22 41 55 38 29 20 36 31 23 25 34	CC 66 54 60 66 05t 97 DU 25 19 25 19 25 19 25 19 22 23 19 22 20 20 21 18	(c-FL) (c-FL) (c-FL) (c-TOC) (c-TOC) (c-TOC) (c-TOC) (c-TOC) (c-TOC) (c-TOC) (c-TOC) (c-TOC) (c-FL) (c-FL) (c-FL) (c-FL) (c-FL) (c-FL) (c-FL) (c-FL) (c-FL) (c-FL) (c-FL) (c-FL) (c-FL) (c-FL) (c-FL) (c-FL) (c-TOC) (c-FL) (c-TOC) (c-TOC) (c-FL) (c-TOC) (c-FL) (c-TOC) (c-FL) (c-TOC) (c-FL) (c-TOC) (c-TOC) (c-FL) (c-TOC) (c-FL) (c-TOC) (c-FL) (c-FL) (c-TOC) (c-FL) (c-TOC) (c-TOC) (c-FL) (c-TOC) (c-FL) (c-TOC) (c-TO	3/- 2/- 14/- — — — — — — — — — — — — — — — — — — —
$\begin{array}{c ccccccccccccccccccccccccccccccccccc$	1-26-80           1-28-81           2-21-81           1-27-82           2-2-83           2-27-83           2-27-83           2-1-84           2-9-84           3-9-84           1-30-85           2-1-86           2-12-86           1-28-87           2-21-87           2-4-88           2-18-88           2-18-90	W W W W W W W W W W W W W W W W W W W	73 61 75 55 84 93 105 97 82 97 85 0 84 85 97 08 84 85 97 108 88 88 88 82 100 83 61	70 47 61 72 49 81 80 79 75 71 66 52 50 67 49 980 64 52 85 86 60 69	(h) (a) (h) (a) (a) (a) (m-ACC) (g) (a) (g-ACC) (a) (h) (h) (a) (a) (h) (a) (a) (h) (a) (h) (a) (h) (a) (h) (a) (b) (a) (b) (b) (c) (c) (c) (c) (c) (c) (c) (c) (c) (c	13/12 12/- 2/- 2/- 1/- 1/- 1/- 1/- 1/- 1/- 1/- 1/- 1/- 1	Date 12-5-98 12-3-99 12-30-00 12-21-01 Tar Heels Date 1-24-20 3-1-20 1-26-21 2-23-21 3-5-21 2-4-22 3-7-22 2-3-23 2-17-23 1-31-24 2-19-24 1-24-25 2-14-25 1-13-26	W-L           L           Won 1           WL           W      W           W <th>NC 64 72 64 60 <b>28</b> Lt NC 36 18 22 41 55 38 29 20 36 31 23 25 34 38</th> <th>CC 66 54 60 66 <b>DUK</b> 25 19 19 25 19 18 22 23 19 22 20 20 20 20 21 18 22 18 22</th> <th>(c-FL) (c-FL) (c-FL) (c-TOC) (c-TOC) (c-TOC) (c-TOC) (c-TOC) (c-TOC) (c-TOC) (c-TOC) (c-FL) (c-TOC) (c-FL) (c-FL) (c-FL) (c-FL) (c-FL) (c-FL) (c-FL) (c-FL) (c-FL) (c-FL) (c-FL) (c-FL) (c-FL) (c-FL) (c-TOC) (c-FL) (c-TOC) (c-FL) (c-TOC) (c-TOC) (c-FL) (c-TOC) (c-FL) (c-TOC) (c-FL) (c-TOC) (c-TOC) (c-FL) (c-TOC) (c-FL) (c-TOC) (c-TOC) (c-FL) (c-TOC) (c-FL) (c-TOC) (</th> <th>3/- 2!- 14/- — — — — — — — — — — — — — — — — — — —</th>	NC 64 72 64 60 <b>28</b> Lt NC 36 18 22 41 55 38 29 20 36 31 23 25 34 38	CC 66 54 60 66 <b>DUK</b> 25 19 19 25 19 18 22 23 19 22 20 20 20 20 21 18 22 18 22	(c-FL) (c-FL) (c-FL) (c-TOC) (c-TOC) (c-TOC) (c-TOC) (c-TOC) (c-TOC) (c-TOC) (c-TOC) (c-FL) (c-TOC) (c-FL) (c-FL) (c-FL) (c-FL) (c-FL) (c-FL) (c-FL) (c-FL) (c-FL) (c-FL) (c-FL) (c-FL) (c-FL) (c-FL) (c-TOC) (c-FL) (c-TOC) (c-FL) (c-TOC) (c-TOC) (c-FL) (c-TOC) (c-FL) (c-TOC) (c-FL) (c-TOC) (c-TOC) (c-FL) (c-TOC) (c-FL) (c-TOC) (c-TOC) (c-FL) (c-TOC) (c-FL) (c-TOC) (	3/- 2!- 14/- — — — — — — — — — — — — — — — — — — —
$\begin{array}{c ccccccccccccccccccccccccccccccccccc$	1-26-80 1-28-81 2-21-81 1-27-82 2-20-82 2-2-83 2-1-84 2-26-84 3-9-84 1-30-85 2-1-86 2-12-86 1-28-87 2-21-87 2-4-88 2-28-88 2-1-89 2-25-89 1-27-90 2-24-90 1-31-91	W W W W W W W W W W W W W W W W W W W	73 61 75 55 84 93 105 97 82 78 50 84 85 79 108 96 88 88 88 82 100 83 61 90	70 47 61 72 49 81 80 79 75 50 67 64 52 50 67 64 99 80 64 52 85 86 60 69 77	(h) (a) (h) (a) (a) (a) (a) (g) (a) (g)-ACC) (a) (h) (a) (h) (a) (h) (a) (h) (a) (h) (a) (h) (a) (h) (a) (a) (b) (a) (a) (a) (b) (c) (c) (c) (c) (c) (c) (c) (c) (c) (c	13/12 12/- 13/- 2/- 2/- 1/- 1/- 1/- 1/- 1/- 1/- 1/- 1/- 1/- 1	Date 12-5-98 12-3-99 12-30-00 12-21-01 <b>Tar Heels</b> Date 1-24-20 3-1-20 1-26-21 2-23-21 3-5-21 2-4-22 3-7-22 2-3-23 2-17-23 1-31-24 2-19-24 1-24-25 2-14-25 1-13-26 2-20-26	W-L           L           Won 1           WL           W      W           W <th>NC 64 72 64 60 <b>28 LC</b> NC 36 18 22 41 55 38 29 20 36 31 23 25 34 8 8 44</th> <th>CC 66 54 60 66 <b>DUK</b> 05t 97 19 25 19 25 19 25 19 18 22 23 19 22 20 20 21 18 20 20 21</th> <th>(c-FL) (c-FL) (c-FL) (c-TOC) (</th> <th>3/- 2/- 14/-             -</th>	NC 64 72 64 60 <b>28 LC</b> NC 36 18 22 41 55 38 29 20 36 31 23 25 34 8 8 44	CC 66 54 60 66 <b>DUK</b> 05t 97 19 25 19 25 19 25 19 18 22 23 19 22 20 20 21 18 20 20 21	(c-FL) (c-FL) (c-FL) (c-TOC) (	3/- 2/- 14/-             -
$\begin{array}{c ccccccccccccccccccccccccccccccccccc$	1-26-80           1-28-81           2-21-81           1-27-82           2-20-82           2-2-83           2-1-84           2-26-84           3-9-84           1-30-85           2-23-85           2-1-86           2-23-85           2-1-86           2-28-88           2-21-87           2-4-88           2-25-89           1-27-90           2-24-90           2-3-91	W W W W W W W W W W W W W W W W W W W	73 61 75 77 55 84 93 105 97 82 78 50 84 85 79 108 96 88 88 88 88 88 82 100 83 61 90 73	70 47 61 72 49 81 80 79 75 71 66 52 50 67 64 99 80 64 99 80 64 52 85 86 60 977 57	(h) (a) (h) (a) (a) (a) (com-ACC) (g) (a) (g) (a) (g-ACC) (a) (h) (h) (a) (h) (a) (h) (a) (h) (a) (h) (a) (h) (a) (h) (a) (h) (a) (h) (a) (b) (b) (com-ACC)	13/12 12/- 2/- 2/- 1/- 1/- 1/- 1/- 1/- 1/- 1/- 1/- 1/- 1	Date 12-5-98 12-3-99 12-30-00 12-21-01 Tar Heels Date 1-24-20 3-1-20 1-26-21 2-23-21 3-5-21 2-4-22 3-7-22 2-3-23 2-17-23 2-17-23 1-31-24 2-19-24 1-24-25 2-14-25 2-14-25 2-14-25 2-14-25 1-13-26 2-20-26 1-31-27	W-L           L           Won1           W           L           W           L           W      W           W	NC 64 72 64 60 NC NC 82 82 83 82 20 36 18 22 41 55 38 29 20 36 31 23 22 34 84 44 40	CC 66 54 60 66 <b>DUK</b> 25 19 25 19 25 19 25 19 22 23 19 22 23 19 22 20 20 21 18 20 20 21 33	(c-FL) (c-FL) (c-FL) (c-TOC) (c-TOC) (c-TOC) (c-TOC) (c-TOC) (c-TOC) (c-TOC) (c-TOC) (c-TOC) (c-TOC) (c-TOC) (c-TOC) (c-TOC) (c-TL) (c-TL) (c-TL) (c-TL) (c-TL) (c-TL) (c-TL) (c-TL) (c-TL) (c-TL) (c-TL) (c-TL) (c-TL) (c-TL) (c-TL) (c-TOC)	3/- 2/- 14/-             -
$\begin{array}{c ccccccccccccccccccccccccccccccccccc$	1-26-80           1-28-81           2-21-81           1-27-82           2-20-82           2-2-83           2-27-83           3-11-83           2-1-84           2-26-84           3-9-84           1-30-85           2-1-86           2-12-86           2-12-86           2-12-87           2-4-88           2-28-89           1-27-90           2-24-90           1-31-91           3-8-91	W W W W W W W W W W W W W W W W W W W	73 61 75 55 84 93 105 97 82 78 27 85 08 84 85 79 108 96 88 88 88 82 100 83 61 90 73 67	$\begin{array}{c} 70\\ 47\\ 61\\ 72\\ 49\\ 81\\ 80\\ 79\\ 75\\ 71\\ 66\\ 52\\ 50\\ 67\\ 64\\ 99\\ 80\\ 64\\ 52\\ 85\\ 86\\ 60\\ 69\\ 77\\ 57\\ 59 \end{array}$	(h) (a) (h) (a) (a) (a) (c) (a) (c) (a) (c) (a) (c) (a) (b) (b) (c) (a) (c) (c) (c) (c) (c) (c) (c) (c) (c) (c	13/12 12/- 13/- 2/- 2/- 1/- 1/- 1/- 1/- 1/- 1/- 1/- 1/- 1/- 1	Date 12-5-98 12-3-99 12-30-00 12-21-01 Tar Heels Date 1-24-20 3-1-20 1-26-21 2-23-21 3-5-21 2-4-22 3-7-22 2-3-23 2-17-23 1-31-24 2-19-24 1-24-25 2-14-25 2-14-25 1-13-26 2-20-26 1-31-27 2-22-27	W-L           L           Won1           WL           WL           WL           W      W      W      W<	NC 64 72 64 60 <b>28 LC</b> 36 18 22 41 55 38 29 20 36 31 23 25 34 38 44 40 37	CC 66 54 60 66 DUK 25 19 25 19 25 19 25 19 18 22 20 20 20 20 20 21 18 22 21 18 22 21 18 22 21 23 33 21	(c-FL) (c-FL) (c-FL) (c-FL) (c-TOC) (c-TOC) (c-TOC) (c-TOC) (c-TOC) (c-TOC) (c-FL) (c-TOC) (c-FL) (c-FL) (c-FL) (c-FL) (c-FL) (c-FL) (c-FL) (c-FL) (c-FL) (c-FL) (c-FL) (c-FL) (c-FL) (c-FL) (c-TOC) (c-FL) (c-TOC) (c	3/- 2!- 14/-             -
$\begin{array}{c ccccccccccccccccccccccccccccccccccc$	1-26-80           1-28-81           2-21-81           1-27-82           2-2-83           2-27-83           2-1-84           2-26-84           3-9-84           1-30-85           2-23-85           2-1-86           2-12-86           1-28-87           2-21-87           2-24-88           2-18-89           1-27-90           2-24-90           1-31-91           2-8-91           1-9-92	₩ ₩ ₩ ₩ ₩ ₩ ₩ ₩ ₩ ₩ ₩ ₩ ₩ ₩ ₩ ₩ ₩ ₩ ₩	73 61 75 55 84 93 105 97 82 78 50 84 85 79 108 96 88 88 88 88 82 100 73 61 90 73 67 103	$\begin{array}{c} 70\\ 47\\ 61\\ 72\\ 49\\ 81\\ 80\\ 79\\ 75\\ 71\\ 66\\ 52\\ 67\\ 64\\ 99\\ 80\\ 64\\ 52\\ 85\\ 86\\ 60\\ 69\\ 77\\ 57\\ 59\\ 69 \end{array}$	(h) (a) (h) (a) (a) (a) (com-ACC) (g) (a) (g-ACC) (a) (h) (h) (a) (a) (h) (a) (h) (a) (h) (a) (h) (a) (h) (a) (b) (b) (c-ACC) (h)	13/12 12/- 13/- 2/- 2/- 1/- 1/- 1/- 1/- 1/- 1/- 1/- 1/- 1/- 1	Date 12-5-98 12-3-99 12-30-00 12-21-01 Tar Heels Date 1-24-20 3-1-20 1-26-21 2-23-21 3-5-21 2-4-22 3-7-22 2-3-23 2-17-23 1-31-24 2-19-24 1-24-25 2-14-25 2-24-25 2-24-25 2-14-25 2-24-25 2-24-25 2-24-25 2-24-25 2-24-25 2-24-25 2-24-25 2-24-25 2-24-25 2-24-25 2-24-27 2-22-27 2-24-25	W-L           L           Won 1           WL           W      W           W <th>NC 64 72 64 60 <b>28</b> LC 36 18 22 41 55 38 29 20 36 31 23 25 34 38 44 40 37 27</th> <th>CC 66 54 60 66 DUK 77 19 25 19 25 19 25 19 18 22 23 19 22 20 20 20 21 18 22 20 20 21 18 22 21 18 22 21 18 22 23 21 23</th> <th>(c-FL) (c-FL) (c-FL) (c-TOC) (</th> <th>3/- 2/- 14/-             -</th>	NC 64 72 64 60 <b>28</b> LC 36 18 22 41 55 38 29 20 36 31 23 25 34 38 44 40 37 27	CC 66 54 60 66 DUK 77 19 25 19 25 19 25 19 18 22 23 19 22 20 20 20 21 18 22 20 20 21 18 22 21 18 22 21 18 22 23 21 23	(c-FL) (c-FL) (c-FL) (c-TOC) (	3/- 2/- 14/-             -
$\begin{array}{c ccccccccccccccccccccccccccccccccccc$	1-26-80           1-28-81           2-21-81           1-27-82           2-20-82           2-2-83           2-27-83           2-1-84           2-9-84           1-30-85           2-1-86           2-12-86           1-28-87           2-21-87           2-4-88           2-18-87           2-25-89           1-27-90           2-24-90           1-31-91           2-23-91           3-9-91           1-9-92           2-15-92	W W W W W W W W W W W W W W W W W W W	73 61 75 55 84 93 105 97 82 78 27 85 08 84 85 79 108 96 88 88 88 82 100 83 61 90 73 67	$\begin{array}{c} 70\\ 47\\ 61\\ 72\\ 49\\ 81\\ 80\\ 79\\ 75\\ 71\\ 66\\ 52\\ 50\\ 67\\ 64\\ 99\\ 80\\ 64\\ 52\\ 85\\ 86\\ 60\\ 69\\ 77\\ 57\\ 59 \end{array}$	(h) (a) (h) (a) (a) (a) (c) (a) (c) (a) (c) (a) (c) (a) (b) (b) (c) (a) (c) (c) (c) (c) (c) (c) (c) (c) (c) (c	13/12 12/- 13/- 2/- 2/- 1/- 1/- 1/- 1/- 1/- 1/- 1/- 1/- 1/- 1	Date 12-5-98 12-3-99 12-30-00 12-21-01 Tar Heels Date 1-24-20 3-1-20 1-26-21 2-23-21 3-5-21 2-4-22 3-7-22 2-3-23 2-17-23 1-31-24 2-19-24 1-24-25 2-14-25 2-14-25 1-13-26 2-20-26 1-31-27 2-22-27	W-L           L           Won1           WL           WL           WL           W      W      W      W<	NC 64 72 64 60 <b>28 LC</b> 36 18 22 41 55 38 29 20 36 31 23 25 34 38 44 40 37	CC 66 54 60 66 DUK 25 19 25 19 25 19 25 19 18 22 20 20 20 20 20 21 18 22 21 18 22 21 18 22 21 23 33 21	(c-FL) (c-FL) (c-FL) (c-FL) (c-TOC) (c-TOC) (c-TOC) (c-TOC) (c-TOC) (c-TOC) (c-FL) (c-TOC) (c-FL) (c-FL) (c-FL) (c-FL) (c-FL) (c-FL) (c-FL) (c-FL) (c-FL) (c-FL) (c-FL) (c-FL) (c-FL) (c-FL) (c-TOC) (c-FL) (c-TOC) (c	3/- 2/- 14/-             -
$\begin{array}{c ccccccccccccccccccccccccccccccccccc$	1-26-80           1-28-81           2-21-81           1-27-82           2-20-82           2-2-83           2-27-83           2-1-84           2-26-84           3-9-84           1-30-85           2-1-86           2-12-86           1-28-87           2-4-88           2-8-88           2-1-87           2-25-89           1-27-90           2-24-90           1-31-91           2-23-91           3-8-91           3-8-91           2-3-92	W W W W W W W W W W W W W W W W W W W	73 61 75 55 84 93 105 97 82 78 85 90 84 85 90 88 88 88 82 100 83 61 90 73 61 90 73 61 90 73 80	$\begin{array}{c} 70\\ 47\\ 61\\ 72\\ 49\\ 81\\ 80\\ 79\\ 75\\ 71\\ 66\\ 52\\ 50\\ 67\\ 64\\ 99\\ 80\\ 64\\ 52\\ 85\\ 86\\ 60\\ 99\\ 77\\ 57\\ 59\\ 69\\ 72\\ \end{array}$	(h) (a) (h) (a) (a) (om-ACC) (g) (a) (g-ACC) (a) (h) (h) (h) (a) (h) (a) (h) (a) (h) (a) (h) (c-ACC) (h) (a) (a) (b) (c) (c) (c) (c) (c) (c) (c) (c) (c) (c	13/12 12/- 13/- 2/- 2/- 1/- 1/- 1/- 1/- 1/- 1/- 1/- 1/- 1/- 1	Date 12-5-98 12-3-99 12-30-00 12-21-01 <b>Tar Heels</b> Date 1-24-20 3-1-20 1-26-21 2-23-21 3-5-21 2-4-22 3-7-22 2-3-23 2-17-23 1-31-24 2-19-24 1-24-25 1-13-26 2-20-26 1-31-27 2-22-27 2-4-28 2-11-28	Won 1           W           W           L           W           L           W      W      W      W	NC 64 72 64 60 <b>28</b> 60 <b>28</b> 60 <b>28</b> 60 <b>28</b> 60 86 83 82 41 55 38 20 36 31 22 23 22 33 4 34 84 44 037 27 32	CC 66 54 60 66 <b>DUK</b> 25 19 25 19 22 23 19 22 23 19 22 23 19 22 20 21 18 20 21 33 21 33 21 33 22 23	(c-FL) (c-FL) (c-FL) (c-TOC) (	3/- 2/- 14/-             -
$\begin{array}{c ccccccccccccccccccccccccccccccccccc$	1-26-80           1-28-81           2-21-81           1-27-82           2-2-83           2-7-83           2-1-84           2-26-84           3-9-84           1-30-85           2-23-85           2-1-86           2-12-86           2-28-85           2-1-86           2-12-86           2-28-89           2-28-89           1-27-90           2-24-90           1-31-91           2-8-91           1-9-92           2-15-92           1-16-93           2-17-93           2-17-93	₩ ₩ ₩ ₩ ₩ ₩ ₩ ₩ ₩ ₩ ₩ ₩ ₩ ₩ ₩ ₩ ₩ ₩ ₩	73 61 75 55 84 93 105 97 82 78 50 84 85 79 108 86 88 88 88 82 100 73 61 90 73 67 103 80 82 103 80 82 80 105	$\begin{array}{c} 70\\ 47\\ 61\\ 72\\ 49\\ 81\\ 80\\ 79\\ 75\\ 71\\ 66\\ 52\\ 67\\ 64\\ 99\\ 80\\ 64\\ 52\\ 85\\ 86\\ 69\\ 77\\ 57\\ 59\\ 69\\ 72\\ 26\\ 72\\ 72\\ 67\\ 62 \end{array}$	(h) (a) (h) (a) (a) (a) (com-ACC) (g) (a) (g-ACC) (a) (h) (h) (a) (a) (h) (a) (h) (a) (h) (a) (h) (c-ACC) (h) (a) (a) (b) (c-ACC) (h) (a) (a) (b) (c) (c) (b) (c) (c) (c) (c) (c) (c) (c) (c) (c) (c	13/12 12/- 13/- 2/- 2/- 1/- 1/- 1/- 1/- 1/- 1/- 1/- 1/- 1/- 1	Date 12-5-98 12-3-99 12-30-00 12-21-01 <b>Tar Heels</b> Date 1-24-20 3-1-20 1-26-21 2-23-21 3-5-21 2-4-22 3-7-22 2-3-23 2-17-23 1-31-24 2-19-24 1-24-25 2-14-25 1-13-26 2-20-26 1-31-27 2-22-27 2-4-28 2-11-28 2-11-28 2-2-29 2-16-29 3-2-29	W-L           L           Won 1           WL           W      W           W <th>NC 64 72 64 60 80 80 80 80 80 80 80 80 80 80 80 80 80</th> <th>CC 66 54 60 66 DUKK 97 19 25 19 25 19 25 19 18 22 23 19 22 20 20 20 20 20 21 18 22 23 23 36 21 23 33 24 34</th> <th>(c-FL) (c-FL) (c-FL) (c-TOC) (</th> <th>3/- 2/- 14/-             -</th>	NC 64 72 64 60 80 80 80 80 80 80 80 80 80 80 80 80 80	CC 66 54 60 66 DUKK 97 19 25 19 25 19 25 19 18 22 23 19 22 20 20 20 20 20 21 18 22 23 23 36 21 23 33 24 34	(c-FL) (c-FL) (c-FL) (c-TOC) (	3/- 2/- 14/-             -
$\begin{array}{c ccccccccccccccccccccccccccccccccccc$	1-26-80           1-28-81           2-21-81           1-27-82           2-20-82           2-2-83           2-27-83           3-11-83           2-1-84           2-26-84           3-9-84           1-30-85           2-23-85           2-1-86           2-12-86           2-28-88           2-12-86           2-28-89           2-21-87           2-4-88           2-28-88           2-18-92           1-38-91           3-8-91           1-992           2-15-92           1-16-93           2-17-94	₩ ₩ ₩ ₩ ₩ ₩ ₩ ₩ ₩ ₩ ₩ ₩ ₩ ₩ ₩ ₩ ₩ ₩ ₩	73 61 75 55 84 93 105 97 82 78 85 90 84 85 90 88 88 88 82 100 83 61 90 73 61 90 73 61 90 73 80 82 80 82 80 80 82 80 80 83 80 80 80 80 80 80 80 80 80 80 80 80 80	70 47 61 72 49 81 79 75 71 66 52 50 67 4 99 80 64 52 85 86 60 97 57 59 96 97 27 27 67 72 72 72 72 73 75 77 75 77 72 72 75 72 72 72 72 72 72 72 72 72 72 72 72 72	(h) (a) (h) (a) (a) (om-ACC) (g) (a) (g-ACC) (a) (h) (h) (a) (a) (h) (a) (h) (a) (h) (a) (b) (c-ACC) (h) (a) (a) (b) (c-ACC) (h) (a) (a) (b) (c-ACC) (b) (c) (c) (c) (c) (c) (c) (c) (c) (c) (c	13/12 12/- 2/- 2/- 1/- 1/- 1/- 1/- 1/- 1/- 1/- 1/- 1/- 1	Date 12-5-98 12-3-99 12-30-00 12-21-01 Tar Heels Date 1-24-20 3-1-20 1-26-21 2-23-21 3-5-21 2-4-22 3-7-22 2-3-23 2-17-23 1-31-24 2-19-24 1-24-25 2-14-25 2-14-25 1-13-26 2-20-26 1-31-27 2-22-27 2-4-28 2-11-28 2-2-29 2-1-30	W-L           L           Won1           WL           W           L           W      W           W	NC 64 72 64 60 <b>28</b> <b>L</b> <b>NC</b> 36 18 22 41 55 38 20 36 31 22 20 36 31 23 25 34 8 44 40 37 27 32 20 27 717 14	CC 66 54 60 66 <b>DUK</b> 25 19 25 19 25 19 22 23 19 22 23 19 22 23 21 18 22 20 21 18 20 21 33 21 33 21 33 21 33 23 36 24 34 33	(c-FL) (c-FL) (c-FL) (c-FL) (c-TOC) (c-TOC) (c-TOC) (h) (a) (a) (b) (b) (c) (c-TOC) (c	3/- 2/- 14/-             -
$\begin{array}{c c c c c c c c c c c c c c c c c c c $	1-26-80           1-28-81           2-21-81           1-27-82           2-20-82           2-2-83           2-27-83           3-11-83           2-1-84           2-26-84           3-9-84           1-30-85           2-23-85           2-1-86           2-24-80           2-25-89           1-27-90           2-24-90           2-31-91           3-8-91           1-9-92           2-15-92           1-16-93           2-17-93           1-15-94           1-17-94           1-14-95	W W W W W W L W W W W V L W W W V L W W W V L W W W V L W W W V L W W V L W W W V L W W W V L W W V L W W V L W V V V V	73 61 75 55 84 93 105 97 82 78 50 84 85 79 96 88 88 88 96 88 88 81 100 83 61 103 80 73 67 103 80 106 69 93	$\begin{array}{c} 70\\ 47\\ 61\\ 72\\ 49\\ 81\\ 80\\ 75\\ 71\\ 66\\ 52\\ 50\\ 67\\ 64\\ 99\\ 80\\ 64\\ 52\\ 85\\ 86\\ 60\\ 69\\ 77\\ 59\\ 69\\ 72\\ 72\\ 67\\ 27\\ 66\\ \end{array}$	(h) (a) (h) (a) (a) (om-ACC) (g) (a) (g) (a) (g-ACC) (a) (h) (h) (a) (h) (a) (h) (a) (h) (a) (b) (c-ACC) (h) (a) (c-ACC) (h) (a) (a) (b) (c-ACC) (b) (a) (c) (c) (c) (c) (c) (c) (c) (c) (c) (c	13/12 12/- 2/- 2/- 1/- 1/- 1/- 1/- 1/- 1/- 1/- 1/- 1/- 1	Date 12-5-98 12-3-99 12-30-00 12-21-01 Tar Heels Date 1-24-20 3-1-20 1-26-21 2-23-21 3-5-21 2-4-22 3-7-22 2-3-23 2-17-23 2-17-23 1-31-24 2-19-24 1-24-25 2-14-25 2-14-25 2-14-25 2-14-25 2-13-27 2-22-27 2-4-28 2-11-28 2-29 2-16-29 3-2-29 2-1-30 2-15-30	W-L           U           Won1           W           U           W           U           W           U           W      W	NC 64 72 64 60 <b>28</b> L1 NC 36 18 22 41 55 38 20 36 31 23 25 34 32 25 34 40 37 27 17 12 20 27 71 14 36	CC 66 54 60 66 <b>DUK</b> 25 19 25 19 25 19 22 23 19 22 23 19 22 23 19 22 23 19 22 23 19 22 23 19 22 23 21 18 20 20 21 18 20 21 33 21 23 23 33 21 23 33 23 2	(c-FL) (c-FL) (c-FL) (c-FL) (c-TOC) (c-TOC) (c-TOC) (a) (b) (b) (c) (c-TOC) (c) (c) (c) (c) (c) (c) (c) (c) (c) (c	3/- 2/- 14/- 
$\begin{array}{c c c c c c c c c c c c c c c c c c c $	1-26-80           1-28-81           2-21-81           1-27-82           2-20-82           2-2-83           2-27-83           3-11-83           2-1-84           2-26-84           3-9-84           1-30-85           2-1-86           2-12-86           2-12-86           2-24-80           2-25-89           1-27-90           2-24-90           2-24-90           2-24-90           2-23-91           3-8-91           1-9-92           2-15-92           1-16-93           2-17-94           2-17-93           1-15-94           2-17-93           1-15-94           2-17-95           2-16-95	W W W W W W V L V W V V V V V V V V V V	73 61 75 55 84 93 105 97 82 78 27 8 50 84 85 79 108 96 88 88 82 100 83 61 90 73 67 103 80 106 69 83 86	$\begin{array}{c} 70\\ 47\\ 61\\ 2\\ 49\\ 81\\ 80\\ 79\\ 75\\ 71\\ 66\\ 52\\ 50\\ 67\\ 64\\ 99\\ 80\\ 64\\ 52\\ 85\\ 80\\ 69\\ 97\\ 75\\ 59\\ 69\\ 77\\ 57\\ 59\\ 69\\ 72\\ 67\\ 62\\ 77\\ 66\\ 39 \end{array}$	(h) (a) (h) (a) (a) (a) (com-ACC) (g) (a) (g-ACC) (a) (h) (h) (a) (h) (a) (h) (a) (h) (c-ACC) (h) (a) (h) (c-ACC) (h) (a) (h) (c) (a) (h) (a) (b) (c) (c) (c) (c) (c) (c) (c) (c) (c) (c	13/12 12/- 2/- 2/- 1/- 1/- 1/- 1/- 1/- 1/- 1/- 1/- 1/- 1	Date 12-5-98 12-3-99 12-30-00 12-21-01 Tar Heels Date 1-24-20 3-1-20 1-26-21 2-23-21 3-5-21 2-4-22 3-7-22 2-3-23 2-17-23 1-31-24 1-24-25 2-14-25 2-24-25 2-14-25 2-24-25 2-14-25 2-24-25 2-14-25 2-24-	W-L           L           Won1           WL           W      W           W	NC 64 72 64 60 <b>28</b> L1 80 36 18 22 41 55 38 29 20 36 31 23 25 34 38 44 0 37 27 22 20 27 17 14 60 18	CC 66 54 60 66 DUK 25 19 25 19 25 19 25 19 18 22 20 20 20 21 18 22 20 20 21 18 22 21 18 22 20 20 21 18 23 33 21 23 33 66 24 34 36 37 30	(c-FL) (c-FL) (c-FL) (c-FL) (c-TOC) (c	3/- 2/- 14/- 
$\begin{array}{c c c c c c c c c c c c c c c c c c c $	1-26-80           1-28-81           2-21-81           1-27-82           2-20-82           2-2-83           2-17-83           2-17-83           2-17-83           2-17-83           2-17-83           2-1-84           2-39-84           1-30-85           2-1-86           2-12-86           2-12-86           2-12-87           2-4-88           2-28-89           2-21-87           2-4-88           2-28-89           1-27-90           2-24-90           1-31-91           2-39-11           3-8-91           1-9-92           2-15-92           1-16-93           2-17-93           1-15-94           2-17-93           1-15-94           2-17-93           1-15-94           2-17-93           1-16-95           3-10-95	W W W W W W V L W W W V L W W V L W W W W	73 61 75 55 84 93 105 97 82 78 82 78 84 85 79 108 96 88 88 88 88 88 82 100 73 61 90 73 67 103 80 82 80 105 97 80 73 80 73 80 73 80 73 80 73 80 73 80 73 80 73 80 73 80 73 80 73 80 73 80 80 80 80 80 80 80 80 80 80 80 80 80	$\begin{array}{c} 70\\ 47\\ 61\\ 72\\ 49\\ 81\\ 80\\ 75\\ 71\\ 66\\ 52\\ 67\\ 64\\ 98\\ 86\\ 69\\ 77\\ 57\\ 69\\ 72\\ 72\\ 66\\ 77\\ 76\\ 76$	(h) (a) (h) (a) (a) (a) (com-ACC) (g) (a) (g-ACC) (a) (h) (h) (a) (a) (h) (a) (h) (a) (h) (a) (b) (c-ACC) (h) (a) (b) (c-ACC) (h) (a) (a) (b) (c) (c) (b) (c) (c) (c) (c) (c) (c) (c) (c) (c) (c	13/12 12/- 13/- 2/- 2/- 1/- 1/- 1/- 1/- 1/- 1/- 1/- 1/- 1/- 1	Date 12-5-98 12-3-99 12-30-00 12-21-01 Tar Heels Date 1-24-20 3-1-20 1-26-21 2-23-21 3-5-21 2-4-22 3-7-22 2-3-23 2-17-23 1-31-24 2-19-24 1-24-25 2-14-25 2-14-25 2-14-25 2-14-25 2-14-25 2-20-26 1-31-27 2-22-27 2-4-28 2-11-28 2-2-29 2-16-29 3-2-29 2-16-29 3-2-29 2-16-30 1-31-31 2-14-31	W-L           L           W           L           W           L           W	NC 64 72 64 60 <b>28</b> LC 36 18 22 41 55 38 29 20 36 31 23 53 8 44 40 37 27 32 20 37 17 14 36 18 227	CC 66 54 60 66 DUKK 97 19 25 19 25 19 25 19 25 19 25 19 22 20 20 20 20 20 20 21 18 22 20 20 20 21 18 22 23 33 23 36 32 4 33 36 37 30 34	(c-FL) (c-FL) (c-FL) (c-FL) (c-TOC) (c-TOC) (h) (a) (a) (b) (b) (c) (c-TOC) (c) (c-TOC) (c) (c) (c) (c) (c) (c) (c) (c) (c) (c	3/- 2/- 14/-             -
$\begin{array}{c c c c c c c c c c c c c c c c c c c $	1-26-80           1-28-81           2-21-81           1-27-82           2-20-82           2-2-83           2-27-83           3-11-83           2-1-84           2-26-84           3-9-84           1-30-85           2-23-85           2-1-86           2-28-88           2-12-86           1-28-87           2-24-90           1-31-91           2-23-91           3-8-91           1-992           2-15-92           1-16-93           2-17-93           1-15-94           2-17-94           1-14-95           2-10-95           1-14-96	W W W W W W V L V W V V V V V V V V V V	73 61 75 55 84 93 105 97 82 78 85 90 84 85 90 73 61 90 73 61 90 73 61 90 83 61 90 83 61 83 80 82 80 83 80 83 80 83 80 83 80 83 80 83 80 83 80 83 80 83 80 83 80 83 80 83 80 83 80 83 80 83 80 83 80 83 80 80 80 80 80 80 80 80 80 80 80 80 80	$\begin{array}{c} 70\\ 47\\ 61\\ 2\\ 49\\ 81\\ 80\\ 79\\ 75\\ 71\\ 66\\ 52\\ 50\\ 67\\ 64\\ 99\\ 80\\ 64\\ 52\\ 85\\ 80\\ 69\\ 97\\ 75\\ 59\\ 69\\ 77\\ 57\\ 59\\ 69\\ 72\\ 67\\ 62\\ 77\\ 66\\ 39 \end{array}$	(h) (a) (h) (a) (a) (om-ACC) (g) (a) (g-ACC) (a) (h) (h) (a) (a) (h) (a) (a) (h) (a) (a) (h) (c-ACC) (h) (a) (a) (a) (b) (c-ACC) (h)	13/12 12/- 2/- 2/- 1/- 1/- 1/- 1/- 1/- 1/- 1/- 1/- 1/- 1	Date 12-5-98 12-3-99 12-30-00 12-21-01 Tar Heels Date 1-24-20 3-1-20 1-26-21 2-23-21 3-5-21 2-4-22 3-7-22 2-3-23 2-17-23 1-31-24 2-19-24 1-24-25 2-14-25 2-14-25 2-14-25 2-14-25 2-14-25 2-13-26 2-20-26 1-31-27 2-2-29 2-1-30 2-15-30 2-15-30 1-31-31 2-14-31 1-30-32	W-L           L           Won1           WL           W      W           W	NC 64 72 64 60 <b>28</b> 18 22 41 55 38 20 36 18 22 41 55 38 20 36 31 23 25 34 8 44 40 37 77 71 71 14 36 18 23 23 23 23 23 23 23 23 23 23 23 23 23	CC 66 54 60 66 DUK 25 19 25 19 25 19 25 19 18 22 20 20 20 21 18 22 20 20 21 18 22 21 18 22 20 20 21 18 23 33 21 23 33 66 24 34 36 37 30	(c-FL) (c-FL) (c-FL) (c-FL) (c-TOC) (c-TOC) (c-TOC) (h) (a) (a) (b) (b) (c) (c-TOC) (c) (c-TOC) (c) (c-TOC) (c) (c-TOC) (c) (c) (c) (c) (c) (c) (c) (c) (c) (c	3/- 2/- 14/-             -
$\begin{array}{c c c c c c c c c c c c c c c c c c c $	1-26-80           1-28-81           2-21-81           1-27-82           2-20-82           2-2-83           2-27-83           3-11-83           2-1-84           2-26-84           3-9-84           1-30-85           2-23-85           2-1-86           2-23-85           2-1-86           2-28-88           2-28-88           2-28-88           2-28-88           2-28-88           2-25-89           1-27-90           2-24-90           2-31-91           3-8-91           1-9-92           2-15-92           1-16-93           2-17-93           1-15-94           1-14-95           2-16-95           3-10-95           3-10-95           3-14-96	$\begin{array}{c} \mathbb{W} \\ $	73 61 75 55 84 93 105 97 82 78 82 78 84 85 79 108 96 88 88 88 88 88 82 100 73 61 90 73 67 103 80 82 80 105 97 80 73 80 73 80 73 80 73 80 73 80 73 80 73 80 73 80 73 80 73 80 73 80 73 80 80 80 80 80 80 80 80 80 80 80 80 80	$\begin{array}{c} 70\\ 47\\ 61\\ 72\\ 49\\ 81\\ 80\\ 75\\ 71\\ 66\\ 52\\ 50\\ 67\\ 49\\ 80\\ 64\\ 52\\ 85\\ 86\\ 60\\ 97\\ 72\\ 67\\ 72\\ 66\\ 39\\ 25\\ 30\\ 62\\ 53\\ \end{array}$	(h) (a) (h) (a) (a) (a) (com-ACC) (g) (a) (g-ACC) (a) (h) (h) (a) (a) (h) (a) (h) (a) (h) (a) (b) (c-ACC) (h) (a) (b) (c-ACC) (h) (a) (a) (b) (c) (c) (b) (c) (c) (c) (c) (c) (c) (c) (c) (c) (c	13/12 12/- 13/- 2/- 2/- 1/- 1/- 1/- 1/- 1/- 1/- 1/- 1/- 1/- 1	Date 12-5-98 12-3-99 12-30-00 12-21-01 Tar Heels Date 1-24-20 3-1-20 1-26-21 2-23-21 3-5-21 2-4-22 3-7-22 2-3-23 2-17-23 1-31-24 2-19-24 1-24-25 2-14-25 2-14-25 2-14-25 2-14-25 2-14-25 2-20-26 1-31-27 2-22-27 2-4-28 2-11-28 2-2-29 2-16-29 3-2-29 2-16-29 3-2-29 2-16-30 1-31-31 2-14-31	W-L           W           W           L           W           L           W           L           L           L           L           L           W	NC 64 72 64 60 <b>28</b> LC 36 18 22 41 55 38 29 20 36 31 23 53 8 44 40 37 27 32 20 37 17 14 36 18 227	CC 66 54 60 66 <b>DUK</b> 25 19 25 19 25 19 22 23 19 22 23 19 22 20 21 18 22 20 21 18 22 20 21 18 22 23 23 36 24 23 36 24 34 34 20	(c-FL) (c-FL) (c-FL) (c-FL) (c-TOC) (c-TOC) (h) (a) (a) (b) (b) (c) (c-TOC) (c) (c-TOC) (c) (c) (c) (c) (c) (c) (c) (c) (c) (c	3/- 2/- 14/-             -
$\begin{array}{c c c c c c c c c c c c c c c c c c c $	1-26-80           1-28-81           2-21-81           1-27-82           2-20-82           2-2-83           2-27-83           3-11-83           2-1-84           2-26-84           3-9-84           1-30-85           2-1-86           2-12-86           2-12-86           2-23-85           2-1-86           2-12-86           2-24-80           2-25-89           1-27-90           2-24-90           2-24-90           2-24-90           2-24-90           2-24-90           2-23-91           3-8-91           1-9-92           2-15-92           1-16-93           2-17-93           1-15-94           2-17-94           2-17-93           1-14-96           2-16-95           3-10-95           1-14-96           2-14-96           3-8-96	W W W W W W L W W W W V L W W W V L W W W V L W W W W	73 61 75 55 84 93 105 97 82 78 80 84 85 96 88 88 80 100 83 61 90 73 67 103 80 106 69 90 106 82 80 106 69 83 66 78 83 66 78 83 66 78 73 73 73 73 73 73 73 73 73 73 73 73 73	$\begin{array}{c} 70\\ 47\\ 61\\ 2\\ 49\\ 81\\ 80\\ 75\\ 71\\ 66\\ 55\\ 67\\ 64\\ 98\\ 64\\ 52\\ 88\\ 60\\ 69\\ 77\\ 75\\ 59\\ 69\\ 72\\ 67\\ 62\\ 77\\ 66\\ 39\\ 62\\ 34\\ 8\end{array}$	(h) (a) (h) (a) (a) (a) (om-ACC) (g) (a) (g) (a) (g) (a) (g) (a) (h) (h) (a) (h) (a) (h) (a) (h) (a) (h) (a) (b) (c-ACC) (h) (a) (a) (b) (c) (a) (b) (c) (c) (c) (c) (c) (c) (c) (c) (c) (c	13/12 12/- 2/- 2/- 1/- 1/- 1/- 1/- 1/- 1/- 1/- 1/- 1/- 1	Date 12-5-98 12-3-99 12-30-00 12-21-01 Tar Heels Date 1-24-20 3-1-20 1-26-21 2-23-21 3-5-21 2-4-22 3-7-22 2-3-23 2-17-23 2-17-23 2-17-23 2-17-23 2-14-25 2-14-25 2-14-25 2-14-25 2-14-25 2-14-25 2-20-26 1-31-27 2-22-27 2-4-28 2-11-28 2-29 2-1-30 2-15-30 1-31-31 2-14-31 1-30-32 2-13-32	W-L           U           Won1           W           U           W           U           W      W	NC 64 72 64 60 <b>28</b> L1 NC 36 18 22 41 55 38 20 36 31 23 25 34 32 20 36 31 23 25 34 40 37 27 17 14 36 18 23 20 27 71 14 13 21 20 20 36 37 14 14 15 5 38 12 20 36 37 12 38 12 38 20 36 36 37 12 38 20 36 36 37 38 38 38 38 38 38 38 38 38 38 38 38 38	CC 66 54 60 66 <b>DUK</b> 25 19 25 19 22 23 19 22 23 19 22 23 19 22 23 19 22 23 21 18 20 21 33 21 23 21 33 21 23 33 21 23 33 21 33 23 33 23 33 23 33 23 33 23 23 33 23 2	(c-FL) (c-FL) (c-FL) (c-FL) (c-TOC) (c-TOC) (c-TOC) (a) (a) (b) (b) (c) (c-TOC) (c) (c-TOC) (c) (c) (c) (c) (c) (c) (c) (c) (c) (c	3/- 2/- 14/-             -

SERIES VS. 2008-09 OPPONENTS

 $( \mathbf{ } )$ 

(All

TarHeelBlue.com>

#### RECORDS SKE **IBAL**

Strate         L         3 <th>VTS 🕰</th> <th>2-3-34 2-16-34 3-2-34 2-5-35 2-16-35 2-6-36</th> <th>W W L L W L (ot)</th> <th>25 30 18 27 24 34</th> <th>21 25 22 33 20 36</th> <th>(h) (a) (r-SCTm) (a) (h) (h)</th> <th></th> <th>3-11-67 1-6-68 3-2-68 1-4-69 3-1-69 3-8-69</th> <th>W W L (3ot) W L W</th> <th>94 81 85</th> <th>73 72 87 70 87 74</th> <th>(g-ACC) (h) (a) (h) (a) (c-ACC)</th> <th>4/- 3/- 3/10 4/- 2/- 4/-</th> <th>2-1-01 3-4-01 3-11-01 1-31-02 3-3-02 3-8-02</th> <th>W L L L L</th> <th>85 81 53 58 68 48</th> <th>83 95 79 87 93 60</th> <th>(a) (h) (gd-ACC) (h) (a) (c-ACC)</th> <th></th>	VTS 🕰	2-3-34 2-16-34 3-2-34 2-5-35 2-16-35 2-6-36	W W L L W L (ot)	25 30 18 27 24 34	21 25 22 33 20 36	(h) (a) (r-SCTm) (a) (h) (h)		3-11-67 1-6-68 3-2-68 1-4-69 3-1-69 3-8-69	W W L (3ot) W L W	94 81 85	73 72 87 70 87 74	(g-ACC) (h) (a) (h) (a) (c-ACC)	4/- 3/- 3/10 4/- 2/- 4/-	2-1-01 3-4-01 3-11-01 1-31-02 3-3-02 3-8-02	W L L L L	85 81 53 58 68 48	83 95 79 87 93 60	(a) (h) (gd-ACC) (h) (a) (c-ACC)	
OPCODEC         C         Diameter         Dia	OPPONE	2-12-37 2-25-37 3-4-37 2-12-38	W W W W	41 37 34 34	35 32 30 24	(a) (h) (r-SCTm) (h)		2-28-70 12-19-70 1-9-71 3-6-71	L W W L	83 83 79 83	91 81 74 92	(a) (g-BF) (h) (a)	19/- 20/- 20/- 12/-	3-9-03 3-15-03 2-5-04 3-6-04	W L L (ot) L	82 63 81 65	79 75 83 70	(h) (g-ACC) (h) (a)	
S 1         2         2         2         2         2         2         1         1         2         2         1         1         2         1	008-00	2-10-39 2-24-39 2-10-40 2-23-40	W L L W	37 38 44 31	32 41 50 27	(h) (a) (h) (a)	 	1-22-72 3-4-72 3-10-72 12-15-72	L W W W	74 93 63 91	76 69 48 86	(a) (h) (g-ACC) (g-BF)	3/- 3/- 3/- 11/-	3-6-05 2-7-06 3-4-06 2-7-07	W L W W	75 83 83 79	73 87 76 73	(h) (h) (a) (a)	
In       22-26-3       L       24       43       63       1-1	Vs.	2-7-41 2-20-41 2-27-41 2-7-42	W L L L	51 33 37 40	33 35 38 52	(h) (a) (r-SCTm) (h)	 	3-3-73 1-5-74 1-19-74 3-2-74	W W W W (ot)	72 84 73 96	70 75 71 92	(a) (g-BF) (a) (h)	7/- 4/- 5/- 4/-	2-6-08 3-8-08	L W	78 76 JNC-D	89 68 uke Se	(h) (a)	
1         1	Seri	2-6-43 2-26-43 1-18-44 2-5-44	L L W L	39 24 37 40	51 43 33 41	(h) (a) (a) (h)	 	2-12-75 3-1-75 1-3-76 1-17-76	W W W W	78 74 77 89	70 70 74 87	(h) (a) (g-BF) (a)	11/- 14/- 3/- 7/-	UNC at C UNC at h UNC on f UNC at n	ameron ome: 58 the road eutral si	Indoo -31 : 45-47 tes: 25	<b>r Stadi</b> , 5-19	um: 33-38	
1         2         2         1         2         2         1         1         1         1330s: 10-12         1930s: 16-19           2         2         4         0         -         -         2         2         1         1         1         1330s: 10-12         1930s: 16-19           2         2         4         0         -         -         2         4         0         1 </td <td></td> <td>2-26-44 1-20-45 2-15-45 2-24-45</td> <td>L L W W</td> <td>27 41 50 49</td> <td>43 50 38 38</td> <td>(r-SCTm) (h) (a) (r-SCTm)</td> <td> </td> <td>1-15-77 2-26-77 12-2-77 1-14-78</td> <td>W W W L</td> <td>77 84 79 84</td> <td>68 71 66 92</td> <td>(h) (a) (g-BF) (a)</td> <td>5/- 9/- 2/- 2/-</td> <td>Bill Guth Matt Doh Roy Willi <u>UNC By</u></td> <td>ridge vs ierty vs. iams vs. Decades</td> <td>. Duke Duke: Duke: :</td> <td>: 2-6 2-7 5-5</td> <td>0</td> <td></td>		2-26-44 1-20-45 2-15-45 2-24-45	L L W W	27 41 50 49	43 50 38 38	(r-SCTm) (h) (a) (r-SCTm)	 	1-15-77 2-26-77 12-2-77 1-14-78	W W W L	77 84 79 84	68 71 66 92	(h) (a) (g-BF) (a)	5/- 9/- 2/- 2/-	Bill Guth Matt Doh Roy Willi <u>UNC By</u>	ridge vs ierty vs. iams vs. Decades	. Duke Duke: Duke: :	: 2-6 2-7 5-5	0	
2-5-49         W         64         44         (n)          1-12.80         W         2         7         (a)         87         (b)         87         (c)         (c)         87         (c)         (c)         87         (c)         (c) <th< td=""><td></td><td>2-16-46 2-11-47 2-28-47 2-7-48</td><td>W W W W</td><td>54 49 57 48</td><td>44 28 47 42</td><td>(a) (h) (a) (h)</td><td> </td><td>12-2-78 1-13-79 2-24-79 3-3-79</td><td>L W L W</td><td>68 74 40 71</td><td>78 68 47 63</td><td>(g-BF) (h) (a) (g-ACC)</td><td>14/1 3/7 4/6 7/5</td><td>1930s: 10 1940s: 14 1950s: 14 1960s: 12</td><td>0-12 4-12 4-14 2-14</td><td>198) 199) 200)</td><td><b>0s:</b> 16-9 <b>0s:</b> 14-</td><td>9 10</td><td></td></th<>		2-16-46 2-11-47 2-28-47 2-7-48	W W W W	54 49 57 48	44 28 47 42	(a) (h) (a) (h)	 	12-2-78 1-13-79 2-24-79 3-3-79	L W L W	68 74 40 71	78 68 47 63	(g-BF) (h) (a) (g-ACC)	14/1 3/7 4/6 7/5	1930s: 10 1940s: 14 1950s: 14 1960s: 12	0-12 4-12 4-14 2-14	198) 199) 200)	<b>0s:</b> 16-9 <b>0s:</b> 14-	9 10	
12-29-50         L         63         71         (m)          22-28-11         L(n)         65         66         (a)         (first meeting)           223-51         L         72         84         (a)          22-742         W         84         66         (n)         2/4           22-52         L         64         73         (n)          3-583         W         105         81         (a)         84           22-52         L         64         73         (n)          3-344         W (20)         68         (a)         1/15         12-184         W         86         80         (h)           22-454         L         47         63         (a)         -7         73         (b)         1/16         2-1848         W         80         71         1/16         1/18         1/1846         V2         (a)         311         3222-11         V7         0         1/16         1/18         1/1846         V2         (a)         311         3222-11         V7         0         1/16         1/14         1/14         1/14         1/14         1/14         1/14         1/14         1/14		2-5-49 2-25-49 12-27-49 2-17-50	W W W W	64 64 59 58	34 40 52 55	(h) (a) (rd) (h)	 	1-12-80 2-23-80 2-29-80 12-5-80	W W L W	82 96 61 78	67 71 75 76	(a) (h) (g-ACC) (g-BF)	15/1 8/17 10/- 10/-	UNC Big UNC Big	gest Win gest Los	1: 37 (5 3 <b>s:</b> 35 ( 3: 105 (	69-104 1982-8	, 1963-64) 3)	
P2-252         L         66         73         (n)         -n         35-83         W         102         81         84         Date         W-L         NC         F3U         Site           22-653         L         88         95         (n)         -n         33-84         W(2)         96         83         (n)         116         121-665         W         18         64         (n-TT)           22-653         L         88         83         (n)         -n         31-084         W         73         (a)         116         121-669         W         160         67         (a)         116         22-765         L         68         70         (n)         116         22-165         W         86         (a)         32-372         W         100         160         116         32-372         W         100         100         22-55         L         74         86         (a)         311         32-372         W         100         101         32-374         W         104         100         116         32-374         W         104         106         101         116         32-374         W         104         10         101		12-29-50 2-2-51 2-23-51	L W L	63 71 72	71 68 84	(rd) (h) (a)	=	2-28-81 1-16-82 2-27-82	L (ot) W W	65 73 84	66 63 66	(a) (a) (h)	11/- 1/- 2/-		•	FLO	RIDA		
2.4-54       L       47       63       (a)       -36       1-19-85       L       77       93       (b)       662       22-8-69       W       100       822       (g)         12.29-54       W       65       522       (rd)       -714       32-86       W       95       822       (h)       113       22-27.1       W       70       61       (h)         2.24-55       L       68       91       (h)       -       32-86       W       78       68       220       (h)       113       22-27.1       W       70       61       (h)         2.24-56       L       674       86       (a)       311       21.77.3       W       91       79       (LA-FF)         2.24-56       W       73       65       (h)       911       3-86       L       61       65       (g-ACC)       961       12-31-85       W       109       64       (c)         2.24-56       W       75       73       (h)       1/4       13-18-8       L       61       65       (g-ACC)       967       12-31-85       W       109       64       (c)       100       12-31-85       W       108		2-2-52 2-29-52	L L	66 64	73 94	(h) (a)		3-5-83 1-21-84	W W	105 78	81 73	(a) (a)	8/- 1/-	<b>Date</b> 12-16-65	W-L W	<b>NC</b> 115	<b>FSU</b> 80	(h)	
2-25-55       L       74       06       (a)        1-10-87       W       85       77       (a)       3117       2-17-73       W       91       79       (msg)         12-30-55       W       73       65       (h)       9110       1-21-88       L       69       70       (h)       2.16-74       W       104       85       (g)         2-24-56       W       73       65       (h)       9110       3-6-88       L       61       65       (g)-ACC       9/8       12-15-91       L       74       86       (h)         2-24-57       W       75       73       (h)       1/1       1-18-89       W       91       71       (a)       13/1       2-27-92       L       96       110       (a)         2-28-57       W       75       73       (h)       1/1       3-18-88       L       86       88       (h)       3/1       2-27-92       L       96       110       (a)       3/1       2-27-93       W       86       76       (a)       2/2       2-28-59       W       70       (h)       3/3       3/3       1/1       1-79       3/3       1/1       1/1		2-4-54 2-20-54 12-29-54	L L W	47 63 65	63 67 52	(a) (a) (h) (rd)	-/14	1-19-85 3-2-85 1-18-86	L L W W	75 77 78 95	93 68 92	(g-ACC) (h) (a) (h)	6/2 8/5 1/3	2-8-69 12-13-69 2-22-71	W W W	100 86 70	82 75 61	(g) (g) (h)	
2-9-57       W       75       73       (n)       1/-       1-18-89       W       91       71       (a)       13/1       2-27-92       L       96       110       (a)         3-1-57       W       86       72       (a)       1/-       3-5-89       L       86       88       (h)       5/9       3-14-92       W       80       76       (c)-ACC)         2-28-58       L       75       91       (h)       713       1-17-90       W       87       75       (a)       -/5       1-22-93       W       86       76       (a)         2-28-58       L       46       59       (a)       9/6       3-400       W       75       (a)       -/5       1-22-94       W       90       77       (a)         2-28-59       W       89       80       (a)       2/2       1-19-91       L       60       74       (a)       5/12       2-26-94       W       78       75       (h)       4/8       3-11-94       W       88       (b)       (c)-ACC)       7/6       1-2-95       W       80       78       (a)       1/2       1-2-95       W       80       78       (a)		2-25-55 12-30-55 2-4-56	L W L	74 74 59	96 64 64	(a) (rd) (a)	9/10	1-10-87 2-26-87 1-21-88	W W L	85 77 69	77 71 70	(a) (h) (h)	3/17 2/17 2/9	2-17-73 2-16-74 1-5-85	W W W	91 104 78	79 85 69	(msg) (g) (mi)	
2-28-58       L       46       59       (a)       9/6       3-4-90       W       87       75       (a)       -/5       1-26-94       W       90       77       (a)         2-6-59       W       89       80       (a)       2/2       1-19-91       L       60       74       (a)       5/12       2-26-94       W       78       75       (h)         3-6-59       W       74       71       (r-ACC)       5/-       3-10-91       W       96       74       (c-ACC)       7/6       1-25-95       W       100       70       (h)         2-13-60       W       84       57       (h)       -118       2-5-92       W       75       73       (h)       91       2-25-95       W       80       78       (a)         2-27-60       W       75       50       (a)        3-15-92       L       74       94       (c-ACC)       20/1       2-24-96       L       80       84       (h)         3-4-60       L       69       71       (rdCC)       16/-       2-3-93       W       83       69       (h)       162       2-24-96       L       80       84		2-9-57 3-1-57 12-27-57	W W W	75 86 76	73 72 62	(rd) (h) (a) (rd)	1/- 1/- 4/-	1-18-89 3-5-89 3-12-89	W L W	91 86 77	71 88 74	(a) (h) (om-ACC)	13/1 5/9 9/7	2-27-92 3-14-92 1-27-93	L W W	96 80 82	110 76 77	(h) (a) (c-ACC) (h)	
2-13-60       W       84       57       (h)       13/-       3-8-92       L       77       89       (a)       16/1       1-24-96       W       82       71       (a)         2-27-60       W       75       50       (a)        3-15-92       L       74       94       (c-ACC)       20/1       2-24-96       L       80       84       (h)         3-4-60       L       69       71       (rACC)       16/-       2-3-93       L       67       81       (a)       6/5       1-22-97       L       74       94       (c-ACC)       20/1       2-24-96       L       80       84       (h)         12-31-60       W       76       71       (rd)       11/6       3-7-93       W       83       69       (h)       1/6       2-3-94       W       89       78       (h)       2/1       12-20-97       W       81       73       (a)         2-25-61       W (ot)       69       66       (h)       7/6       3-5-94       W       87       77       (a)       5/2       1-24-98       W       103       55       (h)         2-24-62       L       74		2-28-58 2-6-59 2-28-59	L W W	46 89 72	59 80 62	(a) (a) (h)	9/6 2/- 3/-	3-4-90 1-19-91 3-3-91	W L L	87 60 77	75 74 83	(a) (a) (h)	-/5 5/12 4/8	1-26-94 2-26-94 3-11-94	W W W	90 78 83	77 75 69	(a) (h) (c-ACC)	
24-61       L       77       81       (a)       5/4       2.3-94       W       89       78       (h)       2/1       12-20-97       W       81       73       (a)         2-25-61       W(ot)       69       66       (h)       7/6       3-5-94       W       87       77       (a)       5/2       1-24-98       W       103       55       (h)         2-3-62       L       57       79       (a)       -/6       2-2-95       W (20t)       102       100       (a)       2/-       1-6-99       W       72       54       (a)         2-3-62       L       57       79       (a)       -/6       2-2-95       W (20t)       102       100       (a)       2/-       1-6-99       W       72       54       (a)         2-2-63       L       69       77       (h)       -/3       1-31-96       W       73       72       (h)       8/-       1-22-00       L       71       76       (h)         2-23-63       L       93       106       (a)       -/2       3-3-96       W       84       78       (a)       19/-       2-23-00       W       70       a)		2-13-60 2-27-60 3-4-60	W W L	84 75 69	57 50 71	(h) (a) (r-ACC)	13/-  16/-	3-8-92 3-15-92 2-3-93	L L L	77 74 67	89 94 81	(a) (c-ACC) (a)	16/1 20/1 6/5	1-24-96 2-24-96 1-22-97	W L L	82 80 71	71 84 84	(a) (h) (a)	
2-26-66 L 63 77 (a) -/2 2-27-99 L 61 81 (h) 14/1 1-22-04 L (ot) 81 90 (a)	A	2-4-61 2-25-61 2-3-62 2-24-62	L W (ot) L L	77 69 57 74	81 66 79 82	(a) (h) (a) (h)	5/4 7/6 -/6 -/8	2-3-94 3-5-94 2-2-95 3-4-95	W W W (2ot W	89 87 ) 102 99	78 77 100 86	(h) (a) (a) (h)	2/1 5/2 2/- 2/-	12-20-97 1-24-98 1-6-99 2-7-99	W W W W	81 103 72 98	73 55 54 64	(a) (h) (a) (h)	
2-26-66 L 63 77 (a) -/2 2-27-99 L 61 81 (h) 14/1 1-22-04 L (ot) 81 90 (a)	HeelBlue.con	2-23-63 1-11-64 2-29-64	L L L	93 64 69	106 84 104	(h) (a) (a) (h)	-/2 -/9 -/4	3-3-96 1-29-97 3-2-97	W L W	84 73 91	78 80 85	(h) (a) (a) (h)	19/- 19/12 8/7	2-23-00 1-20-01 2-22-01	W W W	70 80 95	67 70 67	(h) (a) (a) (h)	
3-4-bb L 2U 21 (FACC) -/2 1.3-7-99 L 7.3 96 (C-ACC) 15/1 2-21-04 W 78 71 (D)		1-9-65 2-27-65 1-8-66	W W L	65 71 77	62 66 88	(a) (h) (h)	-/8 -/5 -/1	2-28-98 3-8-98 1-27-99	L W L	75 83 77	77 68 89	(a) (g-ACC) (a)	3/1 4/1 10/2	2-17-02 12-22-02 2-8-03	W W W	95 69 61	85 48 60	(h) (a) (h)	

#### RECORDS R P

$\begin{array}{c c c c c c c c c c c c c c c c c c c $	1 100	-		- E		all fr
1-7.07       W       84       58       (in)       22.         3-9.07       W       73       58       (tam-ACC)       8/.         2-3.08       W (ot)       84       73       (a)       4/.         3-4.08       W       90       77       (h)       1/.         3-14-08       W       82       70       (c-ACC)       1/.         1.12       3-4.08       W       82       70       (c-ACC)       1/.         UNC at Tailahassee-Leon Co. Civic Center:       12.4       UUC at Tailahassee-Leon Co. Civic Center:       12.4         UNC at Tailahassee-Leon Solation       State:       5.1       Matt Doherty vs. Florida State:       5.1         Matt Doherty vs. Florida State:       20.05:       15.3       19805:       2.0         UNC Biggest Uns:       84 (103-55, 1997-98)       UUC Biggest Loss:       14 (96-110, 1991-92)       UUC Biggest Loss:       14 (96-110, 1991-92)         UNC Most Points:       109 (1988-86)       Ter       Ter       7.6       84       2.6       (a)       2.1         214-67       K       NC       GT       Site       Rank       2.2       2.4       2.4       7.7       2.4       7.6       3.4	1-22-06	W	81	80	(a)	24/-
2-3.08         W (ot)         84         73         (a)         44-           3-4-08         W         90         77         (h)         1/-           3-14-08         W         82         70         (c-ACC)         1/-           UNC at Smith Center:         13-3         UNC at Tallabasse-Leon Co. Civic Center:         12-4           UNC at Internat sites:         11-1         Dean Smith vs. Florida State:         5-1           Matt Doherty vs. Florida State:         5-1         Matt Doherty vs. Florida State:         5-1           Matt Doherty vs. Florida State:         5-1         14-4         1970s:         1-4           1970s:         1-4         1991-92         UNC Biggest Loss:         1406-110, 1991-92           UNC Biggest Loss:         1406-110, 1991-92         UNC Biggest Loss:         1406-10         -           2-14-47         W 58         48         (h)         -         -           12-9-55         W 88         76         (c)         -         -           12-127-1         W 87         58         (c-NS)         10/-           2-12-71         W 87         58         (c-NS)         11/-           3-23-72         W 87         66         (h)					· · /	
$\begin{array}{c c c c c c c c c c c c c c c c c c c $					(tam-ACC)	
3-14-08         W         82         70         (cACC)         1/-           UNC at Smith Center: 13-3           UNC at at Sinith Center: 13-3         UNC at neutral sites: 11-1           Deam Smith vs. Florida State: 20-5         Bill Guthridge vs. Florida State: 5-1           Matt Doherty vs. Florida State: 5-1         Matt Doherty vs. Florida State: 5-1           Matt Doherty vs. Florida State: 5-1         Matt Doherty vs. Florida State: 5-1           Matt Doherty vs. Florida State: 5-1         Matt Doherty vs. Florida State: 5-1           Matt Doherty vs. Florida State: 5-1         Matt Doherty vs. Florida State: 5-1           Matt Doherty vs. Florida State: 5-1         Matt Doherty vs. Florida State: 5-1           Matt Doherty vs. Florida State: 5-1         Matt Doherty vs. Florida State: 5-1           Matt Doherty vs. Florida State: 5-1         Matt State State State           UNC Biggest Loss: 14 (96-110, 1991-92)         UNC Biggest Loss: 14 (96-110, 1991-92)           UNC Most Points: 109 (1985-86)         Theels           2-14-47         W 58 48 (10         -           12-955         W 88 76 (c)         -           2-14-70         W 87 58 (c-NS)         10/-           2-12-71         W 87 68 (c-NS)         10/-           2-12-72         W 118 73 (c-NS)         14/-           2-						
UNC at Smith Center: 13-3           UNC at Tallahassee-Leon Co. Civic Center: 12-4           UNC at meutral sites: 11-1           Deam Site: State: 5-1           Rome Site: State: 5-1           Rome Site: State: Solution State: 5-1           Bolit Colspan="2">State: 9-1           UNC Biggest Win: 48 (103-55, 1997-98)           UNC Biggest Win: 48 (103-55, 1997-98)           UNC Biggest Win: 48 (20           Tar Heels         Wort State: Solution State: Solutin State: Solutin State: Solution State: Solution State: Solution						
UNC at Tallabasse-Leon Co. Civic Center: 12-4           UNC at norm: 12-4           Norm: 12-4           UNC Biguest Nim: 48 (103-55, 1997-98)           UNC Biguest Loss: 14 (96-110, 1991-92)           UNC Biguest Loss: 14 (96-110, 191           Loss: 14 (96-110, 191	3-14-08	vv	82	70	(C-ACC)	1/-
UNC at Tallabasse-Leon Co. Civic Center: 12-4           UNC at norm: 12-4           Norm: 12-4           UNC Biguest Nim: 48 (103-55, 1997-98)           UNC Biguest Loss: 14 (96-110, 1991-92)           UNC Biguest Loss: 14 (96-110, 191           Loss: 14 (96-110, 191		UNC-F	lorid	a State	Series Notes	
	UNC at Sr					
$ \begin{array}{c c c c c c c c c c c c c c c c c c c $	UNC at Ta	llahasse	e-Leo	on Co.	Civic Center: 12-4	
UNC at neutral sites: 11-1         Dear Smith vs. Florida State: 5-1         Matt Doherty vs. Florida State: 5-1         Roy Williams vs. Florida State: 5-1         Roy Williams vs. Florida State: 5-1         Roy Williams vs. Florida State: 5-1         Tatter State: 5-1         1950s: 4-1       2000s: 15-3         Tatter State: 5-1         Tatter State: 5-1         Date W1. NC GT Site Rank         CECELETECE         Tattees Won 59 Lost 20         Date W-L NC GT Site Rank         2-24-47         V.C GT Site Rank         2-24-47         V.S 24 (c) 3/2         2-11-27         V.B 36 66 (c) 3/2         1-12-71         84 66 (mgs-NIT)         3/2         2-12-71         84 66 (mgs-NIT)         3/2         2-24-47.0         2-24-47.0         2-24-27.1         24         2-24-27.1         24						
$\begin{array}{c c c c c c c c c c c c c c c c c c c $						
Bill Guthridge vs. Florida State: 5-1         Matt Doherty vs. Florida State: 5-1         Matt Doherty vs. Florida State: 5-1         Image: State: 5-1         Image: State: 5-1         1990s: 14-4         1970s: 4-1         2000s: 15-3         UNC Biggest Unix: 48 (103-55, 1997-98)         UNC Most Points: 109 (1985-86)         Tar Heels       Won 59       CETENTECT         Tar Heels       Won 59       CESTITECH         Tar Heels					20-5	
Matt Doherty vs. Florida State: 5-1           Roy Williams vs. Florida State: 9-1           UNC Biggest Win: 48 (103-55, 1997-98)           UNC Biggest Win: 48 (26, Clasher)           Call State: 6.1           12-2-2-2           2-14-27           Big Win: 12           Colspan="2">Colspan="2">Colspan="2">Colspan="2">Colspan="2"           2-14-27         W 118         73         Colspan="2"           2-2-7         W 112            2-2-7						
Roy Williams vs. Florida State: 9-1           UNC Biggest Win: 48 (103-55, 1997-98)           UNC Biggest Win: 48 (103-55, 1997-98)           UNC Biggest Loss: 14 (96-110, 1991-92)           UNC Biggest Loss: 14 (96-110, 1991-92)           UNC Most Points: 109 (1985-86)           Tar Heels Won 59         CEURITECH           Tar Heels Won 59         Colspan="2">Colspan="2">Rank           2-14-47         NC GT Site Rank           2-14-47         N 80 82         (all Colspan="2")           2-14-47         Site Rank           2-14-47         Site Rank           2-14-47         N 80 82         (all Colspan="2")           2-14-47         N 80 2         (all Colspan="2")           2-14-47         N 80 2         Site Rank           2-14-47         N 80         Celex Colspan="2"           2-14-47         N 80         Celex Colspan="2"           2-14-47         N 80         Celex Colspan="2"           2-12-11         <						
1960s: $4-0$ 1990s: $14-4$ 1980s: 2-0         UNC Biggest Loss: 14 (96-110, 1991-92)           UNC Biggest Loss: 14 (96-110, 1991-92)         UNC Biggest Loss: 14 (96-110, 1991-92)           Date         W-L         NC         GT         Site         Rank           2-28-25         W         34         26         (att-SCT)            2-14-47         W         58         48         (n)            2-14-47         W         58         48         (n)            2-14-47         W         58         48         (n)            2-14-470         L         80         52         (a)         2/-           2-14-470         L         95         104         (c)         3/-           1-14-69         W         101         70         (a)         2/-           2-14-70         L         95         104         (c)         N)         1/-           2-12-72         W         87         58         (c)         N)         1/-           2-12-74         W         87         58         (c)         N)         1/-           2-12-74         W         8						
1970s: $4-1$ 2000s: $15-3$ 1980s: 2-0       UNC Biggest Win: $48$ ( $103-55$ , $1997-98$ )         UNC Biggest Loss: $14$ ( $96-110$ , $1991-92$ )         UNC Most Points: $109$ ( $1985-86$ ) <b>CECRIA TECH</b> Tar Heels       Won 59       Lost 20         Date       W-L       NC       GT       Site       Rank $2.28-25$ W       34       26       (atl-SCT) $2.14-47$ W       58       48       (h) $2.2-55$ W       88       76       (c) $2.1-2768$ W       82       54       (c)       3/- $1.2-758$ W       81       c-NS)       11/- $3.2771$ W       84       66       (h)       5/- $2.973$ W       107       72       (c-NS)       4/- $2.4-77$ W       98       74       (c-NS)       12/- $2.4-77$ W       98       74       (c-NS)       4/- $2.4-77$ W       98       74       (c-NS)       4/- $2.4-77$ W       98 <t< th=""><th></th><th></th><th></th><th></th><th></th><th></th></t<>						
1980s: 2-0         UNC Biggest Los: 14 (96-110, 1991-92)         UNC BIG STECT         Tar Heels       WOT 59 Lost 20         Date       W-L       NC       GIT Site       Rank         2-28-25       W       34       26       (atl-SCT)          2-14-47       W       58       48       (h)          2-10-55       W       88       76       (C)          2-11-67       L       80       82       (a)       2/2         1-12-955       W       88       76       (C)          2-14-70       L       95       104       (c-NS)       10/         2-12-76       W       812       54       (C)       3/-         2-12-71       W       84       66       (msg-NIT)       13/-         2-12-71       W       87       68       (h)       5/-         2-9-74       W       107       72       (c-NS)       4/-         2-9-74       W       107       72       (c-NS)       4/-         2-4-77       W       87						
UNC Biggest Loss: 14 (96-110, 1991-92)           UNC Most Points: 109 (1985-86)           Tar Heels         Von 59         Lost 20           Date         W. NC         GT         Rank           2-28-25         W         34         26         (atl-SCT)            12-9-55         W         88         76         (c)            2-14-47         W         58         48         (h)            12-9-55         W         82         54         (c)         -3/           1-167         L         80         82         (a)         2/-           2-14-470         L         95         104         (c-NS)         10/-           2-12-71         W         87         58         (c-NS)         11/-           3-23-72         W         87         66         (h)         5/-           2-9-73         W         107         72         (c-NS)         4/-           2-4-77         W         98         74         (c-NS)         12/-           2-4-77         W         98         74         (c-NS)         <			2000	<b>s:</b> 15-3	3	
UNC Biggest Loss: 14 (96-110, 1991-92)           URC Most Points: 109 (1985-86) <b>EEURITECH</b> Tar Heels         Won 59         Lost 20           Date         W-L         NC         GT         Rank           2-14-47         W 58         48         (n)           2-14-47         W 80         82         (a)           2-14-77         Lost Colspan="2">Colspan="2">Colspan="2">Colspan="2">Colspan="2">Colspan="2">Colspan="2">Colspan="2"           1-14-69         W 101         70           2-14-70         Lost Colspan="2"           W 118         73         (c-NS)         11/-           2-12-72         W 87         66         (c-NS)         11/-           2-12-72         W 87         (c-NS)         11/-           2-9-73         112         70         Colspan="2"           2-9-74 <t< th=""><th></th><th></th><th>48 (1</th><th>03-55</th><th>1997-98)</th><th></th></t<>			48 (1	03-55	1997-98)	
UNC Most Points: 109 (1985-86) <b>CECRCIA TECH</b> Tar Heels         Won 59         Lost 20           Date         WL         NC         GT         Site         Rank           2-28-25         W         34         26         (atl-SCT)         —           2-14-47         W         58         48         (h)         —           1-27-68         W         82         54         (c)         3/           1-14-69         W         101         70         (a)         2/           2-14-70         L         95         104         (c-NS)         10/           2-12-71         W         87         58         (c-NS)         11/-           3-27-71         W         84         66         (msg-NIT)         13/-           2-12-72         W         118         73         (c-NS)         4/-           2-8-75         W         111         11<(c-NS)         12/-           2-8-76         W         79         74         (c-NS)         12/-           2-6-76         W         79         74         (c-NS)         12/-           2-4-77         W						
Tar Heels         Won 59         Lost 20           Date         W-L         NC         GT         Site         Rank           2-28-25         W         34         26         (atl-SCT)            2-14-47         W         58         48         (h)            2-11-67         L         80         82         (a)         2/-           1-14-69         W         101         70         (a)         2/-           2-14-70         L         95         104         (c-NS)         10/-           2-12-71         W         84         66         (msg-NIT)         13/-           2-23-72         W         87         66         (h)         5/-           2-9-73         W         107         72         (c-NS)         4/-           2-8-75         W         111         81         (c-NS)         4/-           2-4-76         W         197         74         (c-NS)         4/-           2-4-75         W         112         70         (c-NS)         4/-           2-4-77         W         98         74         (c-NS)         12/-           14-24-81<						
Tar Heels         Won 59         Lost 20           Date         W-L         NC         GT         Site         Rank           2-28-25         W         34         26         (atl-SCT)            2-14-47         W         58         48         (h)            2-11-67         L         80         82         (a)         2/-           1-14-69         W         101         70         (a)         2/-           2-14-70         L         95         104         (c-NS)         10/-           2-12-71         W         84         66         (msg-NIT)         13/-           2-23-72         W         87         66         (h)         5/-           2-9-73         W         107         72         (c-NS)         4/-           2-8-75         W         111         81         (c-NS)         4/-           2-4-76         W         197         74         (c-NS)         4/-           2-4-75         W         112         70         (c-NS)         4/-           2-4-77         W         98         74         (c-NS)         12/-           14-24-81<				Dest		
	Tar Hoole	Won 5			TECH	
$\begin{array}{cccccccccccccccccccccccccccccccccccc$					Site	Rank
12-9-55       W       88       76       (c)       —         2-11-67       L       80       82       (a)       2/-         1-27-68       W       82       54       (c)       3/-         1-14-69       W       101       70       (a)       2/-         2-14-70       L       95       104       (c-NS)       10/-         2-12-71       W       87       58       (c-NS)       11/-         3-27-71       W       87       66       (h)       5/-         2-9-73       W       107       72       (c-NS)       4/-         2-9-74       W       112       70       (c-NS)       4/-         2-8-75       W       111       81       (c-NS)       12/-         2-6-76       W       79       74       (c-NS)       12/-         1-14-80       W       54       53       (g)       4/-         2-4-77       W       98       74       (c-NS)       12/-         1-4-81       W       100       60       (h)       17/-         2-2-82       W       55       39       (g-ACC)       1/-		W	34	26		_
2-11-67       L       80       82       (a)       2/-         1-27-68       W       82       54       (c)       3/-         1-14-69       W       101       70       (a)       2/-         2-14-70       L       95       104       (c-NS)       10/-         2-12-71       W       87       68       (n-NS)       13/-         2-23-72       W       87       66       (h)       5/-         2-9-73       W       107       72       (c-NS)       4/-         2-8-75       W       111       81       (c-NS)       12/-         2-6-76       W       79       74       (c-NS)       14/-         2-4-77       W       98       74       (c-NS)       12/-         2-6-76       W       79       74       (c-NS)       12/-         1-14-80       W       64       53       (g)       4/-         2-4-77       W       98       74       (c-NS)       12/-         1-14-80       W       60       60       (h)       11/-         2-24-82       W       77       51       (a)       11/- <tr< td=""><td></td><td></td><td></td><td></td><td></td><td>_</td></tr<>						_
1-27-68       W       82       54       (c)       3/-         1-14-69       W       101       70       (a)       2/-         2-14-70       L       95       104       (c-NS)       10/-         2-12-71       W       87       58       (c-NS)       11/-         3-27-71       W       84       66       (msg-NIT)       13/-         2-12-72       W       118       73       (c-NS)       13/-         2-9-73       W       107       72       (c-NS)       6/-         2-9-74       W       112       70       (c-NS)       14/-         2-8-76       W       111       81       (c-NS)       14/-         2-4-77       W       98       74       (c-NS)       14/-         2-4-77       W       98       74       (c-NS)       14/-         2-4-74       W       100       60       (h)       17/-         2-24-81       W       76       51       (a)       11/-         1-24-81       W       76       51       (a)       1/-         1-24-83       W       72       65       (g) <td></td> <td></td> <td></td> <td></td> <td></td> <td></td>						
1-14-69       W       101       70       (a)       2/-         2-14-70       L       95       104       (c-NS)       10/-         2-12-71       W       87       58       (c-NS)       11/-         3-27-71       W       84       66       (m)       5/-         2-9-73       W       107       72       (c-NS)       4/-         2-9-74       W       112       70       (c-NS)       4/-         2-8-75       W       111       81       (c-NS)       12/-         2-6-76       W       79       74       (c-NS)       12/-         2-4-77       W       98       74       (c-NS)       12/-         2-4-77       W       98       74       (c-NS)       12/-         2-4-78       W       60       50       (a)       11/-         1-14-80       W       53       (g)       -       11/-         2-25-81       W       66       54       (a)       11/-         1-24-83       W       72       65       (g)       -         1-24-83       W       72       65       (g)       -						
$\begin{array}{cccccccccccccccccccccccccccccccccccc$						
$\begin{array}{cccccccccccccccccccccccccccccccccccc$						
$\begin{array}{cccccccccccccccccccccccccccccccccccc$						
$\begin{array}{cccccccccccccccccccccccccccccccccccc$	3-27-71		84	66	(msg-NIT)	13/-
$\begin{array}{cccccccccccccccccccccccccccccccccccc$					· · ·	
$\begin{array}{cccccccccccccccccccccccccccccccccccc$						
2-8-75       W       111       81       (c-NS)       12/-         2-6-76       W       79       74       (c-NS)       4/-         2-4-77       W       98       74       (c-NS)       12/-         1-14-80       W       54       53       (g)       4/-         2-11-80       W       60       50       (a)       13/-         1-24-81       W       100       60       (h)       17/-         2-25-81       W       76       51       (a)       11/-         1-23-82       W       66       54       (a)       1/-         2-24-82       W       77       54       (h)       2/-         3-5-82       W       55       39       (g-ACC)       1/-         1-24-83       W       73       61       (h)       1/-         1-29-84       W       69       56       (a)       1/-         2-29-84       W       69       56       (a)       1/-         3-10-85       L       54       57       (m-ACC)       6/9         1-25-86       W       85       77       (h)       1/4 <td< td=""><td></td><td></td><td></td><td></td><td></td><td></td></td<>						
$\begin{array}{cccccccccccccccccccccccccccccccccccc$						
1-14-80       W       54       53       (g)       4/-         2-11-80       W       60       50       (a)       13/-         1-24-81       W       100       60       (h)       17/-         2-25-81       W       76       51       (a)       11/-         1-23-82       W       66       54       (a)       1/-         2-24-82       W       77       54       (h)       2/-         3-5-82       W       55       39       (g-ACC)       1/-         1-24-83       W       72       65       (g)          1-29-84       W       69       56       (a)       3/-         1-28-84       W       73       61       (h)       1/-         1-27-85       L       62       66       (h)       8/16         2-27-85       L       62       67       (a)       8/16         2-27-85       L       62       67       (a)       8/16         2-27-85       L       62       67       (a)       8/16         2-27-86       L       55       (h)       2/-       3-1-89       8/77       (h)<	2-6-76	W	79	74		4/-
$\begin{array}{cccccccccccccccccccccccccccccccccccc$						
$\begin{array}{c ccccccccccccccccccccccccccccccccccc$						
$\begin{array}{cccccccccccccccccccccccccccccccccccc$						
$\begin{array}{cccccccccccccccccccccccccccccccccccc$						
$\begin{array}{cccccccccccccccccccccccccccccccccccc$		W	66	54		1/-
$\begin{array}{c ccccccccccccccccccccccccccccccccccc$						
$\begin{array}{cccccccccccccccccccccccccccccccccccc$					,	1/-
$\begin{array}{cccccccccccccccccccccccccccccccccccc$						3/-
$\begin{array}{cccccccccccccccccccccccccccccccccccc$						
$\begin{array}{cccccccccccccccccccccccccccccccccccc$	2-29-84	W	69	56		1/-
$\begin{array}{cccccccccccccccccccccccccccccccccccc$		-				
$\begin{array}{cccccccccccccccccccccccccccccccccccc$						
$\begin{array}{cccccccccccccccccccccccccccccccccccc$						
$\begin{array}{cccccccccccccccccccccccccccccccccccc$						
$\begin{array}{cccccccccccccccccccccccccccccccccccc$	1-24-87					2/-
$\begin{array}{cccccccccccccccccccccccccccccccccccc$						
$\begin{array}{c ccccccccccccccccccccccccccccccccccc$						
$\begin{array}{cccccccccccccccccccccccccccccccccccc$						
$\begin{array}{cccccccccccccccccccccccccccccccccccc$						
$\begin{array}{cccccccccccccccccccccccccccccccccccc$	3-10-89	W	77	62		
$\begin{array}{c ccccccccccccccccccccccccccccccccccc$						
$\begin{array}{cccccccccccccccccccccccccccccccccccc$						
$\begin{array}{cccccccccccccccccccccccccccccccccccc$						
$\begin{array}{cccccccccccccccccccccccccccccccccccc$						
$\begin{array}{cccccccccccccccccccccccccccccccccccc$		W	79			
$\begin{array}{cccccccccccccccccccccccccccccccccccc$						
$\begin{array}{cccccccccccccccccccccccccccccccccccc$						
$\begin{array}{cccccccccccccccccccccccccccccccccccc$						
$\begin{array}{cccccccccccccccccccccccccccccccccccc$						
$\begin{array}{cccccccccccccccccccccccccccccccccccc$	1-11-95	W	86	75	(h)	4/22
$\begin{array}{cccccccccccccccccccccccccccccccccccc$						
$\begin{array}{cccccccccccccccccccccccccccccccccccc$						
$\begin{array}{cccccccccccccccccccccccccccccccccccc$						
1-8-98         W         96         75         (h)         1/-           2-8-98         W (2 ot) 107         100         (a)         2/-           12-22-98         L         64         66         (a)         7/-						
12-22-98 L 64 66 (a) 7/-	1-8-98	W	96	75		1/-
( )						
	101-00		,0	00	(")	10/-

R	221100						
	24/-	3-5-99	W	78	49	(c-ACC)	15/-
	2/-	1-29-00	Ŵ	70	53	(a)	
	8/-	3-1-00	W (ot)	74	72	(h)	_
	4/-	1-2-01	w`́	84	70	(a)	13/-
	1/-	2-3-01	W	82	69	(h)	4/-
	1/-	3-10-01	W	70	63	(gd-ACC)	6/-
		12-2-01	W	83	77	(h)	—
		2-2-02	L	74	86	(a)	—
		1-29-03	L	68	88	(a)	—
-4		3-1-03	W	67	66	(h)	
		1-11-04	W	103	88	(h)	12/8
		2-10-04	L	77	88	(a)	14/15
		3-12-04	L W	82	83	(g-ACC)	16/14
		1-12-05 3-12-05		91 75	69 78	(h) (mai ACC)	13/8 2/-
		2-12-05	L W	75 82	75	(mci-ACC) (h)	2/- 23/-
		1-20-07	Ŵ	77	61	(h)	23/-
		3-1-07	Ľ	77	84	(ii) (a)	8/-
		1-16-08	W	83	82	(a)	1/-
						()	
			UNC-0	Geora	ia Tecl	h Series Notes	
		UNC at Sr					
		UNC at Al	exander	Mem	orial C	oliseum: 12-10	
		UNC at ho	me: 24-	4			
		UNC on th	ne road:	18-11			
		UNC at ne					
		Dean Smi					
	Rank	Bill Guthr					
	-	Matt Dohe					
	-	Roy Willia			ia lec	<b>h:</b> 5-4	
	2/-	UNC by D			<b>)s:</b> 9-1		
	2/- 3/-	1920s: 1-0 1940s: 1-0			)s: 9-1 )s: 19-4	٨	
	2/-	19405. 1-0 1950s: 1-0			)s: 14-6		
	10/-	1960s: 1-0			)s: 12-0		
	11/-	UNC in Ov			<b>.</b>	0	
	13/-	UNC Bigg			18-73.	1971-72)	
	13/-					2, 1989-90)	
	5/-	UNC Most					
	6/-			`		,	
	4/-				NDIA	NA	
	12/-	Tar Heels		Lost	t 7		
	4/-	Date	W–L	NC	IU	Site	Rank
	12/-	12-11-61	L	70	76	(g)	
	4/-	12-15-62	L	76	90	(a)	
	13/-	12-7-63	W	77	70	(c)	
	17/-	12-12-64	L	81	107	(a)	
	11/-	12-22-79	W	61	57	(a)	8/5
	1/-	12-20-80	W	65	56	(h) (ab. 55)	8/11
	2/- 1/-	3-30-81 3-22-84	L	50 68	63 72	(ph–FF)	6/9 1/-
	1/-	11-25-88	Ŵ	106	92	(om–NCAAe) (msg–PreNIT)	5/20
	3/-	12-21-99	L	73	82	(msg=ricivit) (ca-JV)	6/20
	1/-	11-28-01	Ē.	76	86	(h-acc/big10)	-/24
	1/-	12-01-04	Ŵ	70	63	(a-acc/big10)	9/-
	8/16					(	
	8/10			K	ENTU	CKY	
	6/9	Tar Heels	Won 2	0 Lo:	st 10		
	1/4	Date	W-L	NC	UK	Site	Rank
	1/2	2-29-24	W	41	20	(atl-SCT	—
	2/-	1-4-29	W	26	15	(a)	—
	2/-	2-27-32	W	43	42	(r-SCTm)	—
	3/-	1-9-50	L	44	86	(a)	
	6/13	12-18-59	L	70	76	(a-lex)	-/13
	7/- 5/-	12-19-60 12-17-62	L W	65 68	70	(g)	5/20
	5/- 9/-	12-17-62	L	80	66 100	(a) (a)	-/9
	25/13	12-3-63	W	82	67	(C)	13/11
	-/11	12-13-66	Ŵ	64	55	(c) (a)	8/4
	7/-	12-12-67	Ŵ	84	77	(g)	5/4
	4/-	12-7-68	W	87	77	(a)	2/3
	11/20	12-8-69	L	87	94	(c)	7/2
	16/-	12-11-72	W	78	70	(lv)	13/8
	5/8	12-10-73	W	101	84	(g)	5/10
	6/-	12-9-74	L	78	90	(Iv)	9/15
	1/-	12-8-75	W	90	77	(C)	4/7
	1/17	3-19-77	W	79	72	(cfh-NCAAe)	5/13
	1/-	12-26-81	W	82	69	(bba)	1/2
	4/22	12-27-89	W	121	110	(lv)	24/-
	1/18	12-10-90	W	84	81	(h)	10/25
	10/-	3-25-95	w	74	61	(bir-NCAAse)	4/2
	12/-	12-2-00	L	76	93	(h)	6/-
	22/-	12-8-01	L	59	79	(a)	-/11
	16/- 1/-	12-7-02	L	81 56	98 61	(h)	12/18
	1/- 2/-	1-3-04 12-4-04	L W	56 91	61 78	(a) (h)	9/8 9/8
		12-4-04 12-3-05	W	91 83	78 79	(n) (a)	9/8 -/10
	7/-			00		(~)	-/10
	7/- 10/-		W		63	(h)	7/-
	7/- 10/-	12-2-06		75	63	(h)	7/-

1	8 11 14	Contact I		100		
	12-1-07	W	86	77	(a)	1/-
	Tar Heels	Won 11			LAND	
	Date	W-L	NC	UM	Site	Rank
	2-5-24 1-31-25	W	26	20	(a)	—
	2-9-26	W L	21 22	16 23	(a) (a)	_
	2-7-27	Ĺ	20	28	(a)	_
	2-8-27	W	32	23	(a)	—
	2-19-27 2-8-29	L W	19 28	23 22	(h) (a)	_
	2-8-30	L	33	36	(a)	—
	2-19-30	L	22 31	29 33	(h)	-
	2-10-31 2-28-31	L	18	33 19	(a) (atl-SCT)	_
	2-6-32	L	25	26	(a)	—
	2-19-32 2-3-33	W L	32 29	26 42	(h)	—
	1-30-34	Ŵ	28	42 24	(a) (a)	_
	1-18-35	W	39	31	(a)	—
	1-25-36 1-29-37	W W	44 41	32 24	(a) (h)	—
	2-6-37	Ŵ	44	35	(ii) (a)	_
	1-28-38	W	43	24	(h)	—
	1-20-39	L	32 41	34 66	(a)	—
	2-3-39 1-24-41	L W	55	36	(h) (a)	_
	2-3-41	W	44	29	(h)	_
	2-20-42	W	34	30	(a)	—
	1-1-43 2-16-43	L L	40 31	47 40	(a) (h)	_
	1-5-45	Ŵ	53	28	(h)	_
	1-7-46	W	64	28	(h)	—
	2-8-46 2-28-46	W W	33 54	31 27	(a) (r-SCTm)	_
	1-4-47	Ŵ	58	42	(h)	_
	1-24-47	L	57	61	(a)	—
	1-3-48 2-13-48	W W	70 51	46 47	(h) (a)	
	1-3-49	Ŵ	55	47	(a) (h)	_
	2-11-49	W	66	52	(a)	—
	3-3-49 1-2-50	W W	79 55	61 53	(d-SCT) (h)	_
	2-3-50	Ŵ	69	56	(ii) (a)	_
	1-2-51	L	59	67	(h)	—
	1-20-51 1-3-52	L W	55 51	56 47	(a) (h)	_
	1-18-52	L	51	71	(ii) (a)	_
	1-3-53	W	59	49	(h)	—
	1-17-53 12-18-54	L	66 60	68 70	(a) (h)	
	2-12-55	L	61	63	(ii) (a)	-/11
	12-17-55	W	68	62	(a)	16/-
	1-16-56	W W	64 70	55	(h)	9/- 6/-
	12-17-56 2-5-57	W (2ot)	70 65	61 61	(h) (a)	0/- 1/-
	1-11-58	L	61	74	(a)	3/11
	2-22-58	W	66	59	(h)	16/14
	3-8-58 2-4-59	L W	74 64	86 57	(r-ACC) (h)	13/17 2/-
	2-21-59	L	51	69	(a)	1/-
	2-3-60	W	75	66	(a)	17/-
	2-23-60 12-29-60	W W	81 81	64 57	(h) (rd)	11/-
	1-16-61	Ŵ	58	52	(a)	7/-
	2-2-61	W	63	56	(h)	5/-
	2-6-62 2-19-62	L W	62 70	79 67	(a)	—
	1-14-63	Ŵ	78	56	(h) (a)	10/-
	2-7-63	W	82	68	(h)	
	1-13-64	W	97	88	(h)	-
	2-18-64 1-4-65	L L	64 68	74 76	(a) (a)	_
	1-30-65	Ĺ	81	90	(h)	_
	1-3-66	W	67 66	52 77	(h)	_
	2-5-66 3-3-66	L W	66 77	77 70	(a) (r-ACC)	_
	2-4-67	Ŵ	85	77	(h)	2/-
	2-22-67	W	79 70	78	(a)	5/-
	2-3-68 2-21-68	W W	73 83	67 60	(a) (h)	3/- 3/-
	2-21-08	Ŵ	107	87	(h)	2/-
	2-19-69	W	88	86	(a)	3/-
	1-31-70	W W	77 00	69 83	(a) (b)	9/- 13/-
	2-18-70 1-30-71	W	90 105	83 79	(h) (h)	13/- 20/-
	2-17-71	W	100	76	(a)	8/-
1						

SERIES VS. 2008-09 OPPONENTS

6)

195 2008-09 (22)

TarHeelBlue.com>

#### No A RECORDS **IBA** E 1

3/18 3/19 3/13 3/4 6/10 4/5 4/6 6/4 14/2 11/3 5/2 3/4 4/13 5/2 7/-7/-2/19 6/-7/-9/16 11/7

16/8 10/19

4/10 16/-12/-13/19 12/14 1/-

1/24 4/20 9/5 12/7 15/5 -/22 -/19 9/6 1/13 -/4 -/13 -/12 -/13 -/14 9/-14/-3/22 2/-

\_\_\_\_ 21/-5/-1/-

Ĵ
PONENTS
90 OP
2008-05
s Vs. 2
SERIE

_	_	-	_	_
1-29-72	W	92	72	(h)
2-16-72	L (ot)	77	79	(a)
3-11-72	W	73	64	(g-ACC)
1-27-73	L	88	94	(a)
2-14-73 1-26-74	W W	95 82	85 72	(h) (h)
2-13-74	L	o∠ 80	73 91	(II) (a)
3-8-74	L	85	105	(g-ACC)
1-25-75	Ŵ	69	66	(g-A00) (a)
2-15-75	Ľ	74	96	(u) (h)
1-25-76	W (ot)	95	93	(h)
2-11-76	WÌ	81	69	(a)
1-22-77	W	71	68	(a)
2-9-77	W	97	70	(h)
1-21-78	W	85	71	(h)
2-8-78	W	66	64	(a)
1-20-79	W W	54	53	(a)
2-7-79 3-2-79	W	76 102	67 79	(h)
1-20-80	L	86	92	(g-ACC) (h)
2-7-80	L	69	70	(a)
1-7-81	W	75	66	(h)
2-15-81	W	76	63	(a)
3-7-81	W	61	60	(cc-ACC)
1-6-82	W	66	50	(a)
2-11-82	W	59	56	(h)
1-12-83	W	72	71	(h)
2-16-83	L	94	106	(a)
1-12-84	W	74	62	(a)
2-19-84 1-9-85	W W	78 75	63 74	(h) (h)
2-13-85	W	75 60	74 54	(II) (a)
1-14-86	Ŵ	71	67	(a) (a)
2-20-86	L (ot)	72	77	(a) (h)
3-7-86	L (01)	75	85	(g-ACC)
1-8-87	W	98	65	(g) (b)
2-14-87	W	93	86	(a)
3-6-87	W	82	63	(cc-ACC)
1-14-88	W	71	65	(a)
2-20-88	W	74	73	(h)
3-12-88	W	74	64	(g-ACC)
1-11-89	W	88	72	(h)
2-19-89	W	86	75	(a)
3-11-89 1-10-90	W L	88 88	58 98	(om-ACC)
2-17-90	L	76	80	(a) (h)
1-9-91	Ŵ	105	73	(h)
2-16-91	Ŵ	87	75	(a)
1-13-92	W	96	76	(h)
3-1-92	L	80	82	(a)
1-9-93	W	101	73	(h)
2-9-93	W	77	63	(a)
3-12-93	W	102	66	(c-ACC)
1-8-94	W W	75	70	(a)
2-10-94 1-7-95	W	95 100	89 90	(h) (b)
2-7-95	L	73	90 86	(h) (a)
3-11-95	W (ot)	97	92	(g-ACC)
1-6-96	W (ot)	88	86	(g) (c) (a)
2-6-96	LÌÍ	78	84	(h)
1-8-97	L	75	85	(h)
2-22-97	W	93	81	(a)
1-14-98	L (ot)	83	89	(a)
2-14-98	W	85	67	(h)
3-7-98	W (ot)	83	73	(g-ACC)
1-13-99	L	76	89	(h)
2-13-99 3-6-99	L W	64 86	81 79	(a) (c-ACC)
1-27-00	Ŵ	75	63	(b)
2-26-00	Ľ	73	81	(a)
1-10-01	W	86	83	(a)
2-10-01	W	96	82	(h)
1-9-02	L	79	112	(a)
2-10-02	L	77	92	(h)
1-22-03	L	66	81	(h)
2-22-03	L	56	96	(a)
3-14-03	W	84	72	(g-ACC)-
1-14-04 2-15-04	L W	84 97	90 86	(a) (b)
2-15-04 1-8-05	W	97 109	86 75	(h) (h)
2-27-05	Ŵ	85	83	(ii) (a)
2-2-06	Ŵ	77	62	(a)
2-26-06	W	81	57	(h)
2-25-07	L	87	89	(a)
1-19-08	L	80	82	(h)

I					
	UNC-	Marvla	and Se	ries Notes	
UNC at Smit				1100 110100	
UNC at Cole					
UNC at Com					
UNC at hom			20		
UNC on the					
UNC at neut			1		
Dean Smith				1	
Bill Guthrid					
Matt Dohert				•	
Roy William					
UNC By Dec			<b>u</b> . 00		
<b>1920s:</b> 4-3		1970c	: 18-5		
<b>1930s:</b> 7-8			: 20-5		
<b>1940s:</b> 13-3			: 15-9		
<b>1950s:</b> 10-9			: 9-8		
<b>1960s:</b> 17-5					
UNC in Ove		3			
			28 194	45-46; 102-66, 19	992-93)
UNC Bigges					,
UNC Most P					
		(	,		
		r	МАМ		
Tar Heels	Non 11				
				Site	Rank
				(a)	_
1-14-50 V	v e	65	51	(a)	_
	V 1	122	77	(h)	1/-
		37 37	74	(h)	25/-
12-18-99 V	V 7	78	68	(obc, sun)	7/-
				(h)	14/-
1-4-03 L	. (ot) 6	61	64	(a)	_
1-7-04 V	<u> </u>	39	64	(h)	12/-
1-22-05 V	V E	37	67	(h)	6/-
1-14-06 L	. 7	70	81	(h)	20/-
2-12-06 V	۷ ٤	30	70	(a)	23/-
1-31-07 V	V 1	105	64	(h)	3/-
1-23-08 V	V S	98	82	(a)	5/-
			ni Seri	<u>es Notes</u>	
UNC at Smit	th Cente	r: 6-1			
UNC at Con	vocatior	n Cen	ter: 2-1		
UNC at hom	e: 6-1				
UNC on the					
UNC at neut					
Roy William	s vs. Mi	ami:	5-1		
UNC By Dec	ades:				
1950s: 2-01					
	2 <b>000s</b> : 6	-2			
1980s: 1-02					
1980s: 1-02 UNC in Ove	rtime: 0-	·1			
1980s: 1-02 UNC in Over UNC Bigges	rtime: 0- st Win: 5	1 5 (122			
1980s: 1-02 UNC in Ove UNC Bigges UNC Bigges	rtime: 0- st Win: 5 st Loss:	1 5 (122 11 (70	0-81, 20	005-06)	
1980s: 1-02 UNC in Over UNC Bigges	rtime: 0- st Win: 5 st Loss:	1 5 (122 11 (70	0-81, 20	005-06)	
1980s: 1-02 UNC in Ove UNC Bigges UNC Bigges	rtime: 0- at Win: 5 at Loss: Points: 12	1 5 (122 11 (70 22 (19	0-81, 20 986-87)	005-06)	
1980s: 1-02 UNC in Ove UNC Bigges UNC Bigges UNC Most P	rtime: 0- at Win: 5 at Loss: oints: 12 M	1 5 (122 11 (70 22 (19	)-81, 20 )86-87) <b>GAN S</b>	005-06)	
1980s: 1-02 UNC in Ove UNC Bigges UNC Bigges UNC Most P	rtime: 0- at Win: 5 at Loss: Points: 12 M Won 7 1	1 5 (122 11 (70 22 (19 ICHI0 Lost 3	0-81, 20 986-87) <b>GAN S</b> 3	005-06)	Bank
1980s: 1-02 UNC in Over UNC Bigges UNC Bigges UNC Most P	rtime: 0- at Win: 5 at Loss: coints: 1: M Won 7 I V-L 1	1 5 (122 11 (70 22 (19 ICHI0 Lost 3 NC	0-81, 20 986-87) GAN S 3 MSU	005-06) TATE Site	Rank
1980s: 1-02 UNC in Ove UNC Bigges UNC Bigges UNC Most P Tar Heels M Date M 3-22-57 M	rtime: 0- st Win: 5 st Loss: 'oints: 1: 'Oints: 1: 'Oin	1 5 (122 11 (70 22 (19 ICHI0 Lost 3 NC 74	0-81, 20 986-87) <b>GAN S</b> 3 MSU 70	005-06) <b>STATE</b> Site (kc–FF)	1/11
1980s: 1-02 UNC in Over UNC Bigges UNC Bigges UNC Most P Tar Heels M Date M 3-22-57 M 12-30-58 L	rtime: 0- st Win: 5 st Loss: points: 1: Min Won 7 I V-L N V (3ot) 7 5	1 5 (122 11 (70 22 (19 ICHI0 Lost 3 NC 74 58	0-81, 20 986-87) <b>GAN S</b> <b>B</b> MSU 70 75	005-06) <b>STATE</b> (kc–FF) (rd)	1/11 3/7
1980s: 1-02 UNC in Over UNC Bigges UNC Bigges UNC Most P Tar Heels V 3-22-57 V 12-30-58 L 12-6-76 V	rtime: 0- st Win: 5 st Loss: 'oints: 1: Won 7 I V-L N V (3ot) 7 - V &	1 5 (122 11 (70 22 (19 <b>ICHIO</b> Lost 3 NC 74 58 31	0-81, 20 986-87) <b>GAN S</b> <b>MSU</b> 70 75 58	005-06) <b>Site</b> (kc–FF) (rd) (a)	1/11 3/7 9/-
1980s: 1-02 UNC in Ove UNC Bigges UNC Bigges UNC Most P Tar Heels V 3-22-57 12-30-58 12-6-76 V 12-16-78 V	rtime: 0- at Win: 5 at Loss: Points: 12 Von 7 V-L V (3ot) 7 V 8 V 8 V 7	1 5 (122 11 (70 22 (19 <b>ICHIO</b> Lost 3 NC 74 58 31 70	0-81, 20 986-87) GAN S 3 MSU 70 75 58 69	005-06) <b>TATE</b> (kc-FF) (rd) (a) (h)	1/11 3/7 9/- 13/3
1980s: 1-02 UNC in Ove UNC Bigges UNC Bigges UNC Most P Tar Heels M Date M 3-22-57 M 12-30-58 L 12-6-76 M 12-16-78 M 11-21-95 M	rtime: 0- st Win: 5 st Loss: loints: 12 Won 7 Won 7 V (30t) 7 V (30t) 7 V 5 V 6 V 7 V 5 V 5 V 5 V 5 V 5 V 5 V 5 V 5	1 5 (122 11 (70 22 (19 <b>ICHIO</b> Lost 3 NC 74 58 31 70 92	0-81, 20 986-87) <b>GAN S</b> <b>MSU</b> 70 75 58 69 70	005-06) <b>STATE</b> (kc-FF) (rd) (a) (h) (maui)	1/11 3/7 9/- 13/3 20/-
1980s: 1-02 UNC in Ove UNC Bigges UNC Bigges UNC Most P Tar Heels M 3-22-57 M 12-30-58 L 12-6-76 M 12-16-78 M 11-21-95 M 3-19-98 M	rtime: 0- st Win: 5 st Loss: 'oints: 1: Won 7 W-L W (3ot) 7 - - - - - - - - - - - - -	1 5 (122 11 (70 22 (19 <b>ICHIO</b> Lost 3 NC 74 58 31 70 92 73	0-81, 20 086-87) <b>GAN S</b> <b>MSU</b> 70 75 58 69 70 58	005-06) <b>Site</b> (kc-FF) (rd) (a) (h) (maui) (g-NCAAe)	1/11 3/7 9/- 13/3 20/- 1/16
1980s: 1-02 UNC in Over UNC Bigges UNC Bigges UNC Most P Tar Heels M Date M 3-22-57 M 12-30-58 L 12-6-76 M 12-16-78 M 12-16-78 M 12-19-9 L	rtime: 0- st Win: 5 st Loss: 'oints: 1: 'oints: 1:	1 5 (12) 11 (70 22 (19 <b>ICHI0</b> Lost 3 NC 74 58 31 70 92 73 76	0-81, 20 086-87) <b>GAN S</b> <b>MSU</b> 70 75 58 69 70 58 86 86	005-06) <b>STATE</b> Site (kc-FF) (rd) (a) (h) (maui) (g-NCAAe) (h-acc/big10)	1/11 3/7 9/- 13/3 20/- 1/16 2/8
1980s: 1-02 UNC in Ove UNC Bigges UNC Bigges UNC Most P 7ar Heels V 3-22-57 V 12-30-58 L 12-6-76 V 12-16-78 V 11-21-95 V 3-19-98 L 11-29-00 L	rtime: 0- st Win: 5 st Loss: oints: 1: MI Won 7 M V (3ot) 7 V 8 V 8 V 7 V 8 V 7 V 7 V 7 V 7 V 7 V 7 V 7 V 7	1 5 (12) 11 (7) 22 (19 <b>ICHII</b> Lost 3 NC 74 58 31 70 92 73 76 54	0-81, 20 0-81, 20 0-86-87) <b>GAN S</b> <b>MSU</b> 70 75 58 69 70 58 86 77	005-06) <b>Site</b> (kc-FF) (rd) (a) (h) (g-NCAAe) (h-acc/big10) (a-acc/big10)	1/11 3/7 9/- 13/3 20/- 1/16 2/8 6/3
1980s: 1-02 UNC in Over UNC Bigges UNC Bigges UNC Most P Date V 3-22-57 V 12-30-58 L 12-6-76 V 12-16-78 V 11-21-95 V 3-19-98 V 12-1-99 L 11-29-00 L 4-2-05 V	rtime: 0- tf Win: 5 tf Loss: voints: 1: Won 7 Won 7 V (3ot)	1 5 (122 11 (70 22 (19 22 (19 <b>ICHIO</b> Lost 3 NC 74 58 31 70 92 73 76 54 37	0-81, 20 986-87) <b>GAN S</b> <b>MSU</b> 70 75 58 69 70 58 86 77 71	005-06) <b>STATE</b> <b>Site</b> (kc–FF) (rd) (a) (h) (maui) (g-NCAAe) (h-acc/big10) (slu-FF)	1/11 3/7 9/- 13/3 20/- 1/16 2/8 6/3 2/15
1980s: 1-02 UNC in Ove UNC Bigges UNC Bigges UNC Most P Tar Heels M Date M 3-22-57 M 12-30-58 M 12-16-78 M 11-21-95 M 3-19-98 M 12-1-99 L 11-29-00 L 4-2-05 M	rtime: 0- tf Win: 5 tf Loss: voints: 1: Won 7 Won 7 V (3ot)	1 5 (122 11 (70 22 (19 22 (19 <b>ICHIO</b> Lost 3 NC 74 58 31 70 92 73 76 54 37	0-81, 20 0-81, 20 0-86-87) <b>GAN S</b> <b>MSU</b> 70 75 58 69 70 58 86 77	005-06) <b>Site</b> (kc-FF) (rd) (a) (h) (g-NCAAe) (h-acc/big10) (a-acc/big10)	1/11 3/7 9/- 13/3 20/- 1/16 2/8 6/3
1980s: 1-02 UNC in Over UNC Bigges UNC Bigges UNC Most P Date V 3-22-57 V 12-30-58 L 12-6-76 V 12-16-78 V 11-21-95 V 3-19-98 V 12-1-99 L 11-29-00 L 4-2-05 V	rtime: 0- tf Win: 5 tf Loss: voints: 1: Won 7 Won 7 V (3ot)	1 5 (12) 11 (70) 22 (19) 22 (19) 22 (19) 22 (19) 22 (19) 24 58 70 74 58 70 70 72 73 76 64 87 73 76 64 83 77 83	0-81, 20 0-81, 20 0-86-87) <b>GAN S</b> <b>MSU</b> 70 75 58 69 70 58 86 77 71 67	005-06) <b>STATE</b> <b>Site</b> (kc-FF) (rd) (a) (maui) (g-NCAAe) (h-acc/big10) (a-acc/big10) (a-acc/big10) (slu-FF) (lj-NCAAe)	1/11 3/7 9/- 13/3 20/- 1/16 2/8 6/3 2/15
1980s: 1-02 UNC in Ove UNC Bigges UNC Bigges UNC Most P Tar Heels V 3-22-57 V 12-30-58 L 12-6-76 V 12-16-78 V 11-21-95 V 3-19-98 V 12-1-99 L 11-29-00 L 4-2-05 V 3-17-07 V	rtime: 0- t Win: 5 it Loss: 'oints: 1: Won 7 I W-L N V-L N V (3ot) 7 - V (3ot) 7 - - V (3ot) 7 - - V (3ot) 7 - - V (3ot) 8 - V (3ot) 8 - V (3ot) 8 - - V (3ot) 8 - - - - - - - - - - - - -	1 5 (122 11 (70 22 (19 <b>ICHII</b> Lost 3 <b>ICHII</b> Lost 3 8 1 70 92 73 76 84 37 73 76 84 81 70 92 73 73 70 92 73 73 70 92 73 73 70 92 73 73	0-81, 20 0-86-87) <b>GAN S</b> <b>MSU</b> 70 75 58 69 70 71 58 69 70 71 58 69 70 71 58 69 70 71 58 69 70 71 67 71 67 71 67 71 67 71 67 71 67 71 67 71 67 80 67 71 67 71 67 80 67 71 67 80 67 71 67 80 67 71 67 80 67 80 67 71 67 80 67 80 67 80 67 80 67 80 67 80 80 67 80 80 80 80 80 80 80 80 80 80	005-06) <b>STATE</b> <b>Site</b> (kc-FF) (rd) (a) (maui) (g-NCAAe) (h-acc/big10) (a-acc/big10) (a-acc/big10) (slu-FF) (lj-NCAAe)	1/11 3/7 9/- 13/3 20/- 1/16 2/8 6/3 2/15
1980s: 1-02 UNC in Ove UNC Bigges UNC Bigges UNC Most P Date V 3-22-57 V 12-30-58 V 12-16-78 V 12-16-78 V 11-21-95 V 3-19-98 V 12-1-99 L 11-29-00 L 4-2-05 V 3-17-07 V	with in:         5           it Loss:         it Loss:           ioints:         1:           Min         7           Won 7         1           V         (3ot)         7           V         2         8           V         7         7           -         7         7           -         7         7           -         6         8           V         8         9         7           -         6         9         8           W         8         9         8           Won 3         1         9         9         1	1 5 (122 11 (70 22 (19 <b>ICHIN</b> Lost 3 70 74 758 81 70 72 73 73 76 64 83 77 70 92 73 73 76 64 83 7 70 92 83 7 83 7 83 7 83 7 83 7 83 7 83 7 83	0-81, 20 0-86-87) <b>GAN S</b> <b>MSU</b> 70 75 58 69 70 58 86 9 70 58 86 77 71 67 <b>EVAD</b>	005-06) <b>STATE</b> <b>Site</b> (kc-FF) (rd) (a) (h) (g-NCAAe) (h-acc/big10) (slu-FF) (lj-NCAAe) <b>A</b>	1/11 3/7 9/- 13/3 20/- 1/16 2/8 6/3 2/15 4/-
1980s: 1-02 UNC in Ove UNC Bigges UNC Bigges UNC Most P Tar Heels M 3-22-57 M 12-30-58 L 12-6-76 M 12-16-78 M 12-16-78 M 12-1-99 L 11-29-98 M 12-1-99 L 11-29-00 L 4-2-05 M 3-17-07 M	rtime: 0- tt Win: 5 tt Loss: 'ooints: 1: Min Von 7 I V -L N V (3ot) 7 V 5 V 6 V 7 V 7 V 7 V 7 V 7 V 7 V 7 V 7	1 5 (122 11 (70 22 (19 <b>ICHIN</b> Lost 3 70 22 73 74 58 81 70 22 73 76 63 83 70 63 83 70 63 83 70 63 83 70 70 70 70 70 70 70 70 70 70 70 70 70	D-81, 20 986-87) <b>GAN S</b> <b>MSU</b> 70 75 58 86 70 58 86 77 71 67 <b>EVAD</b>	005-06) <b>STATE</b> Site (kc-FF) (rd) (a) (h) (g-NCAAe) (h-acc/big10) (slu-FF) (lj-NCAAe) A Site	1/11 3/7 9/- 13/3 20/- 1/16 2/8 6/3 2/15 4/- <b>Rank</b>
1980s: 1-02 UNC in Ove UNC Bigges UNC Bigges UNC Most P 3-22-57 12-30-58 12-6-76 12-16-78 12-16-78 12-16-78 12-16-78 12-16-78 12-16-78 12-16-78 12-10-78 12-199 11-29-00 12-205 3-17-07 Tar Heels Date 12-30-87	win: 5         5           it Loss:         ioints: 1:           win: 5         Min           Won 7         N           V         C         N           V         Gat         7           V         Gat         7           V         5         7           V         7         7           V         7         7           V         7         7           V         7         7           V         7         7           V         7         7           V         8         8           Won 3         1         1           V         1         1           V         1         1	1 5 (122 11 (7( 22 (15 <b>ICHII</b> Lost 3 NC 74 58 831 70 92 73 31 70 92 73 31 NI Lost ( NC NC 115	0-81, 20 986-87) <b>GAN S</b> <b>MSU</b> 70 75 58 69 70 71 67 90 71 67 90 71 90 90 71 90 71 90 71 90 71 90 71 90 71 90 70 71 67 90 71 90 90 70 71 90 91 91 91 91 91 91 91 91 91 91	D05-06)           Site           (kc-FF)           (rd)           (a)           (b)           (g)           (maui)           (g-NCAAe)           (h-acc/big10)           (a-acc/big10)           (slu-FF)           (lj-NCAAe)           A           Site           (a)	1/11 3/7 9/- 13/3 20/- 1/16 2/8 6/3 2/15 4/- <b>Rank</b> 4/-
1980s: 1-02           UNC in Over           UNC Bigges           UNC Most P           Tar Heels           Date           3-22-57           V12-30-58           12-6-76           12-16-78           11-21-95           V12-199           11-29-00           4-2-05           3-17-07           V           Date           V           2-21-89	win: 5         5           it Loss:         it Loss:         1:           win: 5         Min         Min           Won 7         M         N         A           V-L         N         Y         Gat         Y           V (3ot) 7         S         Y         S         Y         S           V         Y         S         Y<	1 5 (122 11 (7( 22 (15 10 CHI) 22 (15 10 CHI) 22 (15 10 CHI) 10 CHI 10 C	0-81, 20 986-87) <b>GAN S</b> <b>MSU</b> 70 75 58 69 70 58 86 77 71 67 <b>EVAD</b> <b>UN</b> 91 86	005-06) <b>STATE</b> <b>Site</b> (kc-FF) (rd) (a) (maui) (g-NCAAe) (h-acc/big10) (a-acc/big10) (a-acc/big10) (slu-FF) (ij-NCAAe) <b>A</b> <b>Site</b> (a) (h)	1/11 3/7 9/- 13/3 20/- 1/16 2/8 6/3 2/15 4/- <b>Rank</b> 4/- <b>Rank</b> 4/-
1980s: 1-02           UNC in Over           UNC Bigges           UNC Most P           Tar Heels           Date           3-22-57           V12-30-58           12-6-76           12-16-78           11-21-95           V12-199           11-29-00           4-2-05           3-17-07           V           Date           V           2-21-89	win: 5         5           it Loss:         it Loss:         1:           win: 5         Min         Min           Won 7         M         N         A           V-L         N         Y         Gat         Y           V (3ot) 7         S         Y         S         Y         S           V         Y         S         Y<	1 5 (122 11 (7( 22 (15 10 CHI) 22 (15 10 CHI) 22 (15 10 CHI) 10 CHI 10 C	0-81, 20 986-87) <b>GAN S</b> <b>MSU</b> 70 75 58 69 70 58 86 77 71 67 <b>EVAD</b> <b>UN</b> 91	D05-06)           Site           (kc-FF)           (rd)           (a)           (b)           (g)           (maui)           (g-NCAAe)           (h-acc/big10)           (a-acc/big10)           (slu-FF)           (lj-NCAAe)           A           Site           (a)	1/11 3/7 9/- 13/3 20/- 1/16 2/8 6/3 2/15 4/- <b>Rank</b> 4/-
1980s: 1-02           UNC in Over           UNC Bigges           UNC Most P           Tar Heels           Date           3-22-57           V12-30-58           12-6-76           12-16-78           11-21-95           V12-199           11-29-00           4-2-05           3-17-07           V           Date           V           2-21-89	with in:         5           it Loss:         it Loss:           voints:         1:           Min         7           Won 7         1           W (3ot)         7           V         2         5           V         3         7           V         5         6           V         7         7           -         6         7           V         7         7           -         6         7           V         8         7           V         8         7           V         8         7           V         8         7           V         8         7           V         8         7           V         8         7           V         8         7           V         8         7           V         8         7           V         8         7           V         1         7           V         1         7           V         1         7           V         1         7	1 5 (122 11 (77 22 (19 22 (19 22 (19 22 (19 74 58 30 77 74 33 77 74 33 77 70 92 73 73 76 63 31 70 92 73 73 76 83 1 70 92 73 76 83 1 70 92 73 76 83 1 1 1 1 1 1 70 1 2 2 1 9 1 9	0-81, 20 986-87) <b>GAN S</b> <b>MSU</b> 70 75 58 69 70 58 86 77 71 67 <b>EVAD</b> <b>UN</b> 91 86	005-06) <b>STATE</b> Site (kc-FF) (rd) (a) (h) (g-NCAAe) (h-acc/big10) (g-AcCbig10) (slu-FF) (l]-NCAAe) A Site (a) (h) (h) (h)	1/11 3/7 9/- 13/3 20/- 1/16 2/8 6/3 2/15 4/- <b>Rank</b> 4/- <b>Rank</b> 4/-
1980s: 1-02 UNC in Ove UNC Bigges UNC Bigges UNC Most P 3-22-57 12-30-58 12-6-76 12-16-78 11-21-95 11-21-99 11-29-00 12-205 12-205 12-205 12-205 12-205 12-205 12-205 12-205 12-205 12-205 12-207 12-20-87 12-20-87 12-27-07	rtime:         0-           it Loss:         ioints:         1:           voints:         1:         Min           Won 7         I         N           V         (3ot)         7           V         8         N         7           V         8         N         7           V         7         6         8           V         7         6         8           V         7         7         7           V         8         8         8           Won 3         1         9         1           V         1         9         1         1           V         1         1         1         1           V         1         1         1         1           V         1         1         1         1	1 5 (122 11 (77 22 (19 22 (19 22 (19 22 (19 74 58 30 77 74 33 77 74 33 77 70 92 73 73 76 63 31 70 92 73 73 76 83 1 70 92 73 76 83 1 70 92 73 76 83 1 1 1 1 1 1 70 1 2 2 1 9 1 9	D-81, 2( 0-86-87) GAN S GAN S MSU 70 75 58 69 77 75 58 66 77 71 67 EVAD 91 86 70 91 86 70 91 86 70 91 86 70 91 86 70 91 86 70 75 75 75 75 75 75 75 75 75 75	D05-06) <b>STATE</b> Site (kc-FF) (rd) (a) (h) (g-NCAAe) (h-acc/big10) (g-AcCbig10) (slu-FF) (l]-NCAAe) A Site (a) (h) (h) (h)	1/11 3/7 9/- 13/3 20/- 1/16 2/8 6/3 2/15 4/- <b>Rank</b> 4/- <b>Rank</b> 4/-
1980s: 1-02         UNC in Over         UNC Bigges         UNC Most P         Tar Heels         Date         3-22-57         V         12-30-58         12-6-76         12-16-78         12-199         11-21-95         V         12-199         11-29-00         4-2-05         3-17-07         V         Tar Heels         V         12-30-87         2-21-89         12-27-07         Tar Heels	rtime: 0-         it Uni: 5         it Loss:         ioints: 1:         ioints: 1:         Won 7         V         VOn 7         V      <	1 5 (122 11 (7C) 22 (15 ICHII Lost 3 74 58 31 70 92 73 76 68 31 70 92 73 76 83 70 92 73 76 83 70 92 73 70 92 73 70 92 73 70 92 73 70 92 74 83 70 92 92 90 92 92 90 92 90 92 92 92 90 92 90 92 92 92 90 92 90 92 90 92 90 92 90 92 90 92 90 92 90 92 90 92 90 92 90 92 90 92 90 92 90 92 90 92 90 92 90 92 90 90 90 90 90 90 90 90 90 90 90 90 90	D-81, 2( 0-86-87) GAN S GAN S MSU 70 75 58 69 77 75 58 66 77 71 67 EVAD 91 86 70 91 86 70 91 86 70 91 86 70 91 86 70 91 86 70 75 75 75 75 75 75 75 75 75 75	D05-06) <b>STATE</b> Site (kc-FF) (rd) (a) (h) (g-NCAAe) (h-acc/big10) (g-AcCbig10) (slu-FF) (l]-NCAAe) A Site (a) (h) (h) (h)	1/11 3/7 9/- 13/3 20/- 1/16 2/8 6/3 2/15 4/- <b>Rank</b> 4/- <b>Rank</b> 4/-
1980s: 1-02         UNC in Ove         UNC Bigges         UNC Most P         Tar Heels         Date         3-22-57         12-30-58         12-6-76         12-16-78         12-16-78         11-21-95         3-19-98         12-2-07         4-2-05         3-17-07         Tar Heels         Date         12-27-07         Tar Heels         12-27-07         Date         Date	rtime: 0-         it Loss:         ioints: 1:         ioints: 1:         Won 7         NOn 7         V	1 5 (122 111 (7C) 22 (19 ICHII Lost 3 NC 58 31 70 92 73 33 74 4 58 31 70 92 73 33 76 4 34 10 58 31 10 50 20 73 33 10 10 50 50 50 50 50 50 50 50 50 50 50 50 50	D-81, 2( 0-86-87) GAN S GAN S 3 MSU 70 75 58 66 77 58 86 77 75 58 86 77 71 67 UN 91 86 70 VN 91 86 70 3 3 3 3 3 3 3 3 3 3 3 3 3	005-06) <b>Site</b> (kc-FF) (rd) (a) (maui) (g-NCAAe) (h-acc/big10) (a-acc/big10) (a-acc/big10) (slu-FF) (ij-NCAAe) <b>A</b> <b>Site</b> (a) (h) (h) (h)	1/11 3/7 9/- 13/3 20/- 1/16 2/8 6/3 2/15 4/- <b>Rank</b> 4/- <b>8</b> /- 1/-
1980s: 1-02         UNC in Ove         UNC Bigges         UNC Most P         Tar Heels         3-22-57         V         3-22-57         V         3-22-57         V         12-30-58         12-6-76         V         12-16-78         V         12-16-78         V         12-199         11-21-99         12-1-99         11-29-00         4-2-05         V         3-17-07         V         Tar Heels         V         12-30-87         2-21-89         V         12-30-87         2-21-89         V         12-31-94         12-31-94         12-31-94	rtime: 0-         it Loss:         voints: 1:         voints: 1:         Min 7         Non 7         V	1 5 (122 11 (7C) 22 (15 ICHII Lost 2 74 58 54 31 70 72 73 76 64 37 70 73 76 64 37 70 70 72 73 76 64 37 70 70 70 70 70 70 70 70 70 70 70 70 70	0-81, 2( 086-87) GAN S 3 MSU 70 75 58 69 70 58 86 77 71 67 <b>EVAD</b> 9 10 <b>W</b> <b>W</b> <b>W</b> <b>W</b> <b>W</b> <b>A</b> <b>A</b> <b>A</b> <b>A</b> <b>A</b> <b>A</b> <b>A</b> <b>A</b>	005-06) <b>STATE</b> <b>Site</b> (kc-FF) (rd) (a) (h) (g-NCAAe) (h-acc/big10) (a-acc/big10) (a-acc/big10) (slu-FF) (IJ-NCAAe) <b>A</b> <b>Site</b> (a) (h) (h) <b>XILLE</b> <b>Site</b>	1/11 3/7 9/- 13/3 20/- 1/16 2/8 6/3 2/15 4/- <b>Rank</b> <i>A/-</i> 8/- 1/- <b>Rank</b>
1980s: 1-02         UNC in Ove         UNC Bigges         UNC Most P         Tar Heels         3-22-57         V         3-22-57         V         3-22-57         V         12-30-58         12-6-76         V         12-16-78         V         12-16-78         V         12-199         11-21-99         12-1-99         11-29-00         4-2-05         V         3-17-07         V         Tar Heels         V         12-30-87         2-21-89         V         12-30-87         2-21-89         V         12-31-94         12-31-94         12-31-94	rtime:         0-           it Loss:         ioints:         1:           ioints:         1:         Min           Won 7         N         V           W-L         N         V         (30t)         7           V         (30t)         7         C         6           V         (30t)         7         7         6           V         7         7         7         7         7           V         9         7	1 5 (122 11 (7C) 22 (19 ICHII Lost 3 7 7 7 7 7 7 7 7 7 7 7 7 7 7 7 7 7 7 7	D-81, 2( 0-86-87) 0-86-87) 0-80 0	005-06) <b>STATE</b> Site (kc-FF) (rd) (a) (h) (g-NCAAe) (h-acc/big10) (gl-NCAAe) (h-acc/big10) (slu-FF) (lj-NCAAe) A Site (a) (h) //LLE Site (h)	1/11 3/7 9/- 13/3 20/- 1/16 2/8 6/3 2/15 4/- <b>Rank</b> 4/- 8/- 1/- <b>Rank</b> 1/-
1980s: 1-02         UNC in Over         UNC Bigges         UNC Most P         Tar Heels         Date         3-22-57         V12-30-58         12-6-76         12-16-78         11-21-95         12-16-78         11-21-99         12-10-78         12-199         11-29-00         4-2-05         3-17-07         V         Date         V2-21-89         12-27-07         V2-21-89         12-31-94         V12-31-94         12-28-95         12-28-05	rtime: 0-         it Loss:         ioints: 1:         ioints: 1:         Won 7         NV-L         V	1 5 (122) 11 (70) 22 (19) 11 (70) 22 (19) 11 (70) 74 74 74 74 74 74 74 74 74 74 74 74 74	D-81, 2( 0-86-87) GAN S GAN S MSU 70 75 58 66 77 75 58 66 77 75 58 66 77 71 67 <b>EVAD</b> <b>UN</b> 91 86 77 91 <b>A</b> 77 <b>A</b> 77 <b>A</b> 77 <b>A</b> 77 <b>A</b> 77 <b>A</b> 77 <b>A</b> 77 <b>A</b> 77 <b>A</b> 77 <b>A</b> 77 <b>A</b> 77 <b>A</b> 77 <b>A</b> 77 <b>A</b> 77 <b>A</b> 77 <b>A</b> 77 <b>A</b> 77 <b>A</b> 77 <b>A</b> 77 <b>A</b> 77 <b>A</b> 77 <b>A</b> 77 <b>A</b> 77 <b>A</b> 77 <b>A</b> 77 <b>A</b> 77 <b>A</b> 77 <b>A</b> 77 <b>A</b> 77 <b>A</b> 77 <b>A</b> 77 <b>A</b> 77 <b>A</b> 77 <b>A</b> 77 <b>A</b> 77 <b>A</b> 77 <b>A</b> 77 <b>A</b> 77 <b>A</b> 77 <b>A</b> 77 <b>A</b> 77 <b>A</b> 77 <b>A</b> 77 <b>A</b> 77 <b>A</b> 77 <b>A</b> 77 <b>A</b> 77 <b>A</b> 77 <b>A</b> 77 <b>A</b> 77 <b>A</b> 77 <b>A</b> 77 <b>A</b> 77 <b>A</b> 77 <b>A</b> 77 <b>A</b> 77 <b>A</b> 77 <b>A</b> 77 <b>A</b> 77 <b>A</b> 77 <b>A</b> 77 <b>A</b> 77 <b>A</b> 77 <b>A</b> 77 <b>A</b> 77 <b>A</b> 77 <b>A</b> 77 <b>A</b> 77 <b>A</b> 77 <b>A</b> 77 <b>A</b> 77 <b>A</b> 77 <b>A</b> 77 <b>A</b> 77 <b>A</b> 77 <b>A</b> 77 <b>A</b> 77 <b>A</b> 77 <b>A</b> 77 <b>A</b> 77 <b>A</b> 77 <b>A</b> 77 <b>A</b> 77 <b>A</b> 77 <b>A</b> 77 <b>A</b> 77 <b>A</b> 77 <b>A</b> 77 <b>A</b> 77 <b>A</b> 77 <b>A</b> 77 <b>A</b> 77 <b>A</b> 77 <b>A</b> 77 <b>A</b> 77 <b>A</b> 77 <b>A</b> 77 <b>A</b> 77 <b>A</b> 77 <b>A</b> 77 <b>A</b> 77 <b>A</b> 77 <b>A</b> 77 <b>A</b> 77 <b>A</b> 77 <b>A</b> 77 <b>A</b> 77 <b>A</b> 77 <b>A</b> 77 <b>A</b> 77 <b>A</b> 77 <b>A</b> 77 <b>A</b> 77 <b>A</b> 77 <b>A</b> 77 <b>A</b> 77 <b>A</b> 77 <b>A</b> 77 <b>A</b> 77 <b>A</b> 77 <b>A</b> 77 <b>A</b> 77 <b>A</b> 77 <b>A</b> 77 <b>A</b> 77 <b>A</b> 77 <b>A</b> 77 <b>A</b> 77 <b>A</b> 77 <b>A</b> 77 <b>A</b> 77 <b>A</b> 77 <b>A</b> 77 <b>A</b> 77 <b>A</b> 77 <b>A</b> 77 <b>A</b> 77 <b>A</b> 77 <b>A</b> 77 <b>A</b> 77 <b>A</b> 77 <b>A</b> 77 <b>A</b> 77 <b>A</b> 77 <b>A</b> 77 <b>A</b> 77 <b>A</b> 77 <b>A</b> 77 <b>A</b> 77 <b>A</b> 77 <b>A</b> 77 <b>A</b> 77 <b>A</b> 77 <b>A</b> 77 <b>A</b> 77 <b>A</b> 77 <b>A</b> 77 <b>A</b> 77 <b>A</b> 77 <b>A</b> 77 <b>A</b> 77 <b>A</b> 77 <b>A</b> 77 <b>A</b> 77 <b>A</b> 77 <b>A</b> 77 <b>A</b> 77 <b>A</b> 77 <b>A</b> 77 <b>A</b> 77 <b>A</b> 77 <b>A</b> 77 <b>A</b> 77 <b>A</b> 77 <b>A</b> 77 <b>A</b> 77 <b>A</b> 77 <b>A</b> 77 <b>A</b> 77 <b>A</b> 77 <b>A</b> 77 <b>A</b> 77 <b>A</b> 77 <b>A</b> 77 <b>A</b> 77 <b>A</b> 77 <b>A</b> 77 <b>A</b> 77 <b>A</b> 77 <b>A</b> 77 <b>A</b> 77 <b>A</b> 77 <b>A</b> 77 <b>A</b> 77 <b>A</b> 77 <b>A</b> 77 <b>A</b> 77 <b>A</b> 77 <b>A</b> 77 <b>A</b> 77 77 77 77 77 77 77 77 77 7	D05-06) <b>STATE</b> Site (kc-FF) (rd) (a) (h) (maui) (g-NCAAe) (h-acc/big10) (a-acc/big10) (a-acc/big10) (a-acc/big10) (a-acc/big10) (a-acc/big10) (a-acc/big10) (a-acc/big10) (a-acc/big10) (a-acc/big10) (a-acc/big10) (a-acc/big10) (a-acc/big10) (a-acc/big10) (a-acc/big10) (a-acc/big10) (a-acc/big10) (a-acc/big10) (a-acc/big10) (a-acc/big10) (b) (b) (c) (c) (c) (c) (c) (c) (c) (c	1/11 3/7 9/- 13/3 20/- 1/16 2/8 6/3 2/15 4/- <b>Rank</b> 4/- 8/- 1/- <b>Rank</b> 1/- 1/-
1980s: 1-02         UNC in Over         UNC Bigges         UNC Most P         Tar Heels         Date         3-22-57         12-30-58         12-6-76         12-16-78         12-10-78         11-21-95         3-19-98         12-2-07         4-2-05         3-17-07         Tar Heels         Date         V         12-27-07         Tar Heels         V         12-27-07         V         12-28-05         12-28-05         12-28-05         12-21-0-06	rtime: 0-         it Loss:         ioints: 1:         ioints: 1:         Won 7         V <t< th=""><th>1 5 (122) 11 (70) 22 (15) 11 (22) 12 (15) 12 (</th><th>D-81, 2( 0-86-87) GAN S GAN S MSU 70 75 58 66 77 75 58 86 77 71 67 <b>EVAD</b> 91 86 70 <b>UN</b> 91 86 70 <b>A</b> 77 <b>A</b> 77 <b>A</b> 77 <b>A</b> 77 <b>A</b> 77 <b>A</b> 77 <b>A</b> 77 <b>A</b> 77 <b>A</b> 77 <b>A</b> 77 <b>A</b> 77 <b>A</b> 77 <b>A</b> 77 <b>A</b> 77 <b>A</b> 77 <b>A</b> 77 <b>A</b> 77 <b>A</b> 77 <b>A</b> 77 <b>A</b> 77 <b>A</b> 77 <b>A</b> 77 <b>A</b> 77 <b>A</b> 77 <b>A</b> 77 <b>A</b> 77 <b>A</b> 77 <b>A</b> 77 <b>A</b> 77 <b>A</b> 77 <b>A</b> 77 <b>A</b> 77 <b>A</b> 77 <b>A</b> 77 <b>A</b> 77 <b>A</b> 77 <b>A</b> 77 <b>A</b> 77 <b>A</b> 77 <b>A</b> 77 <b>A</b> 77 <b>A</b> 77 <b>A</b> 77 <b>A</b> 77 <b>A</b> 77 <b>A</b> 77 <b>A</b> 77 <b>A</b> 77 <b>A</b> 77 <b>A</b> 77 <b>A</b> 77 <b>A</b> 77 <b>A</b> 77 <b>A</b> 77 <b>A</b> 77 <b>A</b> 77 <b>A</b> 77 <b>A</b> 77 <b>A</b> 77 <b>A</b> 77 <b>A</b> 77 <b>A</b> 77 <b>A</b> 77 <b>A</b> 77 <b>A</b> 77 <b>A</b> 77 <b>A</b> 77 <b>A</b> 77 <b>A</b> 77 <b>A</b> 77 <b>A</b> 77 <b>A</b> 77 <b>A</b> 77 <b>A</b> 77 <b>A</b> 77 <b>A</b> 77 <b>A</b> 77 <b>A</b> 77 <b>A</b> 77 <b>A</b> 77 <b>A</b> 77 <b>A</b> 77 <b>A</b> 77 <b>A</b> 77 <b>A</b> 77 <b>A</b> 77 <b>A</b> 77 <b>A</b> 77 <b>A</b> 77 <b>A</b> 77 <b>A</b> 77 <b>A</b> 77 <b>A</b> 77 <b>A</b> 77 <b>A</b> 77 <b>A</b> 77 <b>A</b> 77 <b>A</b> 77 <b>A</b> 77 <b>A</b> 77 <b>A</b> 77 <b>A</b> 77 <b>A</b> 77 <b>A</b> 77 <b>A</b> 77 <b>A</b> 77 <b>A</b> 77 <b>A</b> 77 <b>A</b> 77 <b>A</b> 77 <b>A</b> 77 <b>A</b> 77 <b>A</b> 77 <b>A</b> 77 <b>A</b> 77 <b>A</b> 77 <b>A</b> 77 <b>A</b> 77 <b>A</b> 77 <b>A</b> 77 <b>A</b> 77 <b>A</b> 77 <b>A</b> 77 <b>A</b> 77 <b>A</b> 77 <b>A</b> 77 <b>A</b> 77 <b>A</b> 77 <b>A</b> 77 <b>A</b> 77 <b>A</b> 77 <b>A</b> 77 <b>A</b> 77 <b>A</b> 77 <b>A</b> 77 <b>A</b> 77 <b>A</b> 77 <b>A</b> 77 <b>A</b> 77 <b>A</b> 77 <b>A</b> 77 <b>A</b> 77 <b>A</b> 77 <b>A</b> 77 <b>A</b> 77 <b>A</b> 77 <b>A</b> 77 <b>A</b> 77 <b>A</b> 77 <b>A</b> 77 <b>A</b> 77 <b>A</b> 77 <b>A</b> 77 <b>A</b> 77 <b>A</b> 77 <b>A</b> 77 <b>A</b> 77 77 <b>A</b> 77 <b>A</b> 77 <b>A</b> 77 <b>A</b> 77 <b>A</b> 77 <b>A</b> 77 <b>A</b> 77 <b>A</b> 77 <b>A</b> 77 <b>A</b> 77 <b>A</b> 77 <b>A</b> 77 <b>A</b> 77 <b>A</b> 77 <b>A</b> 77 <b>A</b> 77 <b>A</b> 77 <b>A</b> 77 <b>A</b> 77 <b>A</b> 77 <b>A</b> 77 <b>A</b> 77 <b>A</b> 77 <b>A</b> 77 <b>A</b> 77 <b>A</b> 77 <b>A</b> 77 <b>A</b> 77 <b>A</b> 77 <b>A</b> 77 <b>A</b> 77 <b>A</b> 77 <b>A</b> 77 <b>A</b> 77 <b>A</b> 77 <b>A</b> 77 <b>A</b> 77 <b>A</b> 77 <b>A</b> 77 <b>A</b> 77 <b>A</b> 77 <b>A</b> 77 <b>A</b> 77 <b>A</b> 77 <b>A</b> 77 <b>A</b> 77 <b>A</b> 77 <b>A</b> 77 <b>A</b> 77 <b>A</b> 77 <b>A</b> 77 <b>A</b> 77 <b>A</b> 77 <b>A</b> 77 <b>A</b> 77 <b>A</b> 77 <b>A</b></th><th>005-06) <b>STATE</b> <b>Site</b> (kc-FF) (rd) (a) (maui) (g-NCAAe) (h-acc/big10) (a-acc/big10) (a-acc/big10) (a-acc/big10) (a-acc/big10) (a-acc/big10) (a-acc/big10) (a-acc/big10) (b-acc/big10) (</th><th>1/11 3/7 9/- 13/3 20/- 1/16 2/8 6/3 2/15 4/- <b>Rank</b> 4/- 1/- <b>Rank</b> 1/- 1/- 1/-</th></t<>	1 5 (122) 11 (70) 22 (15) 11 (22) 12 (15) 12 (	D-81, 2( 0-86-87) GAN S GAN S MSU 70 75 58 66 77 75 58 86 77 71 67 <b>EVAD</b> 91 86 70 <b>UN</b> 91 86 70 <b>A</b> 77 <b>A</b> 77 <b>A</b> 77 <b>A</b> 77 <b>A</b> 77 <b>A</b> 77 <b>A</b> 77 <b>A</b> 77 <b>A</b> 77 <b>A</b> 77 <b>A</b> 77 <b>A</b> 77 <b>A</b> 77 <b>A</b> 77 <b>A</b> 77 <b>A</b> 77 <b>A</b> 77 <b>A</b> 77 <b>A</b> 77 <b>A</b> 77 <b>A</b> 77 <b>A</b> 77 <b>A</b> 77 <b>A</b> 77 <b>A</b> 77 <b>A</b> 77 <b>A</b> 77 <b>A</b> 77 <b>A</b> 77 <b>A</b> 77 <b>A</b> 77 <b>A</b> 77 <b>A</b> 77 <b>A</b> 77 <b>A</b> 77 <b>A</b> 77 <b>A</b> 77 <b>A</b> 77 <b>A</b> 77 <b>A</b> 77 <b>A</b> 77 <b>A</b> 77 <b>A</b> 77 <b>A</b> 77 <b>A</b> 77 <b>A</b> 77 <b>A</b> 77 <b>A</b> 77 <b>A</b> 77 <b>A</b> 77 <b>A</b> 77 <b>A</b> 77 <b>A</b> 77 <b>A</b> 77 <b>A</b> 77 <b>A</b> 77 <b>A</b> 77 <b>A</b> 77 <b>A</b> 77 <b>A</b> 77 <b>A</b> 77 <b>A</b> 77 <b>A</b> 77 <b>A</b> 77 <b>A</b> 77 <b>A</b> 77 <b>A</b> 77 <b>A</b> 77 <b>A</b> 77 <b>A</b> 77 <b>A</b> 77 <b>A</b> 77 <b>A</b> 77 <b>A</b> 77 <b>A</b> 77 <b>A</b> 77 <b>A</b> 77 <b>A</b> 77 <b>A</b> 77 <b>A</b> 77 <b>A</b> 77 <b>A</b> 77 <b>A</b> 77 <b>A</b> 77 <b>A</b> 77 <b>A</b> 77 <b>A</b> 77 <b>A</b> 77 <b>A</b> 77 <b>A</b> 77 <b>A</b> 77 <b>A</b> 77 <b>A</b> 77 <b>A</b> 77 <b>A</b> 77 <b>A</b> 77 <b>A</b> 77 <b>A</b> 77 <b>A</b> 77 <b>A</b> 77 <b>A</b> 77 <b>A</b> 77 <b>A</b> 77 <b>A</b> 77 <b>A</b> 77 <b>A</b> 77 <b>A</b> 77 <b>A</b> 77 <b>A</b> 77 <b>A</b> 77 <b>A</b> 77 <b>A</b> 77 <b>A</b> 77 <b>A</b> 77 <b>A</b> 77 <b>A</b> 77 <b>A</b> 77 <b>A</b> 77 <b>A</b> 77 <b>A</b> 77 <b>A</b> 77 <b>A</b> 77 <b>A</b> 77 <b>A</b> 77 <b>A</b> 77 <b>A</b> 77 <b>A</b> 77 <b>A</b> 77 <b>A</b> 77 <b>A</b> 77 <b>A</b> 77 <b>A</b> 77 <b>A</b> 77 <b>A</b> 77 <b>A</b> 77 <b>A</b> 77 <b>A</b> 77 <b>A</b> 77 <b>A</b> 77 <b>A</b> 77 <b>A</b> 77 <b>A</b> 77 <b>A</b> 77 <b>A</b> 77 <b>A</b> 77 <b>A</b> 77 <b>A</b> 77 <b>A</b> 77 <b>A</b> 77 <b>A</b> 77 <b>A</b> 77 <b>A</b> 77 <b>A</b> 77 <b>A</b> 77 <b>A</b> 77 <b>A</b> 77 <b>A</b> 77 77 <b>A</b> 77 <b>A</b> 77 <b>A</b> 77 <b>A</b> 77 <b>A</b> 77 <b>A</b> 77 <b>A</b> 77 <b>A</b> 77 <b>A</b> 77 <b>A</b> 77 <b>A</b> 77 <b>A</b> 77 <b>A</b> 77 <b>A</b> 77 <b>A</b> 77 <b>A</b> 77 <b>A</b> 77 <b>A</b> 77 <b>A</b> 77 <b>A</b> 77 <b>A</b> 77 <b>A</b> 77 <b>A</b> 77 <b>A</b> 77 <b>A</b> 77 <b>A</b> 77 <b>A</b> 77 <b>A</b> 77 <b>A</b> 77 <b>A</b> 77 <b>A</b> 77 <b>A</b> 77 <b>A</b> 77 <b>A</b> 77 <b>A</b> 77 <b>A</b> 77 <b>A</b> 77 <b>A</b> 77 <b>A</b> 77 <b>A</b> 77 <b>A</b> 77 <b>A</b> 77 <b>A</b> 77 <b>A</b> 77 <b>A</b> 77 <b>A</b> 77 <b>A</b> 77 <b>A</b> 77 <b>A</b> 77 <b>A</b> 77 <b>A</b> 77 <b>A</b> 77 <b>A</b> 77 <b>A</b> 77 <b>A</b> 77 <b>A</b> 77 <b>A</b>	005-06) <b>STATE</b> <b>Site</b> (kc-FF) (rd) (a) (maui) (g-NCAAe) (h-acc/big10) (a-acc/big10) (a-acc/big10) (a-acc/big10) (a-acc/big10) (a-acc/big10) (a-acc/big10) (a-acc/big10) (b-acc/big10) (	1/11 3/7 9/- 13/3 20/- 1/16 2/8 6/3 2/15 4/- <b>Rank</b> 4/- 1/- <b>Rank</b> 1/- 1/- 1/-
1980s: 1-02         UNC in Over         UNC Bigges         UNC Most P         Tar Heels         Date         3-22-57         12-30-58         12-6-76         12-16-78         12-10-78         11-21-95         3-19-98         12-2-07         4-2-05         3-17-07         Tar Heels         Date         V         12-27-07         Tar Heels         V         12-27-07         V         12-28-05         12-28-05         12-28-05         12-21-0-06	rtime: 0-         it Loss:         ioints: 1:         ioints: 1:         Won 7         V <t< td=""><td>1 5 (122) 11 (70) 22 (15) 11 (22) 12 (15) 12 (</td><td>D-81, 2( 086-87) GAN S GAN S MSU 70 75 58 69 77 75 58 86 77 71 67 <b>EVAD</b> 10 <b>W</b> 91 86 70 <b>A</b> 77 <b>A</b> 77 <b>A</b> 74 91 86 70 <b>A</b> 70 <b>A</b> 70 <b>A</b> 70 75 75 75 75 75 75 75 75 75 75</td><td>005-06) <b>Site</b> (kc-FF) (rd) (a) (h) (g-NCAAe) (h-acc/big10) (a-acc/big10) (a-acc/big10) (slu-FF) (ij-NCAAe) <b>A</b> <b>Site</b> (a) (h) (h) (b) <b>Site</b> (a) (h) (a) (b) (b) (b) (c) (c) (c) (c) (c) (c) (c) (c</td><td>1/11 3/7 9/- 13/3 20/- 1/16 2/8 6/3 2/15 4/- <b>Rank</b> 4/- 8/- 8/- 1/- 1/- <b>Rank</b> 1/- 1/- 3/-</td></t<>	1 5 (122) 11 (70) 22 (15) 11 (22) 12 (15) 12 (	D-81, 2( 086-87) GAN S GAN S MSU 70 75 58 69 77 75 58 86 77 71 67 <b>EVAD</b> 10 <b>W</b> 91 86 70 <b>A</b> 77 <b>A</b> 77 <b>A</b> 74 91 86 70 <b>A</b> 70 <b>A</b> 70 <b>A</b> 70 75 75 75 75 75 75 75 75 75 75	005-06) <b>Site</b> (kc-FF) (rd) (a) (h) (g-NCAAe) (h-acc/big10) (a-acc/big10) (a-acc/big10) (slu-FF) (ij-NCAAe) <b>A</b> <b>Site</b> (a) (h) (h) (b) <b>Site</b> (a) (h) (a) (b) (b) (b) (c) (c) (c) (c) (c) (c) (c) (c	1/11 3/7 9/- 13/3 20/- 1/16 2/8 6/3 2/15 4/- <b>Rank</b> 4/- 8/- 8/- 1/- 1/- <b>Rank</b> 1/- 1/- 3/-
1980s: 1-02         UNC in Over         UNC Bigges         UNC Most P         Tar Heels         Date         3-22-57         12-30-58         12-6-76         12-16-78         12-10-78         11-21-95         3-19-98         12-2-07         4-2-05         3-17-07         Tar Heels         Date         V         12-27-07         Tar Heels         V         12-27-07         V         12-28-05         12-28-05         12-28-05         12-21-0-06	rtime: 0-         it Loss:         ioints: 1:         ioints: 1:         Won 7         V <t< td=""><td>1 5 (122) 11 (70) 22 (15) 11 (22) 12 (15) 12 (</td><td>D-81, 2( 086-87) GAN S GAN S MSU 70 75 58 69 77 75 58 86 77 71 67 <b>EVAD</b> 10 <b>W</b> 91 86 70 <b>A</b> 77 <b>A</b> 77 <b>A</b> 74 91 86 70 <b>A</b> 70 <b>A</b> 70 <b>A</b> 70 75 75 75 75 75 75 75 75 75 75</td><td>005-06) <b>Site</b> (kc-FF) (rd) (a) (h) (g-NCAAe) (h-acc/big10) (a-acc/big10) (a-acc/big10) (slu-FF) (ij-NCAAe) <b>A</b> <b>Site</b> (a) (h) (h) (b) <b>Site</b> (a) (h) (a) (b) (b) (b) (c) (c) (c) (c) (c) (c) (c) (c</td><td>1/11 3/7 9/- 13/3 20/- 1/16 2/8 6/3 2/15 4/- <b>Rank</b> 4/- 8/- 8/- 1/- 1/- <b>Rank</b> 1/- 1/- 3/-</td></t<>	1 5 (122) 11 (70) 22 (15) 11 (22) 12 (15) 12 (	D-81, 2( 086-87) GAN S GAN S MSU 70 75 58 69 77 75 58 86 77 71 67 <b>EVAD</b> 10 <b>W</b> 91 86 70 <b>A</b> 77 <b>A</b> 77 <b>A</b> 74 91 86 70 <b>A</b> 70 <b>A</b> 70 <b>A</b> 70 75 75 75 75 75 75 75 75 75 75	005-06) <b>Site</b> (kc-FF) (rd) (a) (h) (g-NCAAe) (h-acc/big10) (a-acc/big10) (a-acc/big10) (slu-FF) (ij-NCAAe) <b>A</b> <b>Site</b> (a) (h) (h) (b) <b>Site</b> (a) (h) (a) (b) (b) (b) (c) (c) (c) (c) (c) (c) (c) (c	1/11 3/7 9/- 13/3 20/- 1/16 2/8 6/3 2/15 4/- <b>Rank</b> 4/- 8/- 8/- 1/- 1/- <b>Rank</b> 1/- 1/- 3/-

			IC STA	TE	
Tar Heels Date	Won 1 W-L	138 Lo NC	ost 75 NCS	Site	Rank
2-22-13	L	18	26	(a)	
3-16-19	L W	29 32	39 12	(a)	_
2-17-20 3-6-20	L	32 21	32	(h) (a)	_
2-19-21	W	62	10	(h)	_
3-2-21 1-13-22	L W	31 30	32 17	(a) (a)	_
2-6-22	W	49	19	(h)	_
2-19-23 2-21-23	W W	39 45	9 26	(a)	
2-21-23	W	43	9	(h) (h)	_
2-23-24	W	41	24	(a)	—
2-10-25 2-19-25	W W	27 27	17 10	(a) (h)	_
2-2-26	W	31	21	(h)	_
2-18-26 1-19-27	L W	8 40	17 20	(a) (h)	_
2-12-27	Ŵ	19	13	(ii) (a)	_
2-1-28	W	31	21	(a)	—
2-17-28 1-22-29	W W	31 41	21 32	(h) (h)	_
2-13-29	W	35	34	(a)	_
1-28-30	W L	27	25	(a)	—
2-11-30 1-27-31	W	26 22	28 18	(h) (h)	_
2-3-31	L	20	23	(a)	—
1-26-32 2-23-32	L L	18 17	19 36	(a) (h)	_
1-18-33	Ŵ	32	23	(h)	_
2-20-33	W	35	28	(a)	—
1-24-34 2-10-34	L W	30 45	34 24	(a) (h)	_
1-30-35	W	33	27	(h)	_
2-19-35 3-1-35	W W	37 30	35 28	(a) (r-SCTm)	_
1-18-36	Ŵ	37	35	(h)	_
2-14-36	W	31	29	(a)	—
3-6-36 1-19-37	W W	31 41	28 35	(r-SCTm) (a)	_
2-1-37	W	34	31	(h)	_
1-25-38 2-22-38	W W	39 41	31 32	(h) (a)	_
1-22-39	L	22	35	(a)	_
2-17-39 1-13-40	W W	40	25 41	(h)	—
2-16-40	W	52 60	36	(h) (a)	_
1-21-41	W	47	26	(a)	_
2-12-41 1-20-42	W W	60 41	30 28	(h) (h)	_
2-12-42	L	30	32	(a)	_
1-20-43 2-9-43	L W	36 45	47 36	(a)	—
1-15-44	W	43 52	24	(h) (h)	_
1-26-44	W	42	27	(a)	—
1-26-45 2-12-45	W W	61 43	46 35	(h) (a)	—
2-22-45	W	55	28	(r-SCTm)	_
1-23-46 2-11-46	W W	71 55	34 44	(h) (a)	_
2-11-40	L (ot)	46	48	(a) (h)	_
3-8-47	L	48	50	(d-SCT)	—
2-3-48 2-21-48	L L	42 45	81 69	(a) (h)	_
3-5-48	L	50	55	(d-SCT)	_
1-22-49 2-19-49	L L	36 39	67 79	(a) (h)	_
3-4-49	Ľ	40	43	(d-SCT)	_
1-21-50	L L	57 44	61 70	(h)	—
2-21-50 1-27-51	L	44 58	70	(a) (a)	_
2-17-51	L	53	68	(h)	_
12-28-51 1-26-52	L L	51 53	58 58	(rd) (h)	
2-23-52	L	52	71	(a)	_
1-24-53 2-21-53	W L	70 66	69 87	(a) (b)	—
3-5-53	L	66 54	87 86	(h) (r-SCTr)	_
1-19-54	L	77	84	(h)	—
2-24-54 3-4-54	L L	48 51	57 52	(a) (r-ACC)	-/18
12-28-54	L	44	47	(rd)	-/2
1-18-55 2-22-55	W L	84 75	80 79	(a) (h)	-/2 -/6
12-31-55	L	60	82	(n) (rd)	4/3
I					

**Case TarHeelBlue.com>** 

#### **ECORDS** R P

1-18-56	6 W	73	69	(h)	9/3	2-9-89	L	88	98	(2)	6/17		
2-21-50		73 73	69 79	(h) (a)	9/3 10/6	2-9-89 1-20-90	W	88 91	98 81	(a) (a)	-/19	Tar Heels	W
1-15-5		83	57	(a)	6/-	2-7-90	L	77	88	(h)	_	Date	W-
2-19-5		86	57	(h)	1/-	2-6-91	L	91	97	(a)	9/-	3-17-73	W
12-28-		39	30	(rd)	4/13	2-7-91	W	92	70	(h)	9/-	12-27-76	W
1-15-58 2-18-58		57 81	58 69	(h) (a)	6/20 11/9	1-22-92 2-22-92	L	88 94	99 99	(a) (h)	10/- 4/-	12-8-84	W
3-7-58	W	64	58	(a) (r-ACC)	13/14	1-7-93	Ŵ	100	99 67	(ii) (a)	4/- 6/-		
1-14-59		72	68	(a)	3/1	2-6-93	Ŵ	104	58	(h)	6/-	Tar Heels	W
2-18-59	W (	74	67	(h)	1/6	1-5-94	W	88	58	(h)	2/-	Date	W-
3-7-59	L	56	80	(r-ACC)	5/10	2-5-94	W	77	64	(a)	2/-	12-2-68	W
1-13-60		62	51	(h)	16/-	1-4-95	L	70	80	(a)	1/-	12-3-68 12-29-76	W
2-17-60 1-18-6		66 97	62 66	(a) (a)	19/- 6/-	2-4-95 1-4-96	W	82 96	63 72	(h) (h)	2/- 16/-	12-29-70	vv
2-15-6 <sup>-</sup>		62	56	(h)	7/-	2-3-96	L	75	78	(a)	8/-		
1-17-62	2 W	66	56	(h)	_	1-15-97	W	59	56	(h)	22/-	Tar Heels	s Wo
2-14-62		57	85	(a)	—	2-12-97	W	45	44	(a)	16/-	Date	W-
1-16-63			65	(h)	—	3-9-97	W	64	54	(g-ACC)	5/-	1-24-48	w
2-12-6: 1-15-64		68 79	63 71	(a) (h)	_	1-21-98 2-21-98	W L	74 72	60 86	(a) (h)	2/- 1/-	12-31-52 3-18-72	L
2-22-64		49	51	(ii) (a)		3-6-98	Ŵ	73	46	(g-ACC)	4/-	3-11-79	Ľ
1-13-6		62	65	(h)	_	1-16-99	W	59	56	(g) (a)	9/-	3-12-87	w
2-17-6		69	68	(a)	—	2-17-99	W	62	53	(h)	14/-	1-3-07	W
1-13-60		83	75	(h)	—	1-8-00	W	83	75	(h)	14/-	12-4-07	W
2-15-6		77	87 78	(a)	 5/-	2-9-00	W	70	62 52	(a)	 5/-		
1-11-6 2-14-6		79 77	78 60	(h) (a)	5/- 2/-	1-28-01 2-28-01	W	60 76	5∠ 63	(a) (h)	5/- 4/-	Tar Heels	W
3-9-67	Ŵ	56	53	(g-ACC)	4/-	1-23-02	Ĺ	59	77	(h)		Date	w-
1-10-68		68	66	(a)	3/-	2-24-02	L	76	98	(a)	—	2-7-21	L
2-12-68		96	84	(h)	3/-	1-26-03	L	78	86	(a)	_	2-11-78	W
3-9-68	W	87 92	50 62	(c-ACC)	5/-	2-25-03	L (ot)	67 68	75 66	(h)	10/	2-14-80 12-22-80	W
1-8-69 2-10-69		83 85	63 62	(h) (a)	2/- 2/-	1-28-04 2-29-04	W	68 71	66 64	(h) (a)	12/- 12/14	12-22-80	W
1-7-70	Ŵ	78	69	(a)	4/10	2-3-05	Ŵ	95	71	(h)	2/-	1-5-83	Ŵ
2-9-70	W	88	86	(h)	7/5	2-22-05	W	81	71	(a)	2/-	12-7-85	W
12-18-1		70	82	(g-BF)	20/-	1-7-06	W	82	69	(h)	25/13	11-20-02	W
2-8-71 3-3-71	W	65 97	63 81	(a)	16/- 12/-	2-22-06 2-3-07	W	95 79	71 83	(a)	21/15 3/-	12-28-06 12-16-07	W
12-18-3		97 99	68	(h) (g-BF)	4/-	2-3-07 2-21-07	L W	83	63 64	(a) (h)	5/- 5/-	12-10-07	vv
2-7-72	W	101	78	(g 2. ) (h)	4/-	3-11-07	W	89	80	(tam-ACC)	8/-		
2-29-72	2 L	84	85	(a)	5/-	1-12-08	W	93	62	(h)	1/-	Tar Heels	; Wo
12-16-3		61	68	(g-BF)	11/6	2-20-08	W	84	70	(a)	3/-	Date	-w
2-5-73 2-27-73	L 3 L	73 78	76 82	(a) (h)	8/2 6/2		LIN		Stata S	eries Notes		1-16-37 1-22-38	W L
1-4-74	, L L	77	78	(g-BF)	4/2	UNC at Sr				Jeries Notes		1-6-41	Ľ
1-22-74		80	83	(h)	5/3	UNC at Re				9-29		1-3-42	Ĺ
2-26-74		72	83	(a)	6/1	UNC at RE			}			12-29-45	W
1-4-75	L	67	82	(g-BF)	8/1	UNC at ho						12-29-71	W
1-18-7 2-25-7		85 76	88 74	(a) (h)	14/4 13/7	UNC on th UNC at ne			-0			2-6-81	W
3-8-75	Ŵ	70	66	(g-ACC)	12/8	Dean Smi				0		12-22-02	**
1-18-76	6 L	67	68	(h)	7/13	Bill Guthr							
2-24-70		91	79	(a)	3/15	Matt Dohe						Tar Heels	
11-26-1 1-19-71		78 73	66 75	(g-BF)	3/15 4/-	Roy Willia UNC By D			ate: 10	)-1			-W-
2-23-7		13	15	(a)								Date	14/
3-4-77		90	73						<b>s</b> · 18-4	1		12-5-92	W
0177	W	90 70	73 56	(h)	9/- 6/-	<b>1910s:</b> 0-2 <b>1920s:</b> 17-	2	1960	<b>)s:</b> 18-4 ) <b>s:</b> 17-1			12-5-92 11-26-94	W W L
12-3-7	'W	70 87	56 82	(h) (g-ACC) (g-BF)	9/- 6/- 2/-	<b>1910s:</b> 0-2 <b>1920s:</b> 17 <b>1930s:</b> 16	2 -3 -6	1960 1970 1980	<b>s:</b> 17-	13 3		12-5-92 11-26-94	W
12-3-7 1-18-78	7 W 3 W	70 87 69	56 82 64	(h) (g-ACC) (g-BF) (h)	9/- 6/- 2/- 5/-	<b>1910s:</b> 0-2 <b>1920s:</b> 17- <b>1930s:</b> 16- <b>1940s:</b> 13-	2 -3 -6 -10	1960 1970 1980 1990	)s: 17- )s: 20-8 )s: 15-7	13 3 7		12-5-92 11-26-94 12-30-95	W L
12-3-77 1-18-78 2-23-78	7 W 8 W 8 L	70 87 69 67	56 82 64 72	(h) (g-ACC) (g-BF) (h) (a)	9/- 6/- 2/- 5/- 8/-	<b>1910s:</b> 0-2 <b>1920s:</b> 17- <b>1930s:</b> 16- <b>1940s:</b> 13- <b>1950s:</b> 10-	2 -3 -6 -10 -18	1960 1970 1980 1990 2000	<b>s:</b> 17-	13 3 7		12-5-92 11-26-94 12-30-95 3-20-04	W L L
12-3-7 1-18-78	7 W 8 W 8 L 9 W	70 87 69	56 82 64	(h) (g-ACC) (g-BF) (h)	9/- 6/- 2/- 5/-	<b>1910s:</b> 0-2 <b>1920s:</b> 17- <b>1930s:</b> 16- <b>1940s:</b> 13-	2 -3 -6 -10 -18 vertime:	1960 1970 1980 1990 2000 2-4	)s: 17- )s: 20-8 )s: 15-1 )s: 14-8	13 3 7 5		12-5-92 11-26-94 12-30-95	W L L
12-3-7 1-18-7 2-23-7 1-17-7 2-22-7 11-30-7	7 W 8 W 8 L 9 W 9 W 79 W	70 87 69 67 70 71 97	56 82 64 72 69 56 84	(h) (g-ACC) (g-BF) (h) (a) (a)	9/- 6/- 2/- 5/- 8/- 2/14 4/- 6/-	1910s: 0-2 1920s: 17- 1930s: 16- 1940s: 13- 1950s: 10- UNC in Ov UNC Bigg UNC Bigg	2 -3 -6 -10 -18 vertime: jest Win jest Loss	1960 1970 1980 1980 2000 2-4 : 52 (6 s: 40 (	)s: 17- )s: 20-8 )s: 15-7 )s: 14-8 2-10, 1 39-79,	13 3 7 5 920-21) 1948-49)		12-5-92 11-26-94 12-30-95 3-20-04 Tar Heels	W L L W W-
12-3-7 1-18-7 2-23-7 1-17-7 2-22-7 11-30-7 1-16-8	7 W 8 W 8 L 9 W 9 W 79 W	70 87 69 67 70 71 97 67	56 82 64 72 69 56 84 64	(h) (g-ACC) (g-BF) (h) (a) (a) (h) (g-BF) (h)	9/- 6/- 2/- 5/- 8/- 2/14 4/- 6/- 9/16	1910s: 0-2 1920s: 17- 1930s: 16- 1940s: 13- 1950s: 10- UNC in Ov UNC Bigg	2 -3 -6 -10 -18 vertime: jest Win jest Loss	1960 1970 1980 1980 2000 2-4 : 52 (6 s: 40 (	)s: 17- )s: 20-8 )s: 15-7 )s: 14-8 2-10, 1 39-79,	13 3 7 5 920-21) 1948-49)		12-5-92 11-26-94 12-30-95 3-20-04 Tar Heels Date	W L L
12-3-7 1-18-7 2-23-7 1-17-7 2-22-7 11-30- 1-16-8 2-20-8	7 W 8 W 9 L 9 W 9 W 79 W 0 W 0 L	70 87 69 67 70 71 97 67 50	56 82 64 72 69 56 84 64 63	(h) (g-ACC) (g-BF) (h) (a) (a) (h) (g-BF) (h) (a)	9/- 6/- 2/- 5/- 8/- 2/14 4/- 9/16 8/-	1910s: 0-2 1920s: 17- 1930s: 16- 1940s: 13- 1950s: 10- UNC in Ov UNC Bigg UNC Bigg	2 -3 -6 -10 -18 vertime: jest Win jest Loss	1960 1970 1980 2900 2-4 : 52 (6 s: 40 ( : 104 (	9s: 17- 9s: 20-8 9s: 15- 9s: 14-8 2-10, 1 39-79, 1992-9	13 3 7 5 920-21) 1948-49) 3)		12-5-92 11-26-94 12-30-95 3-20-04 <b>Tar Heels</b> <b>Date</b> 12-30-07	W L L W W
12-3-7 1-18-7 2-23-7 1-17-7 2-22-7 11-30-1 1-16-8 2-20-8 1-14-8	7 W 3 W 3 L 9 W 9 W 9 W 9 W 9 W 9 U 1 W	70 87 69 67 70 71 97 67 50 73	56 82 64 72 69 56 84 64 63 70	(h) (g-ACC) (g-BF) (h) (a) (a) (h) (g-BF) (h) (a) (a) (h)	9/- 6/- 2/- 8/- 2/14 4/- 6/- 9/16 8/- 17/-	1910s: 0-2 1920s: 17- 1930s: 16- 1940s: 13- 1950s: 10- UNC in Ov UNC Bigg UNC Bigg UNC Most	2 -3 -10 -18 vertime: lest Win lest Loss t Points:	1960 1970 1980 1990 2000 2-4 : 52 (6 s: 40 ( : 104 ( NO	)s: 17- )s: 20-8 )s: 15-7 )s: 14-8 2-10, 1 39-79, 1992-9 TRE I	13 3 7 5 920-21) 1948-49) 3)		12-5-92 11-26-94 12-30-95 3-20-04 Tar Heels Date 12-30-07 Tar Heels	W L L W W
12-3-7 1-18-7 2-23-7 1-17-7 2-22-7 11-30- 1-16-8 2-20-8	7 W 3 W 3 L 9 W 9 W 9 W 9 W 9 W 9 U 1 W	70 87 69 67 70 71 97 67 50	56 82 64 72 69 56 84 64 63	(h) (g-ACC) (g-BF) (h) (a) (a) (h) (g-BF) (h) (a)	9/- 6/- 2/- 5/- 8/- 2/14 4/- 9/16 8/-	1910s: 0-2 1920s: 17- 1930s: 16- 1940s: 13- 1950s: 10- UNC in Ov UNC Bigg UNC Bigg	2 -3 -6 -10 -18 vertime: lest Win lest Loss t Points:	1960 1970 1980 1990 2000 2-4 : 52 (6 s: 40 ( : 104 ( NO	)s: 17- )s: 20-8 )s: 15-7 )s: 14-8 2-10, 1 39-79, 1992-9 TRE I	13 3 7 5 920-21) 1948-49) 3) DAME	Rank	12-5-92 11-26-94 12-30-95 3-20-04 <b>Tar Heels</b> <b>Date</b> 12-30-07	W L L W W
12-3-7 1-18-7 2-23-7 1-17-7 2-22-7 11-30- 1-16-8 2-20-8 1-14-8 1-31-8 3-5-81 1-13-82	7 W 8 W 8 L 9 W 9 W 9 W 9 W 9 W 9 L 1 W 1 W 2 W	70 87 69 67 70 71 97 67 50 73 57 69 61	56 82 64 72 69 56 84 63 70 54 54 41	(h) (g-ACC) (g-BF) (h) (a) (a) (h) (g-BF) (h) (a) (h) (a) (cc-ACC) (a)	9/- 6/- 2/- 5/- 8/- 2/14 4/- 9/16 8/- 17/- 12/- 12/- 1/12	1910s: 0-2 1920s: 17 1930s: 16 1940s: 13 1950s: 10 UNC in Ov UNC Bigg UNC Bigg UNC Most	2 -3 -6 -10 -18 vertime: jest Win jest Loss t Points: Won 1 W–L L	1960 1970 1980 2000 2-4 : 52 (6 s: 40 ( : 104 ( <b>NO</b> 5 Los NC 70	s: 17- s: 20-8 s: 15- s: 14-8 2-10, 1 39-79, 1992-9 <u>TRE I</u> st 4 UND 89	13 3 7 5 920-21) 1948-49) 3) DAME Site (cs)	11/-	12-5-92 11-26-94 12-30-95 3-20-04 Tar Heels Date 12-30-07 Tar Heels Date 2-24-11 3-1-11	W L L W W W W W K L L
12-3-7 1-18-7 2-23-7 1-17-7 2-22-7 11-30-7 1-16-80 2-20-8 1-14-8 1-31-8 3-5-81 1-13-8 1-30-8 1-30-8	7 W 8 W 9 W 9 W 9 W 9 W 9 W 9 U 1 W 1 W 2 W 2 W	70 87 69 67 70 71 97 67 50 73 57 69 61 58	56 82 64 72 69 56 84 63 70 54 54 41 44	(h) (g-ACC) (g-BF) (h) (a) (a) (h) (g-BF) (h) (a) (h) (a) (cc-ACC) (a) (h)	9/- 6/- 2/- 8/- 2/14 4/- 9/16 8/- 17/- 12/- 12/- 12/- 1/12 2/17	1910s: 0-2 1920s: 17 1930s: 16 1940s: 13 1950s: 10 UNC in Ov UNC Bigg UNC Bigg UNC Most Tar Heels Date 2-15-58 12-19-58	2 -3 -6 -10 -18 vertime: vertime: vertime: test Loss t Points: Won 1 W–L L W	1960 1970 1980 2000 2-4 : 52 (6 s: 40 ( : 104 ( <b>NO</b> 5 Los NC 70 81	s: 17 s: 20-8 s: 15 s: 14-8 2-10, 1 39-79, 1992-9 <b>TRE I</b> st 4 UND 89 77	13 3 7 5 920-21) 1948-49) 3) DAME Site (cs) (bg)	11/- 10/-	12-5-92 11-26-94 12-30-95 3-20-04 Tar Heels Date 12-30-07 Tar Heels Date 2-24-11 3-1-11 2-10-13	W L L W W W W S W C L L L L
12-3-7 1-18-7 2-23-7 1-17-7 2-22-7 11-30- 1-16-8 2-20-8 1-14-8 1-31-8 3-5-81 1-33-8 1-30-8 3-6-82	7 W 8 W 9 W 9 W 9 W 9 W 9 W 1 W 1 W 2 W 2 W 2 W 2 W	70 87 69 67 70 71 97 67 50 73 57 69 61 58 58	56 82 64 72 69 56 84 63 70 54 54 41 44 46	(h) (g-ACC) (g-BF) (h) (a) (a) (h) (g-BF) (h) (a) (cc-ACC) (a) (h) (g-ACC)	9/- 6/- 2/- 5/- 8/- 2/14 4/- 6/- 9/16 8/- 17/- 12/- 12/- 12/- 12/- 12/- 12/17 1/-	1910s: 0-2 1920s: 17 1930s: 16 1940s: 13 1950s: 10 UNC in Ov UNC Bigg UNC Bigg UNC Bigg UNC Most Tar Heels Date 2-15-58 12-19-58 1-3-59	2 -3 -6 -10 -18 vertime: eest Win: eest Loss t Points: Won 1 W-L L W W	1960 1970 1980 2000 2-4 : 52 (6 s: 40 ( : 104 ( <b>NO</b> 5 Los NC 70 81 69	s: 17- s: 20-8 s: 15- s: 14-8 2-10, 1 39-79, 1992-9 <b>TRE I</b> st 4 UND 89 77 54	13 3 7 5 920-21) 1948-49) 3) DAME Site (cs) (bg) (c)	11/-	12-5-92 11-26-94 12-30-95 3-20-04 <b>Tar Heels</b> <b>Date</b> 12-30-07 <b>Tar Heels</b> <b>Date</b> 2-24-11 3-1-11 2-10-13 2-9-14	W L L W W W W L L L L L
12-3-7 1-18-7 2-23-7 1-17-7 2-22-7 11-30- 1-16-8 2-20-8 1-16-8 1-14-8 1-31-8 3-5-81 1-13-8 3-6-82 1-19-8 3-6-82 1-19-8	W       3     W       3     L       4     W       5     W       6     W       7     W       6     W       7     W       7     W       7     W       8     W	70 87 69 67 70 71 97 67 50 73 57 69 61 58 58 99	56 82 64 72 69 56 84 63 70 54 54 41 44 46 81	(h) (g-ACC) (g-BF) (h) (a) (a) (h) (g-BF) (h) (a) (cc-ACC) (a) (h) (g-ACC) (h)	9/- 6/- 2/- 5/- 8/- 2/14 4/- 6/- 9/16 8/- 17/- 12/- 12/- 12/- 1/12 2/17 1/- 3/-	1910s: 0-2 1920s: 17 1930s: 16 1940s: 13 1950s: 10 UNC in OV UNC Bigg UNC Most Tar Heels Date 2-15-58 12-19-58 1-3-59 1-2-60	2 -3 -6 -10 -18 vertime: leest Win leest Loss t Points: Won 1 W-L L W W W	1960 1970 1980 2000 2-4 : 52 (6 s: 40 ( : 104 ( <b>NO</b> 5 Los NC 70 81 69 75	s: 17- s: 20-8 s: 15- s: 14-8 2-10, 1 39-79, 1992-9 <b>TRE I</b> st 4 UND 89 77 54 65	13 37 55 920-21) 1948-49) 3) DAME Site (cs) (bg) (c) (c) (c)	11/- 10/- 3/-	12-5-92 11-26-94 12-30-95 3-20-04 <b>Tar Heels</b> <b>Date</b> 12-30-07 <b>Tar Heels</b> <b>Date</b> 2-24-11 3-1-11 2-10-13 2-9-14 3-4-14	W L L W W- W L L L L L
12-3-7 1-18-7 2-23-7 1-17-7 2-22-7 11-30- 1-16-8 2-20-8 1-14-8 1-31-8 3-5-81 1-3-8 3-5-82 3-6-82	7 W 8 W 9 W 9 W 9 W 9 W 9 W 9 W 9 W 2 W 2 W 2 W 8 W 8 L	70 87 69 67 70 71 97 67 50 73 57 69 61 58 58	56 82 64 72 69 56 84 63 70 54 54 41 44 46	(h) (g-ACC) (g-BF) (h) (a) (a) (h) (g-BF) (h) (a) (cc-ACC) (a) (h) (g-ACC)	9/- 6/- 2/- 5/- 8/- 2/14 4/- 6/- 9/16 8/- 17/- 12/- 12/- 12/- 12/- 12/- 12/17 1/-	1910s: 0-2 1920s: 17 1930s: 16 1940s: 13 1950s: 10 UNC in Ov UNC Bigg UNC Bigg UNC Bigg UNC Most Tar Heels Date 2-15-58 12-19-58 1-3-59	2 -3 -6 -10 -18 vertime: eest Win: eest Loss t Points: Won 1 W-L L W W	1960 1970 1980 2000 2-4 : 52 (6 s: 40 ( : 104 ( <b>NO</b> 5 Los NC 70 81 69	s: 17- s: 20-8 s: 15- s: 14-8 2-10, 1 39-79, 1992-9 <b>TRE I</b> st 4 UND 89 77 54	13 3 7 5 920-21) 1948-49) 3) DAME Site (cs) (bg) (c)	11/- 10/-	12-5-92 11-26-94 12-30-95 3-20-04 <b>Tar Heels</b> <b>Date</b> 12-30-07 <b>Tar Heels</b> <b>Date</b> 2-24-11 3-1-11 2-10-13 2-9-14	W L L W W W W L L L L L
12-3-7 1-18-7 2-23-7 1-17-7 2-22-7 11-30- 1-16-8 1-16-8 1-14-8 1-31-8 3-5-81 1-13-8; 1-30-8; 3-6-82 1-19-8; 3-12-8; 3-12-8; 1-7-84	7 W 8 W 8 L 9 W 9 W 9 W 9 W 9 W 1 W 1 W 1 W 2 W 2 W 2 W 3 L 4 (ot) W	70 87 69 67 70 71 97 67 50 73 57 69 61 58 58 99 63 84 81	56 82 64 72 69 56 84 63 70 54 41 44 46 81 70 91 60	(h) (g-ACC) (g-BF) (h) (a) (a) (h) (g-BF) (h) (a) (cc-ACC) (a) (h) (g-ACC) (h) (a) (om-ACC) (a)	9/- 6/- 2/- 8/- 2/14 4/- 9/16 8/- 17/- 12/- 1/12 2/17 1/- 2/17 1/- 3/- 5/- 1/12	1910s: 0-2 1920s: 17 1930s: 16 1940s: 13 1950s: 10 UNC in Ov UNC Bigg UNC Bigg UNC Most Tar Heels Date 2-15-58 12-19-58 1-3-59 1-2-60 1-7-61 1-6-62 1-5-63	2 -3 -10 -18 vertime: lest Win: lest Los: t Points: Won 1 W-L L W W W W W W W W	1960 1970 1980 2-4 : 52 (6 s: 40 ( : 104 ( <b>NO</b> 5 Los 70 81 69 75 73 99 76	s: 17 s: 20-8 s: 15 s: 14-8 2-10, 1 39-79, 1992-9 <b>TRE I</b> st 4 UND 89 77 54 65 71 80 68	13 37 55 920-21) 1948-49) 3) DAME Site (Cs) (bg) (C) (C) (C) (C) (C) (C) (C) (C	11/- 10/- <u>3/-</u> 6/-	12-5-92 11-26-94 12-30-95 3-20-04 <b>Tar Heels</b> <b>Date</b> 12-30-07 <b>Tar Heels</b> <b>Date</b> 2-24-11 3-1-11 2-10-13 2-9-14 3-4-14 2-8-15 2-18-15 2-7-16	W L L W W- W 3 W L L L L L L L
12-3-7 1-18-7 2-23-7 1-17-7 2-22-7 11-30- 1-16-8 2-20-8 1-14-8 1-31-8 3-581 1-31-8 3-581 1-30-8 3-6-82 1-19-8 3-6-82 1-19-8 3-12-8 3-7-84 2-18-8	7 W 8 W 9 W 9 W 9 W 9 W 9 W 9 W 1 W 1 W 2 W 2 W 2 W 2 W 3 L 3 L 4 (ot) W	70 87 69 67 70 71 97 67 50 73 57 69 61 58 58 99 63 84 81 95	56 82 64 72 69 56 84 63 70 54 41 44 60 71	(h) (g-ACC) (g-BF) (h) (a) (a) (h) (g-BF) (h) (a) (cc-ACC) (a) (h) (g-ACC) (h) (a) (om-ACC) (a) (h)	9/- 6/- 2/- 5/- 8/- 2/14 4/- 6/- 9/16 8/- 17/- 12/- 12/- 1/12 2/17 1/- 3/- 3/- 3/- 1/12 1/-	1910s: 0-2 1920s: 17 1930s: 16 1940s: 13 1950s: 10- UNC in Ov UNC Bigg UNC Most Tar Heels Date 2-15-58 12-19-58 1-3-59 1-2-60 1-7-61 1-6-62 1-5-63 1-4-64	2 -3 -6 -10 -18 wertime: lest Win t Points: Won 1 W–L L W W W W W W W W W W	1960 1970 1980 1990 2000 22-4 52 (6 ( 104 ( <b>NO</b> 5 Los NC 70 81 69 75 73 99 76 78	s: 17 s: 20-8 s: 15 s: 14-8 2-10, 1 39-79, 1992-9 <b>TRE I</b> st 4 UND 89 77 54 65 71 80 68 68	13 37 5 920-21) 1948-49) 3) <b>DAME</b> <b>Site</b> (cs) (bg) (c) (c) (c) (c) (c) (c) (c) (c	11/- 10/- 3/- 6/- 	12-5-92 11-26-94 12-30-95 3-20-04 <b>Tar Heels</b> <b>Date</b> 12-30-07 <b>Tar Heels</b> <b>Date</b> 2-24-11 3-1-11 2-10-13 2-9-14 3-4-14 2-8-15 2-7-16 2-24-17	W L L W W W L L L L L W
$\begin{array}{c} 12\text{-}3\text{-}7^{\prime}\\ 1\text{-}18\text{-}7^{\prime}\\ 2\text{-}22\text{-}7^{\prime}\\ 1\text{-}17\text{-}7^{\prime}\\ 2\text{-}22\text{-}7^{\prime}\\ 11\text{-}30\text{-}^{\prime}\\ 1\text{-}16\text{-}8^{\prime}\\ 2\text{-}20\text{-}8^{\prime}\\ 1\text{-}14\text{-}8^{\prime}\\ 3\text{-}5\text{-}81\\ 1\text{-}13\text{-}8^{\prime}\\ 3\text{-}5\text{-}81\\ 1\text{-}13\text{-}8^{\prime}\\ 3\text{-}5\text{-}81\\ 1\text{-}13\text{-}8^{\prime}\\ 3\text{-}6\text{-}82\\ 1\text{-}19\text{-}8^{\prime}\\ 3\text{-}12\text{-}8^{\prime}\\ 3\text{-}12\text{-}8^{\prime}\\ 3\text{-}12\text{-}8^{\prime}\\ 2\text{-}18\text{-}8\\ 1\text{-}16\text{-}8^{\prime}\\ 1\text{-}16\text{-}16^{\prime}\\ 1\text{-}160\text{-}16^{\prime}\\ 1\text{-}160\text{-}16$	7 W 8 W 9 W 9 W 9 W 0 L W 2 W 2 W 2 W 2 W 3 L 4 W 5 W	70 87 69 67 70 71 97 67 50 73 57 69 61 58 58 99 63 84 81 95 86	56 82 64 72 69 56 84 63 70 54 41 44 63 70 54 41 44 61 70 91 60 71 76	(h) (g-ACC) (g-BF) (h) (a) (a) (a) (h) (g-BF) (h) (a) (cc-ACC) (a) (h) (g-ACC) (h) (a) (om-ACC) (a) (h) (h) (h)	9/- 6/- 2/- 5/- 8/- 2/14 4/- 6/- 9/16 8/- 17/- 12/- 12/- 1/12 2/17 1/- 3/- 3/- 3/- 5/- 1/12 1/- 6/-	1910s: 0-2 1920s: 17 1930s: 16 1940s: 13 1950s: 10- UNC in Ov UNC Bigg UNC Most Tar Heels Date 2-15-58 12-19-58 1-2-60 1-7-61 1-6-62 1-5-63 1-4-64 2-19-72	2 -3 -6 -10 -18 vertime: lest Win lest Lose t Points: Won 1 W-L L W W W W W W W W W W W W	1960 1970 1988 2000 2000 2000 2000 2000 2000 2000 2	s: 17 s: 20-4 s: 15 s: 15 s: 14-4 2-10, 1 39-79, 1992-9 <b>TRE I</b> 992-9 <b>TRE I</b> 992-9 <b>TRE I</b> 89 77 54 65 71 80 68 68 68 68 74	13 37 55 920-21) 1948-49) 3) <b>DAME</b> <b>Site</b> (cs) (bg) (c) (c) (c) (c) (c) (c) (c) (c	11/- 10/- 3/-  6/-   3/-	12-5-92 11-26-94 12-30-95 3-20-04 <b>Tar Heels</b> <b>Date</b> 12-30-07 <b>Tar Heels</b> <b>Date</b> 2-24-11 3-1-11 2-10-13 2-9-14 3-4-14 2-8-15 2-7-16 2-24-17 2-19-18	W L L W W U L L L L L L L L L L L
12-3-7 1-18-7 2-23-7 1-17-7 2-22-7 11-30-8 2-20-8 1-14-8 1-31-8 3-5-81 1-30-8 3-5-81 1-30-8 3-6-82 1-19-8 3-12-8 3-12-8 1-7-84 2-18-8 2-18-8 2-18-8 2-18-8 3-2-18-18-18-18 3-2-18-18-18-18-18-18-18-18-18-18-18-18-18-	7 W 8 W 9 W 9 W 9 W 9 W 9 W 9 W 1 W 2 W 2 W 2 W 2 W 2 W 2 W 3 L 3 L 4 (ot) 5 W 5 L	70 87 69 67 70 71 97 67 50 73 57 69 61 58 58 99 63 84 81 95 86 76	56 82 64 72 69 56 84 63 70 54 41 44 46 81 70 91 60 71 76 85	(h) (g-ACC) (g-BF) (h) (a) (a) (a) (h) (g-BF) (h) (a) (cc-ACC) (a) (h) (g-ACC) (h) (g-ACC) (h) (a) (om-ACC) (a) (h) (b) (ca) (ca) (ca) (ca) (ca) (ca) (ca) (ca	9/- 6/- 2/- 8/- 2/14 4/- 9/16 8/- 17/- 12/- 1/12 2/17 1/- 1/12 2/17 1/- 3/- 3/- 3/- 3/- 1/12 1/- 6/- 13/-	1910s: 0-2 1920s: 17 1930s: 16 1940s: 13 1950s: 10 UNC Bigg UNC Bigg UNC Most Tar Heels Date 2-15-58 12-19-58 1-3-59 1-2-60 1-7-61 1-6-62 1-5-63 1-4-64 2-19-72 3-24-73	2 -3 -3 -6 -10 -18 vertime: lest Loss t Points: Won 1 W-L W W W W W W W W W W W W W W W W W W	1960 1970 1986 1990 2000 2-4 : 52 (6 : 40 ( 104 ( <b>NO</b> 5 Lo: <b>NC</b> 70 81 69 75 73 99 76 78 99 71	s: 17 s: 20 s: 15 s: 14 2-10, 1 39-79, 1992-9 <b>TRE I</b> st 4 <b>UND</b> 89 77 54 65 71 80 68 68 74 78	13 37 55 920-21) 1948-49) 3) DAME Site (cs) (bg) (c) (c) (c) (c) (c) (c) (c) (c	11/- 10/- 3/- 6/-  3/- 11/-	12-5-92 11-26-94 12-30-95 3-20-04 <b>Tar Heels</b> <b>Date</b> 12-30-07 <b>Tar Heels</b> <b>Date</b> 2-24-11 3-1-11 2-10-13 2-9-14 3-4-14 2-8-15 2-7-16 2-24-17 2-79-18 2-15-19	W L L W W V U L L L L L L L L L L
12-3-7 1-18-7 2-23-7 1-17-7 2-22-7 11-30- 1-16-8 2-20-8 1-14-8 3-5-81 1-13-8 3-5-81 1-13-8 3-5-81 1-3-8 3-5-81 1-3-8 3-5-81 1-19-8 3-12-8 3-12-8 1-7-84 2-18-8 1-16-88 1-16-88	7 W 8 W 9 W 9 W 9 W 0 L W 2 W 2 W 2 W 2 W 3 L 4 W 5 W	70 87 69 67 70 71 97 67 50 73 57 69 61 58 58 99 63 84 81 95 86	56 82 64 72 69 56 84 63 70 54 41 44 63 70 54 41 44 61 70 91 60 71 76	(h) (g-ACC) (g-BF) (h) (a) (a) (a) (h) (g-BF) (h) (a) (cc-ACC) (a) (h) (g-ACC) (h) (a) (om-ACC) (a) (h) (h) (h)	9/- 6/- 2/- 5/- 8/- 2/14 4/- 6/- 9/16 8/- 17/- 12/- 12/- 1/12 2/17 1/- 3/- 3/- 3/- 5/- 1/12 1/- 6/-	1910s: 0-2 1920s: 17 1930s: 16 1940s: 13 1950s: 10- UNC in Ov UNC Bigg UNC Most Tar Heels Date 2-15-58 12-19-58 1-2-60 1-7-61 1-6-62 1-5-63 1-4-64 2-19-72	2 -3 -6 -10 -18 vertime: lest Win lest Lose t Points: Won 1 W-L L W W W W W W W W W W W W	1960 1970 1988 2000 2000 2000 2000 2000 2000 2000 2	s: 17 s: 20-4 s: 15 s: 15 s: 14-4 2-10, 1 39-79, 1992-9 <b>TRE I</b> 992-9 <b>TRE I</b> 992-9 <b>TRE I</b> 89 77 54 65 71 80 68 68 68 68 74	13 37 55 920-21) 1948-49) 3) <b>DAME</b> <b>Site</b> (cs) (bg) (c) (c) (c) (c) (c) (c) (c) (c	11/- 10/- 3/-  6/-   3/-	12-5-92 11-26-94 12-30-95 3-20-04 <b>Tar Heels</b> <b>Date</b> 12-30-07 <b>Tar Heels</b> <b>Date</b> 2-24-11 3-1-11 2-10-13 2-9-14 3-4-14 2-8-15 2-7-16 2-24-17 2-19-18	W L L W W U L L L L L L L L L L L
12-3-7 1-18-7 2-23-7 1-17-7 2-22-7 11-30- 1-16-8 2-20-8 1-14-8 3-5-81 1-13-8 3-5-81 1-13-8 3-6-82 1-19-8 3-12-8 3-12-8 1-17-84 2-18-8 1-16-88 2-16-88 3-9-85 1-4-86 2-23-80	7 W 8 W 9 W 9 W 9 W 9 W 9 W 9 W 1 W 2 W 2 W 2 W 2 W 2 W 3 L 4 W 5 U 5 L W 5 L	70 87 69 67 70 71 97 67 57 69 61 58 99 63 84 81 95 86 65 70 00 55	56 82 64 72 69 56 84 63 70 54 44 44 46 81 70 91 76 85 179 76	<ul> <li>(h)</li> <li>(g-ACC)</li> <li>(g-BF)</li> <li>(h)</li> <li>(a)</li> <li>(a)</li> <li>(a)</li> <li>(b)</li> <li>(a)</li> <li>(cc-ACC)</li> <li>(a)</li> <li>(cc-ACC)</li> <li>(a)</li> <li>(cc-ACC)</li> <li>(a)</li> <li>(com-ACC)</li> <li>(a)</li> <li>(b)</li> <li>(a)</li> <li>(com-ACC)</li> <li>(a)</li> <li>(b)</li> <li>(a)</li> <li>(com-ACC)</li> <li>(b)</li> <li>(ca)</li> <li>(com-ACC)</li> <li>(ca)</li> <li>(</li></ul>	9/- 6/- 2/- 5/- 8/- 2/14 4/- 6/- 9/16 8/- 17/- 12/- 12/- 12/- 1/12 2/17 1/- 3/- 3/- 3/- 3/- 3/- 5/- 1/12 1/- 1/- 1/- 1/- 1/- 1/- 1/- 5/- 1/- 2/15 5/- 1/- 5/- 1/- 5/- 1/- 1/- 5/- 1/- 1/- 5/- 5/- 1/- 5/- 5/- 5/- 5/- 5/- 5/- 5/- 5/- 5/- 5	1910s: 0-2 1920s: 17 1930s: 16 1940s: 13 1950s: 10- UNC in Ov UNC Bigg UNC Most Tar Heels Date 2-15-58 12-19-58 1-2-60 1-7-61 1-6-62 1-5-63 1-4-64 2-19-72 3-24-73 3-17-77 3-16-85 1-26-86	2 -3 -3 -6 -10 -18 vertime: lest Loss t Points: Won 1 W-L U W W W W W W W W W W W W W W W W W W	1960 1970 1980 2000 2-4 52 (6 5 Lo: 5 Lo: 70 81 69 75 73 99 76 78 99 76 78 99 71 79 60 73	In the second se	13 37 55 920-21) 1948-49) 3) <b>DAME</b> <b>Site</b> (cs) (bg) (c) (c) (c) (c) (c) (c) (c) (c	11/- 10/- 3/-   3/- 11/- 5/10 7/- 1/16	12-5-92 11-26-94 12-30-95 3-20-04 <b>Tar Heels</b> <b>Date</b> 12-30-07 <b>Tar Heels</b> <b>Date</b> 2-24-11 3-1-11 2-0-13 2-9-14 3-4-14 2-8-15 2-7-16 2-24-17 2-19-18 2-27-19 2-8-20 2-27-20	W L L W W W V V L L L L L L L L L L L L
12-3-7 1-18-7 2-23-7 1-17-7 2-22-7 11-30-7 1-16-8 2-20-8 1-14-8 1-31-8 3-5-81 1-30-8 3-6-82 1-19-8 3-6-82 1-19-8 3-12-8 1-18-8 3-9-85 1-4-86 2-23-8 1-18-8 1-18-8 1-18-8 1-18-8 1-18-8 1-18-8 1-18-8 1-18-8 1-18-8 1-18-7 1-18-	W         W           3         L           4         W           9         L           9         L           9         W           9         L           9         W           9         L           9         W           9         W           9         L           9         W           9         L           9         W	70 87 69 67 70 71 97 75 50 73 57 69 96 61 58 58 86 84 84 81 95 56 63 88 65 96 59 65	56 82 64 72 69 56 84 63 70 54 41 44 46 81 70 91 60 71 76 85 51 77 67 8	(h) (g-ACC) (g-BF) (h) (a) (a) (a) (h) (g-BF) (h) (a) (cc-ACC) (a) (h) (g-ACC) (h) (a) (cm-ACC) (a) (h) (h) (a) (cm-ACC) (a) (h) (b) (a) (cm-ACC) (a) (b) (cm-ACC) (cm) (cm) (cm) (cm) (cm) (cm) (cm) (cm	9/- 6/- 2/- 5/- 8/- 2/14 4/- 9/16 8/- 17/- 12/- 1/12 2/17 1/- 1/12 2/17 1/- 3/- 3/- 3/- 1/12 1/- 1/- 13/- 6/18 1/- 1/20 3/-	1910s: 0-2 1920s: 17 1930s: 16 1940s: 13 1950s: 10 UNC Bigg UNC Bigg UNC Most Tar Heels Date 2-15-58 12-19-58 1-2-60 1-7-61 1-6-62 1-5-63 1-4-64 2-19-72 3-24-73 3-17-77 3-16-85 1-26-86 2-1-87	2 -3 -3 -6 -10 -18 vertime: lest Loss t Points: Won 1 W-L L W W W W W W W W W W W W W W W W W	1960 1970 1980 2-4 52 (6 5 ± 40 ( 104 ( <b>NO</b> 5 <b>Los</b> <b>NC</b> 70 81 69 75 73 99 76 76 73 99 76 78 99 71 79 60 73 58	In the second se	13 37 55 920-21) 1948-49) 3) DAME Site (cs) (bg) (c) (c) (c) (c) (c) (c) (c) (c	11/- 10/- 3/- 6/-  3/- 11/- 5/10 7/- 1/16 1/-	12-5-92 11-26-94 12-30-95 3-20-04 <b>Tar Heels</b> <b>Date</b> 12-30-07 <b>Tar Heels</b> <b>Date</b> 2-24-11 3-1-11 2-10-13 2-9-14 3-4-14 2-8-15 2-78-15 2-78-15 2-78-15 2-78-15 2-78-15 2-78-10 2-27-19 2-27-20 2-1-21	W L L W W V V L L L L L L L L V V V V V V
12-3-7 1-18-7 2-23-7 1-17-7 2-22-7 11-30-7 1-16-80 2-20-8 1-14-8 1-31-8 3-5-81 1-30-8 3-5-81 1-30-8 3-6-82 1-19-8 3-12-8 3-12-8 3-12-8 1-7-84 2-18-8 3-9-85 1-4-86 2-23-80 1-18-8 2-23-80 1-18-8 2-5-87	7 W 8 W 9 W 9 W 9 W 9 W 9 W 9 W 9 W 1 W 1 W 2 W 2 W 2 W 2 W 2 W 4 W 5 L 5 L 7 W W W	70 87 69 67 70 71 97 67 70 73 55 50 73 57 69 61 58 58 86 63 84 81 95 88 66 57 90 65 59 69 69 69	56         82           64         72           69         56           84         63           70         54           54         54           44         46           81         70           70         51           70         76           551         79           76         78           79         76	<ul> <li>(h)</li> <li>(g-ACC)</li> <li>(g-BF)</li> <li>(h)</li> <li>(a)</li> <li>(a)</li> <li>(g-BF)</li> <li>(h)</li> <li>(a)</li> <li>(cc-ACC)</li> <li>(a)</li> <li>(cc-ACC)</li> <li>(a)</li> <li>(cd-ACC)</li> <li>(h)</li> <li>(a)</li> <li>(cd-ACC)</li> <li>(a)</li> <li>(cd-ACC)</li> <li>(a)</li> <li>(cd-ACC)</li> <li>(a)</li> <li>(cd-ACC)</li> <li>(a)</li> <li>(cd-ACC)</li> <li>(cd-AC</li></ul>	9/- 6/- 2/- 5/- 8/- 2/14 4/- 6/- 9/16 8/- 17/- 12/- 1/12 2/17 1/- 3/- 3/- 3/- 1/12 1/- 1/20 3/- 3/- 3/- 3/- 3/-	1910s: 0-2 1920s: 17 1930s: 16 1940s: 13 1950s: 10- UNC Bigg UNC Most Tar Heels Date 2-15-58 1-3-59 1-2-60 1-7-61 1-6-62 1-5-63 1-4-64 2-19-72 3-24-73 3-17-77 3-16-85 1-26-86 2-1-87 3-19-87	2 -3 -6 -10 -18 vertime: lest Win: lest Los: t Points: Won 1 W-L W W W W W W W W W W W W W W W W W W	1960 1970 1980 2000 2-4 : 52 (6 : 104 ( <b>NO</b> 5 Lo: <b>NC</b> 70 81 69 75 73 99 76 78 99 76 78 99 77 79 60 73 58 74	In the second se	13 37 55 920-21) 1948-49) 3) DAME Site (cs) (bg) (c) (c) (c) (c) (c) (c) (c) (c	11/- 10/- 3/- 6/-  3/- 11/- 5/10 7/- 1/16 1/- 2/18	12-5-92 11-26-94 12-30-95 3-20-04 <b>Tar Heels</b> <b>Date</b> 12-30-07 <b>Tar Heels</b> <b>Date</b> 2-24-11 3-1-11 2-10-13 2-9-14 3-4-14 2-8-15 2-7-16 2-24-17 2-19-18 2-7-16 2-24-17 2-19-18 2-15-19 2-27-20 2-1-21 2-26-21	W L L W W W U L L L L L L L L V W W
12-3-7 1-18-7 2-23-7 1-17-7 2-22-7 11-30- 1-16-8 2-20-8 1-14-8 1-31-8 3-5-81 1-13-8 3-5-81 1-13-8 3-6-82 1-19-8 3-12-8 3-12-8 3-12-8 3-12-8 3-12-8 3-9-85 1-4-86 2-23-8 1-18-8 2-5-87 3-8-87	7 W 8 W 9 W 9 W 9 W 9 W 9 W 9 W 1 W 1 W 1 W 2 W 2 W 2 W 2 W 2 W 3 L 4 W 5 L 4 W 5 L 7 W 4 W 5 L 7 W 4 W 5 L	70 87 69 67 70 71 97 75 50 73 57 69 96 61 58 58 86 84 84 81 95 56 63 88 65 96 59 65	56 82 64 72 69 56 84 63 70 54 44 46 81 70 91 60 71 79 76 85 51 79 68	(h) (g-ACC) (g-BF) (h) (a) (a) (h) (g-BF) (h) (a) (cc-ACC) (a) (h) (g-ACC) (h) (a) (cm-ACC) (a) (h) (h) (a) (cm-ACC) (h) (a) (cm-ACC) (h) (a) (cc-ACC)	9/- 6/- 2/- 5/- 8/- 2/14 4/- 6/- 9/16 8/- 17/- 12/- 12/- 12/- 1/12 2/17 1/- 3/- 3/- 3/- 1/12 1/- 13/- 6/18 1/- 1/20 6/18 1/- 1/20 3/- 3/- 3/- 2/-	1910s: 0-2 1920s: 17 1930s: 16 1940s: 13 1950s: 10- UNC Bigg UNC Most Tar Heels Date 2-15-58 12-19-58 1-3-59 1-2-60 1-7-61 1-6-62 1-5-63 1-2-63 1-4-64 2-19-72 3-24-73 3-17-77 3-16-85 1-26-86 2-1-87 3-19-87 1-5-91	2 -3 -3 -6 -10 -18 vertime: lest Loss t Points: Won 1 W-L L W W W W W W W W W W W W W W W W W	1960 1970 1980 2000 2-4 52 (6 52 (6 52 (6 52 (6 70 81 75 73 99 75 75 73 99 75 73 99 76 75 73 99 76 75 73 99 76 75 73 99 76 73 79 80 75 73 80 76 80 77 80 70 80 75 75 76 80 75 75 75 76 80 75 75 75 75 75 75 75 75 75 75 75 75 75	In the second se	13 37 5 920-21) 1948-49) 3) DAME Site (cs) (bg) (c) (c) (c) (c) (c) (c) (c) (c	11/- 10/- 3/- 6/-  3/- 11/- 5/10 7/- 1/16 1/-	12-5-92 11-26-94 12-30-95 3-20-04 <b>Tar Heels</b> <b>Date</b> 12-30-07 <b>Tar Heels</b> <b>Date</b> 2-24-11 3-1-11 2-10-13 2-9-14 3-4-14 2-8-15 2-7-16 2-24-17 2-19-18 2-15-19 2-27-19 2-27-20 2-1-21 2-26-21 2-20-22	W L L W W W U L L L L L L L L U V V V
12-3-7 1-18-7 2-23-7 1-17-7 2-22-7 11-30-7 1-16-80 2-20-8 1-14-8 1-31-8 3-5-81 1-30-8 3-5-81 1-30-8 3-6-82 1-19-8 3-12-8 3-12-8 3-12-8 1-7-84 2-18-8 3-9-85 1-4-86 2-23-80 1-18-8 2-23-80 1-18-8 2-5-87	7 W 8 W 9 W 9 W 9 W 9 W 9 W 1 W 2 W 2 W 2 W 2 W 2 W 3 L 4 W 3 L 4 W 5 W 5 L W 5 L W W 2 W 2 W 2 W 2 W 2 W 2 W 2	70 87 69 70 71 97 70 73 50 73 57 69 61 58 58 99 63 84 81 55 63 84 81 55 90 65 96 65 96 67 77	56         82           64         72           69         56           84         63           70         54           54         54           44         46           81         70           70         51           70         76           551         79           76         78           79         76	<ul> <li>(h)</li> <li>(g-ACC)</li> <li>(g-BF)</li> <li>(h)</li> <li>(a)</li> <li>(a)</li> <li>(b)</li> <li>(g-BF)</li> <li>(h)</li> <li>(a)</li> <li>(cc-ACC)</li> <li>(a)</li> <li>(cc-ACC)</li> <li>(a)</li> <li>(cd-ACC)</li> <li>(h)</li> <li>(a)</li> <li>(cd-ACC)</li> <li>(a)</li> <li>(cd-ACC)</li> <li>(a)</li> <li>(cd-ACC)</li> <li>(a)</li> <li>(cd-ACC)</li> <li>(a)</li> <li>(cd-ACC)</li> <li>(cd-ACC)<td>9/- 6/- 2/- 5/- 8/- 2/14 4/- 6/- 9/16 8/- 17/- 12/- 1/12 2/17 1/- 3/- 3/- 3/- 1/12 1/- 1/20 3/- 3/- 3/- 3/- 3/-</td><td>1910s: 0-2 1920s: 17 1930s: 16 1940s: 13 1950s: 10- UNC Bigg UNC Most Tar Heels Date 2-15-58 1-3-59 1-2-60 1-7-61 1-6-62 1-5-63 1-4-64 2-19-72 3-24-73 3-17-77 3-16-85 1-26-86 2-1-87 3-19-87</td><td>2 -3 -3 -6 -10 -18 wertime: lest Win: lest Loss t Points: Won 1 W-L W W W W W W W W W W W W W W W W W W</td><td>1960 1970 1980 2-4 52 (6 5 ± 40 (0 5 ± 02 70 81 69 75 73 99 76 81 79 99 76 78 99 71 79 60 73 58 74 85</td><td>In the second se</td><td>13 37 55 920-21) 1948-49) 3) DAME Site (cs) (bg) (c) (c) (c) (c) (c) (c) (c) (c</td><td>11/- 10/- 3/- 6/-  3/- 11/- 5/10 7/- 1/16 1/- 2/18 7/-</td><td>12-5-92 11-26-94 12-30-95 3-20-04 <b>Tar Heels</b> <b>Date</b> 12-30-07 <b>Tar Heels</b> <b>Date</b> 2-24-11 3-1-11 2-10-13 2-9-14 3-4-14 2-8-15 2-7-16 2-24-17 2-19-18 2-7-16 2-24-17 2-19-18 2-15-19 2-27-20 2-1-21 2-26-21</td><td>W L L W W L L L L W W L W W L W W L W W L W W L W W L W W L W W L W W L W W L W W L W W L W W L W W W W W W W W</td></li></ul>	9/- 6/- 2/- 5/- 8/- 2/14 4/- 6/- 9/16 8/- 17/- 12/- 1/12 2/17 1/- 3/- 3/- 3/- 1/12 1/- 1/20 3/- 3/- 3/- 3/- 3/-	1910s: 0-2 1920s: 17 1930s: 16 1940s: 13 1950s: 10- UNC Bigg UNC Most Tar Heels Date 2-15-58 1-3-59 1-2-60 1-7-61 1-6-62 1-5-63 1-4-64 2-19-72 3-24-73 3-17-77 3-16-85 1-26-86 2-1-87 3-19-87	2 -3 -3 -6 -10 -18 wertime: lest Win: lest Loss t Points: Won 1 W-L W W W W W W W W W W W W W W W W W W	1960 1970 1980 2-4 52 (6 5 ± 40 (0 5 ± 02 70 81 69 75 73 99 76 81 79 99 76 78 99 71 79 60 73 58 74 85	In the second se	13 37 55 920-21) 1948-49) 3) DAME Site (cs) (bg) (c) (c) (c) (c) (c) (c) (c) (c	11/- 10/- 3/- 6/-  3/- 11/- 5/10 7/- 1/16 1/- 2/18 7/-	12-5-92 11-26-94 12-30-95 3-20-04 <b>Tar Heels</b> <b>Date</b> 12-30-07 <b>Tar Heels</b> <b>Date</b> 2-24-11 3-1-11 2-10-13 2-9-14 3-4-14 2-8-15 2-7-16 2-24-17 2-19-18 2-7-16 2-24-17 2-19-18 2-15-19 2-27-20 2-1-21 2-26-21	W L L W W L L L L W W L W W L W W L W W L W W L W W L W W L W W L W W L W W L W W L W W L W W L W W W W W W W W
$\begin{array}{c} 12-3.7\\ 1-18.7\\ 2-23.7\\ 1-17.7\\ 2-22.7\\ 11-30.\\ 1-16.8\\ 2-20.8\\ 1-14.8\\ 3-5.81\\ 1-31.8\\ 3-5.81\\ 1-31.8\\ 3-5.81\\ 1-3.8\\ 3-5.81\\ 1-3.8\\ 3-5.81\\ 1-3.8\\ 3-5.81\\ 1-3.8\\ 3-6.82\\ 1-19.8\\ 3-12.8\\ 3-12.8\\ 3-12.8\\ 3-2.19.8\\ 3-2.19.8\\ 3-2.19.8\\ 3-2.19.8\\ 3-2.19.8\\ 3-2.19.8\\ 3-2.10.8\\ 1-7.84\\ 2-2.8\\ 1-7.84\\ 2-2.8\\ 1-7.84\\ 2-2.88\\ 1-18.8\\ 2-2.3.8\\ 1-18.8\\ 2-2.5.87\\ 3-8.87\\ 3-2.5.87\\ 3-2.48\\ 2-5.87\\ 3-8.87\\ 3-2.48\\ 3-2.5.87\\ 3-2.$	7     W       8     L       9     W	70 87 69 70 71 97 70 73 50 73 57 69 61 58 58 99 63 84 81 55 63 84 81 55 90 65 96 65 96 67 77	56 82 64 72 69 56 84 46 46 46 47 54 41 44 46 81 70 91 60 71 76 85 51 79 76 78 79 88 73	<ul> <li>(h)</li> <li>(g-ACC)</li> <li>(g-BF)</li> <li>(h)</li> <li>(a)</li> <li>(a)</li> <li>(a)</li> <li>(b)</li> <li>(g-BF)</li> <li>(h)</li> <li>(a)</li> <li>(cc-ACC)</li> <li>(a)</li> <li>(b)</li> <li>(a)</li> <li>(cc-ACC)</li> <li>(h)</li> <li>(a)</li> <li>(co-ACC)</li> <li>(a)</li> <li>(h)</li> <li>(a)</li> <li>(co-ACC)</li> <li>(h)</li> <li>(a)</li> <li>(co-ACC)</li> <li>(h)</li> <li>(a)</li> <li>(cc-ACC)</li> <li>(a)</li> <li>(b)</li> <li>(a)</li> <li>(cc-ACC)</li> <li>(a)</li> <li>(cc-ACC)</li> <li>(a)</li> <li>(cc-ACC)</li> <li>(a)</li> <li>(cc-ACC)</li> <li>(a)</li> <li>(cc-ACC)</li> <li>(a)</li> <li>(cc-ACC)</li> </ul>	9/- 6/- 2/- 5/- 8/- 2/14 4/- 6/- 9/16 8/- 17/- 12/- 12/- 12/- 12/- 1/12 2/17 1/- 3/- 3/- 3/- 1/12 1/- 1/- 6/18 1/- 1/20 3/- 2/- 2/20	1910s: 0-2 1920s: 17 1930s: 16 1940s: 13 1950s: 10- UNC in Ov UNC Bigg UNC Most Tar Heels Date 2-15-58 12-19-58 1-2-60 1-7-61 1-6-62 1-5-63 1-4-64 2-19-72 3-24-73 3-17-77 3-16-85 1-26-86 2-1-87 3-19-87 1-5-91 1-11-92	2 -3 -3 -6 -10 -18 vertime: lest Loss t Points: t Points: Won 1 W-L L W W W W W W W W W W W W W W W W W	1960 1970 1980 2000 2-4 52 (66 s: 40 (1 104 (1 <b>NO</b> 75 75 73 99 76 75 73 99 76 77 78 99 76 78 99 76 78 99 76 78 99 76 73 58 60 73 58 74 82 76	In the second se	13 37 50 920-21) 1948-49) 3) <b>DAME</b> <b>Site</b> (cs) (bg) (c) (c) (c) (c) (c) (c) (c) (c	11/- 10/- 3/- 6/-  3/- 11/- 5/10 7/- 1/16 1/- 2/18 7/- 8/-	12-5-92 11-26-94 12-30-95 3-20-04 <b>Tar Heels</b> <b>Date</b> 2-24-11 3-1-11 2-10-13 2-9-14 3-4-14 2-8-15 2-7-16 2-24-17 2-19-18 2-77-19 2-27-19 2-8-20 2-27-20 2-1-21 2-26-21 2-20-22 2-24-23	W L L W W W W L L L L W L L L W W L W W L W

20

CAROLINA BASI

ORAL ROBERTS on 3 –L Lost 0 SERIES VS. 2008-09 OPPONENTS NC ORU Site Rank 11/-10/-82 65 (msg-NIT) 100 84 (po-FWC) 87 65 (h) 16/-OREGON on 3 Lost 0 NC UO 89 78 **Rank** 2/-2/-9/--L Site 78 73 60 (g) 106 (h) (po-FWC) 86 PENNSYLVANIA on 5 Lost 2 NC L UP Site Rank — 2/3 3/-2/-2/-1/-52 46 (a) 62 70 (ral) 59 72 73 (mo-NCAAe) 71 (ral-NCAAe) 82 64 113 (c-NCAAe) 102 (h) 106 71 (a) RUTGERS Lost 1 NC F 22 2 74 5 73 7 71 6 59 3 on 9 RU Site Rank L 25 57 (a) (msg) 70 64 36 69 (msg) (C) (msg) 86 18/-(g) (g) (h) (h) (a) 71 67 114 1/-71 87 \_\_\_\_\_ 2/-48 71 93 1/-ST. JOSEPH'S (PA.) on 5 Lost 3 -L NC Rank SJU Site 36 34 (a) 34 29 (a) 41 42 (a) \_\_\_\_\_ 4/-11/-28 33 (a) 36 77 64 76 47 (a) 93 87 (ma-SBT) (c–NS) 92 (c-TOC) -/15 TEXAS on 2 Lost 2 –L NC U υT Site Rank (c–DP) (h) (a) 104 68 7/-92 74 78 96 72 75 2/-11/-(den-NCAAatl) 18/12 VALPARAISO on 1 Lost 0 NC VA -L Site Rank 90 58 (h) 1/-VIRGINIA on 122 Lost 48 L NC VA Site Rank 18 15 (h) 16 24 (a) 30 67 19 (rnc) 27 (rnc) 23 29 26 25 35 35 29 21 26 31 28 43 29 39 56 30 43 29 24 45 40 31 39 37 26 12 31 16 (a) (rnc) (a) (rch) (lyn) TarHeelBlue.com> (a) (a) (rnc) (a) (rnc) (a) (h) (a) (h) (a) (h)

33 20 26 15 -)

2008-09 (22) 197

# RECORDSCAROLINABASKETBALL

<b>m</b>	2-4-26	W	47	16	(a)	-	1-10-81	L	57	63	(a)	16/10	1			VIR	GINIA	TECH		
C	2-27-26 2-4-27	W W	25 42	23 13	(atl-SCT) (h)	_	2-3-81 3-28-81	L (ot) W	79 78	80 65	(h) (ph-FF)	12/1 6/5	Tar Hee Date	s Wo W-	n 57			Site		Rank
٢	1-23-28	W	37	21	(h)	_	1-9-82	W	65	60	(pn-rr) (h)	1/2	2-16-12	L		28	37	(h)		
IS	2-6-28 1-29-29	W W	26 28	22 20	(a) (h)	_	2-3-82 3-7-82	L W	58 47	74 45	(a) (g-ACC)	2/3 1/3	2-25-13 2-8-16	W L		29 27	9 44	(h) (a)		_
Ľ.	2-7-29	Ŵ	20 40	20 25	(ii) (a)	_	1-15-83	W	101	45 95	(g-ACC) (a)	1/3	2-13-17	Ŵ		31	23	(a) (h)		_
OPPONENTS	2-7-30	W	40	37	(a)	—	2-10-83	W	64	63	(h)	1/3	2-28-17	L		22	30	(a)		—
Ы	2-7-31 2-8-32	W W (ot)	28 26	24 24	(a) (a)	_	1-18-84 2-9-84	W W	69 85	66 72	(h) (a)	1/- 1/-	2-19-19	L		14 22	37 28	(a) (a)		_
	1-19-34	W	44	35	(h)	—	1-12-85	W	65	61	(a)	5/-	2-26-25	W		23	13	(atl-SC	CT)	—
2008-09	1-29-34 3-1-34	W W	24 27	23 18	(a) (r-SCTm)	_	2-7-85 1-30-86	W L	82 73	73 86	(h) (a)	15/- 1/-	2-3-27	W W		36 33	22 27	(h) (h)		_
ŏ	1-15-35	W	36	20	(h)	—	2-26-86	W	85	79	(h)	3/-	2-5-30	W		30	21	(a)		—
Ő	1-13-36 1-24-36	W L (ot)	38 30	25 33	(h) (a)	_	1-14-87 2-8-87	W W (ot)	95 74	80 73	(a) (h)	3/- 3/-	2-21-30	W L		41 28	23 31	(h) (h)		_
5	3-5-36	Ŵ	39	21	(r-SCTm)	—	3-7-87	W (20		82	(cc-ACC)	2/-	2-5-31	W		30	24	(a)		—
۷s.	1-26-37 2-5-37	W W	33 45	15 22	(h) (a)	_	1-16-88 2-14-88	W W	87 64	62 58	(h) (a)	2/- 6/-	1-15-32	W W		38 31	26 20	(h) (a)		_
	1-12-39	L	29	37	(a)	—	1-15-89	L	83	106	(a)	8/-	1-13-33	W		58	26	(h)		—
IE	2-13-39 2-5-40	W L	48 25	37 44	(h) (dan)	_	2-12-89 1-13-90	W W	85 92	67 70	(h) (h)	6/-	2-24-33	W W		32 31	27 14	(rm-S0 (a)	(1)	_
SERIES	1-2-43	L	45	50	(lyn)	—	2-14-90	L	80	81	(a)	-	1-26-34	W		42	21	(h)		—
5	1-5-44 1-13-45	L W	36 42	39 35	(a) (lyn)	_	3-9-90 1-12-91	L (ot) W (2o	85 t) 89	92 86	(c-ACC) (a)	5/13	1-12-35	W		29 29	9 13	(a) (h)		_
	1-11-46	W	44	32	(a)	—	2-9-91	W	77	58	(h)	9/11	1-10-36	W		40	21	(a)		—
	1-21-47 1-16-54	W W	63 78	38 66	(h) (h)	_	3-9-91 1-25-92	W W	76 77	71 56	(c-ACC) (h)	7/- 10/-	1-28-36	W W		34 38	26 26	(h) (a)		_
	2-8-54	L	69	83	(a)	—	2-19-92	L	73	86	(a)	4/-	2-16-37	W		41	25	(h)		—
	1-11-55 2-11-55	W L	96 73	87 98	(h) (g)	_	1-20-93 2-21-93	W W	80 78	58 58	(h) (a)	3/17 3/23	1-13-38	W L		38 35	32 36	(a) (h)		_
	1-10-56	W	101	65	(h)	5/-	3-13-93	W	74	56	(c-ACC)	1/-	1-11-40	W		46	25	(ws)		_
	2-11-56 3-1-56	W W	83 81	72 77	(a) (r-ACC)	12/- 8/-	1-19-94 2-19-94	L W	77 69	81 56	(a) (h)	4/- 2/-	1-31-41	W W		60 38	35 35	(h) (a)		_
	1-12-57	Ŵ	102	90	(h)	2/-	3-13-94	Ŵ	73	66	(C-ACC)	4/-	1-13-43	Ŵ		42	29	(a) (h)		_
	2-11-57 1-9-58	W W	68 82	59 66	(a) (h)	1/- 3/-	1-18-95 2-19-95	W L	79 71	76 73	(h) (a)	3/18 2/16	2-25-44	W W		39 55	24 30	(rm-S0	CT)	_
	2-11-58	Ŵ	73	66	(ii) (a)	7/-	1-17-96	W	67	53	(a) (a)	10/-	1-24-45	Ŵ		60	28	(a) (h)		_
	12-8-58 2-25-59	W L	83 68	61 69	(h) (a)		2-17-96 1-11-97	W L	71 63	66 75	(h) (a)	17/- 13/-	1-12-46	W W		48 63	40 42	(a) (h)		_
	1-16-60	W	78	57	(g)	16/-	2-8-97	W	81	57	(h)	20/-	2-15-40	Ŵ		57	42 51	(h)		_
	2-25-60	W	97	58	(h)		3-7-97	W	78	68	(g-ACC)	5/-	1-9-48	W		39	31	(a)		—
	3-3-60 12-6-60	W W	84 81	63 47	(r-ACC) (h)	16/-	1-10-98 2-11-98	W W	81 60	73 45	(h) (a)	1/- 1/-	1-26-48	W W		68 61	35 40	(h) (du-S0	CT)	_
	1-14-61	W	92	70	(a)	7/-	1-21-99	W	71	47	(h)	10/-	1-8-49	W		56	48	(a)		—
	12-2-61 1-13-62	W W	80 100	46 71	(h) (g)	_	2-20-99 1-18-00	W L	67 85	66 87	(a) (a)	14/- 20/-	1-24-49	W L		78 48	59 62	(h) (a)		_
	1-19-63	W	86	81	(a)	—	2-20-00	L	76	90	(h)		1-27-50	W		66	53	(h)		—
	2-20-63 2-3-64	W W	85 89	73 76	(h) (h)	_	1-24-01 2-25-01	W L	88 66	81 86	(h) (a)	5/13 2/9	1-18-64	L (2 L		88 75	90 81	(h) (h)		_
	2-24-64	L	64	79	(a)	—	1-12-02	L	67	71	(h)	-/7	2-25-67	W		110	78	(h)		5/-
	1-16-65 2-23-65	W W (2ot	87 ) 105	80 101	(a) (h)	_	2-12-02 1-11-03	L	63 72	73 79	(a) (a)	-/10	12-2-67	W W		89 80	76 70	(h) (a)		4/- 3/-
	1-15-66	L	69	70	(a)	—	2-12-03	W	81	67	(h)		1-11-69	W		99	77	(h)		2/-
	2-22-66 1-28-67	W W	81 103	79 76	(h) (h)	2/-	1-26-04 2-24-04	W L	96 72	77 74	(h) (a)	7/- 12/-	2-25-70	W W		98 93	70 60	(h) (h)		19/- 3/-
	2-7-67	W	79	75	(a)	2/-	1-29-05	W	110	76	(a)	3/-	12-9-72	W		96	82	(ch)		13/-
	2-6-68 2-24-68	W W	108 92	64 74	(h) (a)	3/- 3/-	2-16-05 1-19-06	W L	85 68	61 72	(h) (a)	4/- 24/-	12-20-73	w w		83 87	78 75	(ch) (a)		4/- 11/-
	12-17-68	W	94	67	(h)	2/-	3-1-06	W	99	54	(h)	13/-	12-6-75	W		88	75	(h)		4/-
	2-4-69 12-16-69	W	99 80	76 76	(a) (a)	2/- 5/-	3-10-06 1-10-07	W	79 79	67 69	(g-ACC) (h)	10/- 1/-	2-4-78	i W W		81 101	77 88	(rn) (ch)		12/- 6/-
	2-3-70	W	87	72	(h)	9/-	2-12-08	W	75	74	(a)	5/-	2-3-79	W (	(ot)	92	80	(ch)		4/-
	3-5-70 12-15-70	L	93 80	95 75	(c-ACC) (h)	_		U	NC-Vir	ainia S	eries Notes		12-9-92	W		78 87	62 76	(rn) (gr)		5/- 3/-
	2-27-71	W	75	74	(a)	13/-	UNC at S	Smith Ce	nter: 2	0-2	01100 110100		12-6-97	W		78	57	(ch)		3/-
	3-12-71 1-15-72	W W	78 85	68 79	(g-ACC) (a)	13/- 3/8	UNC at L UNC at J				a. 1_0		12-19-04	W W		85 64	51 61	(a) (a)		5/- 20/-
	2-26-72	Ŵ	91	78	(h)	5/13	UNC at h			SAICH	<b>a.</b> 1-0		1-13-07	L		88	94	(a) (a)		1/-
	1-25-73	L W	78 76	84 69	(h)	3/- 6/-	UNC on						2-13-07	L (c		80 92	81 53	(h)		4/- 5/-
	2-24-73 1-12-74	Ŵ	76 87	68 75	(a) (a)	5/-	UNC at r Dean Sm				3		2-16-08	W W		92 68	53 66	(h) (c-AC)	C)	5/- 1/-
	2-23-74	W	94	61	(h)	6/-	Bill Guth	ridge vs	. Virgi	nia: 4-2	2								,	
	1-22-75 2-22-75	W L	85 62	70 65	(h) (a)	14/- 13/-	Matt Dol Roy Will						UNC at					h Series	Notes	
A	1-10-76	W	85	82	(a)	6/-	UNC By	Decades	<u>.</u> :				UNC at	Casse	ll Col	liseu				
C.CO	2-21-76 3-6-76	W L	73 62	71 67	(h) (cc-ACC)	3/- 4/-	1910s: 1 1920s: 1			<b>0s:</b> 20-2 <b>0s:</b> 19-4			UNC at UNC on							
IBIU	1-8-77	W	91	67	(h)	5/-	<b>1930s:</b> 1	2-2	198	<b>0s:</b> 17-6	6		UNC at	neutra	l site	<b>s:</b> 14				
Hee	2-20-77 3-5-77	W	66 75	64 69	(a) (g-ACC)	13/- 6/-	1940s: 3 1950s: 1			<b>0s:</b> 19-6 <b>0s:</b> 9-8	j		Roy Wil			irgin	ia Tech	h: 4-1		
TarHeelBlue.com	1-7-78	W	76	61	(a)	2/13	UNC in C	Overtime	: 6-3				1910s: 2	-5			<b>)s:</b> 4-2			
12	2-18-78 1-6-79	W W (2ot	71	54 74	(h) (h)	11/- 3/-	UNC Big				005-06) 1913-14)		1920s: 3				<b>)s:</b> 9-0 <b>)s:</b> 3-0			
	2-17-79	W (200) W	66	57	(n) (a)	4/-	UNC BIG						1930s: 1940s:				<b>)s:</b> 3-0 <b>)s:</b> 4-1			
	1-5-80 2-16-80	L W	82 68	88 51	(a)	6/13 11/-							1950s: 1 UNC in		ma: 4	1_1				
	2-10-80	vv	00	51	(h)	11/-								Jverti	me: 1	- 1				

CAROLINA BASKETBALL

#### RECORDS 2-11-54 53 62 76

CAROLINA BASKETB

201

UNC Biggest Win: 39 (92-53, 2007-08)	2-11-54	L	62	76	(h)	_	1-22-87 W 79 53 (a) 2/-	
UNC Biggest Loss: 23 (14-37, 1918-19) UNC Most Points: 110 (1966-67)	1-8-55 2-16-55	W W	95	78 79	(h) (a)	_	2-11-87 W 94 85 (h) 3/- 1-28-88 L 80 83 (a) 3/-	q
WAKE FOREST	3-3-55 1-7-56	L	82	95 76	(r-ACC) (a)	 5/-	2-17-88 W 80 62 (h) 5/- 3-11-88 W 83 62 (g-ACC) 9/-	Ś
Tar Heels Won 151 Lost 63	2-15-56	W	77	73	(h)	10/-		
Year         W-L         NC         WF         Site         Rank           2-3-11         W         31         28         (h)         —	3-2-56 12-29-56	L W		77 55	(r-ACC) (rd)	8/20	1-25-89       W       88       74       (a)       7/-       V         2-16-89       W       99       76       (h)       8/-       8/-         1-22-90       W       73       61       (h)        8/-         2-11-90       W       72       67       (a)        C	
2-18-11 L 16 38 (a) - 2-26-12 W 18 15 (rnc) -	2-13-57 2-26-57	W W		69 64	(h) (a)	1/11 1/13	2-11-90 W 72 67 (a) — 🗰 1-23-91 W 91 81 (a) 7/-	
2-15-13 L (ot) 21 22 (a) –	3-8-57 1-4-58	W W	61	59 45	(r-ACC) (h)	1/20 4/-	1-23-91         W         91         81         (a)         7/-           2-13-91         W         85         70         (h)         8/-         9           1-16-92         W         90         79         (a)         14/-	
2-6-14 W 28 24 (h) -	2-13-58	W	60	57	(a)	11/-	2-8-92 W 80 78 (h) 9/-	2
2-13-14 L 30 39 (a) – 2-23-14 L 29 32 (mc) –	1-8-59 2-12-59	W W		34 66	(h) (a)	3/- 2/-	3-13-92 W 80 65 (c-ACC) 20/- 1-30-93 L 62 88 (a) 3/-	Ś
1-16-15 W 32 20 (mc) – 2-2-15 L 23 26 (h) –	12-30-59 1-9-60	L W		53 59	(rd) (g)	-/19 19/8	2-8-92         W         80         78         (h)         9/-           3-13-92         W         80         65         (c-ACC)         20/-           1-30-93         L         62         88         (a)         3/-         3/-           3-3-93         W         83         65         (h)         1/14         1-30-94         W         85         61         (h)         4/-	5
2-11-15 L 25 30 (a) —	2-11-60 1-10-61	L	69	80	(h)	13/- 6/-		
2-26-19 W 36 17 (a) –	2-11-61	W	93	78	(h) (a)	6/-	1-28-95 W 62 61 (a) 3/16	
1-19-22 W 32 28 (a) 2-14-22 W 42 27 (h)	1-10-62 2-10-62	L L		91 87	(a) (h)	_	2-28-95 L 70 79 (h) 2/9 3-12-95 L (ot) 80 82 (g-ACC) 4/7 Z	
1-19-23 W 38 26 (h) – 2-5-23 W 25 23 (a) –	1-9-63 2-9-63	L L		80 72	(a) (h)	10/-	3-12-94         W (ot)         86         84         (c-ACC)         4/-         CPPO           1-28-95         W         62         61         (a)         3/16         PPO           2-28-95         L         70         79         (h)         2/9         PO           3-12-95         L (ot)         80         82         (g-ACC)         4/7           1-27-96         W         65         59         (h)         11/9         PO           2-27-96         L         60         84         (a)         19/13         PO	
1-26-24 W 32 16 (a) — 2-21-24 W 33 12 (h) —	3-1-63 1-9-64	L L		56 80	(r-ACC) (a)	_	1-4-97 L 57 81 (a) 11/2 <b>V</b> 2-19-97 W 74 60 (h) 12/4	
1-22-25 W 22 18 (a) —	2-8-64	W	81	73	(h)	-	3-8-97 W 86 73 (g-ACC) 5/8	
2-17-25 W 43 24 (h) 1-20-26 L 28 29 (a)	1-6-65 2-9-65	L W	107	91	(a) (h)	_	1-31-98 W 79 73 (a) 2/- 2-24-98 W 72 53 (h) 3/-	
2-16-26 W 32 22 (h) 1-27-27 L 23 30 (h)	3-4-65 1-5-66	L W		92 83	(r-ACC) (a)	_	1-23-99 W 52 40 (a) 10/- 2-23-99 W (ot) 68 65 (h) 14/-	
2-15-27 W 32 26 (rnc) – 1-21-28 W 38 22 (rnc) –	2-3-66 1-4-67	W W		87 74	(h) (a)	 3/-	1-12-00 L 57 66 (a) 13/- 2-12-00 W 87 64 (h) —	
2-20-28 W 29 17 (h) — 1-19-29 W 42 19 (mc) —	2-9-67 3-10-67	W	75	73 79	(h) (g-ACC)	2/- 4/-	3-10-00 L 52 58 (c-ACC) — 1-6-01 W 70 69 (h) 13/4	
2-11-29 W 34 10 (h) —	1-3-68	W	74	62	(h)	3/-	2-6-01 W 80 74 (a) 1/19	
1-25-30 W 49 18 (h)	2-8-68 3-7-68	W W	83	60 70	(a) (c-ACC)	3/- 5/-	1-5-02 L 62 84 (h) -/23 2-6-02 L 66 90 (a) -/19	
1-20-31 W 30 13 (h) – 2-17-31 W 45 25 (rnc) –	1-18-69 2-6-69	W W		89 76	(a) (h)	2/- 2/-	2-2-03 L 75 79 (h) -/17 3-5-03 L 60 75 (a) -/9	
1-23-32 W 32 17 (a) — 2-3-32 W 34 24 (h) —	3-7-69 1-17-70	W L		72 91	(c-ACC) (h)	4/- 7/-	12-20-03 L (30t) 114 119 (h) 4/14 2-7-04 W 79 73 (a) 17/16	
1-12-33 W 36 33 (h) —	2-5-70	L	85	88 96	(a)	7/- 15/-	1-15-05 L 82 95 (a) 3/4	
1-16-34 W 41 21 (rnc) —	1-16-71 2-4-71	L W	93	75	(a) (h)	16/-	1-24-07 W 88 60 (a) 5/-	
2-6-34 W 41 24 (h) 1-8-35 W 31 11 (h)	12-17-71 1-19-72	W W		76 77	(g-BF) (h)	4/- 3/-	2-10-07 W 104 67 (h) 5/- 2-24-08 W 89 73 (h) 3/-	
2-2-35 W 32 21 (a) 1-7-36 W 26 19 (h)	2-3-72 1-17-73	W W		59 80	(a) (a)	4/- 4/-	UNC-Wake Forest Series Notes	
2-4-36 W 32 23 (a) — 1-7-37 L 23 24 (h) —	1-31-73 3-8-73	W L (ot)		51 54	(h) (g-ACC)	8/- 8/-	UNC at Smith Center: 17-4 UNC at Joel Veterans Memorial Coliseum: 10-8	
1-21-37 W 31 30 (a) —	1-16-74	w`́	95	78	(h)	5/-	UNC at home: 70-18	
3-5-37 W 37 35 (r-SCTm) - 1-11-38 W 31 26 (h) -	1-30-74 3-7-74	W	76	67 62	(a) (g-ACC)	4/- 6/-	UNC on the road: 54-29 UNC at neutral sites: 27-16	
1-18-38 L 34 44 (a) — 1-17-39 L 37 57 (h) —	1-15-75 1-29-75	W W		78 91	(a) (h)	14/- 10/-	Dean Smith vs. Wake Forest: 66-28 Bill Guthridge vs. Wake Forest: 5-2	
1-31-39 W 56 54 (a) — 1-15-40 W 54 51 (h) —	3-6-75 1-2-76	W (ot) L		100 95	(g-ACC) (g-BF)	12/- 3/-	Matt Doherty vs. Wake Forest: 2-4 Roy Williams vs. Wake Forest: 5-2	
1-30-40 L 36 42 (a) — 3-1-40 W 43 35 (r-SCTm) —	1-14-76 1-28-76	W W (ot)	99		(h) (a)	7/5 4/-	UNC By Decades: 1910s: 6-7 1960s: 16-9	
1-14-41 W 61 45 (h) —	11-27-76	L (ot)	96	97	(g-BF)	3/-	<b>1920s:</b> 14-2 <b>1970s:</b> 18-10	
1-28-41 W 43 40 (a) 1-13-42 W 51 30 (h)	1-13-77 1-26-77	W L	66	75 67	(a) (h)	5/7 4/10	1930s:         18-3         1980s:         21-4           1940s:         16-5         1990s:         18-6	
1-27-42 L 20 36 (a) - 3-6-42 L 26 32 (r-SCTm) -	1-15-78 1-26-78	W L		69 71	(h) (a)	2/- 3/-	<b>1950s:</b> 16-9 <b>2000s:</b> 8-8 <b>UNC in Overtime:</b> 4-4	
1-9-43 W 49 37 (h) 1-30-43 W 32 31 (du)	3-2-78 12-1-78	L W			(g-ACC) (g-BF)	10/- 14/-	UNC Biggest Win: 37 (100-63, 1983-84; 104-67, 2006-07) UNC Biggest Loss: 26 (63-89, 1952-53; 62-88, 1992-93)	
1-3-45 W 65 29 (h) —	1-10-79 1-25-79	L W	56	59	(a) (h)	3/- 2/-	UNC Most Points: 115 (1965-66)	
1-28-46 W 70 47 (a) —	1-9-80	W	72	68	(h)	15/-		
2-2-46 W 61 32 (h) 3-1-46 L 29 31 (r-SCTm)	1-23-80 2-28-80	W W	75	61 62	(a) (g-ACC)	13/- 10/-		
1-30-47 W 70 49 (h) — 2-20-47 W 54 46 (a) —	12-6-80 1-22-81	L W		82 60	(g-BF) (a)	10/- 17/3		
1-12-48 W 56 35 (h) — 2-16-48 L 47 53 (a) —	2-11-81 3-6-81	L W		84 57	(h) (cc-ACC)	10/7 12/11		
1-12-49 W 55 50 (a) —	1-21-82 2-17-82	L W	48	55	(h)	1/- 2/14		
1-16-50 W 54 50 (a) —	1-27-83	W	80	78	(a) (a)	3/19	TarHeelBlue.com	
2-7-50 L 54 57 (h) 1-11-51 W 65 56 (a)	2-24-83 1-14-84	W W	70	62	(h) (a)	11/- 1/12	HeelB	
1-30-51 W 82 70 (h) — 1-10-52 L 53 55 (a) —	1-25-84 12-15-84	W W			(h) (a)	1/17 13/-	lue.c.	
1-29-52 L 46 55 (h) — 1-20-53 W 72 68 (h) —	2-20-85 3-8-85	W W (ot)	69	59 61	(h) (om-ACC)	13/- 6/-	9	
2-17-53 L 63 89 (a) —	1-11-86	W (OI) W W	89	65	(a)	1/- 1/-		
1-9-54 W 66 65 (a) —	2-8-86	vv	91	02	(h)	1/-		

## RECORDSCAROLINABASKETBALL

20AP

#### CAROLINA WEEK-BY-WEEK IN THE ASSOCIATED PRESS POLL

Year	Preseason	1	2	3	4	5	6	7	8	9	10	11	12	13	14	15	16	17	18	19	Poll Dates
1948-49	-Not Ranked																				1/20-3/8
1949-50	-Not Ranked	-																			1/5-3/7
1950-51	-Not Ranked																				12/19-3/7
1951-52	-Not Ranked	-																			12/11-3/4
1952-53		-	-	-	-	-	-	18	12	-	-	-	-	-							12/16-3/10
1953-54	-Not Ranked	-																			12/8-3/23
1954-55	-Not Ranked	-																			12/7-3/8
1955-56		-	16	6	4	5	9	9	8	9	12	10	9	8	15						12/6-3/6
1956-57		6	3	2	2	2	2	1	1	1	1	1	1	1	1						12/11-3/12
1957-58		1	1	4	4	3	6	8	7	7	11	16	9	13	13						12/10-3/11
1958-59		13	10	3	4	3	3	2	2	2	2	1	3	5	9						12/9-3/9
1959-60		-	-	19	16	12	12	17	13	19	-	16	-								12/22-3/8
1960-61		5	10	11	6	7	6	4	5	6	7	7	5	5							12/13-3/7
1961-62	-Not Ranked	-																			12/19-3/13
1962-63	-	-	-	-	-	-	10	-	-	-	-	-	-	-	-	-					12/4-3/12
1963-64	-Not Ranked	-																			12/10-3/10
1964-65	13	-	-	-	-	-	-	-	-	-	-	-	-	-	-						12/8-3/9
1965-66	-Not Ranked	-																			12/7-3/8
1966-67	9	8	6	3	3	3	5	4	2	2	2	4	5	3	4						12/6-3/7
1967-68	4	5	7	4	5	3	3	3	3	3	3	3	3	3	5	4					12/5-3/12
1968-69	2	2	2	2	2	4	2	2	2	2	2	2	3	2	4						12/3-3/4
1969-70	7	5	7	4	4	4	7	9	9	7	10	13	19	-	-						12/9-3/10
1970-71	-	-	20	17	-	20	15	20	20	16	11	8	13	12	13	13					12/8-3/16
1971-72	2	3	4	4	4	3	3	3	3	4	3	3	5	3	3	2					12/7-3/14
1972-73	-	13	11	13	11	9	7	4	3	8	6	6	6	7	8	11					12/5-3/13
1973-74	5	5	5	4	4	4	5	5	4	4	4	4	6	4	6	8	10	12			12/4-3/27
1974-75	11	9	8	10	8	8	15	14	14	10	12	11	13	14	12	7	6	9	9		12/3-4/2
1975-76	5	4	4	4	3	3	6	7	5	4	4	3	3	4	4	5	8				12/2-3/16
1976-77	3	9	12	11	10	9	6	5	4	4	13	14	13	9	6	4	5				11/30-3/15
1977-78	1	2	2	5	3	2	2	2	5	3	6	7	11	8	10	11	16				11/29-3/13
1978-79	16	14	14	13	6	5	3	3	2	2	4	6	4	4	7	3	9				11/28-3/13
1979-80	6	8	8	8	6	6	15	9	13	11	11	11	8	10	15						12/4-3/4
1980-81	13	10	10	8	6	6	16	17	17	12	11	10	13	11	12	6					12/2-3/10
1981-82	1	1	1	1	1	1	1	1	1	2	2	2	2	2	1	1					12/1-3/9
1982-83	3	15	17	17	-	-	18	11	3	3	1	1	3	11	8	5	8				11/30-3/15
1983-84	1	2	1	1	1	1	1	1	1	1	1	1	1	1	1	1	1				11/29-3/13
1984-85	-	19	16	13	10	7	9	5	6	8	11	15	13	13	8	6	7				11/27-3/12
1985-86	2	1	1	1	1	1	1	1	1	1	1	1	1	1	3	4	8				11/26-3/11
1986-87	1	1	5	4	4	4	3	3	2	1	3	3	3	2	2	2					12/2-3/10
1987-88	3	1	5	4	4	4	4	2	2	3	8	6	5	9	6	9	7				12/1-3/15
1988-89	6	5	10	8	8	8	7	6	8	13	7	3	6	8	5	5	9	5			11/22-3/14
1989-90	7	12	17	-	-	24	-	-	-	-	25	-	-	-	-	-	-	-			11/27-3/13
1990-91	5	4	10	9	8	7	7	5	5	7	9	9	8	6	4	7	4				11/27-3/12
1991-92	8	6	5	5	9	8	8	8a	14	10	11	9	6	4		. 16	20	18			11/25-3/16
1992-93	7	8	7	5	5	5	5	6	5	3	3	6	6	3	3	1	1	4			11/23-3/15
1993-94	1	1	4	2	2	2	2	2	1	4	4	2	1	2	4	5	4	1			11/22-3/14
1994-95	2	2	2	1	1	1	1	1	4	3	3	2	1	2	3	2	4	4			11/21-3/13
1995-96	20	20	17	13	10	11	11	16	10	10	11	8	12	17		19	20	25			11/20-3/11
1996-97	8	7	14	14	11	12	11	11	13	22	19	19	20	16		8	5	4			11/19-3/10
1997-98	4	4	4	3	2	1	1	1	1	1	2	2	2	1	1	3	4	1			11/16-3/8
1998-99	11	10	9	3	7	7	7	9	11	9	10	10	12	12		14	15	13			11/15-3/8
1999-00	6	5	5	2	7	7	6	13	14	13	21	-	-	-	-	-	-	-	-		11/15-3/13
2000-01	6	7	7	6	. 14	15	15	14	13	9	6	5	4	1	1	2	4	6	6		11/13-3/12
2001-02	19	-	-	-	-	-	-	-	-	-	-	-	-	-	-	-	-	-	-		11/12-3/11
2002-03	-	-	12	22	23	22	-	-	-	-	-	-	-	-	-	-	-	-	-		11/25-3/17
2002-00	9	9	9	10	7	4	9	9	12	9	7	12	17	14		12	14	16	18		11/17-3/15
2000-04	4	11	9	8	5	4	4	3	3	6	3	2	2	4	2	2	2	2			11/22-3/15
2004-05	-	-	-	-	23	19	17	23	25	20	24	-	-	23		21	13	10			11/14-3/13
2006-07	2	2	2	7	3	3	2	2	2	1	4	4	3	5	4	5	8	8	4		11/14-3/12
2000-07	1	2	1	1	1	1	1	1	1	1	<del>-</del> 1	5	4	3	5	3	3	1	<del>-</del> 1	1	11/12-3/17
2007-00						'						0	7	0	5	0	0				11/12-0/11

CAROLINA BASKETB

Year	Name	G	FG	FGA	РСТ	3PT	3PA	РСТ	FT	FTΔ	РСТ	OR	TR	۵V	S AST	то	PF	STL	BLK	PTS	AVG
74-78	Ford, Phil	123	865	1640	52.7	0	0	0.0	560	693	80.8	0	261	2.1	753	0	228	163	5	2290	18.6
05-08	Hansbrough, Tyler	108	716	1318	54.3	3	15	20.0		945		379	943		120	234	271	138	53	2168	20.1
80-84	Perkins, Sam	135	786	1364	57.6	12	28	42.9		705	79.6	0		7 8.6	160	185	350	125	245	2145	15.9
54-57	Rosenbluth, Lennie	76	721	1571	45.9	0	0	0.0	603	815		0	790			0	210	0	0	2045	26.9
77-81	Wood, Al	126	825	1474	56.0	0	0	0.0	365	478	76.4	0	624	5.0	171	0	328	126	64	2015	16.0
67-70	Scott, Charles	91	805	1678	48.0	0	0	0.0	397	547	72.6	0	649	7.1	193	0	217	0	0	2007	22.1
65-68	Miller, Larry	91	765	1498	51.1	0	0	0.0	452	661	68.4	0	834	9.2	0	0	224	0	0	1982	21.8
95-98	Jamison, Antawn	104	787	1364	57.7	8	27	29.6	392	635	61.7	376	102	7 9.9	93	183	256	93	85	1974	19.0
82-86	Daugherty, Brad	135	760	1226	62.0	0	1	0.0	392	560	70.0	0	1003	3 7.4	214	295	402	92	146	1912	14.2
73-77	Davis, Walter	119	754	1420	53.1	0	0	0.0	355	459	77.3	0	670	5.6	409	0	247	149	38	1863	15.7
64-67	Lewis, Bob	83	662	1352	49.0	0	0	0.0	512	660	77.6	0	510	6.1	0	0	194	0	0	1836	22.1
81-84	Jordan, Michael	101	720	1333	54.0	34	76	44.7	314	420	74.8	0	509	5.0	181	200	271	169	71	1788	17.7
76-80	O'Koren, Mike	117	643	1124	57.2	0	0	0.0	479	660	72.6	0	815	7.0	348	0	327	183	37	1765	15.1
89-93	Lynch, George	140	711	1369	51.9	11	32	34.4	314	482	65.1	431	1097	7 7.8	233	318	386	241	60	1747	12.5
02-05	McCants, Rashad	98	614	1263	48.6	221	553	41.5	272	377	72.1	147	397	4.1	204	221	237	145	61	1721	17.6
62-65	Cunningham, Billy	69	656	1387	47.3	0	0	0.0	397	633	62.7	0	1062	2 15.4		0	262	0	0	1709	24.8
87-91	Fox, Rick	140	633	1221	51.8	153	394	38.8		375	75.7	0	594	4.2	323	339	405	197	44	1703	12.2
83-87	Smith, Kenny	127	628	1226	51.2	87	213	40.8		356	82.3	0	283		768	373	185	195	6	1636	12.9
90-94	Montross, Eric	139	626	1070	58.5	0	0	0.0	375	601	62.4	381	941	6.8	86	211	408	63	169	1627	11.7
01-05	Williams, Jawad	128	591	1214	48.7	124	355	34.9		442	72.4	231	615	4.8	192	288	225	90	86	1626	12.7
88-92	Davis, Hubert	137	557	1118	49.8	197	453	43.5		371	81.9	98	248	1.8	179	135	129	108	23	1615	11.8
72-76	Kupchak, Mitch	119	651	1110	58.6	0	0	0.0	309	465	66.5	0		6 8.5	160	0	214	15	32	1611	13.5
85-89	Lebo, Jeff	133	524	1095	47.9	211	493	42.8		367	83.9	0	327		580	263	284	159	7	1567	11.8
86-89	Reid, J.R.	96	584	972	60.1	0	0	0.0	384	575	66.8	0	731	7.6	159	292	304	109	86	1552	16.2
86-90	Williams, Scott	138	595	1080	55.1	4	17	23.5		496	63.3	0	861	6.2	124	266	443	140	161	1508	10.9
91-95	Williams, Donald	126	516	1192	43.3	221	572	38.6		321	74.5	62	252	2.0	202	132	130	93	6	1492	11.8
69-72	Wuycik, Dennis	87	519	880	59.0	0	0	0.0	431	517	83.4	0	556	6.4	193	0	266	0	0	1469	16.9
98-02	Capel, Jason	120	453	1022	44.3	164	437	37.5		458	82.3	214	807		329	257	302	123	23 2	1447	12.1
94-98	Williams, Shammond	134	460	1012	45.5	233	578	40.3		344	84.9	55	332		399	271	164	92		1445	10.8
97-01 98-02	Haywood, Brendan	141 128	541 576	849 1078	63.7 53.4	0	0	0.0	329 240	554 387	59.2 62.0	323 219	839 678	6.0 5.3	118 74	223 155	345 216	47 81	304 81	1411 1392	10.0
<u>98-02</u> 66-69	Lang, Kris	91	513	1078	51.1	0	0	0.0	313	448	69.9	0	929	10.2		0	282	0	0	1339	14.7
55-58	Clark, Rusty Brennan, Pete	81	413	991	41.7	0	0	0.0	506	715	70.8	0	854	10.2		0	202	0	0	1332	14.7
51-55	Lifson, Al	90	477	1211	39.4	0	0	0.0	368	581	63.3	0	154	3.9	0	0	0	0	0	1322	14.7
85-90	Madden, Kevin	134	519	893	58.1	29	84	34.5	229	346	66.2	0	475	3.5	217	210	199	100	35	1296	9.7
70-73	Karl, George	94	494	964	51.2	0	0	0.0	305	391	78.0	0	279	3.0	394	0	278	0	0	1293	13.8
99-01	Forte, Joseph	69	479	1055	45.4	111	302	36.8	221	273	81.0	99	399	5.8	210	169	138	121	12	1290	18.7
58-61	Larese, York	72	468	1057	44.3	0	0	0.0	351	441	79.6	0	407	5.7	73	0	206	0	0	1287	17.9
95-98	Carter, Vince	103	481	880	54.7	99	269	36.8		292	70.5	183	466	4.5	197	123	190	114	80	1267	12.3
71-74	Jones, Bobby	92	522	859	60.8	0	0	0.0	220	343	64.1	0	817	8.9	285	0	239	0	0	1264	13.7
96-00	Cota, Ed	138	438	969	45.2	93	250	37.2		398	73.4	106	517		1030	470		192	25	1261	9.1
02-05	Felton, Raymond	101	414	978	42.3	174	464	37.5	258	353	73.1	69	417		698	233		192	27	1260	12.5
95-99	Okulaja, Ademola	139	424	967	43.8	143	382	37.4	263	387	68.0	310	890	6.4	327	256	273	175	33	1254	9.0
83-87	Wolf, Joe	128	511	928	55.1	23	40	57.5	186	243	76.5	0	707	5.5	243	207	279	84	39	1231	9.6
79-82	Worthy, James	84	485	896	54.1	0	0	0.0	249	382	65.2	0	620	7.4	208	94	211	117	94	1219	14.5
02-05	May, Sean	77	442	862	51.3	0	11	0.0	329	459	71.7	267	771	10.0	113	183	188	100	94	1213	15.8
53-56	Vayda, Jerry	92	398	981	40.6	0	0	0.0	391	584	67.0	0	508	7.8	64	81	185	27	4	1187	12.9
80-84	Doherty, Matt	129	418	876	47.7	20	49	40.8	309	406	76.1	0	446	3.5	446	197	230	110	30	1165	9.0
87-91	Chilcutt, Pete	140	483	904	53.4	20	58	34.5	164	231	71.0	0	766	5.5	188	226	155	115	83	1150	8.2
93-96	McInnis, Jeff	100	403	878	45.9	138	348	39.7	184	256	71.9	63	277	2.8	435	200	177	108	0	1128	11.3
90-94	Reese, Brian	134	435	869	50.1	47	148	31.8	196	305	64.3	185	436	3.3	266	260	140	70	17	1113	8.3
92-96	Calabria, Dante	135	373	825	45.2	193		41.2	159		71.9	115	426	3.2	336	195	226	115	8	1098	8.1
06-08	Ellington, Wayne	77	401	886	45.3	144	373	38.6	146	176	83.0	69	283	3.7	157	113	110	73	8	1092	14.2
93-95	Stackhouse, Jerry	69	353	712	49.6	39	110	35.5	335	465	72.0	171	456	6.6	162	198	129	92	76	1080	15.7
66-69	Bunting, Bill	95	398	774	51.4	0	0	0.0	273		74.0	0	612		42	0	264	0	0	1069	11.3
57-60	Shaffer, Lee	75	400	901	44.4	0	0	0.0	253		76.7	0	606	8.1	30	0	199	0	0	1053	14.0
68-71	Dedmon, Lee	89	378	786	48.1	0	0	0.0	263	388	67.8	0	729	8.2	180	0	303	0	0	1019	11.4
44-48	Dillon, John		380			0	0	0.0	258											1018	
50-53	Grimaldi, Vince	81	424	1261	33.6	0	0	0.0	170											1018	12.6
73-77	LaGarde, Tommy	102	367	630	58.3	0	0	0.0	273	358	76.3	0	545	5.3	82	0	191	44	46	1007	9.9
Bold indi	icates current players																				

Bold indicates current players

Note: Complete statistics are not available for players prior to the formation of the Atlantic Coast Conference in 1953-54.



TarHeelBlue.com>

STATISTICS FOR 1,000-POINT SCORERS



### **Benefits of Membership**

Minimum Gift Required	\$25	\$100	\$200	\$500	\$1,000	\$2,500	\$5,000	\$14,716	\$100,000	\$200,000
Amount of Time to Fully Fund Commitment	Annual	Annual	Annual	Annual	Annual	Annual	Annual	Annual	5 years	5 years
BENEFITS				- ANNUAL-					I - ENDO	WMENT-
Season Football Tickets Rights*	RAM	2~ <b>TEH</b>	4~ W	2^ Sec	4^ 🖁	8^ N	12^	12^		12^
Football Parking Permit		RHI		2^ BAMESES			<b>4</b> 5	tet -		<b>(51</b>
Away Game & Post Season Football Ticket & Travel Info	STUDENT	TAR TO	45	RA 15	at =	<b>* * *</b> * * * * * * * * * * * * * * * *		<b>4</b> 5	SUHULAKSHIP	20 20
Individual Game Basketball Tickets #*		<b>45</b>	<b>45</b>	<b>12</b> 0	<b>45</b>	det 🖸	get 5	<b>t</b>		
Mini-Season Basketball Ticket Application		<b>(5</b> )	20	20	120	dSt.	ŝ æ	<b>1</b> 20		
Football and Basketball Media Guides	DLI 120		451	<b>45</b>	45	<b>45</b>	45	<b>1</b> 20	AUNUAL SCHULAKSHIP R R R R R R 8 HALF SCHOLARSHIP.	<b>12)</b>
Tar Heel Monthly Magazine	為 為 CAROLINA	<b>45</b>	<b>45</b>	<b>(5</b>	120	<b>(51</b>	451	<b>1</b> 20	72) F	<b>(5</b>
Discounts at Finley Golf Course (with membership card)	45	120	<b>45</b>	120	120	ds:	20	det -	det i	<b>12</b> 0
Super Saturday & Local Functions with Carolina Coaches		20	<b>45</b>	120	<b>45</b>	dSt.	<b>45</b>	(St	dSt.	20
Rams Club Golf Tournaments	45	đS:	120	<b>45</b>	120	<b>45</b>	120	120	22)	đS:
Rams Room Pre- & Post-Game Football Reception	120	¢S:	<b>45</b>	<b>45</b>	45	<b>45</b>	45	<b>4</b> 5	<b>1</b> 20	¢S:
Lapel Pin/Car Decal/Membership Card	120	<b>(5</b> )	<b>45</b>	<b>(5</b>	451	<b>(51</b>	451	<b>1</b> 20	20	<b>(5</b>
Priority Points for Donations	45	đS:	120	<b>45</b>	451	<b>45</b>	120	120	22)	đS:
Exclusive Coaches Circle Social Functions							det i	<b>45</b>		
Season Basketball Tickets*							2#	2#	2+	4+
Basketball Parking Permit									120	120
Annual Scholarship Dinner (upon completion)									120	<b>45</b>
Peebles Practice Facility Pre- & Post-Game Basketball Reception									455	<b>45</b>
Scholarship Recognition									<b>45</b>	<b>45</b>

# If available

-Ram and Tar Heel levels can purchase as many football season tickets as wanted (and are available). Only the number indicated will be based on member priority. ^Rameses level and above may purchase as many football season tickets as wanted (and are available). The indicated number of seats may be protected by location annually. Only the number indicated will be based on member priority. + Upon completion of a scholarship, Half Scholarship donors must maintain a Super Ram membership; Full Scholarship donors must maintain a Coaches Circle membership.

### THE ANNUAL FUND

ENDOWMENT

program.

Donations through the Annual Fund offer The Rams Club the opportunity to meet immediate funding needs-primarily the funds needed to bridge the difference between the endowment's yield and the actual scholarship costs and other important projects for Carolina's student-athletes.

The Rams Club's Scholarship Endowment Trust is the largest athletic

scholarship endowment in the nation. The Scholarship Endowment

endowed Full or Half Scholarships in support of student-athletes

which provide in perpetuity the support to a broad-based athletics

Trust is built upon gifts from Carolina supporters who have



As the Rams Club's planned giving program, Carolina Forever offers donors an opportunity to make a lasting impact by involving Carolina Athletics in their estate planning. Carolina Forever's mission is to insure that the university continues to provide in perpetuity the unique opportunity to experience what it means to be a Tar Heel student-athlete in a broad-based athletics program.

### **Sports Endowments**

The Sport Endowments program provides additional funding for the operating budgets of each of the 28 sports. Donors can make gifts to an individual sport with the yield from that trust made available to the appropriate coach for use in budget-enhancing activities like recruiting, team travel, assistant coaches' salaries and more. With the gifts designated into an endowment, these gifts will provide a continuous stream of usable income in perpetuity.





### It's there. Sometimes it's subtle. Other times it's as obvious as the sky above.

It can be in the tie that you wear to work, or the swoosh on your tennis shoes. It can be in the paint you choose for your family room, or on the car that you drive. It can be in the flag you hang from your front porch, or that championship t-shirt you wear to the gym. It's in all of us. We show it in different ways, but eventually it comes out – that streak of **Carolina Blue** deep inside us that drives our passion for the Tar Heels.


When you think about it, you likely **Show Your Colors** in many different ways – from the clothes you wear, to the items you'll find at home and in the office, to the way you get excited putting on that lucky hat before heading out to cheer for the Heels.

And maybe it's in the pride you feel when Carolina studentathletes excel like few others in college athletics. You can **Show Your Colors** in a life-changing way by being a part of The Rams Club – offering outstanding young men and women an opportunity to represent the University of North Carolina in competition, in the classroom and in the community. Your support through The Rams Club is integral in providing athletic scholarships to Carolina studentathletes, as well as outstanding facilities in which they can train and compete at the top level of college athletics.

How do you Show Your Colors? Join The Rams Club today.







### VISIT US AT www.RamsClub.com

P.O. Box 2446 • Chapel Hill, NC 27515 919.843.2000

# RECORDS

Through its teaching, research and engagement, the University of North Carolina at Chapel Hill serves as an educational and economic beacon for the people of North Carolina and beyond.

#### HISTORY

• The University of North Carolina at Chapel Hill was the nation's first state university to open its doors and the only public university to award degrees in the 18th century.

[he University Of North Carolina 🕰

• Authorized by the N.C. Constitution in 1776, the university was chartered by the N.C. General Assembly Dec. 11,

1789, the same year George Washington first was inaugurated as president.

• The cornerstone was laid for Old East, the nation's first state university building, Oct. 12, 1793. Hinton James, the first student, arrived from Wilmington, N.C., Feb. 12, 1795.

#### **RECENT RANKINGS & RATINGS**

Several national publications regularly publish rankings that list Carolina prominently in categories ranging from academic quality to affordability to diversity to engagement to international presence. Recent highlights include:

• First among the 100 best U.S. public colleges and universities that offer the best combination of top-flight academics and affordable costs as ranked by Kiplinger's Personal Finance magazine.

• Fifth-best public university in U.S. News & World Report's 2008 "Best Colleges" guidebook for the seventh consecutive year.

• One of seven public universities ranking in the top 25 for all nine measures used in the 2007 edition of "The Top American Research Universities."

• Among 25 'New Ivy" campuses in the 2007 Kaplan/Newsweek "How to Get into College Guide."

• Third among major U.S. universities in the percentage of African-American students in the 2007 first-year class, according to The Journal of Blacks in Higher Education.

#### **POINTS OF PRIDE**

• Kiplinger's Personal Finance magazine ranked Carolina the No. 1 best value in American public higher education for the seventh consecutive time. The rating assessed the 100 best U.S. public colleges and universities that offer the best combination of top-flight academics and affordable costs.

• The first full class of Carolina Covenant Scholars graduated in May 2008. The Carolina Covenant provides a debt-free education to qualified low-income students from North Carolina and beyond.

· Last fall, Carolina enrolled the most aca-




demically prepared first-year class in University history, with 3,895 students drawn from a record 20,000 applications. This year's applications surpassed that, hitting the 21,487 mark.

• Oliver Smithies, Excellence Professor of Pathology and Laboratory Medicine, received the 2007 Nobel Prize.

• Faculty attracted more than \$610 million in outside research funding in fiscal 2007 - more than double the amount a decade ago.

• Through teaching, research and public service, Carolina connects with the people of North Carolina every day in ways that improve lives and build futures.

• The Carolina First Campaign, completed in December 2007, was the most successful fundraising effort in University history, raising more than \$2.38 billion.



#### DICK BADDOUR

Chancellor

Athletic Director



#### **DR. JACK EVANS**

Faculty Representative





**CAROLINA IN THE** 

**SMITH CENTER** 

Overall

Record

6-1

13-0

12-2

11-2

11-2

14-1

12-1

9-3

12-1

12-2

7-5

12-2

6-9

13-5

12-2

15-0

13-4

16-1

265-50

(.841)

✓ Record versus non-conference op-

✓ All-time Smith Center attendance is

ponents is 126-12 (.913).

9-2

Year

1985-86

1986-87

1987–88

1988-89

1989-90

1990-91

1991-92

1992-93

1993-94

1994-95

1995-96

1996-97

1997-98

1998-99

1999-00

2000-01

2001-02

2002-03

2003-04

2004-05

2005-06

2006-07

2007-08

6,349,832.

Totals

ACC

5-1

7-0

6-1

6-1

5-2

5-2

6-2

8-0

7-1

7-'

5-3

7-1

6-2

5-3 7-1

3-{

5-3

6-2

8-0

5-3

7-1

6-2

139-38

(.785)

Record



arolina basketball is competing in 2008-09 in the Dean E. Smith Center for the 24th season. The Tar Heels have played 315 games in the Smith Center in front of a combined audience of more than 6.3 million fans. Carolina is 265-50 in the Smith Center, an impressive winning mark of 84.1 percent.

Jeffrey Camara

Carolina was once again third in the nation last year in home attendance, attracting nearly 20,500 fans per game. The Tar Heels have been in the top five in the national attendance leaders in 21 of the last 22 seasons.

The first game in the Smith Center featured No. 1 Carolina defeating No. 3 Duke, 95-92, in a battle of unbeaten teams on Jan. 18, 1986. The first Tar Heel basket was scored by Carolina center Warren Martin off a pass from Kenny Smith.

Last year, the Tar Heels went 14-2 at home and have a 70-9 record at home in Roy Williams' five years as head coach. Dean Smith led the Tar Heels to a 133-17 record in the building that bears his name.

#### **RECENT RENOVATIONS**

The Smith Center has undergone a number of improvements to keep it on the cutting edge of basketball arenas.

A hot/cold tub room adjacent to the lockerroom was added for the 2008-09 season.

In January 2008, the Carolina Basketball Museum opened in the new Williamson Athletics Center, adjacent to the Koury Natatorium. For photos and information about the museum, see CarolinaBasketballMuseum.com.

In 2006-07, the seats in the lower level and upper level ring were replaced. The playing floor was completely refinished and refurbished for the 2007-08 campaign.

Four high-resolution video boards were installed for the 2005-06 season. The boards measure 17.8 feet x 23.6 feet. At the same time, two 50-foot ribbon boards were added to the fascia around the upper level and a 40-foot video board was added to the front of the scorer's table.

In the early 2000s, the UNC lockerroom and weight room were completely renovated. A new media center was built and the Bowles Room and Rams Club offices were retrofitted to include a practice gym.

In 2000-01, a standing-roomonly section reserved for students opened on the baseline closest to the Carolina bench. The Rams Club funded a \$150,000 renovation that allowed approximately 400 students to move courtside.

As a multi-purpose facility, the Smith Center has played host to a wide range of athletic events and concerts. In 1987, U.S. Olympic Festival basketball attracted a Smith Center record crowd of 23,713 for the gold medal game. In 1988, the venue served as the site of the first and second rounds of the NCAA East Regional. In 1994, the Smith Center hosted the NCAA Division I Wrestling Championships.

In 1999, the Smith Center and Koury Natatorium served as the basketball and aquatic venues for the 1999 Special Olympics World Summer Games.

Kenny Rogers staged the first concert in the arena on April 12, 1986.

Adjacent to the Smith Center is the Maurice J. Koury Natatorium. The natatorium features an eight-lane, 50-meter pool.

The Smith Center and Koury Natatorium also host such community activities as the commencement ceremonies for local high schools, University Blood Drive, University Career Fairs and UNC's December and May Commencement Exercises.

Prior to moving into the Smith Center, Carolina played its home games at Carmichael Auditorium. The Tar Heels were 169-20 at Carmichael. UNC debuted there on Dec. 4, 1965, against William and Mary, and finished play on Jan. 4, 1986, in a win over NC State.

In May 1980, the Department of Athletics, in conjunction with the Educational Foundation, embarked on a mission to raise millions of dollars from private donations to construct an arena. The real inspiration for the fund-raising effort came from the campaign chairman, the late Hargrove "Skipper" Bowles.

J

**DEAN E. SMITH CENTER** 

Six years, 2,362 donors and over \$34 million later, the premiere basketball arena in America became a reality. Dedicated in September 1986 as the Dean Edwards Smith Center, the 300,000-square-foot structure stands on seven and one-half acres of the University's south campus. Over 20,000 cubic yards of rock were removed to make room for the 340-foot-wide, 380-foot-long and 140-foot-high building.

#### **GREAT GAMES**

• On Feb. 8, 1992, UNC rallied from 22 points down to beat Wake Forest, the largest comeback in school history.

• On Jan. 27, 1993, UNC trailed Florida State by 21 points with 11:48 to play in the game, but ral-

lied for an 82-77 win. George Lynch's steal and dunk gave UNC the lead.

• On Feb. 3, 1994, No. 2 Carolina beat No. 1 Duke, 89-78, in the first-ever matchup between the rivals in which the teams held the top two spots in the Associated Press poll.

• UNC and Duke repeated their No. 1 vs. No. 2 battle on Feb. 5, 1998, as the secondranked Tar Heels routed the top-rated Blue Devils, 97-73. Antawn Jamison scored 35 points that evening, one of three occasions he netted at least 35 points in the Smith Center.

• On March 6, 2005, Marvin Williams' three-point play with 17 seconds to go gave Carolina a 75-73 win over Duke to clinch the ACC regular-season title. Sean May had 26 points and 24 rebounds in the win.


• On Feb. 15, 2006, Georgia Tech led by as many as 20 points, but Tyler Hansbrough scored a Smith Center record 40 points to

lead the Tar Heels to an 82-75 win.
On Feb. 10, 2008, Carolina came back from 11 down to Clemson with three minutes to play and won in double overtime, 103-93.

#### THE SMITH CENTER JERSEYS

One of the most prominent features in the Smith Center is the series of banners rewarding the accomplishments of Carolina players and teams, including national championship banners for 1923-24, 1956-57, 1981-82, 1992-93 and 2004-05. Also hanging high above the playing floor are 43 jerseys honoring Carolina's greatest individual standouts. To read more about the Smith Center jerseys, please see p. 130-139.

# RECORDSCAR



#### TEAM RECORDS: SEASON

**HIGHEST SCORING AVERAGE** 95.2 in 1986-87 (1,238 in 13 games) 95.0 in 1988-89 (1,330 in 14 games)

**HIGHEST AVERAGE VICTORY MARGIN** 26.6 in 2006-07 26.5 in 2004-05

**HIGHEST SCORING AVERAGE ALLOWED** 

83.2 in 1989-90 (1,082 in 13 games)

#### **HIGHEST FIELD GOAL PERCENTAGE**

.577 in 1985-86 (237 of 411)

**HIGHEST FREE THROW PERCENTAGE** .754 in 2008-09 (343 of 455)

> **HIGHEST THREE-POINT FIELD GOAL PERCENTAGE**

.451 in 1986-87 (79 of 175)

#### **INDIVIDUAL RECORDS**

#### **MOST POINTS (35 OR MORE)**

- 40 Tyler Hansbrough vs. Georgia Tech, Feb. 15, 2006
- 39 Tyler Hansbrough vs. Clemson, Feb. 10, 2008
- 38 Joseph Forte vs. Tulsa, Nov. 11, 2000 37 Lionel Simmons (LaSalle) vs. UNC, Jan. 9,
- 1988
- 36 Joseph Forte vs. Florida State, Feb. 22, 2001
- 36 Antawn Jamison vs. Pittsburgh, Nov. 29, 1996
- 36 Antawn Jamison vs. Maryland, Feb. 14, 1998 35
- Derrick Chievous (Missouri) vs. Rhode Island, March 17, 1988 (NCAA Tournament)
- Len Bias (Maryland) vs. UNC, Feb. 20, 1986 35 Antawn Jamison vs. Duke, Feb. 5, 1998

#### MOST POINTS BY A TAR HEEL (30 OR MORE)

- 40 Tyler Hansbrough vs. Georgia Tech, Feb. 15, 2006 39
  - Tyler Hansbrough vs. Clemson, Feb. 10, 2008

38

36

36

36

35

(123

206

2008-09

Joseph Forte vs. Tulsa, Nov. 11, 2000 Joseph Forte vs. Florida State, Feb. 22, 2001 Antawn Jamison vs. Pittsburgh, Nov. 29, 1996 Antawn Jamison vs. Maryland, Feb. 14, 1998 Antawn Jamison vs. Duke, Feb. 5, 1998

- 33 Joseph Forte vs. Virginia, Jan. 24, 2001
- 33 Antawn Jamison vs. Duke, March 2, 1997 J.R. Reid vs. NC State, Jan. 18, 1987 31 31
- Kevin Madden vs. UT-Chattanooga, Nov. 18, 1988
- 32 Sean May vs. Florida State, Mar. 3, 2005 Scott Williams vs. Virginia, Jan. 13, 1990 31
- 30 Hubert Davis vs. Wake Forest, Feb. 8, 1992
  - Hubert Davis vs. NC State, Feb. 22, 1992
- 30 Rasheed Wallace vs. Pittsburgh, Nov. 29, 1994 30
- Rashad McCants vs. Clemson, March 2, 2004 30

#### **MOST POINTS (SEASON)**

- 385 Tyler Hansbrough (2007-08)
- 350 Rashad McCants (2002-03)
- Tyler Hansbrough (2005-06) 337

#### **HIGHEST SCORING AVERAGE (SEASON)** 24.1 Tyler Hansbrough (2007-08) (385 in 16

- games)
- 22.2 Antawn Jamison (1997-98) (266 in 13 games)

#### MOST GAMES **SCORING IN DOUBLE FIGURES**

- Rashad McCants (2002-03)
- Tyler Hansbrough (2005-06) 17
- Tyler Hansbrough (2006-07) 16
- 16 Tyler Hansbrough (2007-08)

### **CONSECUTIVE GAMES**

#### SCORING IN DOUBLE FIGURES Tyler Hansbrough (current)

30 26 Hubert Davis, 1990-92

#### **MOST FG MADE (GAME)**

Antawn Jamison vs. Maryland, Feb. 14, 1998 16 16 Derrick Chievous (Missouri) vs. Rhode Island, March 17, 1988

#### **MOST FG MADE (SEASON)**

Rashad McCants (2002-03 128

#### Tyler Hansbrough (2007-08) 121

9

8

8

8

8

### HIGHEST FG PERCENTAGE (GAME)

1.000 Scott Williams vs. Virginia, Jan. 13, 1990 (12 of 12)

**MOST THREE-POINT FG MADE (GAME)** Dennis Scott (Georgia Tech), Jan. 28, 1989 Drew Barry (Georgia Tech), Feb. 10, 1996 Chris Whitney (Clemson), Feb. 17, 1993 Fred Vinson (Georgia Tech), Feb. 12, 1994 Dante Calabria vs. Florida State, Jan. 25, 1995 Clint Harrison (NC State), Feb. 21, 1998 Tony Stockman (Clemson), Feb. 27, 2002

Rashad McCants vs. Clemson, March 2, 2004

#### MOST THREE-POINT FG MADE (SEASON)

Rashad McCants (2002-03) 49 Hubert Davis (1991-92) 44

8

#### MOST THREE-POINT FG ATTEMPTS (GAME)

Dennis Scott (Georgia Tech) vs. UNC, Jan. 28, 18 1989

#### **HIGHEST THREE-POINT FG PERCENTAGE** (Game, min, 5 made)

- 1.000 Geoff Brower (Florida State) vs. UNC, Feb. 24, 1996 (5 of 5)
- 889 Clint Harrison (NC State) vs. UNC, Feb. 21, 1998 (8 of 9)
- 857 Shammond Williams vs. Wake Forest, March 2, 1997 (6 of 7)
- .833 Shammond Williams vs. Middle Tennessee State, Feb. 1, 1997 (5 of 6)

#### **MOST FT MADE (GAME)**

- Tyler Hansbrough vs. Clemson, Feb. 10, 17
- 2008 14 Tyler Hansbrough vs. Virginia Tech, Feb. 13,
- 2007 14 Tyler Hansbrough vs. Georgia Tech, Jan. 20,
- 2007 14 Tyler Hansbrough vs. NC State, Jan. 7, 2006
- 14 Tyler Hansbrough vs. Georgia Tech, Feb. 15,
- 2006

#### MOST FT ATTEMPTS (GAME)

- Tyler Hansbrough vs. Clemson, Feb. 10, 19 2008
- 19 Tyler Hansbrough vs. Georgia Tech, Feb. 15, 2006
- 18 Tyler Hansbrough vs. Virginia Tech, Feb. 13, 2007

#### BEST FT PERCENTAGE

(GAME, MIN. 10 MADE) 1.000 J.R. Reid vs. Marquette, Feb. 15, 1987

- (11 of 11) 1.000 Steve Bucknall vs. Clemson, Feb. 25, 1989
- (11 of 11)
- 1.000 Tyler Hansbrough vs. Kent, Jan. 2, 2008 (11 of 11)
- 1.000 Petey Sessoms (Old Dominion) vs. UNC,
- Dec. 1, 1992 (10 of 10) 1.000 Kenny Inge (NC State) vs. UNC, Feb. 21,
- 1998 (10 of 10) 1.000 Kris Lang vs. NC State, Jan. 8, 2000 (10 of 10)

#### **BEST FT PERCENTAGE** (SEASON, MIN. 25 MADE)

- .905 Jeff Lebo, 1988-89 (38 of 42)
- .903 Hubert Davis, 1991-92 (65 of 72)

#### **MOST REBOUNDS (GAME)**

- Sean May vs. Duke, Mar. 6, 2005 24
- 21 Sean May vs. Akron, Dec. 14, 2003
- 21 Sean May vs. Duke, Feb. 5, 2004

#### MOST ASSISTS (GAME)

- 18 Raymond Felton vs. George Mason, Dec. 7, 2003
- 17 Jeff Lebo vs. UT-Chattanooga, Nov. 18, 1988 17 Tyrone Bogues (Wake Forest) vs. UNC, Feb. 12, 1986

#### **MOST STEALS (GAME)**

Derrick Phelps vs. Central Florida, Dec. 7, 1991 8 Tyler Hansbrough vs. UNC Asheville, Dec. 28, 8 2005

**MOST BLOCKED SHOTS (GAME)** 

Brendan Haywood vs. Miami (Fla.), Dec. 4,

Brendan Haywood vs. Tulsa, Nov. 11, 2000

10

8

2000

#### **TEAM RECORDS: SINGLE-GAME**

Note: The "vs." designation means the record was established by UNC; the "by" designation means the record was established by an opposing team or a team competing in an NCAA Tournament game at the Dean E. Smith Center.

**MOST POINTS** 

129 vs. VMI, Dec. 17, 1994 122 vs. Miami (Fla.), Dec. 6, 1986

#### **MOST POINTS IN A HALF**

77 vs. VMI, Dec. 17, 1994 (1st half) 72 vs. Miami (Fla.), Dec. 6, 1986 (1st half)

#### LARGEST HALFTIME LEAD

47 vs. Florida Atlantic, Dec. 19, 2006 (65-18)

#### LARGEST MARGIN OF VICTORY BY UNC

68 vs. The Citadel, Feb. 18, 1991 (118-50) 53 vs. East Tennessee State, Feb. 18, 1987 (118-65) 53 vs. Cleveland State, Nov. 22, 2005 (112-55) 53 vs. Gardner-Webb, Nov. 19, 2006 (103-50) 53 vs. Florida Atlantic, Dec. 19, 2006 (105-52)

#### MOST POINTS IN A LOSS BY UNC

114 vs. Wake Forest, Dec. 20, 2003 (114-119) (3OT) 97 vs. lowa, Jan. 7, 1989 (97-98)

#### LARGEST MARGIN OF DEFEAT FOR UNC

29 vs. Duke, Jan. 31, 2002 (58-87)
22 vs. Wake Forest, Jan. 5, 2002 (62-84)
20 vs. Duke, Feb. 27, 1999 (61-81)
18 vs. NC State, Jan. 23, 2002 (59-77)

#### **MOST OPPONENT POINTS**

119 by Wake Forest, Dec. 20, 2003 (3OT) 99 by NC State, Feb. 22, 1992 98 by Iowa, Jan. 7, 1989 98 by Kentucky, Dec. 7, 2002

#### **FEWEST POINTS BY UNC**

50 vs. Princeton, Dec. 13, 1997 59 vs. NC State, Jan. 15, 1997

#### FEWEST OPPONENT POINTS

39 by Clemson, Feb. 16, 1995	
42 by Central Florida, Dec. 2, 1989	
42 by Princeton, Dec. 13, 1997	

#### MOST POINTS, BOTH TEAMS

233 vs. Wake Forest, Dec. 20, 2003 (114-119) (3OT) 218 vs. VMI, Dec. 17, 1994 (129-89) 201 vs. Old Dominion, Dec. 1, 1992 (119-82)

FEWEST POINTS, BOTH TEAMS 92 vs. Princeton, Dec. 13, 1997 (50-42) 105 vs. Clemson, Feb. 16, 1995 (66-39)

**MOST FIELD GOALS** 53 vs. VMI, Dec. 17, 1994 48 vs. The Citadel, Feb. 18, 1991

**MOST FIELD GOAL ATTEMPTS** 91 by VMI, Dec. 17, 1995 90 vs. Wake Forest, Dec. 20, 2003 (3OT)

#### HIGHEST FIELD GOAL PERCENTAGE .754 vs. Old Dominion, Dec. 1, 1992

HIGHEST FIELD GOAL PERCENTAGE IN A HALF

.857 vs. Old Dominion, Dec. 1, 1992 (24 of 28, 2nd half)

#### MOST FREE THROWS MADE

41 vs. Clemson, Jan. 28, 1998
37 vs. Louisville, Dec. 17, 1998
36 vs. Maryland, Feb. 15, 2004

#### **MOST FREE THROW ATTEMPTS**

59 vs. Clemson, Jan. 28, 1998

#### **MOST THREE-POINT**

FIELD GOAL ATTEMPTS	
42 by Clemson, Jan. 15, 1994	
40 by VMI, Dec. 17, 1994	
40 by Tennessee Tech, Dec. 12, 1999	

#### **MOST THREE-POINT FIELD GOALS MADE**

17 vs. Florida State, Jan. 25, 1995 16 by Georgia Tech, Feb. 10, 1996 16 vs. NC A&T, Dec. 27, 2001

**HIGHEST THREE-POINT** FIELD GOAL PERCENTAGE (min. eight made) .889 vs. Stetson, Dec. 3, 1986 (8 for 9)

#### **MOST BLOCKED SHOTS**

AGUIDA

14 vs. NC State, Jan. 5, 1994 14 vs. Virginia, Feb. 19, 1994 14 vs. VMI, Dec. 17, 1994

61 vs. Virginia, Jan. 21, 1999
60 vs. Buffalo, Dec. 8, 1998
60 vs. Middle Tennessee State, Feb. 1, 1997
60 vs. Cleveland State, Nov. 22, 2005

**MOST ASSISTS** 

37 vs. VMI, Dec. 17, 1994 35 vs. Stetson, Dec. 3, 1986 35 vs. The Citadel, Feb. 18, 1991

SKETBALLRECORDS

#### **MOST PERSONAL FOULS**

41 by Clemson, Jan. 28, 1998 34 by Louisville, Dec. 17, 1998 34 by Cleveland State, Nov. 22, 2005



Tyler Hansbrough scored a Smith Centerrecord 40 points against Georgia Tech on Feb. 15, 2006.

#### MOST REBOUNDS

$\cup$
SMITH
CENTER
Records

## RECORDS

#### ALABAMA

S

2008-09 MEDIA & OPPONENT INFORMATION

Basketball Contact: Doug Walker E-mail: dwalker@ia.ua.edu Office: (205) 348-7245 Cell: (205) 349-0936 Internet: RollTide.com

Basketball Contact: Dick Kelley

Basketball Contact: Bill Mahoney

E-mail: bill.mahoney@athletics.ucsb.edu

Basketball Contact: Maurice Maggiolino

E-mail: mmaggiol@chaminade.edu

Basketball Contact: Philip Sikes

E-mail: Philips@clemson.edu

Internet: ClemsonTigers.com

COLLEGE OF CHARLESTON

Basketball Contact: Tony Ciuffo

Basketball Contact: Matt Plizga

Basketball Contact: Bob Boxell

E-mail: bb33@evansville.edu

Internet: GoPurpleAces.com

**BOSTON COLLEGE** 

E-mail: kelleyri@bc.edu

Office: (617) 552-3039

Internet: bceagles.com

**UC SANTA BARBARA** 

Office: (805) 893-3428

Office: (808) 735-4790

Office: (864) 656-1985

E-mail: ciuffo@cofc.edu

Internet: CofCSports.com

E-mail: plizga@duke.edu

Office: (919) 668-1712

Internet: GoDuke.com

Office: (812) 488-2285

Cell: (812) 760-4273

**FLORIDA STATE** 

Cell: (919) 812-0882

**EVANSVILLE** 

Office: (843) 953-5465

Cell: (843) 762-3893

DUKE

Cell: (864) 525-4889

Internet: chaminade.edu

CHAMINADE

CLEMSON

Internet: UCSBgauchos.com

Cell: (857) 233-3272



KENTUCKY Basketball Contact: Dewayne Peevy E-mail: dewayne.peevy@uky.edu Office: (859) 257-3838 Internet: ukathletics.com

#### MARYLAND

Cell: (812) 322-1437

Internet: IUHoosiers.com

Basketball Contact: Jason Yaman 📢 E-mail: jyaman@umd.edu Office: (301) 314-8052 Cell: (240) 517-5763 Internet: umterps.com

#### MIAMI

Basketball Contact: Margaret Belch E-mail: mbelch@miami.edu Office: (305) 284-3241 Cell: (305) 915-0588 Internet: HurricaneSports.com

#### **MICHIGAN STATE**

Basketball Contact: John Lewandowski E-mail: lewand19@ath.msu.edu Office: (517) 355-2271 Internet: MSUSpartans.com

#### **NEVADA**

Basketball Contact: Rhonda Lundin E-mail:rlundin@unr.edu Office: (775) 682-6981 Cell: (775) 742-2548 Internet: nevadawolfpack.com

#### **UNC ASHEVILLE**

Basketball Contact: Mike Gore E-mail: mgore@unca.edu Office: (828) 251-6923 Cell: (828) 215-6387 Internet: unca.edu/athletics

#### NC STATE

Basketball Contact: Brian Reinhardt E-mail: brian\_reinhardt@ncsu.edu Office: (919) 515-8953 Cell: (919) 819-8317 Internet: GoPack.com

#### NOTRE DAME

Basketball Contact: Bernadette Cafarelli E-mail: bernadette.m.cafarelli.1@nd.edu Office: (574) 631-7516 Internet: und.com

#### ORAL ROBERTS

Basketball Contact: Cris Belvin E-mail: cbelvin@oru.edu Office: (918) 495-7094 Internet: ORUGoldenEagles.com

#### OREGON

Basketball Contact: David Williford E-mail: diw@uoregon.edu OREGON Office: (541) 346-5488 Cell: (541) 729-6801 Internet: GoDucks.com

#### PENN

Basketball Contact: Mike Mahoney E-mail: mahoneyw@pobox.upenn.edu Office: (215) 898-9232

Cell: (267) 278-7795 Internet: pennathletics.com

#### RUTGERS

Basketball Contact: Kevin Lorincz E-mail: klorincz@scarletknights.com Office: (732) 445-7812 Cell: (732) 801-4067 Internet: scarletknights.com



#### SAINT JOSEPH'S

Basketball Contact: Marie Wozniak E-mail: mwozniak@sju.edu Office: (610) 660-1727 Cell: (610) 999-3634 Internet: sjuhawks.com





Basketball Contact: John Bianco E-mail: jbianco@mail.utexas.edu Office: (512) 471-6062 Cell: (512) 335-9572 Internet: TexasSports.com



Basketball Contact: Aaron Leavitt E-mail: Aaron.Leavitt@valpo.edu Office: (219) 464-6953 Cell: (219) 617-2466 Internet: valpoathletics.com



Basketball Contact: Rich Murray E-mail: rmurray@virginia.edu



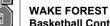
#### **VIRGINIA TECH**

Office: (434) 982-5500

Cell: (434) 981-4942

Basketball Contact: Bill Dyer E-mail: wdyer@vt.edu Office: (540) 231-8852 Cell: (540) 998-5906 Internet: HokieSports.com

Internet: VirginiaSports.com





E-mail: wortmasm@wfu.edu Office: (336) 758-5640 Cell: (336) 970-7512 Internet: WakeForestSports.com

#### ATLANTIC COAST CONFERENCE Basketball Contact: Brian Morrison

E-mail: bmorrison@theacc.org Office: (336) 851-6062 Cell: (336) 337-4896 Internet: theacc.com



#### NORTH CAROLINA

Basketball Contact: Steve Kirschner E-mail: stevekirschner@unc.edu Office: (919) 962-7258 Cell: (919) 475-2695



Basketball Players Contact: Matt Bowers E-mail: mattbowers@unc.edu Office: (919) 962-7259 Cell: (919) 619-7021

Internet: TarHeelBlue.com





### **GEORGIA TECH**

Basketball Contact: Mike Stamus E-mail: mstamus@athletics.gatech.edu, Office: (404) 894-5445 Cell: (404) 218-9723 Internet: RamblinWreck.com

#### INDIANA

Basketball Contact: J.D. Campbell E-mail: jc56@indiana.edu Office: (812) 855-9794















2008-09



